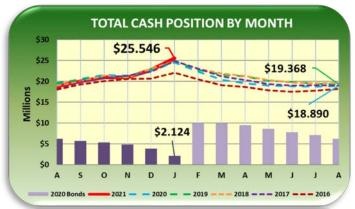
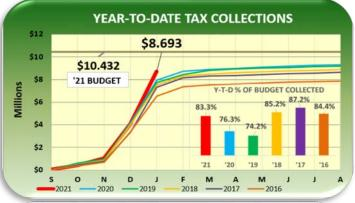


GATESVILLE ISD VITAL SIGNS

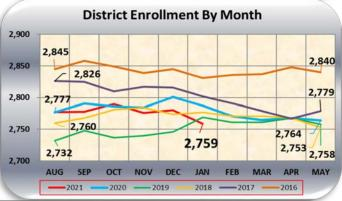
January, 2021

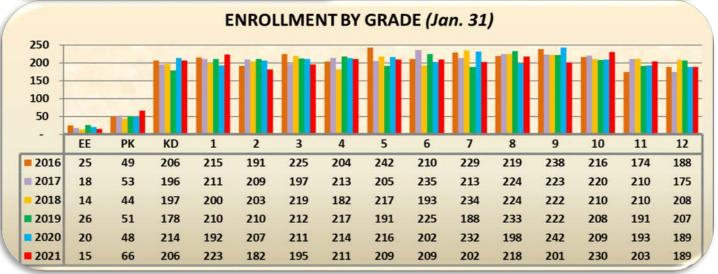












ENROLLMENT CHANGE FROM LAST MONTH: -21													ENROLLMENT CHANGE FROM LAST YEAR: -28																
EE	PK	KD	1	2	3	4	5	6	7	8	9	10	11	12	EE	PK	KD	1	2	3	4	5	6	7	8	9	10	11	12
(1)	(1)	1	-1	-1	-3	-3	0	1	1	-4	-3	0	-4	-3	(5)	18	-8	31	-25	-16	-3	-7	7	-30	20	-41	21	10	0
PRI: -1		ELE: -5		INT: -2		JH: -3			HS: -10		PRI: +5		ELE: -10		INT: -3		JH: -10		HS: -10										

2020-2021 ATTENDANCE BY GRADE LEVEL (AUG 13 - JAN 31)																
GRADE	EE	PK	K	1	2	3	4	5	6	7	8	9	10	11	12	GISD
JAN	86.11%	90.67%	91.32%	91.91%	89.20%	91.02%	94.08%	95.14%	94.38%	93.73%	90.94%	90.29%	93.72%	90.40%	91.81%	92.16%
Y-T-D	85.53%	90.62%	93.53%	93.49%	93.06%	93.40%	94.57%	95.05%	94.09%	94.01%	93.02%	93.52%	94.78%	92.25%	92.13%	93.56%
+/- '20	92.7	76% (+0	.07)	93.33% (-1.00)			94.57% (-0.18)			93.49% (-0.86)		93.23% (+0.47)				-0.57
CAMPUS	IPUS PRIMARY				ELEMENTARY			INTERMEDIATE			R HIGH	HIGH SCHOOL				GISD