

# Monthly Investment Report

PREPARED FOR COLLIN COUNTY COLLEGE

MAY 31, 2021



WITH YOU. FOR YOU.

## **Recovery...But With Hurdles**

The US economy has continued to gain momentum in 2Q boosting confidence and expectations of a recovery. It still has hurdles however I manufacturing, housing, jobs and even cyberattacks.

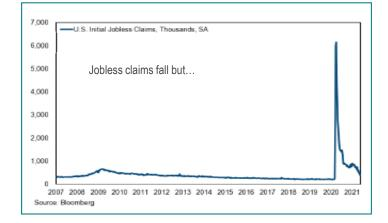
Manufacturing rose only slightly on new orders, but production actually fell and prices soared. Manufacturing faces two major hurdles: supply chain kinks and labor concerns. The delays in supply chains overall stand at a 16 year high as the global economy slowly re-opens. Since every product has gained from globalization and multiple suppliers re-starting and re-connecting those chains is a major effort. That will point to a longer-term rise in CPI. The Fed's latest Beige Book report contained a laundry list of complaints on labor shortages. One key area, metals and aluminum may be improving as the US-EU have agreed to "chart a path" to end their dispute and indeed bourbon and cycles will flow again!

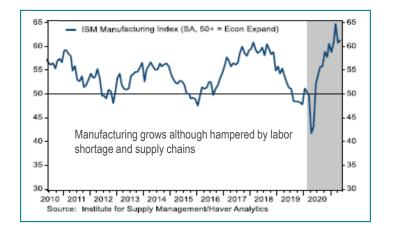
Even with fading unemployment claims there still remains 5.8M unemployed. Why they stay unemployed is a key question. Is it competing stimulus checks, childcare, or health concerns? These types of concerns are not fixed by monetary policy – it has to be fiscal policy's role to a large degree. And it ripples. Teenagers are taking many more jobs which is a concern because schools note that they are dropping out to do so. Teenagers represented 78% of the latest job increase!

Housing represents 17.5% of GDP. It is a key component to recovery. Historically low interest rates have increased demand for homes and suburban homes as folks move out of the cities with remote work. However, supply chain woes have made commodity prices for lumber through copper and chips (in appliances) soar. Lumber is up 274% over the last 12 months with wildfires, tariffs and transport.

Cyberattacks have caused slowdowns and the US has labeled ransom-ware attacks as terrorist acts. The world's largest beef producer (JBS) and the US's largest gas pipeline (Colonial) both were victims this month causing delays and price increases.

All of these feed into a major concern on inflationary pressures.







## The 800 lb. Inflation Gorilla

Inflation is painfully apparent to anyone shopping or building right now. Prices are rising generally on increased demand, labor and commodity shortages and high transportation costs and is has been compounded by cyberattacks.

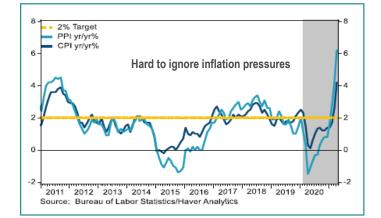
The Fed has termed this inflationary spike as "transitory" and largely fueled by supply chain problems. The Fed continues to be cautiously optimistic about the recovery and at the April meeting there was some discussion concerning scaling back the massive central bank's bond purchases "at some point" because of progress toward the Committee's employment goals.

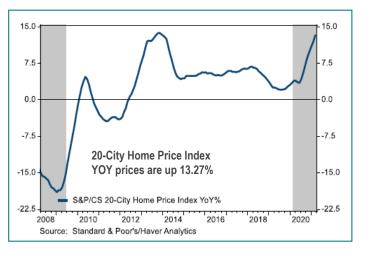
The June meeting will give us more clues. The Fed has already released plans to begin a pullback of its accommodation actions but not by stopping bond purchases or raising interest rates. They have announced an end to corporate bond purchases specifically and announced they will sell off its exchange-traded fund investments and direct bond holdings totaling roughly \$14 billion over the next months. As Pres. Daly said ...."We're talking about talking about tapering, and that is what you want out of us. You want to be long-viewed here" Indeed we do.

Other monetary aides that the Fed used last year have already expired including the credit facility for CP Funding, MMMF Liquidity facility, Primary Market Corp Credit Facility, Municipal Liquidity Facility and Term ABS Loan Facility. All of these actions are major conciliation to a recovering economy.

This does appear tied to the Administration's that would allow the recovery to pace itself. The Administration and Congress remains undeterred to move towards more stimulus. Despite the \$5.7T under Trump and Biden – and amid rising inflation fears – we continue to move more onto the US balance sheet. The new budget seeks \$6T for 2022 with trillions going to infrastructure and education. Not that it isn't needed but the debt accumulation has to be a concern.

Going forward, as federal stimulus slows, the economy and consumer spending will be reliant on more organic means such as job and income growth. While more sustainable, without artificial support, spending activity is likely to stabilize at a somewhat lower-level controlling inflation on its own. That slowing may encourage those pushing for more stimulus and disappointing those looking for a never-ending boom. Only time will tell.



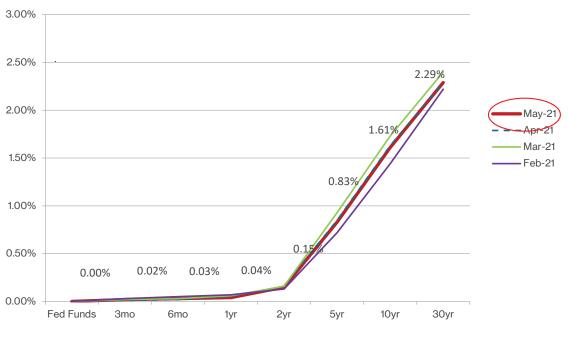






## A Stationary Curve

- The curve remains cemented while reacting to the its major concerns: Covid, inflation, stimulus programs progress, and the speed of the improving US economy
- Inflation concerns as stimulus trillions work into the economy is a major concern as inflation would raise rates.
- Short end investors remain liquid or short until some definitive signs appear.
- The various Covid vaccines have been a major boost to confidence, but a more robust economic recovery may require several more months.
- A shortage of workers is holding back the reopening of the economy.



End of Month Rates - Full Yield Curve - Fed Funds to 30yr

SOURCE: BLOOMBERG AS OF 5/31/21

#### Collin County Community College District Monthly Investment Report May 1, 2021 – May 31, 2021

#### **Portfolio Summary Management Report**

Portfolio as of 04/30/21:		Portfolio as of 05/31/21:	
Beginning Book Value	\$ 540,898,826	Ending Book Value	\$ 530.023.525
Beginning Market Value	\$ 540,071,862	Ending Market Value	\$ 530,197,968
		Unrealized Gain/Loss	\$ 174,443
WAM at Beginning Period Da	te <sup>1</sup> 53 days	WAM at Ending Period Date <sup>1</sup>	81 days
(Decrease in market value is d	ue to seasonal cash outflows)	Change in Market Value <sup>2</sup>	\$ (9,873,894)
	erage Yield to Maturity for period erage Yield 3 Month Treasury Bill for period	0.065%	

Melissa Irby, Chief Financial Officer Collin County Community College District

Julie Bradley, Associate V.P. - Controller Collin County Community College District

heston

Barbara Johnston, Associate V.P. Collin County Community College District

<sup>1</sup> WAM - weighted average maturity

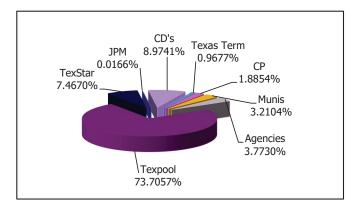
<sup>2 &</sup>quot;Change in Market Value" is required data, but will primarily reflect the receipt and expenditure of the District's funds from month to month. *Patterson & Associates* has assisted in the preparation of this consolidated investment report, with additional input provided by CCCCD.

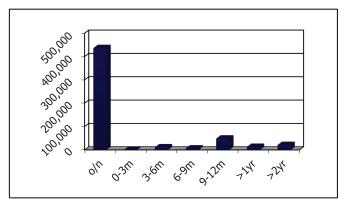
# Your Portfolio



As of May 31, 2021

- P&A constantly reviews your portfolio for optimal asset allocation and a controlled average maturity because a diversified portfolio can better adjust to volatile market conditions. These are unusual times and where extensions can be made it is important to make them to find any available safe value in the markets.
- The graphs below show asset allocations by market sector and by maturity in your portfolio. Liquidity has been reduced to little or no value but with a flat short curve it may be the only sector available out to twelve months without the use of CP. Our expectation is of continuing dismally low rates but we look for value in your authorized sectors to capture the yield available as markets change.
- The non-cash portion of your portfolio is yielding 0.32%.







#### Collin Co Comm College Dist. Portfolio Management Portfolio Summary May 31, 2021

Patterson & Associates 901 S. MoPac Suite 195 Austin, TX 78746

Investments	Par	Market	Book	% of		Days to	YTM
Investments	Value	Value	Value	Portfolio	Term	Maturity	365 Equiv.
Commercial Paper DiscAmortizing	10,000,000.00	9,992,558.33	9,992,558.33	1.89	180	141	0.193
Federal Agency Coupon Securities	20,000,000.00	20,000,104.80	19,998,170.15	3.77	1,089	875	0.335
Municipal Bonds	16,865,000.00	17,188,674.90	17,016,166.06	3.21	706	400	0.953
TexStar	39,577,079.87	39,577,079.87	39,577,079.87	7.47	1	1	0.010
Texpool	390,657,661.77	390,657,661.77	390,657,661.77	73.71	1	1	0.010
JPMorgan Chase	87,579.90	87,579.90	87,579.90	0.02	1	1	0.000
CD's - Interest Monthly/Quarterly	47,565,175.70	47,565,175.70	47,565,175.70	8.97	365	353	0.110
Texas Term	5,129,133.02	5,129,133.02	5,129,133.02	0.97	1	1	0.040
	529,881,630.26	530,197,968.29	530,023,524.80	100.00%	101	81	0.065
Investments	,		,,				
Total Earnings	May 31 Month Ending	Fiscal Year To Date					
Current Year	42,104.85	683,597.52					

.,



#### Collin Co Comm College Dist. Summary by Type May 31, 2021 Grouped by Fund

Patterson & Associates 901 S. MoPac Suite 195 Austin, TX 78746

-

Security Type	Numb Investn		Par Value	Book Value	% of Portfolio	Average YTM 365	Average Days to Maturity
Fund: Building							
Commercial Paper DiscAmortizing		1	10,000,000.00	9,992,558.33	1.89	0.193	141
Federal Agency Coupon Securities		1	5,000,000.00	5,000,000.00	0.94	0.400	1,015
Municipal Bonds		2	8,000,000.00	8,041,695.54	1.52	0.371	297
Texpool		1	67,574,798.15	67,574,798.15	12.75	0.010	1
TexStar		1	28,259,317.02	28,259,317.02	5.33	0.010	1
	Subtotal	6	118,834,115.17	118,868,369.04	22.43	0.066	75
Fund: 2018 Bond Series							
Техрооі		1	0.00	0.00	0.00	0.000	0
	Subtotal	1	0.00	0.00	0.00	0.000	0
Fund: 2020 Bond Series							
Texpool		1	101,580,580.81	101,580,580.81	19.17	0.010	1
	Subtotal	1	101,580,580.81	101,580,580.81	19.17	0.010	1
Fund: Debt Service							
Texas Term		1	20.50	20.50	0.00	0.000	1
Texpool		1	21,114,393.93	21,114,393.93	3.98	0.010	1
	Subtotal	2	21,114,414.43	21,114,414.43	3.98	0.010	1
Fund: Operating							
Municipal Bonds		2	8,865,000.00	8,974,470.52	1.69	1.474	492
CD's - Interest Monthly/Quarterly		1	47,565,175.70	47,565,175.70	8.97	0.110	353
Federal Agency Coupon Securities		3	15,000,000.00	14,998,170.15	2.83	0.314	829
JPMorgan Chase		1	87,579.90	87,579.90	0.02	0.000	1
Texas Term		1	5,129,112.52	5,129,112.52	0.97	0.040	1
Texpool		1	114,232,786.43	114,232,786.43	21.55	0.010	1
TexStar		1	11,317,762.85	11,317,762.85	2.14	0.010	1

#### Collin Co Comm College Dist. Summary by Type May 31, 2021 Grouped by Fund

Security Type		nber of tments	Par Value	Book Value	% of Portfolio	Average YTM 365	Average Days to Maturity
	 Subtotal	10	202,197,417.40	202,305,058.07	38.17	0.122	167
Fund: Stabilization							
Texpool		1	86,155,102.45	86,155,102.45	16.25	0.010	1
	 Subtotal	1	86,155,102.45	86,155,102.45	16.25	0.010	1
	Total and Average	21	529,881,630.26	530,023,524.80	100.00	0.065	81



#### Collin Co Comm College Dist. Fund BLDG - Building Investments by Fund May 31, 2021

Patterson & Associates 901 S. MoPac Suite 195 Austin, TX 78746

CUSIP	Investment #	lssuer	Purchase Date	Book Value	Par Value	Market Value	Current Rate	ҮТМ 360	YTM 365	Maturity Da Date Ma	-
Commercial Pa	per DiscAmortiziı	ng									
06742XEF0	10173	Barclays Bank CP	04/23/2021	9,992,558.33	10,000,000.00	9,992,558.33		0.190	0.192	10/20/2021	141
			Subtotal and Average	9,992,558.33	10,000,000.00	9,992,558.33	-	0.190	0.193	_	141
Federal Agency	Coupon Securities	3									
3130ALJ70	10172	FHLB Call Note	03/12/2021	5,000,000.00	5,000,000.00	5,000,064.05	0.400	0.394	0.400	03/12/2024	1,015
				5,000,000.00	5,000,000.00	5,000,064.05	-	0.395	0.400	_	1,015
Municipal Bond	ls										
419792ZH2	10170	State of Hawaii	10/29/2020	3,000,000.00	3,000,000.00	3,012,000.00	0.429	0.422	0.428	10/01/2022	487
476576QP1	10171	Jersey City NJ	12/03/2020	5,041,695.54	5,000,000.00	5,047,500.00	2.000	0.331	0.335	12/02/2021	184
			Subtotal and Average	8,041,695.54	8,000,000.00	8,059,500.00		0.365	0.371		297
TexStar											
2450	10007	TexStar	02/01/2016	28,259,317.02	28,259,317.02	28,259,317.02	0.010	0.009	0.010		1
				28,259,317.02	28,259,317.02	28,259,317.02	-	0.010	0.010	_	1
Texpool											
700001	10009	Texpool	02/01/2016	67,574,798.15	67,574,798.15	67,574,798.15	0.010	0.010	0.010		1
			Subtotal and Average	67,574,798.15	67,574,798.15	67,574,798.15	-	0.010	0.010	_	1
			Total Investments and Average	118,868,369.04	118,834,115.17	118,886,237.55		0.065	0.066		75

#### Fund BOND18 - 2018 Bond Series Investments by Fund May 31, 2021

CUSIP	Investment #	lssuer	Purchase Date	Book Value	Par Value	Market Value	Current Rate	YTM 360	YTM 365	Maturity Days To Date Maturity
Texpool										
700006	10067	Texpool	04/12/2018	0.00	0.00	0.00	_			1
			Subtotal and Average	0.00	0.00	0.00	_	0.000	0.000	0
			Total Investments and Average	0.00	0.00	0.00		0.000	0.000	0

#### Fund BOND20 - 2020 Bond Series Investments by Fund May 31, 2021

CUSIP	Investment #	lssuer	Purchase Date	Book Value	Par Value	Market Value	Current Rate	YTM 360	YTM 365	Maturity Days To Date Maturity
Texpool										
700006A	10164	Texpool	04/29/2020	101,580,580.81	101,580,580.81	101,580,580.81	0.010	0.010	0.010	1
			Subtotal and Average	101,580,580.81	101,580,580.81	101,580,580.81		0.010	0.010	1
			Total Investments and Average	101,580,580.81	101,580,580.81	101,580,580.81		0.010	0.010	1

#### Fund DS - Debt Service Investments by Fund May 31, 2021

CUSIP	Investment #	Issuer	Purchase Date	Book Value	Par Value	Market Value	Current Rate	YTM 360	YTM 365	Maturity Days To Date Maturity
Texpool										
700004	10010	Texpool	02/01/2016	21,114,393.93	21,114,393.93	21,114,393.93	0.010	0.010	0.010	1
			Subtotal and Average	21,114,393.93	21,114,393.93	21,114,393.93		0.010	0.010	1
Texas Term										
1291-01	10141	TexasDAILY	02/04/2019	20.50	20.50	20.50				1
			Subtotal and Average	20.50	20.50	20.50		0.000	0.000	1
			Total Investments and Average	21,114,414.43	21,114,414.43	21,114,414.43		0.010	0.010	1

### Fund OPER - Operating Investments by Fund May 31, 2021

CUSIP	Investment #	lssuer	Purchase Date	Book Value	Par Value	Market Value	Current Rate	YTM 360	YTM 365	Maturity Da Date Ma	•
Federal Agency	Coupon Securities	3									
3133EL5J9	10167	FFCB Call Note	09/16/2020	4,999,608.70	5,000,000.00	5,001,420.00	0.300	0.305	0.310	09/01/2023	822
3133EL6U3	10169	FFCB Call Note	09/16/2020	4,998,561.45	5,000,000.00	4,998,543.60	0.280	0.309	0.313	09/14/2023	835
3134GWK47	10168	FHLMC Call Note	09/16/2020	5,000,000.00	5,000,000.00	5,000,077.15	0.305	0.312	0.316	09/08/2023	829
			Subtotal and Average	14,998,170.15	15,000,000.00	15,000,040.75	_	0.309	0.314		828
Municipal Bond	s										
20772J3G5	10162	State of Connecticut	04/20/2020	5,903,714.62	5,865,000.00	5,995,554.90	2.020	1.440	1.460	08/15/2022	440
20772KAE9	10163	State of Connecticut	04/20/2020	3,070,755.90	3,000,000.00	3,133,620.00	2.990	1.479	1.500	01/15/2023	593
			Subtotal and Average	8,974,470.52	8,865,000.00	9,129,174.90	-	1.454	1.474		492
TexStar											
5450	10008	TexStar	02/01/2016	11,317,762.85	11,317,762.85	11,317,762.85	0.010	0.009	0.010		1
			Subtotal and Average	11,317,762.85	11,317,762.85	11,317,762.85	-	0.010	0.010	_	1
Texpool											
700003	10011	Texpool	02/01/2016	114,232,786.43	114,232,786.43	114,232,786.43	0.010	0.010	0.010		1
			Subtotal and Average	114,232,786.43	114,232,786.43	114,232,786.43	-	0.010	0.010	_	1
JPMorgan Chas	e										
7828	10012	JPMorgan Chase Commercial Chk	.g 02/01/2016	87,579.90	87,579.90	87,579.90					1
			Subtotal and Average	87,579.90	87,579.90	87,579.90	-	0.000	0.000		1
CD's - Interest M	/onthly/Quarterly										
172128542B	10174	East West Bank	05/20/2021	47,565,175.70	47,565,175.70	47,565,175.70	0.110	0.108	0.110	05/20/2022	353
			Subtotal and Average	47,565,175.70	47,565,175.70	47,565,175.70	-	0.108	0.110		353
Texas Term											
1291-00	10142	TexasDAILY	02/06/2019	5,129,112.52	5,129,112.52	5,129,112.52	0.040	0.039	0.040		1
			Subtotal and Average	5,129,112.52	5,129,112.52	5,129,112.52	-	0.039	0.040	_	1
		Total Inve	estments and Average	202,305,058.07	202,197,417.40	202,461,633.05		0.120	0.122		166

#### Fund STABL - Stabilization Investments by Fund May 31, 2021

CUSIP	Investment #	lssuer	Purchase Date	Book Value	Par Value	Market Value	Current Rate	YTM 360	YTM 365	Maturity Days To Date Maturity
Texpool										
700005	10050	Texpool	01/24/2018	86,155,102.45	86,155,102.45	86,155,102.45	0.010	0.010	0.010	1
			Subtotal and Average	86,155,102.45	86,155,102.45	86,155,102.45		0.010	0.010	1
			Total Investments and Average	86,155,102.45	86,155,102.45	86,155,102.45		0.010	0.010	1



#### Collin Co Comm College Dist. Cash Reconciliation Report For the Period May 1, 2021 - May 31, 2021 Grouped by Fund

Patterson & Associates 901 S. MoPac Suite 195 Austin, TX 78746

Trans. Date	Investment #	Fund	Trans. Type	Security ID	Par Value	Security Description	Maturity Date	Purchases	Interest	Redemptions	Cash
Operatin	ıg										
05/20/2021	1 10165	OPER	Interest	172128542A	47,269,476.94	EWB 47.3M 0.62% Mat. 05/20/2021	05/20/2021	0.00	15,348.01	0.00	15,348.01
05/20/2021	1 10165	OPER	Interest	172128542A	47,269,476.94	EWB 47.3M 0.62% Mat. 05/20/2021	05/20/2021	-15,348.01	0.00	0.00	-15,348.01
05/20/2021	1 10174	OPER	Purchase	172128542B	47,563,455.57	EWB 47.6M 0.11% Mat. 05/20/2022	05/20/2022	-47,563,455.57	0.00	0.00	-47,563,455.57
05/31/2021	1 10174	OPER	Interest	172128542B	47,563,455.57	EWB 47.6M 0.11% Mat. 05/20/2022	05/20/2022	0.00	1,720.13	0.00	1,720.13
05/31/2021	1 10174	OPER	Interest	172128542B	47,563,455.57	EWB 47.6M 0.11% Mat. 05/20/2022	05/20/2022	-1,720.13	0.00	0.00	-1,720.13
							Subtotal	-47,580,523.71	17,068.14	0.00	-47,563,455.57
							Total	-47,580,523.71	17,068.14	0.00	-47,563,455.57



### Collin Co Comm College Dist. Purchases Report Sorted by Fund - Fund May 1, 2021 - May 31, 2021

Patterson & Associates 901 S. MoPac Suite 195 Austin, TX 78746

CUSIP	Investment #	Fund	Sec. <sub>Type</sub> Issuer		rchase Date Payment Periods	Principal Purchased	Accrued Interest Rate at at Purchase Purchase	Maturity Date	YTM	Ending Book Value
Operating										
172128542B	10174	OPER	RR4 EWB	47,563,455.57 05/	/20/2021 / - Monthly	47,563,455.57	0.110	05/20/2022	0.110	47,565,175.70
			Subtotal	47,563,455.57		47,563,455.57	0.00			47,565,175.70
			Total Purchases	47,563,455.57		47,563,455.57	0.00			47,565,175.70



#### Collin Co Comm College Dist. Interest Earnings Sorted by Fund - Fund May 1, 2021 - May 31, 2021 Yield on Average Book Value

Patterson & Associates 901 S. MoPac Suite 195 Austin, TX 78746

-

											Adjusted Interest	Earnings
CUSIP	Investment #	Fund	Security Type	Ending Par Value	Beginning Book Value	Average Book Value	Maturity Date	Current Rate	Annualized Yield	Interest Earned	Amortization/ Accretion	Adjusted Interest Earnings
Fund: Building	g											
2450	10007	BLDG	RRP	28,259,317.02	28,259,077.03	28,259,108.00		0.010	0.010	239.99	0.00	239.99
700001	10009	BLDG	RR2	67,574,798.15	67,574,213.44	67,574,288.89		0.010	0.010	584.71	0.00	584.71
3130ALJ70	10172	BLDG	FAC	5,000,000.00	5,000,000.00	5,000,000.00	03/12/2024	0.400	0.392	1,666.67	0.00	1,666.67
06742XEF0	10173	BLDG	ACP	10,000,000.00	9,990,922.22	9,991,766.67	10/20/2021		0.193	0.00	1,636.11	1,636.11
419792ZH2	10170	BLDG	MC1	3,000,000.00	3,000,000.00	3,000,000.00	10/01/2022	0.429	0.421	1,072.50	0.00	1,072.50
476576QP1	10171	BLDG	MC1	5,000,000.00	5,048,606.41	5,044,928.04	12/02/2021	2.000	0.332	8,333.33	-6,910.87	1,422.46
			Subtotal	118,834,115.17	118,872,819.10	118,870,091.59			0.066	11,897.20	-5,274.76	6,622.44
Fund: 2020 Bc	ond Series											
700006A	10164	BOND20	RR2	101,580,580.81	104,433,247.48	104,065,161.46		0.010	0.010	900.46	0.00	900.46
			Subtotal	101,580,580.81	104,433,247.48	104,065,161.46			0.010	900.46	0.00	900.46
Fund: Debt Se	ervice											
700004	10010	DS	RR2	21,114,393.93	18,104,354.48	18,686,932.34		0.010	0.010	161.53	0.00	161.53
1291-01	10141	DS	RR5	20.50	20.50	20.50				0.00	0.00	0.00
			Subtotal	21,114,414.43	18,104,374.98	18,686,952.84			0.010	161.53	0.00	161.53
Fund: Operati	ng											
5450	10008	OPER	RRP	11,317,762.85	11,317,666.75	11,317,679.15		0.010	0.010	96.10	0.00	96.10
700003	10011	OPER	RR2	114,232,786.43	126,251,493.59	122,859,798.21		0.010	0.010	1,063.00	0.00	1,063.00
7828	10012	OPER	RR3	87,579.90	362,706.28	327,206.10				0.00	0.00	0.00
3134GWK47	10168	OPER	FAC	5,000,000.00	5,000,000.00	5,000,000.00	09/08/2023	0.305	0.299	1,270.83	0.00	1,270.83
172128542A	10165	OPER	RR4	0.00	47,548,107.56	29,142,388.50	05/20/2021	0.620	0.620	15,348.01	0.00	15,348.01
172128542B	10174	OPER	RR4	47,565,175.70	0.00	18,411,715.71	05/20/2022	0.110	0.110	1,720.13	0.00	1,720.13
3133EL5J9	10167	OPER	FAC	5,000,000.00	4,999,478.26	4,999,547.69	09/01/2023	0.300	0.325	1,250.00	130.44	
3133EL6U3	10169	OPER	FAC	5,000,000.00	4,998,142.46	4,998,365.47	09/14/2023	0.280	0.374	1,166.66	418.99	
1291-00	10142	OPER	RR5	5,129,112.52	5,128,929.85	5,128,953.42		0.040	0.042	182.67	0.00	182.67
20772KAE9	10163	OPER	MC1	3,000,000.00	3,074,390.62	3,072,456.01	01/15/2023	2.990	1.472	7,475.00	-3,634.72	3,840.28
20772J3G5	10162	OPER	MC1	5,865,000.00	5,906,390.74	5,904,966.36	08/15/2022	2.020	1.435	9,872.75	-2,676.12	7,196.63

Portfolio CCCC AP IE (PRF\_IE) 7.2.0 Report Ver. 7.3.6.1

Run Date: 06/10/2021 - 12:04

#### Collin Co Comm College Dist. Interest Earnings May 1, 2021 - May 31, 2021

Adjusted Interest Earnings

CUSIP	Investment #	Fund	Security Type	Ending Par Value	Beginning Book Value	Average Book Value	Maturity Date	Current Rate	Annualized Yield	Interest Earned	Amortization/ Accretion	Adjusted Interest Earnings
			- Subtotal	202,197,417.40	214,587,306.11	211,163,076.62			0.188	39,445.15	-5,761.41	33,683.74
Fund: Stabili	ization											
700005	10050	STABL	RR2	86,155,102.45	84,901,077.86	85,143,744.77		0.010	0.010	736.68	0.00	736.68
			Subtotal	86,155,102.45	84,901,077.86	85,143,744.77			0.010	736.68	0.00	736.68
			Total	529,881,630.26	540,898,825.53	537,929,027.28			0.092	53,141.02	-11,036.17	42,104.85



#### Collin Co Comm College Dist. Amortization Schedule May 1, 2021 - May 31, 2021 Sorted By Fund - Fund

Patterson & Associates 901 S. MoPac Suite 195 Austin, TX 78746

Investment #		Maturity Date Be	ginning Par Value	Purchase	Original Premium	Ending	Amounts Amortized	Amount Amortized	Amt Amortized	Amount Unamortized
lssuer	Fund	Amort. Date	Current Rate	Principal	or Discount	Book Value	And Unamortized As of 05/01/2021		Through 05/31/2021	Through 05/31/2021
Building										
10173 Barclays Bank (	BLDG CP	10/20/2021	10,000,000.00	9,990,500.00	-9,500.00	9,992,558.33	422.22 -9,077.78	1,636.11	2,058.33	-7,441.67
10171 Jersey City NJ	BLDG	12/02/2021	5,000,000.00 2.000	5,082,700.00	82,700.00	5,041,695.54	-34,093.59 48,606.41	-6,910.87	-41,004.46	41,695.54
			Subtotal	15,073,200.00	73,200.00	15,034,253.87	-33,671.37 39,528.63	-5,274.76	-38,946.13	34,253.87
Operating										
10162 State of Connec	OPER ticut	08/15/2022	5,865,000.00 2.020	5,939,485.50	74,485.50	5,903,714.62	-33,094.76 41,390.74	-2,676.12	-35,770.88	38,714.62
10163 State of Connec	OPER cticut	01/15/2023	3,000,000.00 2.990	3,119,340.00	119,340.00	3,070,755.90	-44,949.38 74,390.62	-3,634.72	-48,584.10	70,755.90
10167 FFCB Call Note	OPER	09/01/2023 09/01/2021	5,000,000.00 0.300	4,998,500.00	-1,500.00	4,999,608.70	978.26 -521.74	130.44	1,108.70	-391.30
10169 FFCB Call Note	OPER	09/14/2023 09/14/2021	5,000,000.00 0.280	4,995,000.00	-5,000.00	4,998,561.45	3,142.46 -1,857.54	418.99	3,561.45	-1,438.55
10168 FHLMC Call No	OPER te	09/08/2023 03/08/2021	5,000,000.00 0.305	4,998,250.00	-1,750.00	5,000,000.00	1,750.00 0.00	0.00	1,750.00	0.00
			Subtotal	24,050,575.50	185,575.50	23,972,640.67	-72,173.42 113,402.08	-5,761.41	-77,934.83	107,640.67
			Total	39,123,775.50	258,775.50	39,006,894.54	-105,844.79 152,930.71	-11,036.17	-116,880.96	141,894.54



#### Collin Co Comm College Dist. Projected Cashflow Report Sorted by Monthly For the Period June 1, 2021 - December 31, 2021

Patterson & Associates 901 S. MoPac Suite 195 Austin, TX 78746

-

Projected <u>Trans. Date</u> Investment #	Fund	Security ID	Transaction Type	lssuer	Par Value	Original Cost	Principal	Interest	Total
June 2021			1100				· · · · ·		
06/08/2021 10168	OPER	3134GWK47	Call	FHLMC Call Note	5,000,000.00	4,998,250.00	5,000,000.00	0.00	5,000,000.00
06/12/2021 10172	BLDG	3130ALJ70	Call	FHLB Call Note	5,000,000.00	5,000,000.00	5,000,000.00	0.00	5,000,000.00
				Total for June 2021	10,000,000.00	9,998,250.00	10,000,000.00	0.00	10,000,000.00
July 2021									
07/15/2021 10163	OPER	20772KAE9	Interest	State of Connecticut	0.00	0.00	0.00	44,850.00	44,850.00
				Total for July 2021	0.00	0.00	0.00	44,850.00	44,850.00
August 2021									
08/15/2021 10162	OPER	20772J3G5	Interest	State of Connecticut	0.00	0.00	0.00	59,236.50	59,236.50
				Total for August 2021	0.00	0.00	0.00	59,236.50	59,236.50
September 2021									
09/01/2021 10167	OPER	3133EL5J9	Interest	FFCB Call Note	0.00	0.00	0.00	7,500.00	7,500.00
09/01/2021 10167	OPER	3133EL5J9	Call	FFCB Call Note	5,000,000.00	4,998,500.00	5,000,000.00	0.00	5,000,000.00
09/08/2021 10168	OPER	3134GWK47	Interest	FHLMC Call Note	0.00	0.00	0.00	7,625.00	7,625.00
09/12/2021 10172	BLDG	3130ALJ70	Interest	FHLB Call Note	0.00	0.00	0.00	10,000.00	10,000.00
09/14/2021 10169	OPER	3133EL6U3	Interest	FFCB Call Note	0.00	0.00	0.00	7,000.00	7,000.00
09/14/2021 10169	OPER	3133EL6U3	Call	FFCB Call Note	5,000,000.00	4,995,000.00	5,000,000.00	0.00	5,000,000.00
				Total for September 2021	10,000,000.00	9,993,500.00	10,000,000.00	32,125.00	10,032,125.00
October 2021									
10/01/2021 10170	BLDG	419792ZH2	Interest	State of Hawaii	0.00	0.00	0.00	11,869.00	11,869.00
10/20/2021 10173	BLDG	06742XEF0	Maturity	Barclays Bank CP	10,000,000.00	9,990,500.00	10,000,000.00	0.00	10,000,000.00
				Total for October 2021	10,000,000.00	9,990,500.00	10,000,000.00	11,869.00	10,011,869.00
December 2021									
12/02/2021 10171	BLDG	476576QP1	Maturity	Jersey City NJ	5,000,000.00	5,082,700.00	5,000,000.00	99,722.22	5,099,722.22
				Total for December 2021	5,000,000.00	5,082,700.00	5,000,000.00	99,722.22	5,099,722.22
				GRAND TOTALS:	35,000,000.00	35,064,950.00	35,000,000.00	247,802.72	35,247,802.72