2024-2025 Budget Priorities

The following budget priorities have been identified as the basis of the development of the District's 2024-2025 budget. As the Board of Trustees and Administration work through the budget development process in the coming months, these priorities may be adjusted or modified to meet identified needs of the District.

- > Staffing at levels that meet student needs (including services, such as special education, dyslexia, ESL, etc.)
- ➤ Given the fact that the Basic Allotment has not been increased since 2019, the resources in the areas of greatest need include funding to support the District's increased safety and security measures on campuses.
- Freeze hiring and creating new positions due to growth where possible.
- Work to understand and maintain salaries and pay structures that are competitive in the market.
- Include funding to purchase instructional materials that align with our instructional focus for the year.
- Include funding to purchase technology to implement the District's technology plan and for new classrooms attributable to student growth that is consistent with the standard in existing classrooms.
- ➤ Include funding to provide for the basic operations of the District, such as utilities, maintenance services, custodial services, grounds services, insurance, etc.
- > Provide for the additional operational costs of opening a new campus.
- Take into consideration the makeup of the District's primarily residential property tax base.
- Use conservative student growth projections in staffing and budgeting given the apparent housing slow down and lower than expected enrollment growth based on current student enrollment/registration.
- > Consider the impact of historic inflation on the district's operations and ensure adequate monies are budgeted to cover costs.
- During the 2023 regular legislative session the Texas Legislature did not deliver on promised and expected increases in funding for teacher and staff compensation and safety, even with significant inflation and a \$30 billion+ surplus available at the state level. Therefore, the District will make significant budget cuts, adjusting operations to decrease costs and using attrition and growth to decrease staffing expenditures.

Aledo Independent School District 2024-2025 Budget Highlights

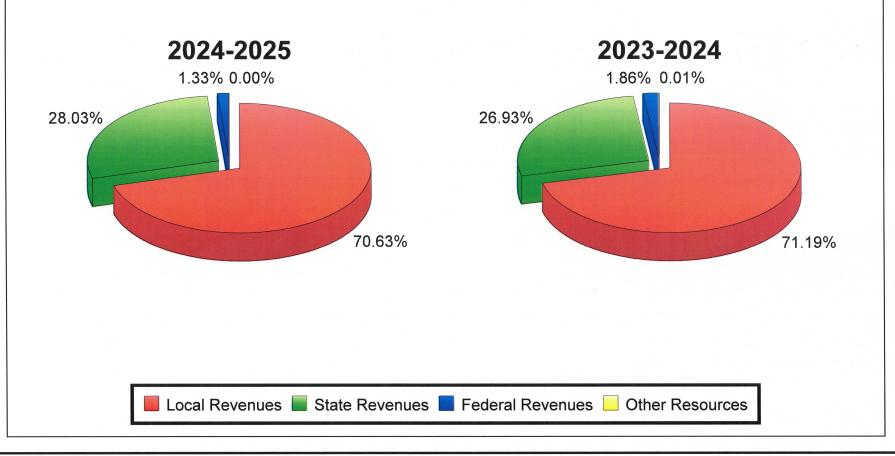
- ➤ Projected student enrollment 8,406, an increase of 245 students (3.00%) from the Fall 2023 PEIMS submission.
- ➤ Projected average daily attendance 7,817.58 (93.0% of projected student enrollment).
- ➤ 2024 certified taxable value of all property in the District is \$6,867,156,827, an increase in value of \$566.77 million, or 9.00% from the 2023 certified values.
- ➤ Current year tax collections based on a projected 99.0% collection rate.
- ➤ The following additional staff positions approved during the March 2024, April 2024, and May 2024 board meetings at a projected cost of approximately \$256,000:
 - Lynn McKinney Elementary School:
 - 1 principal
 - 1 secretary/administrative assistant
 - 1 PEIMS clerk
 - 1 physical education aide
 - 2 special education instructional aides
 - 1 lunchroom monitor
- ➤ General pay increase (GPI) of approximately \$1,514,700 as follows:
 - Teacher step increase of approximately \$187,000.
 - Police Officer and Bus Driver salary adjustments of approximately \$127,700.
 - One-time payment in September 2024 of approximately \$1,200,000 as follows:
 - \$1,200 for eligible staff regularly scheduled to work 20 or more hours per week (full-time employment).
 - \$600 for eligible staff working less than full-time employment.
 - Eligible staff on FMLA/Leave will receive payment when return to duty.
- ➤ \$507,225 budget increase for custodial services and grounds services due to change in provider of custodial services during 2023-2024 fiscal year and for adding custodial/grounds services for Lynn McKinney Elementary School.
- > \$270,000 budget increase for utilities for the District and adding Lynn McKinney Elementary School.
- > \$530,500 budget increase for additional cost of the District's property/casualty coverage.
- ➤ Projected increase of approximately \$270,000 in the District's Chapter 49 payment to the Texas Education Agency.

\triangleright	Tax rates:		Actual	Proposed
			<u>2023-2024</u>	2024-2025
		General Fund (M&O)	\$ 0.7575	\$ 0.7552
		Debt Service Fund (Í&S)	0.4500	0.4500
		Total	\$ 1 2075	\$ 1 2052

Aledo Independent School District Budget Summary All Budgeted Funds

	General <u>Fund</u>	Debt Service <u>Fund</u>	Child Nutrition <u>Fund</u>	2024-2025 Proposed <u>Total</u>	2023-2024 Budget <u>Total</u>	Yearly <u>Difference</u>	% of <u>Change</u>
Projected Fund Balance, September 1	22,869,390	4,642,862	<u>1,456,735</u>	28,968,987	32,447,298		
Revenues							
Local Revenues	51,352,357	29,143,332	2,915,500	83,411,189	80,364,125	3,047,064	3.79
State Revenues	30,295,824	2,800,000	12,500	33,108,324	30,398,563	2,709,761	8.91
Federal Revenues	300,000	0	1,275,313	1,575,313	2,103,163	(527,850)	(25.10)
Other Resources	<u>5,500</u>	<u>0</u>	<u>0</u>	<u>5,500</u>	<u>15,000</u>	<u>(9,500)</u>	<u>(63.33)</u>
Total Revenues & Other Resources	<u>81,953,681</u>	31,943,332	4,203,313	118,100,326	112,880,851	<u>5,219,475</u>	<u>4.62</u>
<u>Appropriations</u>							
Payroll Costs	63,937,188	0	1,951,444	65,888,632	66,732,595	(843,963)	(1.26)
Professional & Contracted Services	11,395,804	0	56,500	11,452,304	10,727,009	725,295	6.76
Supplies & Materials	3,621,167	0	2,085,269	5,706,436	6,007,374	(300,938)	(5.01)
Other Operating Expense	3,739,461	0	10,100	3,749,561	3,492,071	257,490	7.37
Debt Service	0	31,943,332	0	31,943,332	28,989,643	2,953,689	10.19
Capital Outlay	21,150	0	100,000	121,150	410,470	(289,320)	(70.49)
Transfers Out/Other Uses	<u>0</u>	<u>0</u>	<u>0</u>	<u>0</u>	<u>0</u>	<u>0</u>	<u>0.00</u>
Total Appropriations	82,714,770	31,943,332	4,203,313	118,861,415	116,359,162	<u>2,502,253</u>	<u>2.15</u>
Increase (Decrease) in Fund Balance	<u>(761,089)</u>	<u>o</u>	<u>0</u>	<u>(761,089)</u>	(3,478,311)		
Projected Fund Balance, August 31	22,108,301	4,642,862	1,456,735	28,207,898	28,968,987		
Fund Balance as a % of Appropriations	26.73	14.53	34.66	23.73	24.90		

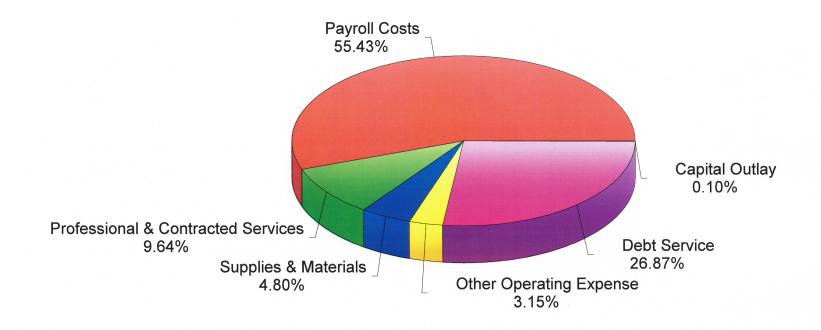
Aledo ISD Total Revenues by Source All Budgeted Funds



Aledo Independent School District Appropriation Summary by Function & Object All Budgeted Funds

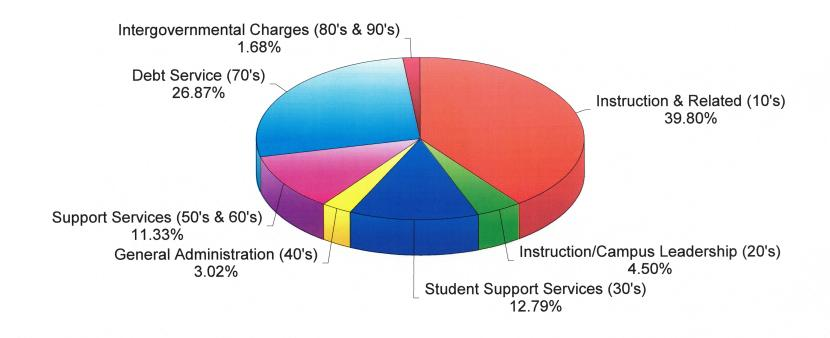
	Payroll	Professional & Contracted	Supplies &	Other Operating	Debt	Capital	2024-2025 Proposed	% of
<u>Function</u>	<u>Costs</u>	<u>Services</u>	<u>Materials</u>	<u>Expenses</u>	<u>Service</u>	<u>Outlay</u>	<u>Total</u>	<u>Total</u>
Function 11 - Classroom Instruction	43,230,638	1,028,716	1,176,484	138,400	0	0	45,574,238	38.35
Function 12 - Instructional Resources/Media Services	753,158	35,560	43,788	5,937	0	0	838,443	0.71
Function 13 - Curriculum/Instructional Staff Development	612,084	52,300	20,500	208,725	0	0	893,609	0.75
Function 21 - Instructional Leadership	927,460	1,500	15,000	25,875	0	0	969,835	0.82
Function 23 - School Leadership	4,288,802	4,000	56,800	33,200	0	0	4,382,802	3.69
Function 31 - Guidance & Counseling Services	2,764,258	20,000	93,250	25,500	0	0	2,903,008	2.44
Function 33 - Health Services	708,144	1,100	34,915	1,300	0	0	745,459	0.63
Function 34 - Student (Pupil) Transportation	2,979,543	126,000	696,000	129,350	0	13,150	3,944,043	3.32
Function 35 - Food Services	2,086,519	56,500	2,085,269	13,100	0	100,000	4,341,388	3.65
Function 36 - Cocurricular & Extracurricular Activities	1,684,761	365,750	499,955	710,749	0	8,000	3,269,215	2.75
Function 41 - General Administration	2,749,248	501,891	46,000	294,500	0	0	3,591,639	3.02
Function 51 - Facilities Maintenance & Operations	1,372,840	6,923,725	315,400	2,015,125	0	0	10,627,090	8.94
Function 52 - Security & Monitoring Services	596,035	142,800	76,575	3,500	0	0	818,910	0.69
Function 53 - Data Processing Services	1,065,091	197,462	546,500	143,800	0	0	1,952,853	1.64
Function 61 - Community Services	70,051	0	0	500	0	0	70,551	0.06
Function 71 - Debt Service	0	0	0	0	31,943,332	0	31,943,332	26.87
Function 81 - Facilities Acquisition & Construction	0	75,000	0	0	0	0	75,000	0.06
Function 91 - Chapter 41 Recapture	0	990,000	0	0	0	0	990,000	0.83
Function 99 - Other Intergovernmental Charges	0	930,000	0	0	0	0	930,000	0.78
Total Appropriations	65,888,632	11,452,304	5,706,436	3,749,561	31,943,332	121,150	118,861,415	100.00
% of Total	55.43	9.64	4.80	3.15	26.87	0.10	100.00	
70 00 1000								
<u>Summary</u>								
Instruction & Related (10's)	44,595,880	1,116,576	1,240,772	353,062	0	0	47,306,290	39.80
Instruction/Campus Leadership (20's)	5,216,262	5,500	71,800	59,075	0	0	5,352,637	4.50
Student Support Services (30's)	10,223,225	569,350	3,409,389	879,999	0	121,150	15,203,113	12.79
General Administration (40's)	2,749,248	501,891	46,000	294,500	0	0	3,591,639	3.02
Support Services (50's & 60's)	3,104,017	7,263,987	938,475	2,162,925	0	0	13,469,404	11.33
Debt Service (70's)	0	0	0	0	31,943,332	0	31,943,332	26.87
Intergovernmental Charges (80's & 90's)	0	1,995,000	0	0	0	0	1,995,000	1.68
Total Appropriations	65,888,632	11,452,304	5,706,436	3,749,561	31,943,332	121,150	118,861,415	100.00

Aledo ISD Total Appropriations by Object All Budgeted Funds



2024-2025

Aledo ISD Total Appropriations by Function All Budgeted Funds



2024-2025

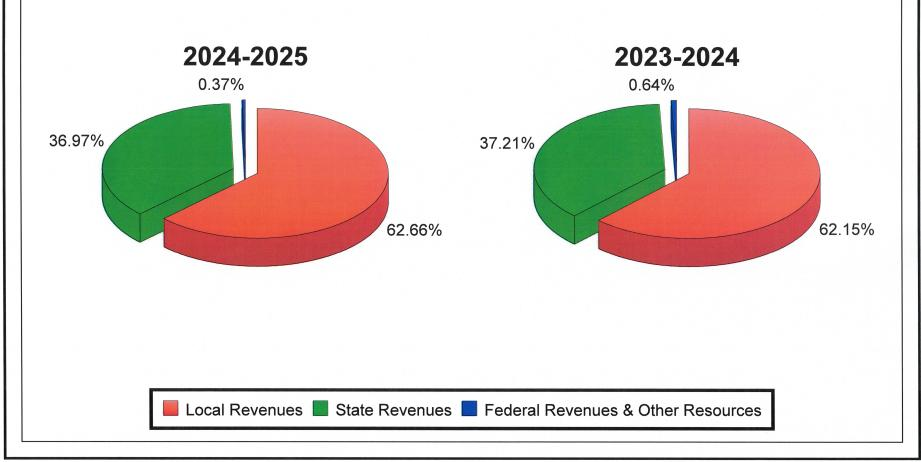
Aledo Independent School District Revenue Summary by Source General Fund

	2023-2024 <u>Budget</u>	2024-2025 Proposed	Difference	% of Change
Local Revenues	<u> Duuget</u>	<u>г торозси</u>	Difference	<u>Ondrige</u>
Local Taxes - Current Year	47,006,482	48,089,357	1,082,875	2.30
Local Taxes - Prior Years	325,000	325,000	0	0.00
Penalties & Interest	180,000	180,000	0	0.00
Interest from Investments - Bank	40,000	50,000	10,000	25.00
Interest from Investments - TexPool	1,125,000	1,350,000	225,000	20.00
Facility Use/Rent	35,000	85,000	50,000	142.86
Facility Use/Rent, Athletic Fees, & Parking	42,500	192,500	150,000	352.94
Miscellaneous Revenue, Gifts/Donations, & Fees	340,000	434,000	94,000	27.65
Athletic Receipts & Concessions - Stadium	<u>530,500</u>	646,500	<u>116,000</u>	<u>21.87</u>
Total Local Revenues	49,624,482	<u>51,352,357</u>	<u>1,727,875</u>	<u>3.48</u>
State Revenues				
Per Capita & Foundation School Program	25,529,426	26,116,687	587,261	2.30
TRS On-Behalf Benefit	4,179,137	4,179,137	<u>0</u>	0.00
Total State Revenues	29,708,563	30,295,824	<u>587,261</u>	<u>1.98</u>

Aledo Independent School District Revenue Summary by Source General Fund

	2023-2024 <u>Budget</u>	2024-2025 <u>Proposed</u>	<u>Difference</u>	% of <u>Change</u>
Federal Revenues & Other Resources				
School Health/SHARS Funding	500,000	300,000	(200,000)	(40.00)
Sale of Personal Property/Special Items	5,000	5,000	0	0.00
Gas Lease Receipts	<u>10,000</u>	<u>500</u>	(9,500)	(95.00)
Total Federal Revenues & Other Resources	<u>515,000</u>	<u>305,500</u>	(209,500)	(40.68)
Total Revenues & Other Resources	79,848,045	81,953,681	2,105,636	2.64
	2023-2024	% of	2024-2025	% of
	<u>Budget</u>	<u>Total</u>	<u>Proposed</u>	<u>Total</u>
Summary				
Local Revenues	49,624,482	62.15	51,352,357	62.66
State Revenues	29,708,563	37.21	30,295,824	36.97
Federal Revenues & Other Resources	<u>515,000</u>	0.64	305,500	0.37
Total Revenues & Other Resources	79,848,045	100.00	81,953,681	100.00

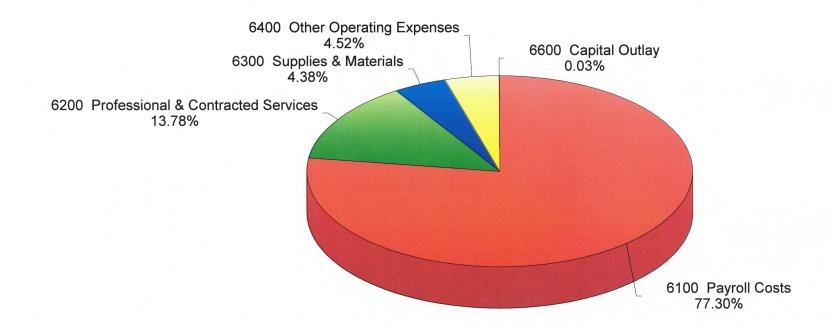




Aledo Independent School District Appropriation Summary by Function & Object General Fund

	2023-2024 <u>Budget</u>	% of <u>Total</u>	2024-2025 Proposed	% of Total
Summary by Function			<u></u>	
Function 11 - Classroom Instruction	46,771,264	56.13	45,574,238	55.10
Function 12 - Instructional Resources & Media Services	892,129	1.07	838,443	1.01
Function 13 - Curriculum/Instructional Staff Development	991,467	1.19	893,609	1.08
Function 21 - Instructional Leadership	1,006,013	1.21	969,835	1.17
Function 23 - School Leadership	4,241,008	5.09	4,382,802	5.30
Function 31 - Guidance & Counseling Services	2,938,951	3.53	2,903,008	3.51
Function 33 - Health Services	838,053	1.01	745,459	0.90
Function 34 - Student (Pupil) Transportation	3,907,235	4.69	3,944,043	4.77
Function 35 - Food Services	133,406	0.16	138,075	0.17
Function 36 - Cocurricular & Extracurricular Activities	3,302,562	3.96	3,269,215	3.95
Function 41 - General Administration	3,536,640	4.24	3,591,639	4.34
Function 51 - Facilities Maintenance & Operations	9,608,191	11.53	10,627,090	12.85
Function 52 - Security & Monitoring Services	1,039,185	1.25	818,910	0.99
Function 53 - Data Processing Services	2,152,884	2.58	1,952,853	2.36
Function 61 - Community Services	62,368	0.07	70,551	0.09
Function 81 - Facilities Acquisition & Construction	75,000	0.09	75,000	0.09
Function 91 - Chapter 41 Recapture	875,000	1.05	990,000	1.20
Function 99 - Other Intergovernmental Charges	<u>955,000</u>	<u>1.15</u>	930,000	<u>1.12</u>
Total Appropriations	83,326,356	100.00	82,714,770	100.00
Summary by Object				
6100 Payroll Costs	64,904,351	77.89	63,937,188	77.30
6200 Professional & Contracted Services	10,670,509	12.81	11,395,804	13.78
6300 Supplies & Materials	4,007,455	4.81	3,621,167	4.38
6400 Other Operating Expenses	3,483,571	4.18	3,739,461	4.52
6600 Capital Outlay	<u>260,470</u>	<u>0.31</u>	<u>21,150</u>	0.03
Total Appropriations	83,326,356	100.00	82,714,770	100.01

Aledo ISD Total Appropriations by Object General Fund



2024-2025

Aledo Independent School District Budget Summary Child Nutrition Fund

	2023-2024 <u>Budget</u>	2024-2025 <u>Proposed</u>	Difference	% of <u>Change</u>
Local Revenues				
Food Service Sales	<u>2,425,000</u>	2,915,500	<u>490,500</u>	20.23
State Revenues				
Food Service State Matching	<u>15,000</u>	<u>12,500</u>	(2,500)	<u>(16.67)</u>
Federal Revenues & Other Resources				
Child Nutrition Programs	1,445,244	1,155,544	(289,700)	(20.05)
USDA Donated Commodities	<u>157,919</u>	<u>119,769</u>	(38,150)	(24.16)
Total Federal Revenues & Other Resources	1,603,163	1,275,313	(327,850)	(20.45)
Total Revenues & Other Resources	4,043,163	4,203,313	160,150	3.96
Function 35 - Food Services				
6100 Payroll Costs	1,828,244	1,951,444	123,200	6.74
6200 Professional & Contracted Services	56,500	56,500	0	0.00
6300 Supplies & Materials	1,999,919	2,085,269	85,350	4.27
6400 Other Operating Expenses	8,500	10,100	1,600	18.82
6600 Capital Outlay	<u>150,000</u>	100,000	(50,000)	(33.33)
Total Appropriations	4,043,163	4,203,313	160,150	3.96

Aledo Independent School District Budget Summary Debt Service Fund

	2023-2024 <u>Budget</u>	2024-2025 <u>Proposed</u>	<u>Difference</u>	% of <u>Change</u>
Local Revenues				
Local Taxes - Current Year	27,924,643	28,653,332	728,689	2.61
Local Taxes - Prior Years	80,000	80,000	0	0.00
Penalties & Interest	60,000	60,000	0	0.00
Interest from Investments - Bank	500	500	0	0.00
Interest from Investments - TexPool	249,500	349,500	100,000	40.08
Total Local Revenues	28,314,643	29,143,332	828,689	2.93
State Revenues				
Existing Debt Allotment/State Hold Harmless	<u>675,000</u>	2,800,000	2,125,000	<u>314.81</u>
Total Revenues & Other Resources	28,989,643	31,943,332	2,953,689	10.19
Function 71 - Debt Service				
6500 Bond Principal	9,944,417	13,365,440	3,421,023	34.40
6500 Bond Interest	19,030,226	18,562,892	-467,334	-2.46
6500 Paying Agent Fees	<u>15,000</u>	<u>15,000</u>	<u>0</u>	0.00
Total Function 71	28,989,643	31,943,332	<u>2,953,689</u>	<u>10.19</u>
Total Appropriations	28,989,643	31,943,332	2,953,689	10.19

Aledo Independent School District Teachers and Librarians 2024-2025 New Hire Guide

Completed	New			
Years of	Hire			
Experience	Salary			
0	\$60,200			
1	\$60,500			
2	\$60,800			
3	\$61,100			
4	\$61,400			
5	\$61,700			
6	\$62,100			
7	\$62,600			
8	\$63,000			
9	\$63,400			
10	\$63,700			
11	\$64,000			
12	\$64,400			
13	\$64,800			
14	\$65,200			
15	\$65,500			
16	\$65,800			
17	\$66,200			
18	\$66,600			
19	\$67,000			
20	\$67,400			
21	\$67,800			
22	\$68,100			
23	\$68,400			
24	\$68,700			
25	\$69,000			
26	\$69,300			
27	\$69,600			
28	\$69,900			
29	\$70,385			
30	\$71,205			

\$1,000 General Master's Degree Stipend

Step increase for year of experience for continuing Teachers and Librarians

The salaries listed above are based on 10-month employment for the 2024-2025 school year. Salary plans are determined on an annual basis and salary advancement is not guaranteed. Pay increases are based on the annual pay raise budget approved by the Board of Trustees.



For any funds received by Aledo ISD for a designated teacher under the Teacher Incentive Allotment, 90% will be paid to the designated teacher. The remaining 10% will be used for training and support of the system, expansion of the system, and professional development. Should the District receive funding for a designated teacher who has resigned or retired, the District will forward payment to the resigned or retired teacher as soon as practicable.

Aledo Independent School District Clerical/Paraprofessional Pay Plan 2024-2025

Aide Aide	Job Title e, Physical Education e, Teacher's e, ISS e, Library e, Special Education eptionist, High School eptionist, Middle School	177 177 177 177 192 177	177 Hourl 177 192	y Rate Days y Rate Days	\$15.15 \$21,452 \$16.05 \$22,727	\$18.03 \$25,530 \$19.11	\$20.91 \$29,609 \$22.17
Aide Aide Aide Aide	e, Teacher's e, ISS e, Library e, Special Education eptionist, High School	177 177 192 177	177 Hourl 177 192	Days y Rate	\$21,452 \$16.05	\$25,530 \$19.11	\$29,609 \$22.17
Aide Aide Aide Aide	e, Teacher's e, ISS e, Library e, Special Education eptionist, High School	177 177 192 177	177 Hourl 177 192	Days y Rate	\$21,452 \$16.05	\$25,530 \$19.11	\$29,609 \$22.17
Aide Aide	e, Teacher's e, ISS e, Library e, Special Education eptionist, High School	177 177 192 177	Hourl	y Rate	\$16.05	\$19.11	\$22.17
2 Aide	e, ISS e, Library e, Special Education eptionist, High School	177 192 177	177 192			-	-
Aide Aide	e, Library e, Special Education eptionist, High School	192 177	177 192			-	-
Aide	e, Library e, Special Education eptionist, High School	192 177	192	Days	\$22 727	¢27.000	
	e, Special Education eptionist, High School	177			Y,,_,	\$27,060	\$31,393
Aide	eptionist, High School			Days	\$24,653	\$29,353	\$34,053
	•	220	195	Days	\$25,038	\$29,812	\$34,585
Rece	eptionist, Middle School	220	205	Days	\$26,322	\$31,340	\$36,359
Rece	-1	195	220	Days	\$28,248	\$33,634	\$39,019
Rece	eptionist, Ninth Grade Campus	205					
3			Hourl	y Rate	\$17.05	\$20.30	\$23.55
	e, Bilingual	177	167	Days	\$22,779	\$27,121	\$31,463
	e, Special Education, Special Needs	177	177	Days	\$24,143	\$28,745	\$33,347
	endance Clerk, High School	177	195	Days	\$26,598	\$31,668	\$36,738
	endance Clerk, Middle School	177	205	Days	\$27,962	\$33,292	\$38,622
	tified Medical Assistant	177	220	Days	\$30,008	\$35,728	\$41,448
	ral Accompanist	167		,	. ,	. ,	. ,
	ance Learning Aide, High School	195					
	istrar/PEIMS Clerk, Elementary School	220					
_	istrar/PEIMS Clerk, Middle School	220					
•	istrar/PEIMS Clerk, Ninth Grade Campus	220					
_	retary, Assistant Principal, High School	205					
	retary, Associate Principal, High School/Ninth Grade Campus	220					
	retary, Counselor, High School	205					
	cial Programs Clerk (SHARS/PEIMS)	195					
-	cial Programs Clerk	220					
-	cialist, Student Safety	167					
•	cialist, Truancy Prevention	177					
			Hourl				

4		
	Aide, Behavior Interventionist	180
	Clerk, Facilities	236
	Receptionist/Bearcat Store Manager, Administration Building	236
	Registrar/PEIMS Clerk, High School	220
	Secretary, Alternative School Principal	195
	Secretary, Elementary School Principal	220
	Secretary, Middle School Principal	220
	Secretary, Ninth Grade Principal	220
	Secretary/PEIMS, Early Childhood Academy Associate Principal	220

Hourl	y Rate	\$18.10	\$21.55	\$25.00
180	Days	\$26,064	\$31,032	\$36,000
195	Days	\$28,236	\$33,618	\$39,000
220	Days	\$31,856	\$37,928	\$44,000
236	Days	\$34,173	\$40,686	\$47,200



Aledo Independent School District Clerical/Paraprofessional Pay Plan 2024-2025

Pay		Duty					
Grade	Job Title	Days			Minimum	Midpoint	Maximum
5			Hou	rly Rate	\$21.15	\$25.18	\$29.21
	Business Office Clerk	236	187	-	\$31,640	\$37,669	\$43,698
	Dispatcher (Transportation)	236	205	Days	\$34,686	\$41,295	\$47,904
	Licensed Vocational Nurse (LVN)	187	220	Days	\$37,224	\$44,317	\$51,410
	Secretary, Athletic Director	236	236	Days	\$39,931	\$47,540	\$55,148
	Secretary, Child Nutrition	205					
	Secretary, High School Principal	220					
	Secretary, Maintenance	236					
	Secretary, Police/Technology	236					
	Secretary, Special Programs	236					
	Site Supervisor, Child Nutrition	205					
	Specialist, Safety (Transportation)	236					
6			Ηοι	rly Rate	\$23.90	\$28.45	\$33.00
	Color Guard Instructor	187	187	' Days	\$35,754	\$42,561	\$49,368
	Coordinator, Routing (Transportation)	236	236	Days	\$45,123	\$53,714	\$62,304
	Help Desk Technician	236					
	Secretary, Assistant Superintendent C & I	236					
	Secretary, Business Office	236					
	Secretary, Deputy Superintendent/Communications	236					
	Secretary, Human Resources	236					
	Secretary, Student Services/Assessment & Accountability	236					
	Specialist, Accounts Payable	236					
	Specialist, Certification	236					
	Specialist, Human Resources	236					
	Specialist, Payroll	236					
7			Hou	ırly Rate	\$31.45	\$37.44	\$43.43
	Executive Assistant, Superintendent	236	236	-	\$59,378	\$70,687	\$81,996



Aledo Independent School District Auxiliary Pay Plan 2024-2025

Duty

Grade	Job Title	Days			Minimum	Midpoint	Maximum
					44-4-	412.21	400.00
1			Hourly	Rate	\$15.15	\$18.04	\$20.93
	Assistant Instructor, Child Development Center	195	174	Days	\$15,817	\$18,834	\$21,851
	Bus Monitor (6.0 hrs. per day)	174	174*	Days	\$17,135	\$20,403	\$23,672
	Bus Monitor/White Fleet (6.0 hrs. per day)	174	174**	Days	\$18,453	\$21,973	\$25,493
	Child Nutrition Specialist (6.5 hrs. per day)	174*	174***	Days	\$19,771	\$23,542	\$27,314
	Child Nutrition Specialist, High School (7.0 hrs. per day)	174**	195	Days	\$23,634	\$28,142	\$32,651
	Child Nutrition Asst Manager, High School (7.5 hrs. per day)	174***					

2		
	Child Nutrition Manager, Elementary School/ECA	180
	Lead Instructor, Child Development Center	195
	Warehouse Worker, Shipping & Receiving	261

Hourly Rate		\$16.89	\$20.10	\$23.31
180	Days	\$24,322	\$28,944	\$33,566
195	Days	\$26,348	\$31,356	\$36,364
261	Days	\$35,266	\$41,969	\$48,671

3		
	Child Nutrition Manager, Middle School	180
	Child Nutrition Manager, Ninth Grade Campus	180
	General Maintenance Worker	261

Hourly Rate		\$17.79	\$21.18	\$24.57
180	Days	\$25,618	\$30,499	\$35,381
261	Days	\$37,146	\$44,224	\$51,302

4	
 Carpenter/Locksmith	261
Child Nutrition Manager, High School	180
Trade Apprentice	261
Vehicle Mechanic	261

Hourly Rate		\$20.87	\$24.84	\$28.81
180	Days	\$30,053	\$35,770	\$41,486
236	Days	\$39,403	\$46,898	\$54,393
261	Days	\$43,577	\$51,866	\$60,155

5	
Electrician	261
HVAC Technician	261
Mechanic Supervisor	236
Plumber	261

Hourly Rate		\$25.83	\$30.76	\$35.69
236	Days	\$48,767	\$58,075	\$67,383
261	Days	\$53,933	\$64,227	\$74,521



Pay

Aledo Independent School District Auxiliary Pay Plan 2024-2025

Pay Grade	Job Title	Duty Days				Minimum	Midpoint	Maximum
6			Ī	Hourly	/ Rate	\$29.65	\$35.30	\$40.95
	Police Officer	195	Ī	195	Days	\$46,254	\$55,068	\$63,882
	Assistant Director, Child Development Center	207		207	Days	\$49,100	\$58,457	\$67,813
	Skilled Maintenance Lead	261		261	Days	\$61,909	\$73,706	\$85,504
LRM	Lunch Room Monitor (3.5 hrs. per day)	167		Hourly 167	Pate Days	\$15.15 \$8,855	\$15.15 \$8,855	\$15.15 \$8,855
BD				Hourly	/ Rate	\$23.10	\$26.40	\$29.69
	Bus Driver (6.0 hrs. per day)	174		174	Days	\$24,116	\$27,562	\$30,996
BDT				Hourly	Rate	\$15.00	\$15.00	\$15.00
	Bus Driver Trainee (6.0 hrs. per day)	90		90	Days	\$8,100	\$8,100	\$8,100



Aledo Independent School District Administrative/Professional Pay Plan 2024-2025

Pay Grade	y Job Title	Duty Months			Minimum	Midpoint	Maximum
1			N	onthly	\$5,330	\$6,500	\$7,670
	Assistant, Speech-Language Pathologist (SLP)	10	10	Months	\$53,300	\$65,000	\$76,700
	Business Manager	12	12	Months	\$63,960	\$78,000	\$92,040
	Coordinator, Communications	12				• •	
	Coordinator, District PEIMS	12					
	Coordinator, Payroll and Benefits	12					
	Purchasing Manager/Accountant (degreed)	12					
2			N/	lonthly	\$5,927	\$7,228	\$8,529
	Assistant Principal, Elementary	11	10	Months	\$59,270	\$72,280	\$85,290
	Certified Behavior Analyst	10	10.5		\$62,234	\$75,894	\$89,555
	Coordinator, Agriculture	12	11	Months	\$65,197	\$79,508	\$93,819
	Coordinator, Career Technology Education (CTE)	12	11.5		\$68,161	\$83,122	\$98,084
	Counselor, Alternative School	10.5	12	Months	\$71,124	\$86,736	\$102,348
	Counselor, Elementary School	10.5			Ψ / - / ·	+20), 20	φ <u> </u>
	Counselor, High School	11/11.5					
	Counselor, District Intervention	11					
	Counselor, Ninth Grade Campus	11					
	Counselor, Middle School/ALC	10.5					
	Counselor, Special Education	10					
	Diagnostician	10.5					
	Director, Child Development Center	11					
	Facilities Manager	12					
	Instructional Specialist	11					
	Licensed Specialist in School Psychology (LSSP)	10.5					
	Manager, Admission, Review & Dismissal (ARD)	10					
	Nurse, RN	10					
	Specialist, Behavior Intervention	10					
	Specialist, Early Literacy	11					
	Specialist, Lead Campus Testing	11					
	Specialist, Special Education Program	11					



Speech-Language Pathologist (SLP)

10

Aledo Independent School District Administrative/Professional Pay Plan 2024-2025

Pay		Duty				
Grade	Job Title	Months			Minimum	Midpoint
3			M	onthly	\$6,277	\$7 <i>,</i> 655
	Assistant Principal, Middle School	11	10	Months	\$62,770	\$76,550
	Associate Principal, Early Childhood Academy	11.5	11	Months	\$69,047	\$84,205
	Construction Project Manager	12	11.5	Months	\$72,186	\$88,033
	Cyber Security Administrator	12	12	Months	\$75,324	\$91,860
	Database Administrator	12				
	Director, Band	11.5				
	Instructional Coordinator, English Language Arts	12				
	Instructional Coordinator, Instructional Technology	12				
	Instructional Coordinator, Math	12				
	Instructional Coordinator, Science	12				
	Instructional Coordinator, Social Studies	12				
	Occupational Therapist	10				
	Physical Therapist	10				
	Police Chief	12				
	Software Application Administrator	12				
	Systems Administrator/Network Administrator	12				

4		
	Assistant Director, Technology	12
	Assistant Director, Transportation	12
	Assistant Principal, High School	11
	Assistant Principal, Ninth Grade Campus	11
	Coordinator, Special Programs	12
	Director, Advanced Academics & Career Technology Education	12
	Head Football Coach, High School	12
	Principal, Alternative School	11.5
	Principal, Elementary School	11.5

Monthly		\$7,086	\$8,642	\$10,197
11	Months	\$77,946	\$95,062	\$112,167
11.5	Months	\$81,489	\$99,383	\$117,266
12	Months	\$85,032	\$103,704	\$122,364

5		
	Associate Principal, High School	11.5
	Director, Assessment & Accountability	12
	Director, Athletics	12
	Director, Child Nutrition	11.5
	Director, Communications	12
	Director, Facilities & Operations	12
	Director, Special Programs	12
	Director, Transportation	12
	Principal, Middle School	11.5
	Principal, Ninth Grade Campus	11.5

Monthly		\$8,348	\$9,938	\$11,528
11.5	Months	\$96,002	\$114,287	\$132,572
12	Months	\$100,176	\$119,256	\$138,336



Maximum

\$9,032

\$90,320

\$99,352

\$103,868 \$108,384

Aledo Independent School District Administrative/Professional Pay Plan 2024-2025

Pay		Duty					
Grade	Job Title	Months			Minimum	Midpoint	Maximum
6			M	onthly	\$9,108	\$10,843	\$12,577
	Executive Director, Human Resources	12	11.5	Months	\$104,742	\$124,695	\$144,636
	Executive Director, Student Services	12	12	Months	\$109,296	\$130,116	\$150,924
	Principal, High School	11.5					_
7			D.4	onthly	640 204		644 227
			IVI	Ullully	\$10,384	\$12,361	\$14,337
	Assistant Superintendent, Curriculum & Instruction	12	12	Months	\$10,384 \$124,608	\$12,361 \$148,332	\$14,337 \$172,044
	Assistant Superintendent, Curriculum & Instruction Assistant Superintendent, Student & Community Programs	12 12				• •	
	•					• •	
	Assistant Superintendent, Student & Community Programs	12				• •	
	Assistant Superintendent, Student & Community Programs Chief Facilities and Construction Officer	12 12				• •	



Academics:			
Activity/Assignment	Amount		
Bearcat TV, High School	\$1,000		
Business Professionals of America (BPA)	\$500		
Curriculum Writer	\$500		
Debate, High School	\$2,000		
Department Chair, High School	\$1,200		
Department Chair, Middle School	\$1,000		
Department Chair, Ninth Grade Campus	\$1,000		
Department Chair, Ninth Grade Campus	\$1,000		
English as a Second Language (ESL) Liaison, under 26 students	\$500		
English as a Second Language (ESL) Liaison, over 25 students	\$750		
Future Farmers of America/Vocational Agriculture	\$11,000		
Gifted & Talented Liaison, High School/SUSO Sponsor	\$500		
Gifted & Talented Liaison, Middle School	\$500		
Health Occupations Students of America (HOSA)	\$500		
Law Enforcement, High School	\$500		
Lead Behavior Specialist	\$2,000		
Lead Counselor, High School	\$1,000		
Lead Counselor, Middle School	\$1,000		
Lead Counselor, Elementary School	\$1,000		
Lead Counselor, Intervention	\$1,000		
Lead Diagnostician	\$2,000		
Lead Dyslexia Specialist	\$2,000		
Lead English as a Second Language (ESL)	\$2,000		
Lead Librarian	\$2,000		
Lead Nurse	\$3,000		
Lead Related Services	\$2,000		
Lead Speech Language Pathologist	\$2,000		
Lead Special Education Instructional Facilitator/Specialist	\$2,000		
Masters Degree, General	\$1,000		
National Honor Society	\$1,500		
National Junior Honor Society	\$1,500		
New Teacher Mentor	\$750		
Newspaper, High School	\$1,500		
Newspaper, Middle School	\$750		
On Ramps, High School	\$1,500		
Project Lead the Way, High School	\$1,500		
Project Lead the Way, Middle School	\$500		
Robotics, High School, Lead	\$1,500		
Robotics, High School, Co-Sponsor	\$1,000		
Robotics, Middle School	\$500		



Academics:			
Activity/Assignment	Amount		
Senior Class, High School	\$1,000		
Special Olympics, Cheer (total, not per person)	\$3,000		
Special Olympics, Track (total, not per person)	\$3,000		
Spelling Bee, Middle School	\$500		
Student Council, High School	\$2,000		
Student Council, Middle School	\$1,500		
Student Council, Ninth Grade Campus	\$1,000		
Texas Association of Future Educators	\$500		
UIL Coordinator, High School	\$1,700		
UIL Coordinator, Middle School	\$1,200		
UIL Coordinator/Assistant, Elementary School	\$800 per campus		
Web Page	\$500		
Yearbook, High School	\$2,000		
Yearbook, Middle School	\$1,850		



Performing Arts:	
Activity/Assignment	Amount
Band, High School, Assistant	\$9,000
Band, Middle School, Director	\$9,000
Band, Middle School, Assistant (for returning staff in position prior to 2023-2024 year)	\$5,500
Band, Middle School, Assistant (for new staff in position for 2023-2024 and later years)	\$3,000
Cheerleader, High School (Varsity)	\$6,000
Cheerleader, High School, Assistant (Jr. Varsity)	\$3,000
Cheerleader, Middle School	\$3,000
Cheerleader, Ninth Grade Campus	\$3,000
Choir, High School	\$6,000
Choir, Middle School (one person covering both MS campuses)	\$4,500
Choir, Middle School (one person covering one MS campus)	\$3,000
Dance, High School	\$6,000
Dance, High School, (Jr. Varsity)	\$3,000
Dance, Middle School	\$3,000
Theater Arts, High School, Lead	\$6,000
Theater Arts, High School, Technical	\$3,000
Theater Arts/One Act Play/Musical, Middle School	\$3,000



Athletics:	
Sport/Assignment	Amount
Baseball, Assistant	\$5,000
Baseball, Head	\$9,000
Basketball, Assistant	\$5,000
Basketball, Head	\$9,000
Basketball, Middle School	\$3,000
Coordinator, High School	\$5,000
Coordinator, Middle School	\$3,000
Cross Country, Assistant	\$4,500
Cross Country, Head	\$8,000
Cross Country, Middle School	\$3,000
Football, Assistant, Freshman	\$6,500
Football, Assistant, Head Coach	\$1,000
Football, Assistant, Jr. Varsity	\$7,000
Football, Assistant, Varsity	\$7,500
Football, Coordinator	\$1,500
Football, Co-Coordinator	\$500
Football, Equipment Manager	\$1,000
Football, Middle School	\$5,500
Golf, Assistant	\$4,500
Golf, Head	\$12,000
Powerlifting, Assistant	\$4,500
Powerlifting, Head	\$8,000
Soccer, Assistant	\$5,000
Soccer, Head	\$9,000
Soccer, Middle School	\$1,500
Softball, Assistant	\$5,000
Softball, Head	\$9,000
Strength and Conditioning	\$3,500
Swimming, Head	\$8,000
Tennis, Assistant	\$4,500
Tennis, Head	\$12,000
Tennis, Middle School	\$4,500
Track, Assistant	\$5,000
Track, Head	\$9,000
Track, Middle School	\$3,000
Trainer, Assistant	\$15,000
Trainer, Head	\$16,500
Volleyball, Assistant	\$5,000
Volleyball, Head	\$9,000
Volleyball, Middle School	\$4,500
Wrestling, Assistant	\$5,000
Wrestling, Assistant, Middle School	\$1,000
Wrestling, Head	\$9,000
Wrestling, Head, Middle School	\$1,500



Aledo Independent School District Three-Year Projection

	General Fund					
Object/Description	Audited Actual 2022-2023	Adopted Budget 2023-2024	Projected Year End 2023-2024	Projected 2024-2025	Projected 2025-2026	
Projected Fund Balance, September 1	\$ 29,194,287	\$ 26,153,588	\$ 26,153,588	\$ 22,869,390	\$ 22,108,302	
Revenues:						
5700 Local Revenues	\$ 52,105,903	\$ 49,624,482	\$ 46,822,709	\$ 51,352,357	\$ 54,679,229	
5800 State Revenues	23,958,839	29,708,563	32,149,829	30,295,824	28,684,004	
5900 Federal Revenues	536,430	500,000	300,000	300,000	300,000	
7900 Other Resources	7,982	15,000	183,507	5,500	5,500	
Total Revenues	\$ 76,609,153	\$ 79,848,045	\$ 79,456,045	\$ 81,953,681	\$ 83,668,733	
Appropriations:						
6100 Salaries/Benefits	\$ 56,493,704	\$ 61,378,525	\$ 61,070,350	\$ 62,166,468	\$ 62,812,128	
6100 New Staffing Positions/Costs	4,506,000	2,140,750	2,140,750	256,000	500,000	
6100 Salary Increase/Insurance Contribution Increase	1,909,321	1,418,251	1,418,251	-	-	
6100 Salary Increase	-	-	-	314,720	-	
6100 Salary Increase (One-Time Payment)	-	-	-	1,200,000	-	
6200 Professional/Contracted Services	9,455,883	9,763,002	10,101,602	10,412,927	10,616,351	
6200 Excess Local Revenue (Recapture)	444,627	875,000	714,867	982,877	1,178,307	
6300 Supplies/Materials	3,724,018	4,074,605	3,818,075	3,621,167	3,747,907	
6400 Other Operating Costs	2,647,484	3,436,223	3,372,607	3,739,461	3,870,342	
6600 Capital Outlay	242,507	240,000	103,741	21,150	21,890	
8900 Transfer Out/Other Uses	226,308	-	-	-	-	
Total Appropriations	\$ 79,649,852	\$ 83,326,356	\$ 82,740,243	\$ 82,714,770	\$ 82,746,925	
<u> </u>						
Revenues over (under) Appropriations	\$ (3,040,699)	\$ (3,478,311)	\$ (3,284,198)	\$ (761,089)	\$ 921,808	
Amount to (from) Fund Balance	\$ (3,040,699)	\$ (3,478,311)	\$ (3,284,198)	\$ (761,089)	\$ 921,808	
Projected Fund Balance, August 31	\$ 26,153,588	\$ 22,675,277	\$ 22,869,390	\$ 22,108,302	\$ 23,030,110	
Fund Balance as a % of Appropriations	32.84%	27.21%	27.64%	26.73%	27.83%	
Assumptions/Additional Information:						
PEIMS Actual/PASA Projected Low Student Enrollment	7,857	8,200	8,161	8,406	8,793	
Student Enrollment Increase	489	343	304	245	387	
Property Tax Appraisal Year	No	Yes	Yes	No	Yes	
Property Tax Value Growth Percent	9.29%	17.53%	17.53%	9.00%	8.00%	
Formula Transition Grant expires September 1, 2024.						
ADA is calculated at 93.0% of PASA low projected student	enrollment for ve	ars 2024-2025 ar	nd 2025-2026.			
3.5% annual increase for Objects 6200-6600 for years 2024						
2024-2025 and 2025-2026 New Staffing Positions/Costs ar				I staffing pattern	S.	
Elementary School No. 7 (Lynn McKinney Elementary Scho			3 3331.00	0		
The 2023-2024 year end amounts are projections and will	•					
For Informati	onal Purposes Or	lv. Not for Appr	oval	1		