

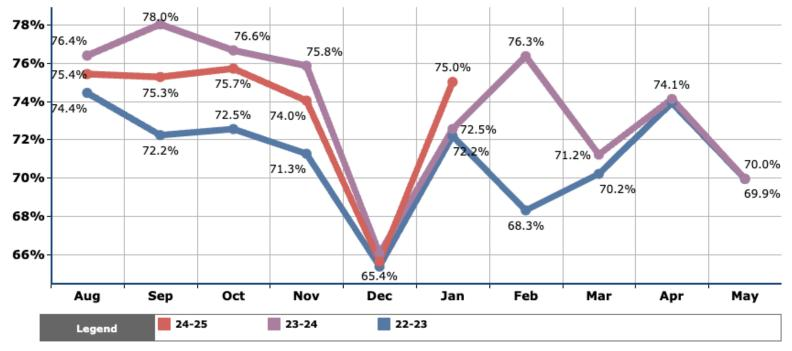


Instruction
North Slope Borough School District

District-wide Attendance Data



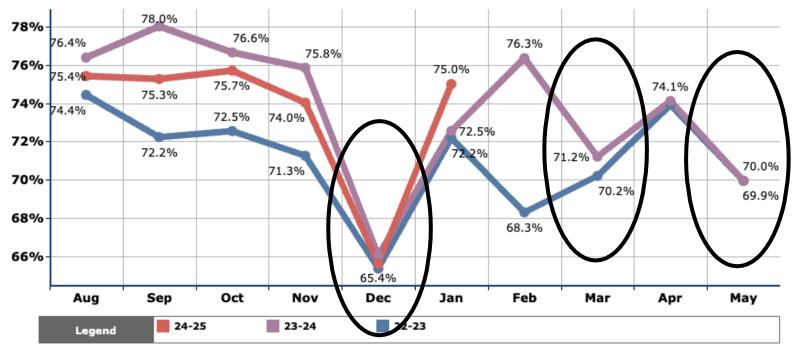
NSBSD's 24-25, 23-24, 22-23 Monthly Attendance for All



District-wide Attendance Data



NSBSD's 24-25, 23-24, 22-23 Monthly Attendance for All



Winter Break Specific Attendance

DECEMBER 9, 2024 - DECEMBER 14, 2024

SCHOOL	MONDAY 12/9/2024	TUESDAY 12/10/2024	WEDNESDAY 12/11/2024	THURSDAY 12/12/2024	FRIDAY 12/13/2024	SATURDAY 12/14/2024	TOTAL 12/9/2024 - 12/14/2024
AKP	75.35%	74.48%	67.71%	60.76%	CHRISTMAS BREAK	NO SCHOOL	69.57%
PHO	63.02%	60.01%	57.69%	60.90%	58.71%	52.08%	58.74%
NUI	60.53%	59.84%	58.70%	EMERGENCY CLOSURE	EMERGENCY CLOSURE	NO SCHOOL	59.69%
PIZ	EMERGENCY CLOSURE	77.62%	73.43%	73.07%	CHRISTMAS BREAK	NO SCHOOL	74.71%
AIN	35.90%	51.15%	45.70%	41.18%	32.95%	NO SCHOOL	41.38%
KAK	64.89%	64.37%	63.30%	56.21%	65.03%	NO SCHOOL	62.76%
ATQ	55.25%	61.15%	62.42%	61.54%	58.75%	NO SCHOOL	59.82%
IPK	69.60%	73.05%	69.77%	69.85%	70.03%	NO SCHOOL	70.46%
HMS	71.22%	69.12%	69.37%	62.86%	66.87%	NO SCHOOL	67.89%
BHS	68.91%	67.90%	67.28%	66.12%	69.54%	NO SCHOOL	67.95%
KLC	55.26%	53.68%	63.03%	43.68%	56.06%	NO SCHOOL	54.30%
TOTAL	64.55%	66.36%	64.41%	62.67%	63.07%	52.08%	63.96%

Winter Break Specific Attendance

DECEMBER 16, 2024 - DECEMBER 21, 2024

SCHOOL	MONDAY 12/16/2024	TUESDAY 12/17/2024	WEDNESDAY 12/18/2024	THURSDAY 12/19/2024	FRIDAY 12/20/2024	SATURDAY 12/21/2024	TOTAL 12/16/2024 - 12/21/2024
AKP	CHRISTMAS BREAK	CHRISTMAS BREAK	CHRISTMAS BREAK	CHRISTMAS BREAK	CHRISTMAS BREAK	NO SCHOOL	CHRISTMAS BREAK
PHO	59.70%	56.66%	48.24%	CHRISTMAS BREAK	CHRISTMAS BREAK	NO SCHOOL	54.87%
NUI	50.22%	49.41%	CHRISTMAS BREAK	CHRISTMAS BREAK	CHRISTMAS BREAK	NO SCHOOL	49.81%
PIZ	CHRISTMAS BREAK	CHRISTMAS BREAK	CHRISTMAS BREAK	CHRISTMAS BREAK	CHRISTMAS BREAK	NO SCHOOL	CHRISTMAS BREAK
AIN	65.41%	64.08%	62.97%	65.53%	CHRISTMAS BREAK	NO SCHOOL	64.50%
KAK	57.93%	58.79%	45.98%	46.64%	CHRISTMAS BREAK	NO SCHOOL	52.33%
ATQ	56.15%	61.25%	63.23%	45.94%	64.17%	NO SCHOOL	58.15%
IPK	63.64%	64.05%	60.25%	CHRISTMAS BREAK	CHRISTMAS BREAK	NO SCHOOL	62.65%
HMS	58.52%	57.28%	54.19%	CHRISTMAS BREAK	CHRISTMAS BREAK	NO SCHOOL	56.66%
BHS	63.80%	62.57%	57.51%	CHRISTMAS BREAK	CHRISTMAS BREAK	NO SCHOOL	61.29%
KLC	58.95%	62.50%	68.16%	CHRISTMAS BREAK	CHRISTMAS BREAK	NO SCHOOL	63.20%
TOTAL	60.59%	60.12%	57.04%	55.48%	64.17%	NO SCHOOL	59.19%

Winter Break Specific Attendance

JANUARY 6, 2025 - JANUARY 11, 2025

SCHOOL	MONDAY 1/6/2025	TUESDAY 1/7/2025	WEDNESDAY 1/8/2025	THURSDAY 1/9/2025	FRIDAY 1/10/2025	SATURDAY 1/11/2025	TOTAL 1/6/2025 - 1/11/2025
AKP	WINTER BREAK	WINTER BREAK	74.74%	79.82%	73.70%	NO SCHOOL	76.08%
PHO	TEACHER WORK DAY	EMERGENCY CLOSURE	69.09%	67.72%	70.60%	NO SCHOOL	69.14%
NUI	CULTURAL INSERVICE	TEACHER WORK DAY	71.40%	65.80%	68.48%	NO SCHOOL	68.53%
PIZ	SCHOOL INSERVICE	75.51%	73.69%	86.11%	87.42%	NO SCHOOL	80.68%
AIN	WINTER BREAK	70.43%	69.74%	72.31%	70.35%	NO SCHOOL	70.71%
KAK	75.42%	61.86%	71.19%	72.60%	72.03%	NO SCHOOL	70.62%
ATQ	TEACHER WORK DAY	79.79%	77.50%	76.25%	73.54%	NO SCHOOL	76.77%
IPK	75.70%	83.00%	78.75%	81.55%	79.50%	NO SCHOOL	79.71%
HMS	70.88%	71.63%	72.76%	75.82%	74.31%	NO SCHOOL	73.08%
BHS	75.95%	73.62%	71.86%	79.38%	76.69%	NO SCHOOL	75.50%
KLC	69.12%	66.91%	79.85%	62.65%	80.36%	NO SCHOOL	71.46%
TOTAL	74.42%	75.81%	73.75%	75.85%	75.11%	NO SCHOOL	75.00%

Nunamiut Attendance Data



Monthly Attendance: Nunamiut

North Slope Borough School District



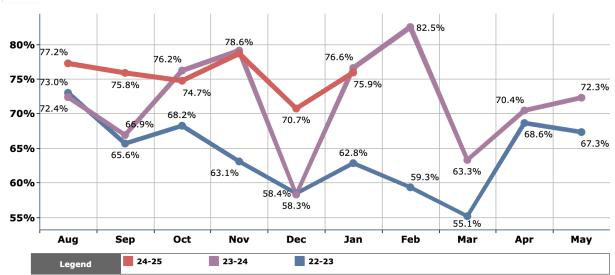
Year(s): Month(s): School: Grade:

[Multiple ... ▼ (All) ▼ Nunamiut ▼ All ▼

Looking for daily & weekly attendance? Click here.



Nunamiut's 24-25, 23-24, 22-23 Monthly Attendance for All



Kali Attendance Data



Monthly Attendance: Kali North Slope Borough School District



	Year(s):	Month(s):	School:	Grade:	200
Filters	(Multiple ▼	(AII) ▼	Kali ▼	All ▼	Download

Looking for daily & weekly attendance? Click here.



Kali's 24-25, 23-24, 22-23 Monthly Attendance for All



End of Attendance Overview

Calendar Conversations

- Attendance graphs and heat maps were sent out for review by each SAC to aid in calendar conversations.
- Administration have met with all SACs to discuss solutions to attendance drops and calendar issues.
- A change in the snow day policy: no more Saturday make-ups, instead using 30 minute extended days.

	Post-COVID	Weekly Rat	tes
eek #	24-25	23-24	22-23
1	77.9%	78.2%	82.6%
2	75.9%	76.6%	79.9%
3	74.3%	77.3%	72.8%
4	73.7%	76.2%	66.4%
5	76.4%	80.2%	72.0%
6	74.3%	78.3%	75.3%
7	75.5%	79.9%	74.9%
8	76.0%	80.3%	73.1%
9	76.8%	76.5%	73.5%
10	75.2%	70.5%	73.9%
11	72.5%	74.8%	70.4%
12	76.1%	78.7%	74.5%
13	75.7%	67.3%	74.7%
14	77.0%	80.0%	75.9%
15	69,79	77.8%	71.7%
16	76.4%	72.1%	68.1%
17	72.4%	67.8%	66.9%
18	62.9%	62.2%	68.4%
19	57.9%	66.1%	64.3%
2		64.5%	
2.	74.0%	71.6%	72.4%
23	75.4%	69.7%	74.4%
24	75.4%	75.6%	76.5%
25	75.0%	74.1%	74.4%
26	72.5.	76.6%	-5.0%
27	69.8%	78,5%	67,0%
28		75.1%	72.6%
29		72.4%	72.1%
30	_	73.9%	74.4%
31		69.3%	74.3%
32		66,3%	67.9%
33		69.8%	64.0%
34		73.4%	71.8%
35		73.7%	73.0%
36		72.7%	73.5%
37		73.2%	72.1%
38		69.9%	73.5%
39		68.5%	68.8%
40		68.2%	69.1%
41		95.9%	71.0%
	ı	73.3.0	71.010
	57.9%	95.9%	



191 days	Teacher Days		
182 days	Student Days		
0 days	Fall Break		
12 days	Winter Break		
2 days	Spring Break		
12 weeks	Summer Break		





190 days	Teacher Schedule
180 days	Student Instruction
15 days	Fall Break
15 days	Winter Break
15 days	Spring Break
5 weeks	Summer Break

190 days	Teacher Schedule
180 days	Student Instruction
10 days	Fall Break
15 days	Winter Break
10 days	Spring Break
7-8 weeks	Summer Break

Key Discussion questions for community consultation

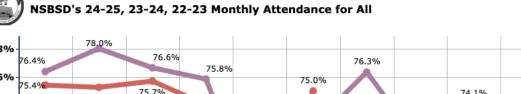
- How do we provide a calendar that meets the cultural needs of the community and learning needs of our students?
 - mean for serving our students?
 - Do we want to investigate Fall, Winter, and Spring breaks between instructional quarters?

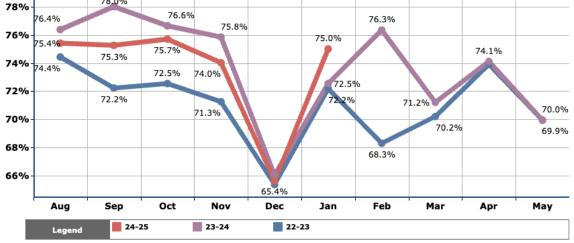
Do we want to move to a completely unified calendar, and what will that

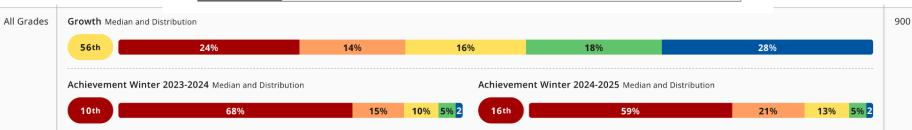
Take-aways

Looking for daily & weekly attendance? Click here.









Percentiles Key 1st - 20th 21st - 40th 41st - 60th 61st - 80th >80th Rostered Winter 2024-2025