

United ISD

Important Links

My Texas ACE

21st CCLC NTAC

Year 1 Application

Continuation Application

Strategic Plans (Part I and Part II)

Grantee Highlight Form







Health S	Summary						
Primary	Number of Centers	Grantee Health Score	One TX ACE Community Status	Two Crucial Times Status	Three Key Strategies Status	Four Activity Types Status	Five Measurable Goals Status
United ISD	10	On Track	On Track	On Track	On Track	On Track	On Track

Important Links <u>MyTexasACE</u> 21st CCLC NTAC

Year 1 Application

Continuation Application

Strategic Plans (Part I and Part II)

Grantee Highlight Form

At-a-Glance	
Cycle 12	
10 Centers	
ESC Region 1	
Grade Levels Served: Prek - 8	th
HQIM Products: IXL Math, Zear	m





United ISD

Cycle 1	1
---------	---

Center Name	Targeted Student Participation Goal	Enrollment	Student Enrollment Status	# of Students Met Participation Goal	Student Participation Status	Fall Hours/Week	Operation Weeks	Program State Date	Oper State
JOHN W ARNDT EL	90	105	On Track	92	On Track	13.5	21	08/12/24	
RODOLFO C CENTENO	100	103	On Track	102	On Track	13.5	21	08/12/24	
JUAREZ/LINCOLN EL	85	97	On Track	85	On Track	13.5	21	08/12/24	
KENNEDY ZAPATA EL	65	86	On Track	70	On Track	13.5	21	08/12/24	
SIGIFREDO PEREZ EL	80	85	On Track	81	On Track	13.5	20	08/12/24	
PRADA EL	90	97	On Track	91	On Track	13.5	20	08/12/24	
FRANKLIN D ROOSEVE	85	110	On Track	92	On Track	13.5	21	08/12/24	
VETERANS MEMORIAL	95	104	On Track	93	On Track	13.5	20	08/12/24	

Cycle 12

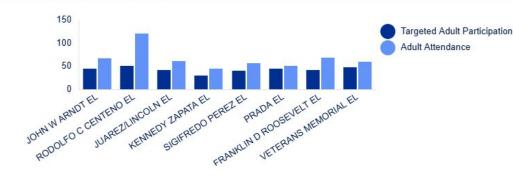
Two Crucial Times- Center Level

Center Name	Targeted Student Participation Goal	Enrollment	Student Enrollment Status	# of Students Met Participation Goal	Student Participation Status	Program State Date	Target Days Operations	Fall Actual Days	Operat Status
BONNIE L GARCIA EL	92	109	On Track	94	On Track	08/08/24	180	83	
HENRY CUELLAR EL	76	91	On Track	71	On Track	08/07/24	180	83	
FREEDOM EL	92	108	On Track	92	On Track	08/08/24	180	82	
RADCLIFFE & SUE KIL	77	90	On Track	77	On Track	08/07/24	180	83	
RUIZ EL	92	110	On Track	96	On Track	08/14/24	180	82	
SALINAS EL	92	109	On Track	92	On Track	08/07/24	180	84	
JUDITH ZAFFIRINI EL	92	102	On Track	97	On Track	08/08/24	180	83	
LAMAR BRUNI VERGA	60	68	On Track	51	On Track	08/07/24	180	82	
LOS OBISPOS MIDDLE	60	64	On Track	47	On Track	08/07/24	180	83	
SALVADOR GARCIA M	i 60	67	On Track	55	On Track	08/14/24	180	82	





Adult Activities by Center



Adult Activities by Center



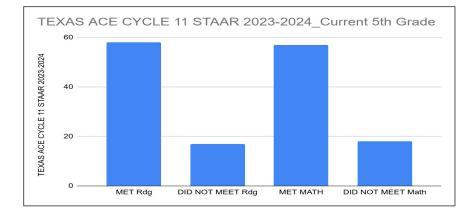
Targeted Adult Participation Adult Attendance



Cycle 11





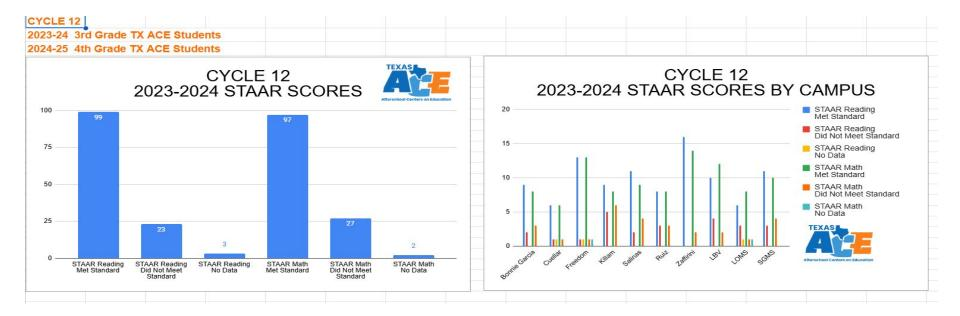


		DID NOT		DID NOT
	MET	MEET	MET	MEET
	Reading	Reading	MATH	Math
CAMPUS	23-24	23-24	23-24	23-24
ARNDT (5TH)	6	2	7	1
CENTENO (5TH)	6	1	5	2
JUAREZ-LINCOLN				
(5TH)	3	2	4	1
KENNEDY-ZAPATA				
(5TH)	11	1	10	2
PEREZ (5TH)	10	2	11	1
PRADA (5TH)	9	2	9	2
ROOSEVELT (5TH)	6	4	5	5
VETERANS				
MEMORIAL (5TH)	7	3	6	4

TEXAS ACE CYCLE 11				
STAAR 2023-2024	58	17	57	18
	MET Rdg	DID NOT MEET Rdg	MET MATH	DID NOT MEET Math





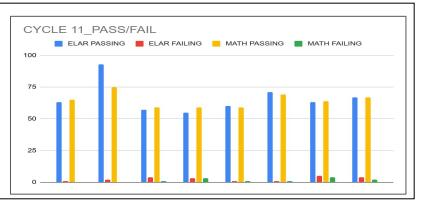




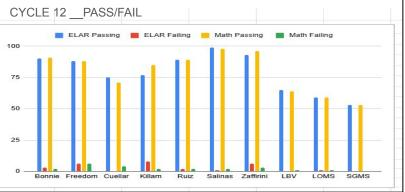


Fall Semester 2024

Cycle 11	ELAR Passing	ELAR Failing	Math Passing	Math Failing
ARNDT	63	1	65	0
CENTENO	93	2	75	0
JUAREZ LINCOLN	57	4	59	1
KENNEDY ZAPATA	55	3	59	3
PEREZ	60	1	59	1
PRADA	71	1	69	1
ROOSEVELT	63	5	64	4
VETERANS MEMORIAL	67	4	67	2
Program Totals	529	21	517	12



Cycle 12	ELAR Passing	ELAR Failing	Math Passing	Math Failing
Bonnie	90	3	91	2
Freedom	88	6	88	6
Cuellar	75	0	71	4
Killam	77	8	85	2
Ruiz	89	2	89	2
Salinas	99	1	98	2
Zaffirini	93	6	96	3
LBV	65	0	64	1
LOMS	59	1	59	1
SGMS	53	0	53	0
Program Total	s 788	27	794	23





United ISD











Family Engagement Events







