
D90 SUMMER SCHOOL

2021



2021 FACTS AT A GLANCE











413 Students

34 Teachers

31 Aides

93 class sections

35 classrooms used

Class Categories







ACADEMIC

-Grade level reading & math classes (K-8) meant to support academic classwork into the summer

ENRICHMENT

-Wellness Warriors

-Keyboarding

-National Parks and Hiking

-Basketball

-Digital Photography

-Theatre

-Modern Artists

-Garden Club & More

EXTENDED SCHOOL YEAR

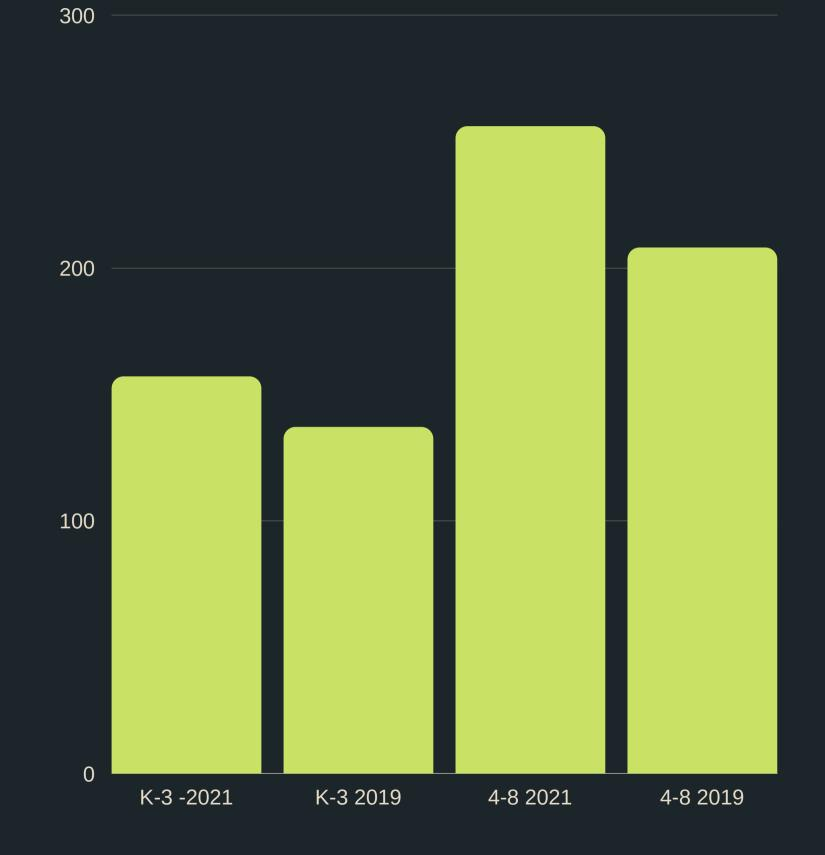
-Lab Classes

-Multi-Needs Classrooms

ATTENDANCE GROWTH

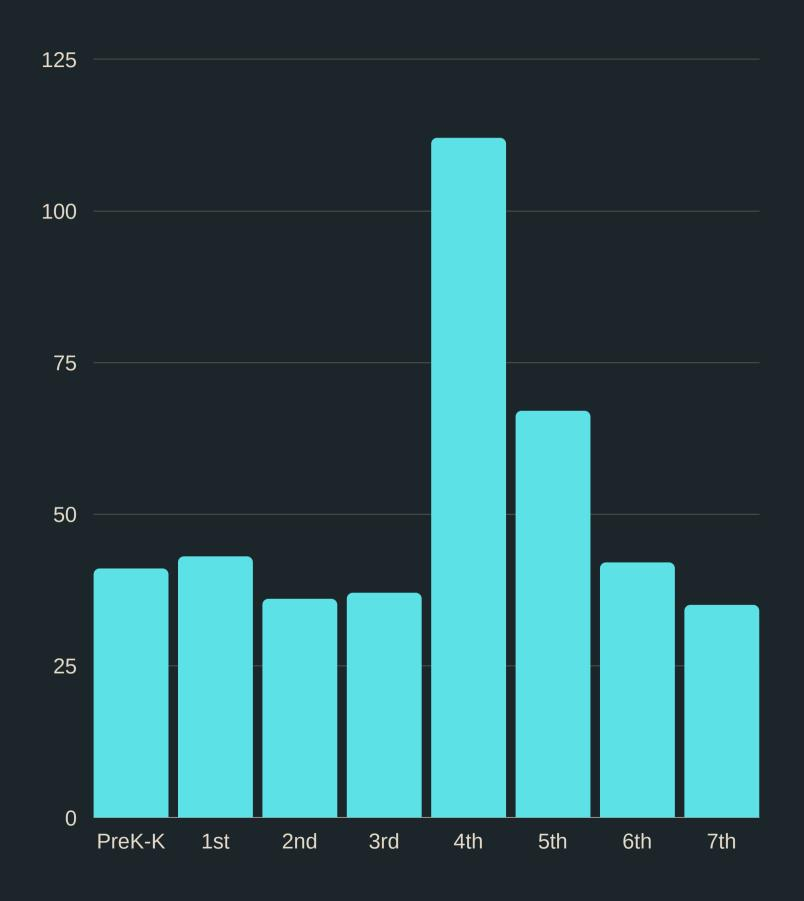
2021 VS 2019

Attendance was up 19.7% from 2019's summer school year (2020 data not applicable).



ATTENDANCE STATS

K-8 ENROLLMENT BREAKDOWN



2021 ESY ENROLLMENT

-Students enrolled in ESY lab classes: 32 (68 were invited to attend)

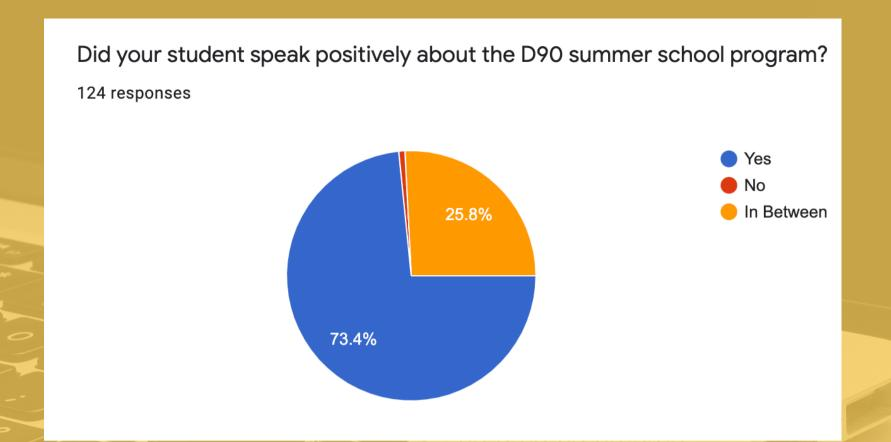
-Students enrolled in multi-needs programs: 13

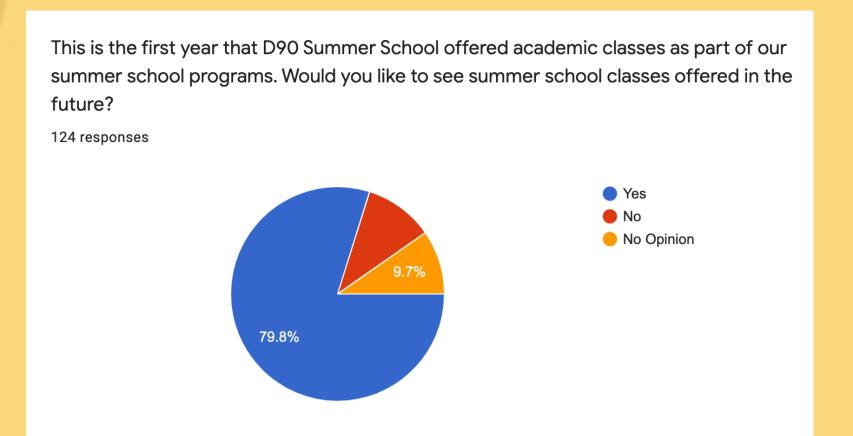
-Students who received speech services: 29

Students who received OT: 14

Students who received PT: 9

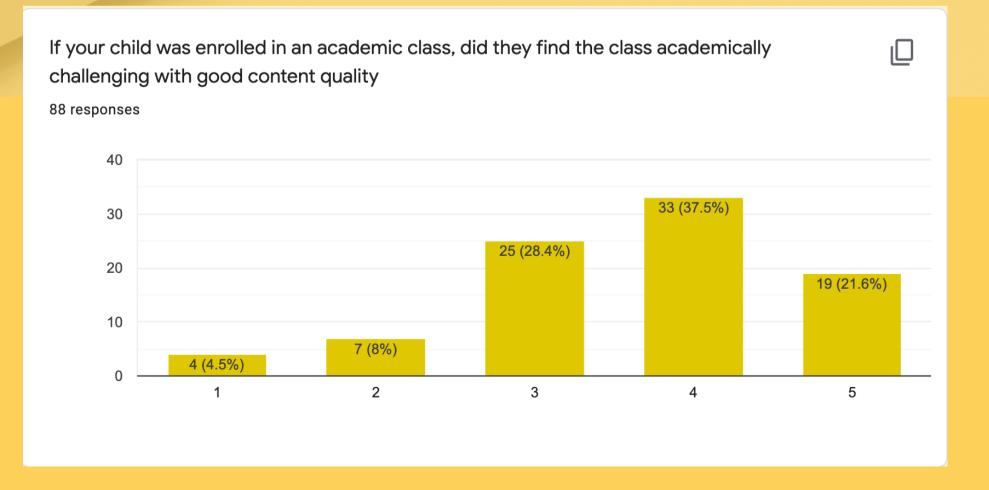
Students who received social work services: 16





PARENT SURVEY RESULTS

5=Highly Challenging
4=Mostly Challenging
3=Somewhat Challenging
2=Mildly Challenging
1= Not Challenging at all



Recommendations for the future

FROM PARENTS

-enrollment program is cumbersome to use

-more consistentcommunication from teachersabout student progress

-increased communication about enrollment process in summer school from district

FROM TEACHERS

-look for opportunitiesto group ESY studentswith more flexibility

-continue to provide tech support prior to summer school

-continue to provide classroom aides

FROM SUMMER SCHOOL LEADERS

-keep all summer school classes at one location

-continue to utilize a waitlist

-tightenregistrationdeadlines andadhere to them

#