

Duluth School District: Year to Date 9/6/22-3/30/23

Teacher YTD Absence Data							
	Requested	Filled	Unfilled	Fill Rate			
2022	4354	2257	2097	52%			
2023	4169	3254	915	<mark>78%</mark>			

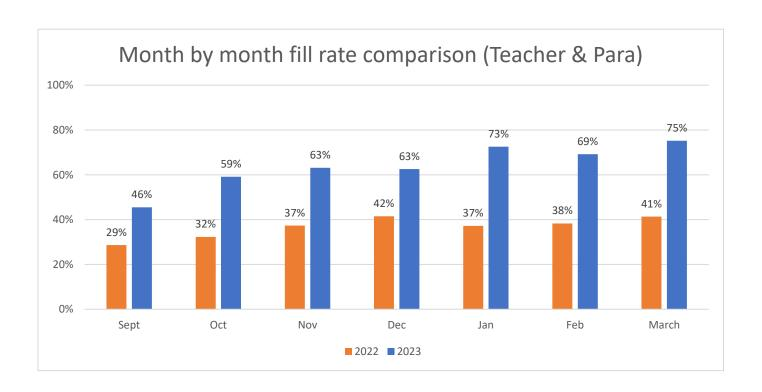
Para YTD Absence Data							
	Requested	Filled	Unfilled	Fill Rate			
2022	3161	543	2618	17%			
2023	1999	697	1302	<mark>35%</mark>			

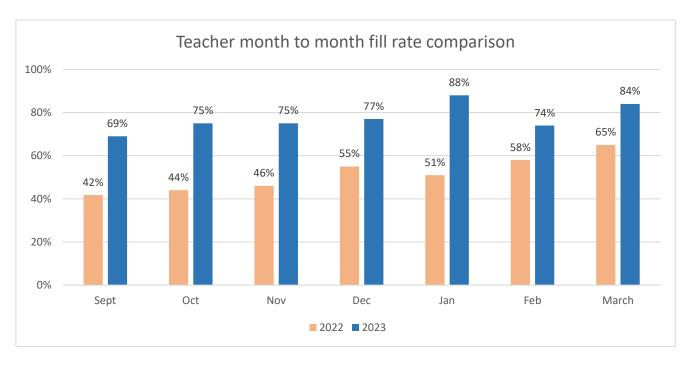
YTD (3/30/2023) Overall Sub Requests	YTD fill rate	Current Substitute Pool Size	Subs with Para skill	Subs with Teacher skill	Substitutes Added Since 9/6/23	Absenteeism Rate
6168	64%	159	90	117	103*	3.9%

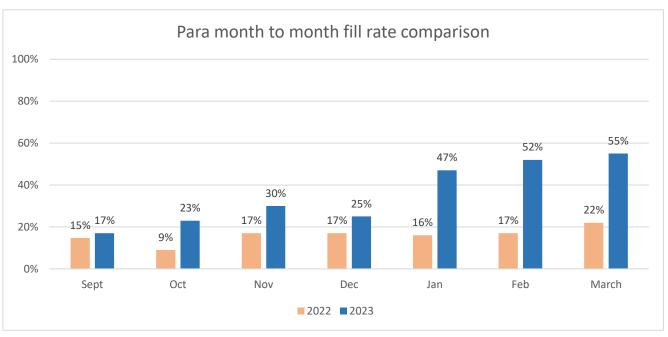
*not including transitioning substitutes, or those who have deactivated since 9/6

Confidential and Proprietary

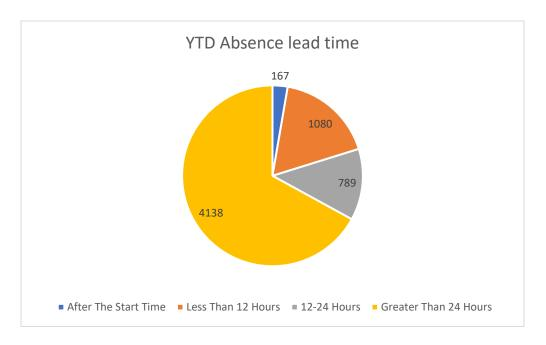
Any use, disclosure, reproduction, adaptation or distribution of this material, in whole or in part, is strictly prohibited without the express written consent of Kelly Services, Inc.

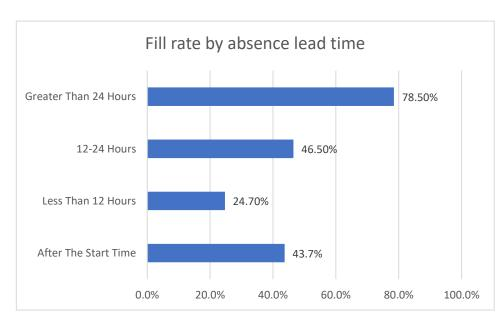






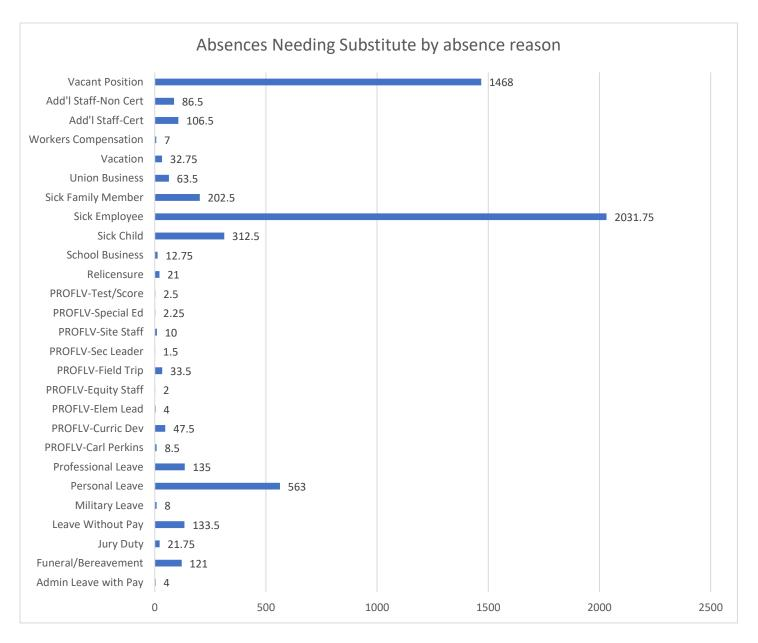
Absence lead and fill time:







Absence reasons:



Recruitment efforts:

- ✓ Radio advertisements
- ✓ Billboard within sky walkways
- ✓ Substitute referral fee
- ✓ Flyers in coffee shops/supermarkets/libraries/entertainment venues/laundromats
- ✓ Tabling events at St Scholastica, Lake Superior College & UMD

Planned upcoming recruitment efforts:

Continued flyering efforts

Continued advertising online, including on Indeed.com, Handshake.com and social media.

Job fares