# 2017-18 District Report Card



## Rocky Boy H S

81 Mission Taylor Road Box Elder, MT 59521

**Grades Served:** 9 - 12 **Student Enrollment:** 134

| Montana Accountability System   | Schools Within District                                |
|---|--|
| As required under the Every Student Succeeds Act (ESSA), Montana developed            | Click below for detailed information about each school |
| an accountability system to meaningfully differentiate schools by the support needed. | Rocky Boy High School                                  |
| Schools are identified as one of the following:                                       |  |
| Comprehensive Support &<br>Improvement (CSI) Schools                                  |  |
| <u>Targeted Support &amp; Improvement</u> (TSI) Schools                               |  |
| Universal Support Schools   |  |
|   |  |

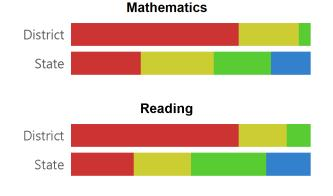
Due to rounding, percentages on each page may not add up to 100%.

An asterisk (\*) indicates this number has been suppressed for student privacy and security reasons (<u>Privacy & Security Details</u>).

Report Card Definitions & Methodology

Click here for more detail about Accountability

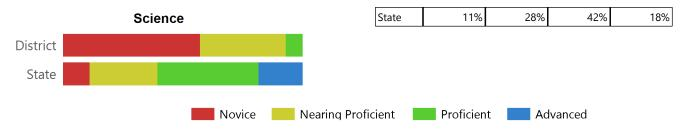
### **Student Achievement Scores**



|          | Novice | Nearing<br>Proficient | Proficient | Advanced |
|----------|--------|-----------------------|------------|----------|
| District | 70%    | 25%                   | 5%         | 0%       |
| State    | 29%    | 30%                   | 24%        | 17%      |

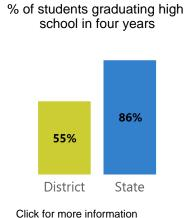
|          | Novice | Nearing<br>Proficient | Proficient | Advanced |
|----------|--------|-----------------------|------------|----------|
| District | 70%    | 20%                   | 10%        | 0%       |
| State    | 26%    | 24%                   | 31%        | 19%      |

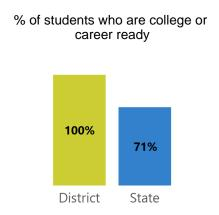
|          | Novice | Nearing<br>Proficient | Proficient | Advanced |
|----------|--------|-----------------------|------------|----------|
| District | 57%    | 36%                   | 7%         | 0%       |



Click here for more detail about Student Achievement

## **Student Achievement Progress Scores**





| Jlick. | tor | more | intor | mation |
|--------|-----|------|-------|--------|

Click for more information

| <b>English Learners</b>                  |      | School Attendance   |                       |       |
|--|------|---|-----------------------|-------|
| # English Learners                       | 20   |   |                       |       |
| % Achieved Proficiency                   | 0 %  | % of students with at least 95% attendance for the entire school year |                       | 47%   |
| % Students Showing<br>Progress on the EL | 21 % |   | 40/                   |       |
| Assessment                               |      |   | <b>1%</b><br>District | State |

#### **Educator Qualifications**

Click here for details on Educator Qualifications (inexperienced educators, emergency provisional licenses, educators working out of field)

## School Quality, Climate, and Safety

Source: Civil Rights Data Collection as published by the US Department of Education Office of Civil Rights. An asterisk (\*) indicates this number has been suppressed for student privacy and security reasons (Privacy & Security Details).

Click here for details on Montana Civil Rights Data Collection

#### School Finance

Data on school level expenditures will be available later in 2019

Due to rounding, percentages on each page may not add up to 100%. An asterisk (\*) indicates this number has been suppressed for student privacy and security reasons (Privacy and Security Details).