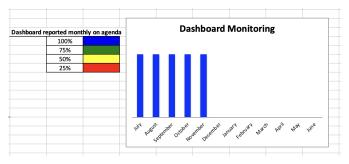
MANSFIELD ISD BOARD OF TRUSTEES / SUPERINTENDENT KEY STRATEGIC MEASURES Goal 1: Remains focused on the Board's goals and priorities, annually evaluating its performance as a team, with attention given to the district's vision and goals; fulfilling the board's duties, responsibilities, and commitments; and the board's working relationship with the superintendent. Goal 2: Ensure the equitable distribution of resources, opportunities, and experiences based on the diverse needs of students and schools

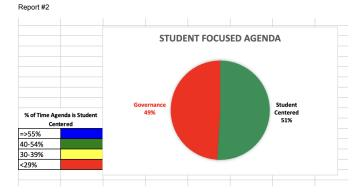
DECEMBER 2024 Board Dashboard Summary Report

		-		
#	Dashboard Measure	Status	Correction Needed	Report #
1.1	% Reading on Level by start of 3rd grade	74%		
	% of students mastering Algebra			
1.2	2 % of students Life	74%		
1.3	Ready % of students	63%		
1.4	graduating College and/or Career Ready	96.50%		
2. Vision and				
#	Dashboard Measure	Status	Correction Needed	Report #
	Focus on Monitoring Board			
2.1	Dashboard on a Monthly Basis			
	Results for Qualifying Student Groups in Domain 3 Meet or Exceed the State Threshold for Reading and			
2.2	Math Superintendent in	No report		
2.3.1	Community Visibility on School	No report		
2.3.2	Campuses	No report		
Systems an	d Processes			
#	Dashboard Measure	Status	Correction Needed	Report #
3.1	System Reports	NO REPORT		
3.2	Board Member Required Training	NO REPORT		
3.3	Student Focused Agenda (Nov)			
3.4	Length of Board Meetings (Nov)			
3.5	Length of Executive Session (Nov)			
 Progress ar 	nd Accountability			
#	Dashboard Measure	Status	Correction Needed	Report #
4.1	Board Committees		Need to report out from committee work	
	Keeping Board Operating Procedures Up-to-			
4.2	Date and Being Followed		Need to meet as a committee	
5. Advocacy a	nd Engagement			
	Dashboard			
#	Measure Community	Status	Correction Needed	Report #
5.1	Conversations Board Members		Community Conversations relaunched as Feedback Forums 2024-2025 year	
5.2	Visible at School Events			
5.3	Board Members Visible at			
5.3	Community Events Local Elected State Officials are			
5.4	Informed of MISD Legislative Priorities	No report		
5. Synergy an	d Teamwork			
#	Dashboard Measure	Status	Correction Needed	Report #
6.1	Team of 8/Progress Meetings	NO REPORT		
6.2	Board Member Partnership/ Buddy	NO REPORT		
	Security			
	Security Dashboard Measure	Status	Correction Needed	Report #
7. Safety and	Dashboard	Status NO REPORT	Correction Needed	Report #

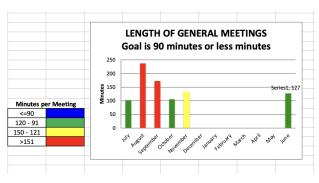
* Data from November 2024

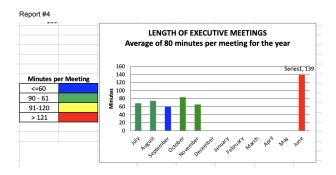




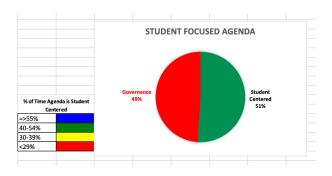


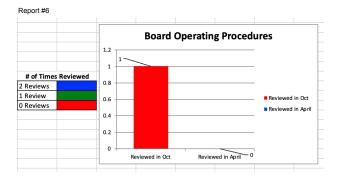
Report #3



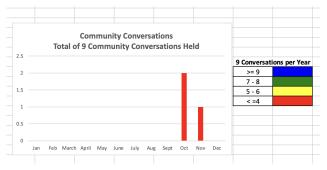


Report #5









Report #8

		BOARD MEMBERS VISIBLE AT SCHOOL EVENTS								
							74			
	r Quarter per Member			25						
=>35		18		2		14				
20-34			~		10					
10-19										
< 19		ATHLETIC EVENTS	ACADEMIC EVENTS	CAMPUS ACTIVITIES	FINE ARTS EVENTS	PTA EVENTS	TOTAL EVENTS ATTENDED			

Report #9

Member	sati	viand	atory	Com	nunit	y Eve	nts				
Wonder Fall											
Tree Lighting										over all	
Toys for Tots										ce, 7 board	
State of City Arlingtor	-	-		-					members at each e		
State of the City Mansfield									80%-90%		
Principal Mixer	-								70%-79%		
Graduations									60%-69%		
Convocation	-	-		-					50%-59%		
Back to School Bash	-	-)	-)	-)	-)	-)	-)				
	÷.	<u> </u>	2	3	4	5	6	7			