Buffalo Hanover Montrose

Nutrition Services Update

Kim Hinrichs, SNS, Nutrition Services Director



Today's Agenda

2022-23 Review

- New Equipment/Graphics
- Farm to School Grant
- FFVP Snack Program
- Summer Food Program
- Supply Chain Disruptions
- Fun Facts





BHM Meal Counts 2022-2023 (SEPTEMBER-APRIL)

Breakfast:149,943

Lunch: 456,918

We anticipate the meal counts increasing with the free meals making a comeback for SY 2023-2024.

SY22-23 New Serving Lines

- Hanover serving line updated November 2022.
- Parkside and Tatanka serving lines updated December 2022.
- BCMS refrigerated salad bar added for main line service(December 2022) Main serving line ETA: June 2023.
- Discovery serving line ETA: June 2023
- BHS serving line ETA: Fall 2023





BCMS New Cold Fruit/Vegetable Station







All schools had graphics installed on their serving area walls and cafeteria walls to continue our "Celebrate Nutrition" branding that began in SY 2021-22 at Montrose Elementary and also on the Nutrition Services van.

Celebrate Nutrition @ BHS










Celebrate Nutrition @ Discovery





Celebrate Nutrition @ Hanover





Celebrate Nutrition @ Parkside





Celebrate Nutrition @ BCMS







Celebrate Nutrition @ Northwinds



Buffalo Community Center Meals

Discovery kitchen is partnering with the Buffalo Community Center to provide hot meals on Wednesdays for their guests







Farm to School Grant 2023-2024: \$28,500 to use for purchasing locally sourced fresh vegetables, fruit, meats, cheese, honey and wild rice. We will highlight MN grown items on our menus.

Fresh Fruit Vegetable Program: Tatanka, Montrose and Parkside qualified for this program SY 2023-2024.

SFSP(Summer Food Service program): Northwinds Elementary, June 14th-August 10th

Supply Chain Disruptions

Top 3 Significant Challenges

- 1) Menu items not available in sufficient quantities
- 2) Supplies and paper goods not available in sufficient quantities
- 3) Manufacturer discontinued items



Nutrition Services Fun Facts

- 450 bag lunches for field trips
- 3544 non-student lunches
- 11327 Ala carte milk
- 26,957 second entrees(pizza, main, grab & go)
- 32,760 frozen treats
- 39,343 Ala carte cookies
- 65,058 Water/Propel/Ice
- \$976,837 YTD food/milk/bread purchased



Thank You!

Kim Hinrichs, SNS, Nutrition Services Director khinrich@bhmschools.org 763-682-8772

