



STRENGTHEN EFFORTS TO RECRUIT & RETAIN QUALIFIED TEACHERS

- Elevate the teaching profession
- Increase Basic Allotment
- Provide incentives
- Reduce STAAR testing pressure
- Provide funding to compensate student teachers

MAKE INVESTMENTS THAT REFLECT THE TRUE COST OF EDUCATING STUDENTS

- Fund enrollment rather that ADA
- Increase and index Basic Allotment to inflation
- Eliminate unfunded mandates
- Restore state's share of funding to 50% allowing for property tax reduction

REFORM STATE ACCOUNTABILITY STANDARDS TO BETTER MEASURE SUCCESS

- Expand accountability system indicators
- Remove overall summative rating; keep domain ratings
- Allow flexibility and local discretion to implement HB4545
- Allow students alternative methods to advance through courses without penalizing school districts

ENSURE PUBLIC DOLLARS ONLY FUND ACCOUNTABLE & TRANSPARANT SCHOOLS

- Eliminate two parallel funding tracks for schools
- Schools that receive public dollars have equal, aligned & transparent accountability standards
- More freedom to offer unconventional learning methods & district schools of choice

ADVOCATE FOR QUALITY PRE-K PROGRAMING

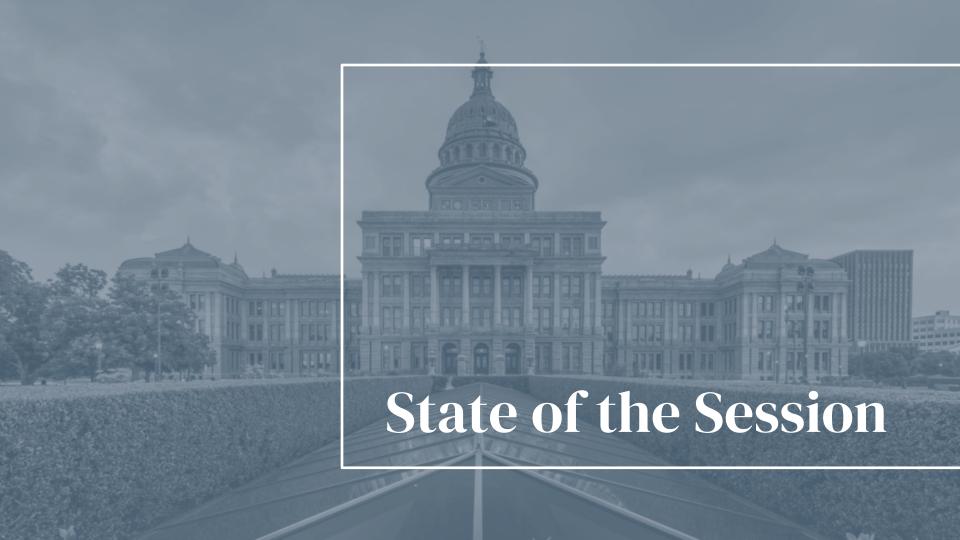
- Fully fund pre-K programs by formula or increase in early childhood allotment
- Provide funding for pre-K transportation
- · Advocate for pre-K facility funding

PROVIDE RESOURCES & FLEXIBILITY FOR DISTRICTS TO IMPROVE CAMPUS SAFETY & SECURITY

- Increase School Safety Allotment
- Fund School Mental Health Allotment
- Provide flexibility in the use of state funds
- Increase outside resources for mental health

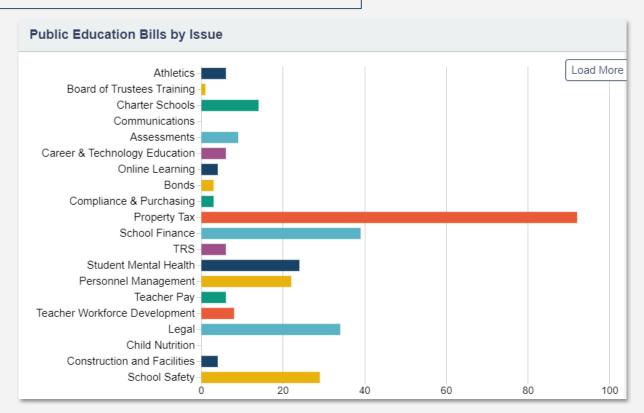
Legislative Dates





88th Session by the Numbers

- 2,739 bills filed
- 421 of those are public education bills



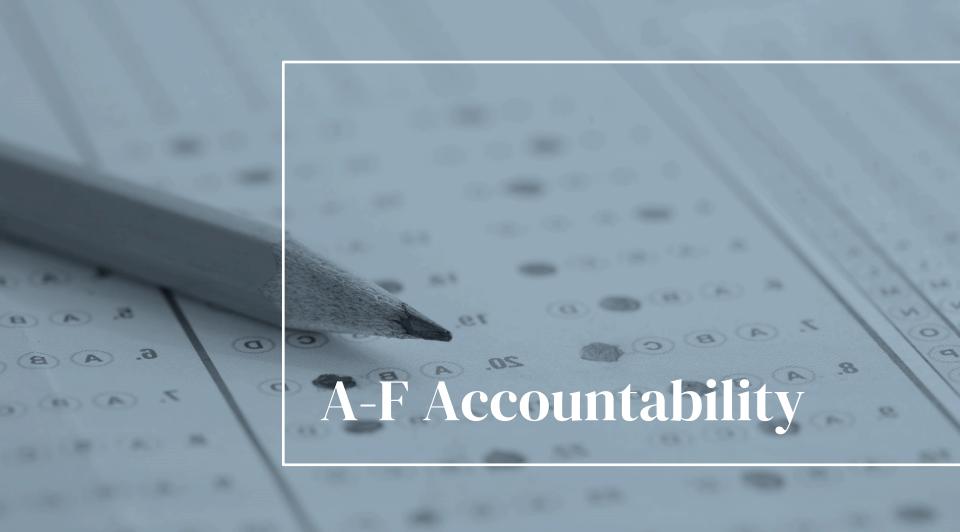
Public Education Committee Memberships

Senate:

- Brandon Creighton, Chair (R-Conroe)
- Donna Campbell, Vice Chair (R-New Braunfels)
- Paul Bettencourt (R-Houston)
- Brian Birdwell (R-Granbury)
- Peter Flores (R-Pleasanton)
- Phil King (R-Weatherford)
- Morgan LaMantia (D-South Padre Island)
- José Menéndez (D-San Antonio)
- Mayes Middleton (R-Galveston)
- Tan Parker (R-Flower Mound)
- Angela Paxton (R-McKinney)
- Drew Springer (R-Muenster)
- Royce West (D-Dallas)

House:

- Brad Buckley, chair (R-Salado)
- Alma Allen, vice-chair (D-Houston)
- Steve Allison (R-San Antonio)
- Charles Cunningham (R-Humble)
- Harold Dutton (D-Houston)
- Cody Harris (R-Palestine)
- Brian Harrison (R-Frisco)
- Cole Hefner (R-Mount Pleasant)
- Gina Hinojosa (D-Austin)
- Ken King (R-Canadian)
- Oscar Longoria (D-Mission)
- Matt Schaefer (R-Tyler)
- James Talarico (D-Round Rock)



Testing and Accountability

The state's accountability (A-F) system is disproportionately based on a single end-of-year test that does not adequately consider a student's academic growth. Additionally, it is the only measure of accountability ratings in grades 3-8.



https://www.raiseyourhandtexas.org/wp-content/uploads/2020/10/WhereWeStand_RollFold_Final-2.pdf

House Bill No. 37 and No. 977

Relating to the creation of a Texas Commission on Assessment and Accountability

- Composed of 19 appointed members
- Shall develop recommendations to address issues related to the statewide assessment system

Action Items

- Support for an interim commission with no major changes to the system until after the legislative session
- Letter from surrounding districts to the commissioner



House Bill No. 31

 Relating to the use of average enrollment for purposes of the public school finance system

House Bill No. 882

 Relating to the annual adjustment to the basic allotment under the Foundation School Program to reflect inflation

Five Year Analysis

| Denton ISD 5-Year Analysis of Tax Rates, Property Value Growth, and the Relationship of Local and State Funding | | | | | | | | | |
|---|--------|------|--------|------------------|--------------|----------------------|--------|------------------|--------|
| | | | | | | | | | |
| 2017/18 | 1.06 | 0.48 | 1.54 | 1,762,711,922.00 | 13.82% | \$ 169,377,202.00 | 70.44% | \$ 71,071,554.00 | 29.56% |
| 2018/19 | 1.06 | 0.48 | 1.54 | 1,598,078,097.00 | 11.01% | \$ 187,873,253.00 | 75.88% | \$ 59,733,990.00 | 24.12% |
| 2019/20 | 0.99 | 0.48 | 1.47 | 1,910,765,060.00 | 11.85% | \$ 196,964,876.00 | 72.77% | \$ 73,718,241.00 | 27.23% |
| 2020/21 | 0.9276 | 0.48 | 1.4076 | 1,222,132,591.00 | 6.78% | \$ 194,897,700.00 | 71.48% | \$ 77,773,674.00 | 28.52% |
| 2021/22 | 0.882 | 0.48 | 1.362 | 1,851,291,959.00 | 9.62% | \$ 202,446,298.00 | 71.52% | \$ 80,612,765.00 | 28.48% |
| 2022/23 | 0.8646 | 0.48 | 1.3446 | 3,750,304,040.00 | 17.77% | \$ 227,592,853.00 | 77.31% | \$ 66,783,918.00 | 22.69% |
| | | | | 2022/23 LPE as | of 1/11/2023 | \$ \$ 205,223,101.00 | 70.68% | \$ 85,131,490.00 | 29.32% |



Senate Bill No. 657

 Relating to the establishment of the Texas Teacher Recruitment Scholarship Program and the Texas Teacher Retention Incentive Program

House Bill No. 1548

- Relating to the salary and wages paid to public school employees
- Would give teachers a \$15,000 pay raise

Resources for more information

VOTETEXAS.GOV











Texas Legislature
Online





Bill Tracker



Texas Secretary of State

















