



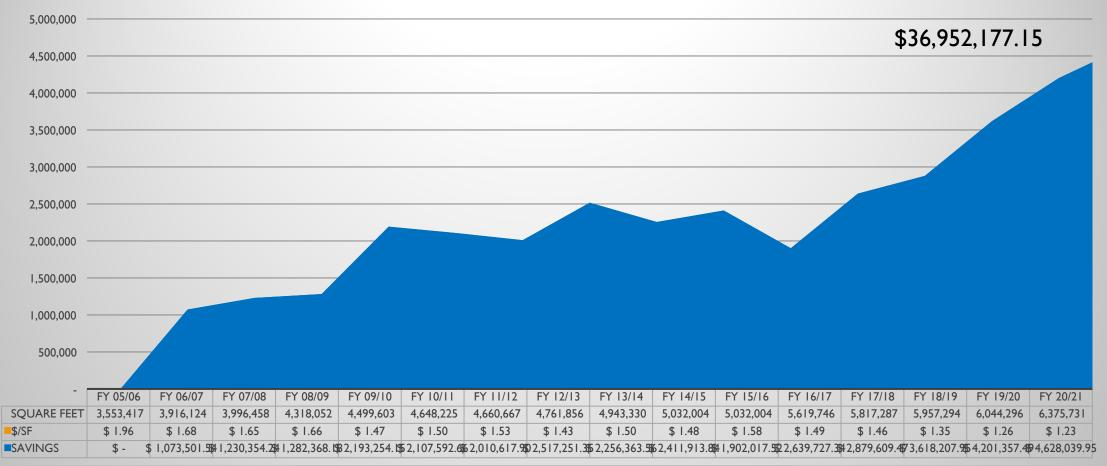
ANNUAL UTILITY REPORT - JULY 2020 TO JUNE 2021

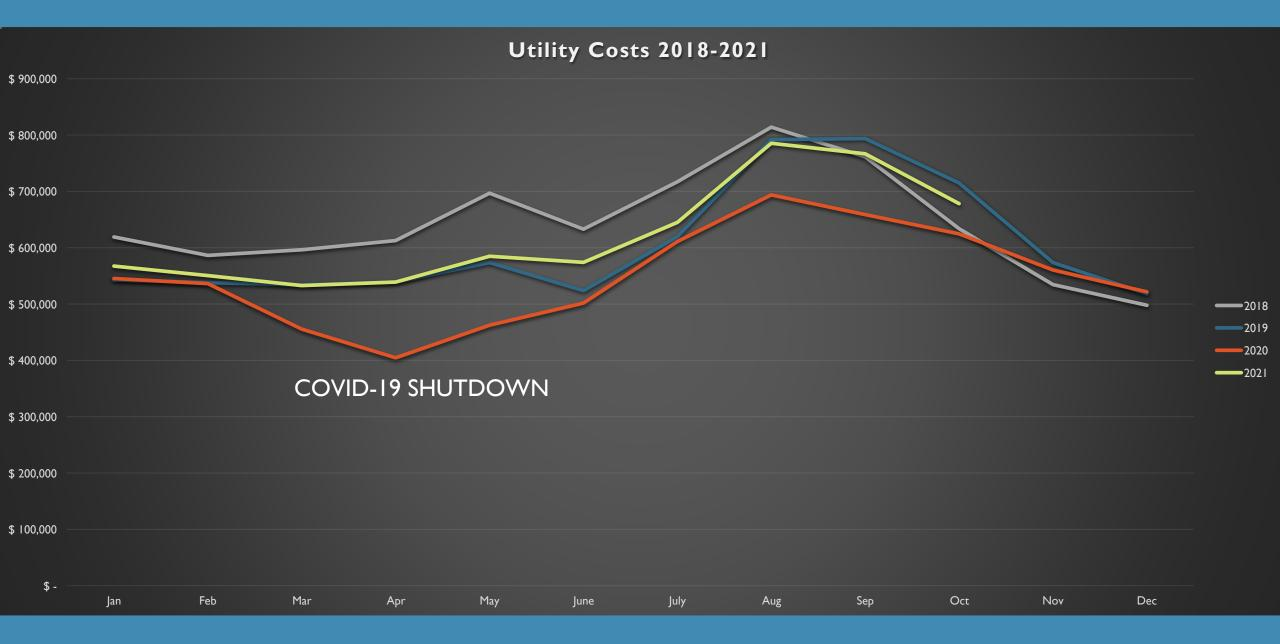
Paul Andress – Executive Director of Operations – DISD Angela Alfonso – Utility Specialist – DISD Arnoldo Villarreal – Project Manager – TD Brian Lillard – Vice President - TD Brandon Hoke, P.E. – Engineering - TD

Utility Performance Trends



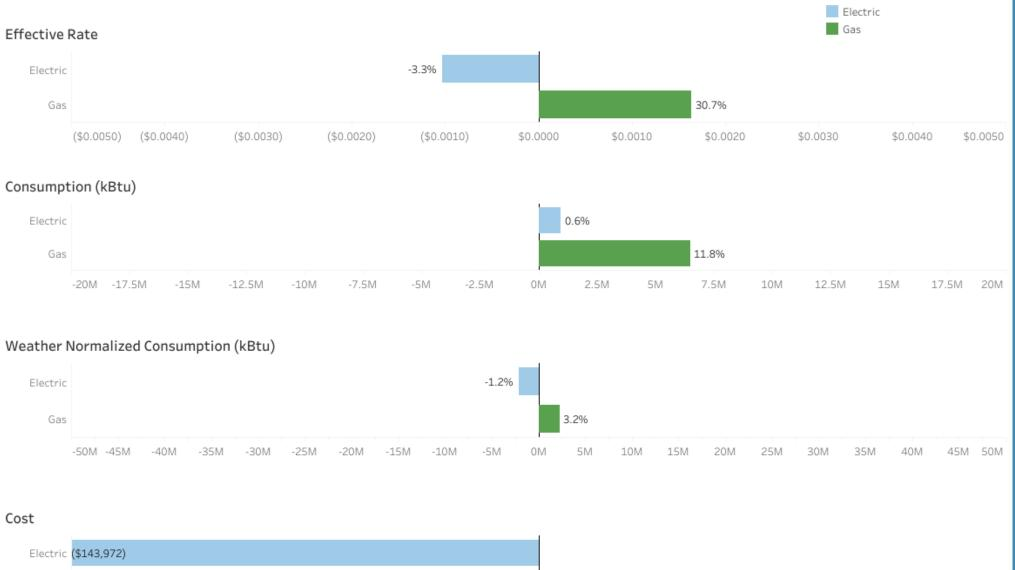
UTILITY SAVINGS OVER TIME - FY 2021 UPDATE





2 Years ago		Previous Year	Current Year		
		July 2019 - June 2020	July 2020 - June 2021	% Change	Cost Change (\$)
Elect	tric	\$5,305,403	\$5,161,431	-3%	(\$143,972)
Gas		\$292,787	\$427,940	46%	\$135,153
Irriga	ation Water	\$504,377	\$514,608	2%	\$10,231
	able, Sewer & 'm Water	\$816,889	\$914,727	12%	\$97,839
Refus	ise	\$744,568	\$836,834	12%	\$92,266
Tota	al	\$7,664,022	\$7,855,540	2.50%	\$191,518

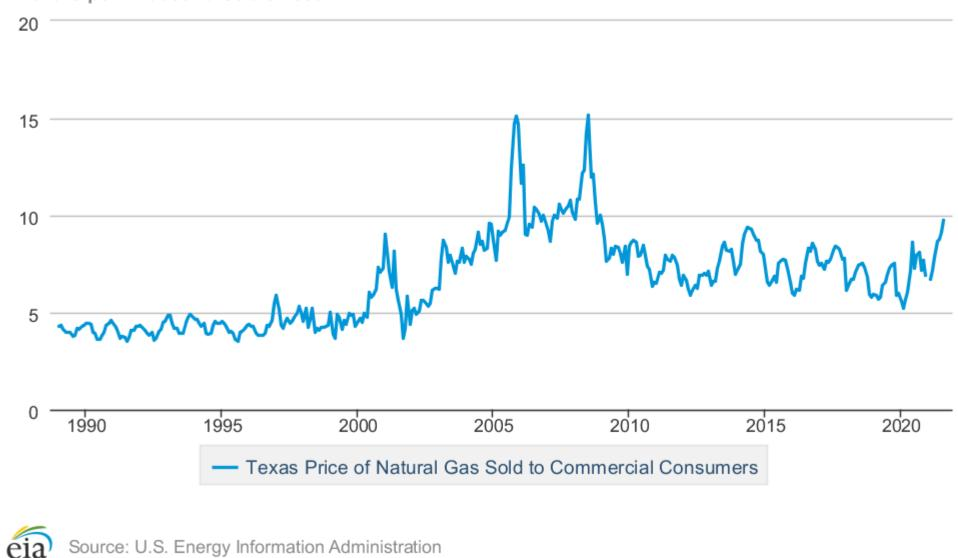
All Schools Energy Performance Change Compared To Last Year

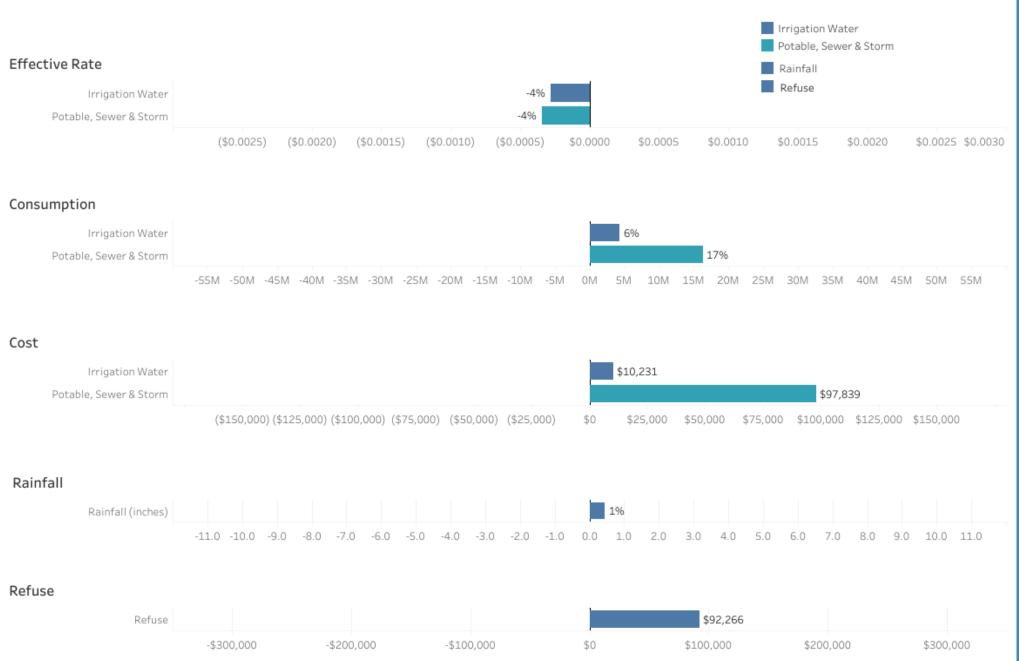


Gas \$135,153 (\$100,000) (\$80,000) (\$40,000) (\$20,000) \$0 \$20,000 \$40,000 \$60,000 \$80,000 \$100,000 \$120,000

Texas Price of Natural Gas Sold to Commercial Consumers







Water and Refuse Performance Change Compared To Last Year

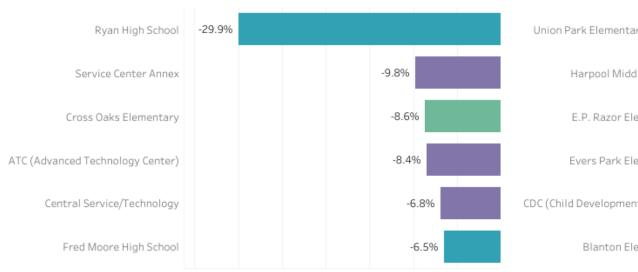
Electric - Top Performers

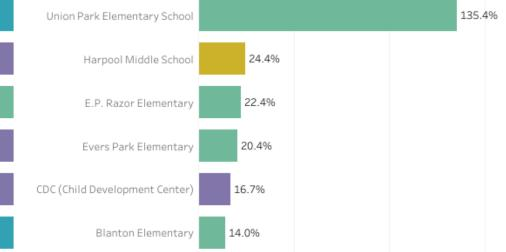
Largest % Decrease in Usage

Opportunities

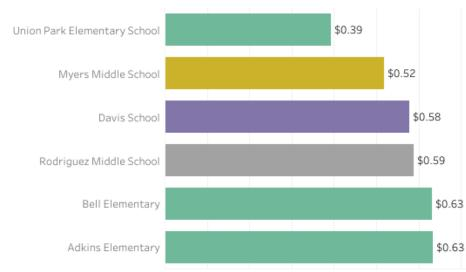


Highest % Increase in Usage

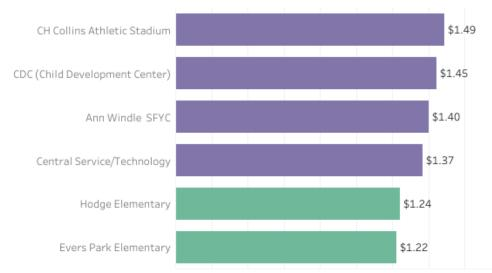




Lowest Cost per SqFt



Highest Cost per SqFt



UNION PARK SOLAR

We have encountered some issues with the data coming in and did not want to show you incorrect information.

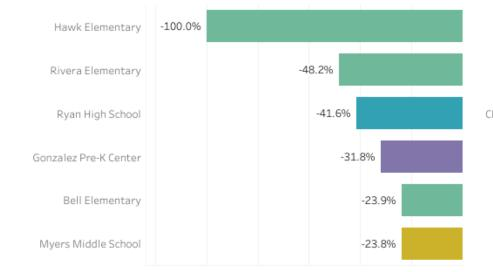


Gas - Top Performers

Opportunities

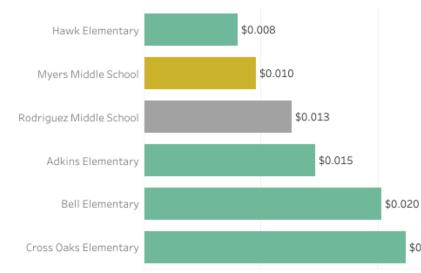
Auxiliary Elementary Schools Middle Schools High Schools

Highest % Increase in Usage






Lowest Cost per SqFt



Highest Cost per SqFt

\$0.022



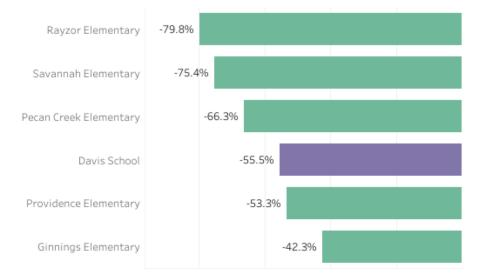
Largest % Decrease in Usage

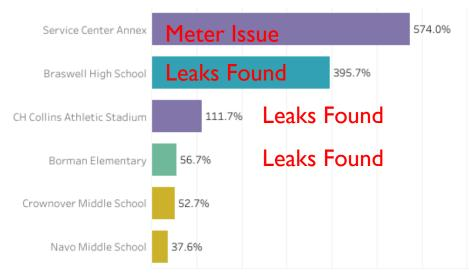
Potable Water - Top Performers

Opportunities

Auxiliary Elementary Schools Middle Schools High Schools

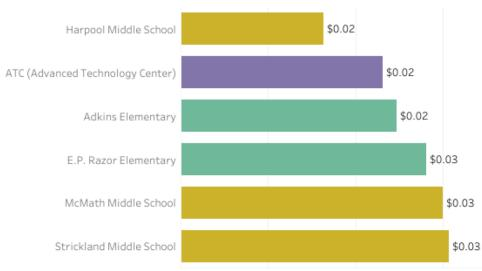
Highest % Increase in Usage





Lowest Cost per SqFt

Largest % Decrease in Usage



Highest Cost per SqFt

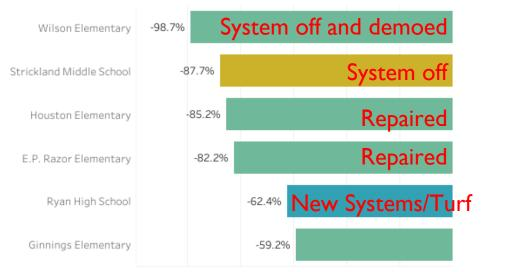


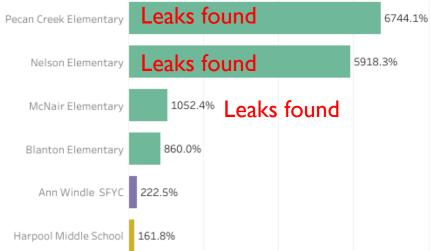
Irrigation Water - Top Performers

Opportunities


Auxiliary Elementary Schools Middle Schools High Schools

Highest % Increase in Usage

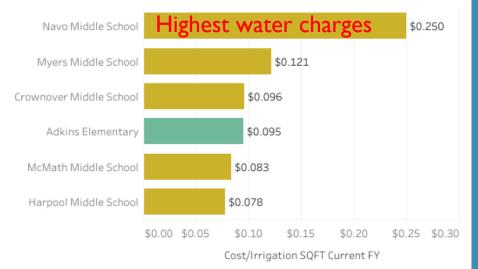




Lowest Cost per SqFt



Highest Cost per SqFt



Largest % Decrease in Usage

RECENT ACCOMPLISHMENTS

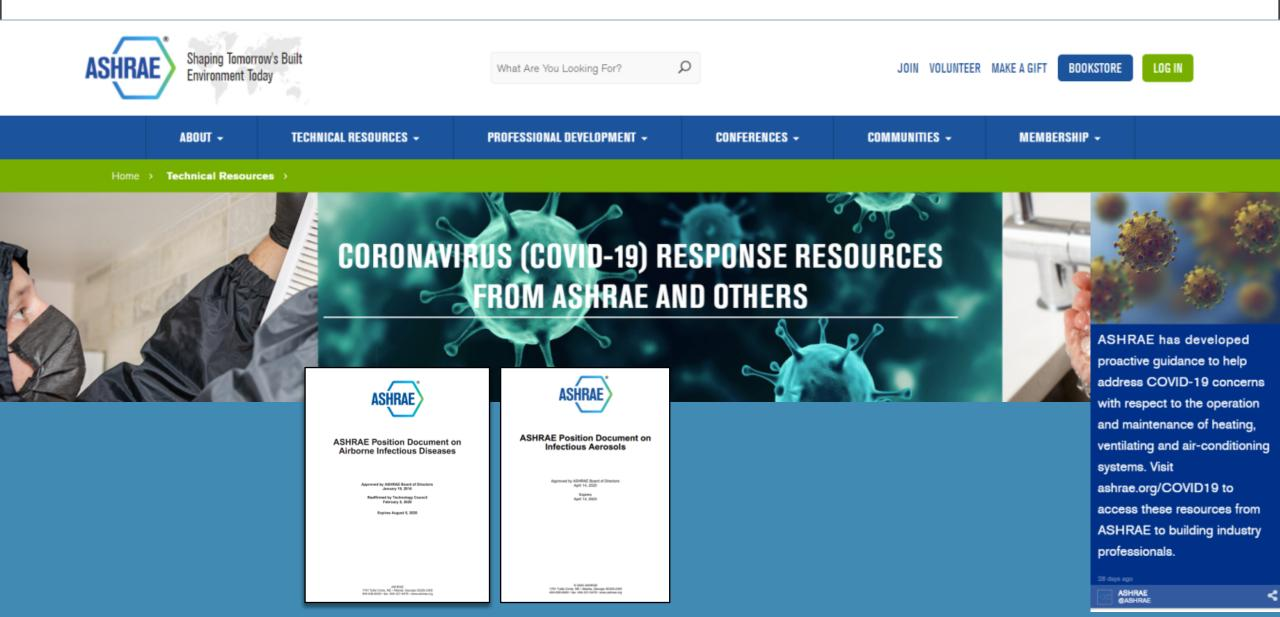
- I. Bi-weekly utility audits have continued to find items as outlined in report.
 - I. Items Identified: 64
 - 2. Items Requiring Repair: 20
- Multiple facilities have had mechanical and controls upgrades completed per the 2018 bond referendum. The new equipment and controls are more energy efficient.

LOOKING AHEAD

- I. Evaluating indoor air quality upgrades throughout the district.
- 2. Implementing solar power at Shultz and reporting out the results.
- 3. Resolving the solar data issues at Union Park and reporting out the results.
- 4. Evaluate solar panel data on Sandbrock Ranch Elementary.

INDOOR AIR QUALITY (IAQ) OVERVIEW

ASHRAE – AMERICAN SOCIETY OF HEATING, REFRIGERATING, AND AIR CONDITIONING ENGINEERS



ASHRAE EPIDEMIC TASK FORCE



ASHRAE EPIDEMIC TASK FORCE

Core Recommendations for Reducing Airborne Infectious Aerosol Exposure

The following recommendations are the basis for the detailed guidance issued by ASHRAE Epidemic Task Force. They are based on the concept that within limits ventilation, filtration, and air cleaners can be deployed flexibly to achieve exposure reduction goals subject to constraints that may include comfort, energy use, and costs. This is done by setting targets for equivalent clean air supply rate and expressing the performance of filters, air cleaners, and other removal mechanisms in these terms.


- Public Health Guidance Follow all current regulatory and statutory requirements and recommendations, including vaccination, wearing of masks and other personal protective equipment, social distancing, administrative measures, circulation of occupants, hygiene, and sanitation.
- 2. Ventilation, Filtration, Air Cleaning
 - 2.1 Provide and maintain at least required minimum outdoor airflow rates for ventilation as specified by applicable codes and standards.
 - 2.2 Use combinations of filters and air cleaners that achieve MERV 13 or better levels of performance for air recirculated by HVAC systems.
 - 2.3 Only use air cleaners for which evidence of effectiveness and safety is clear.
 - 2.4 Select control options, including standalone filters and air cleaners, that provide desired exposure reduction while minimizing associated energy penalties.
- Air Distribution Where directional airflow is not specifically required, or not recommended as the result of a risk assessment, promote mixing of space air without causing strong air currents that increase direct transmission from person-to-person.
- 4. HVAC System Operation
 - 4.1 Maintain temperature and humidity design set points.
 - 4.2 Maintain equivalent clean air supply required for design occupancy whenever anyone is present in the space served by a system.
 - 4.3 When necessary to flush spaces between occupied periods, operate systems for a time required to achieve three air changes of equivalent clean air supply.
 - 4.4 Limit re-entry of contaminated air that may re-enter the building from energy recovery devices, outdoor air, and other sources to acceptable levels.
- 5. System Commissioning Verify that HVAC systems are functioning as designed.

FILTERS AT DENTON ISD

Denton ISD (the "District") has been proactive with implementing filter MERV ratings that go beyond the **code minimum MERV 8** for schools and for several years, **the District has standardized around the MERV 11 filter rating**. While ASHRAE guidelines seem to indicate that higher MERV ratings may have additional benefits against airborne particles, those guidelines caution against exceeding the manufacturer's recommended MERV rating in order to keep the equipment operating effectively. The pressure drop associated with MERV 13 or higher filters that exceeds the system's capabilities may negatively impact air quality by reducing airflow / air change rates, which in turn, reduce outdoor intake volumes and ultimately affect temperate and humidity in the conditioned space. These are all critical factors in mitigating the risk of airborne disease transmission. TDIndustries (TD), in consultation with the District's primary engineering firm, believe that MERV 11 is the highest rated filter suitable for use in the majority of the District's HVAC systems to avoid the risk of adverse, unintended consequences.

MECHANICAL FILTERS

- MERV 8
 - Minimum required per ASHRAE 62.1
 - Widely used
- MERV13
 - Not required, not widely used
- HEPA
 - Used in hospitals




MECHANICAL FILTERS

Pros

- Significantly reduce concentrations of indoor particles
- Protects cooling coils when downstream
- Relatively low initial and maintenance costs

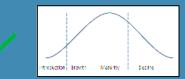
Cons

- Only treats air that passes through the Air Handler
- Retrofit has constructability issues due to pressure drop









Mature Product







VENTILATION AND AIR CLEANING

Ventilation

 All systems at Denton ISD are designed for the code required outside air or greater

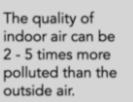


Indoor Air Quality Statistics





Americans spend about 93% of their time indoors.



The EPA has ranked indoor air pollution among the top 5 environmental dangers. Allergies, asthma, lung cancer and heart problems have been linked to poor air quality.

*Facts according to the EPA

Air Cleaning

- Along with ventilation and filtration, Denton ISD has also incorporated the following to improve indoor air quality throughout the district:
 - Modulating Outside Air Dampers to allow more outside air when the outdoor conditions are right.
 - Bi-Polar Ionization
 - Bi-Annual Coil Cleaning and sanitization
 - Bi-Annual filter changes to maintain clean systems.

THE END