MENTO'RS CARE

Action Hope Future



WHO WE ARE

501 (c) (3) Nonprofit Organization since 2009

Connecting high school students considered "at-risk" of not graduating with adult volunteers who mentor students toward graduation and purposeful lives



WHAT WE DO

We match students considered to be "at-risk" of not graduating with fully qualified adult volunteer mentors from our very own communities.

WHY WE NEED MENTORING

Influence Campus HARMONY

Improved CREDITS

Social, Emotional HELP Improved ATTENDANCE

Increased EXTRACURRICULAR Activities

Improved Test SCORES

Fewer **DISCIPLINE** Referrals

CONNECT Students with Resources

Get Students ENGAGED

Increase **GRADUATION** Rates

WHO WE SERVE



















AT-RISK INDICATORS

The State of Texas At-Risk Indicators

- Pre-K Not Ready
- Grade < 70 in 2 or more core classes
- ▶ Did not advance grade level
- Did not pass STAAR
- Pregnant and/or parent
- AEP
- Expelled
- Parole/Probation
- Previous drop out
- Limited English
- CPS
- Homeless
- Facility placement (suicide, cutting, depression...)
- Incarcerated or parent/guardian incarcerated

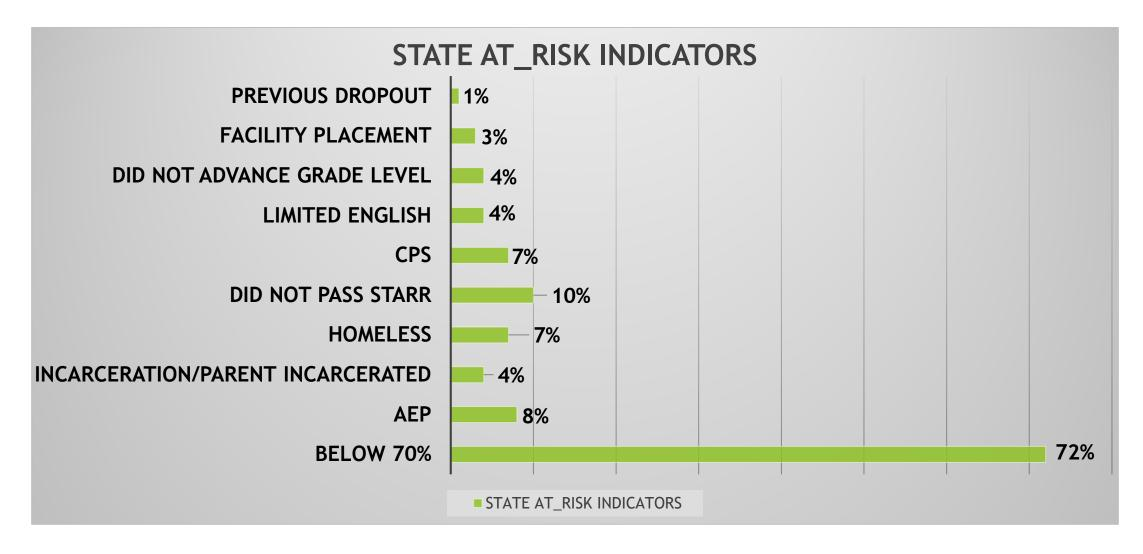
Mentors Care At-Risk Indicators

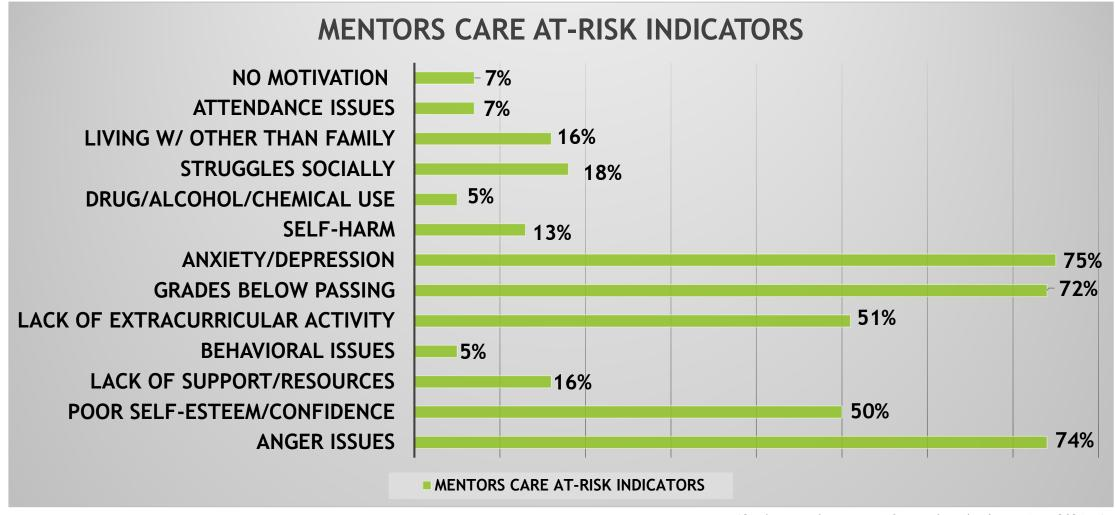
- ▶ Lack of extracurricular participation
- Attendance issues
- Grades below passing
- Abuse
- Anger issues
- Anxiety/depression
- Self-harm
- Poor self-esteem/self-confidence
- Behavioral issues
- Living with other family/friends, transient, runaway
- Acute trauma
- Struggles socially/trouble making friends
- Drug/alcohol use/chemical dependency
- No motivation

- Being bullied
- Lack of family support

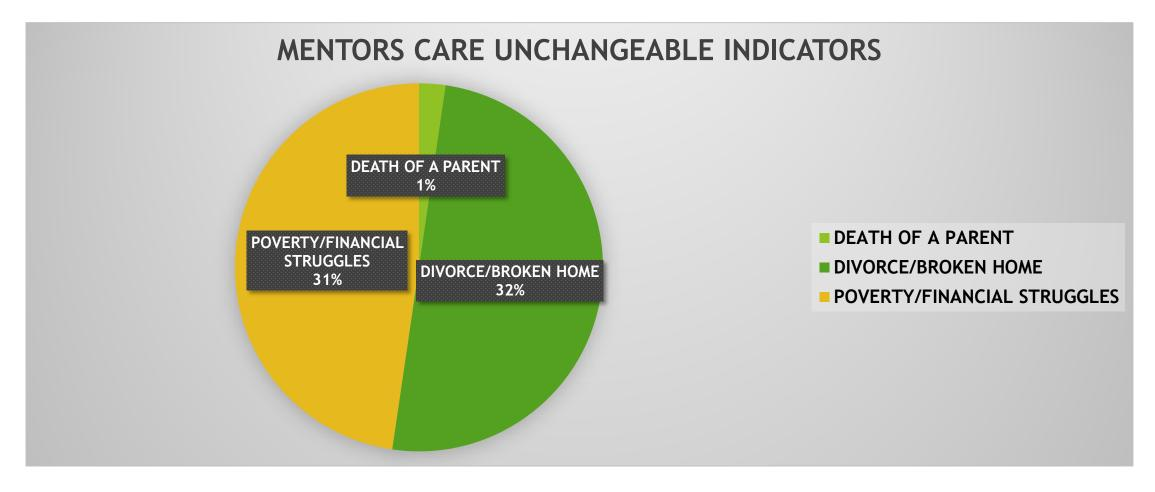
Mentors Care At-Risk Indicators Unchangeable

- Death of a parent
- Divorce/broken home/blended family
- Chronic medial impairments
- Poverty/financial struggles
- Acute trauma





*Unchangeable indicators are at-risk indicators or circumstances that students can not control

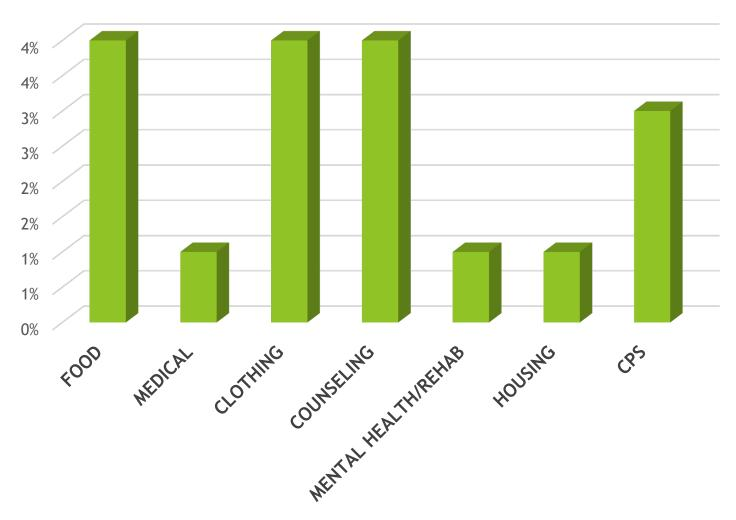


SUPPORTS BY TYPE

	FOOD	4%
--	------	----

- > MEDICAL 1%
- ➤ CLOTHING 4%
- ➤ COUNSELING 4%
- ➤ MENTAL HEALTH 1%
- ➤ HOUSING 1%
- ➤ CPS 3%

REFERRALS TO COMMUNITY SUPPORTS

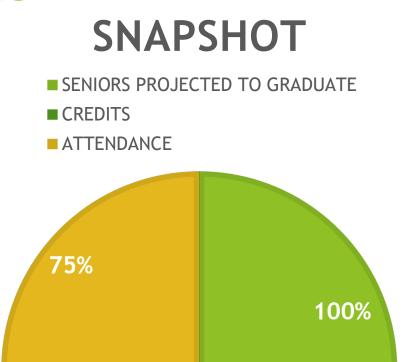


■ REFERRALS TO COMMUNITY SUPPORTS

HOW WE IMPACT FHS

50% of students had fewer referrals

- > 100% of seniors expected to graduate
- > 90% of all students maintained or improved in credits earned
- > 75% of all students maintained or improved in attendance



90%

HOW WE IMPACT FHS

Student Participation	Total
Students Referred	24
Permission Forms Returned	62
Mentors Currently Matched w/ Students	51
Students Meeting w/ a Mentor at Least Once Per Week	60
Total Students Currently in the Program	68
Total Mentors	51
Total Seniors	10
Seniors Expected to Graduate	100%
Total Volunteer Hours	523
Average Hours by Volunteer	10 out of 14 possible
% of Scheduled Meetings Between Mentor & Student	73%

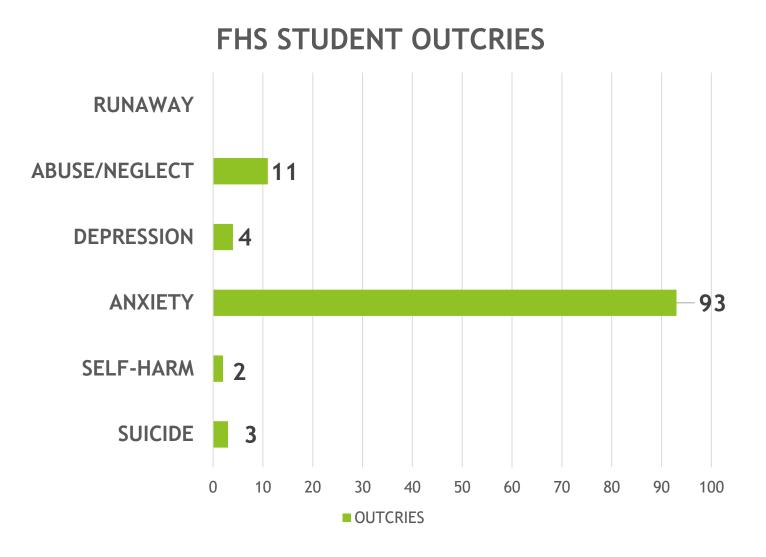
- > 24 Students Referred
- > 68 TOTAL STUDENTS
- > 51 TOTAL MENTORS

HOW WE IMPACT FHS

Student Outcries

Students often reach out to our coordinators for emotional support. Throughout the week, students can count on our office being open & welcoming.

- FHS Students Had 113
 Outcries to Coordinator
- FHS Coordinator provided emotional support 15 times for FHS students NOT in our program



NOTE FROM FHS COORDINATOR

"My office has impacted this campus with hope hope for a better tomorrow, better life choices, and better attitudes. I love my campus and the calling I walk in daily."

- Kristal Byars
Ferris Coordinator

WHAT STUDENTS ARE SAYING

"It helps me open up to people. They speak the truth but also listen without judging me."

"Being in the program has helped me open up a lot more and be able to express my feelings."

"When I joined the program, I felt like I was at home surrounded by people who love and care for me.

Questions?

MENTORS CARE

THANK YOU

MENTO'RS CARE