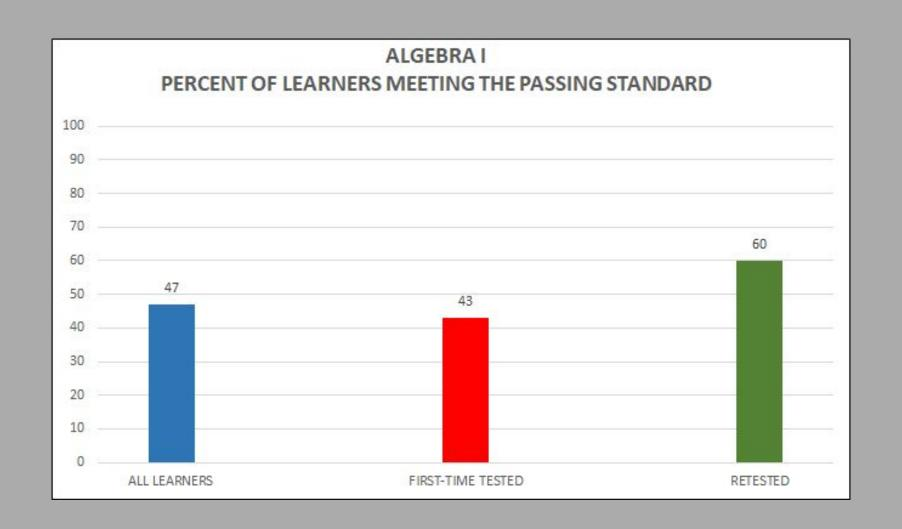
December 2020 STAAR EOC DISTRICT RESULTS



Presented to CISD School Board February 22, 2021

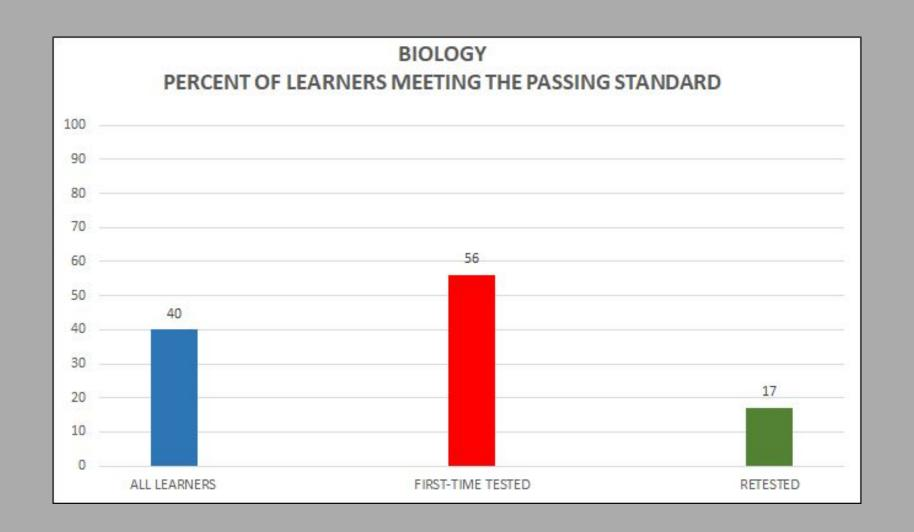


ALGEBRA I EOC



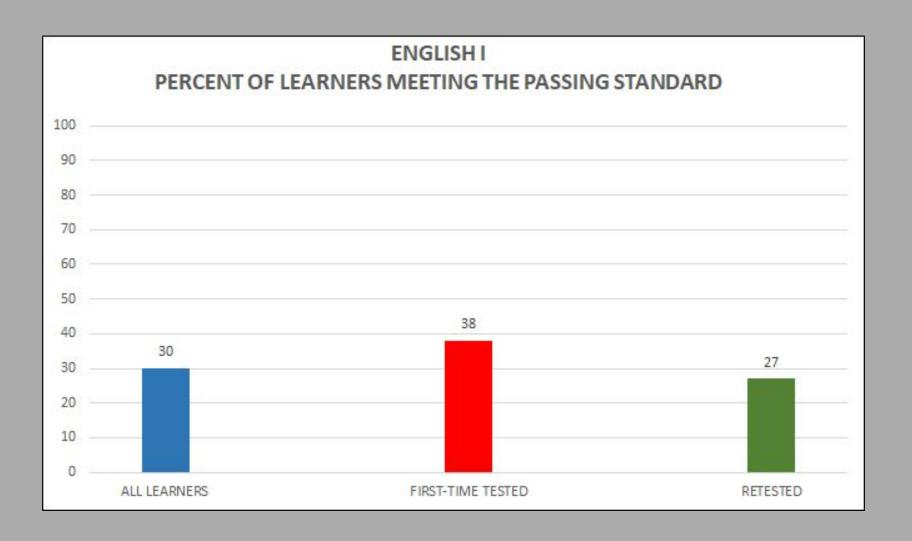


BIOLOGY EOC



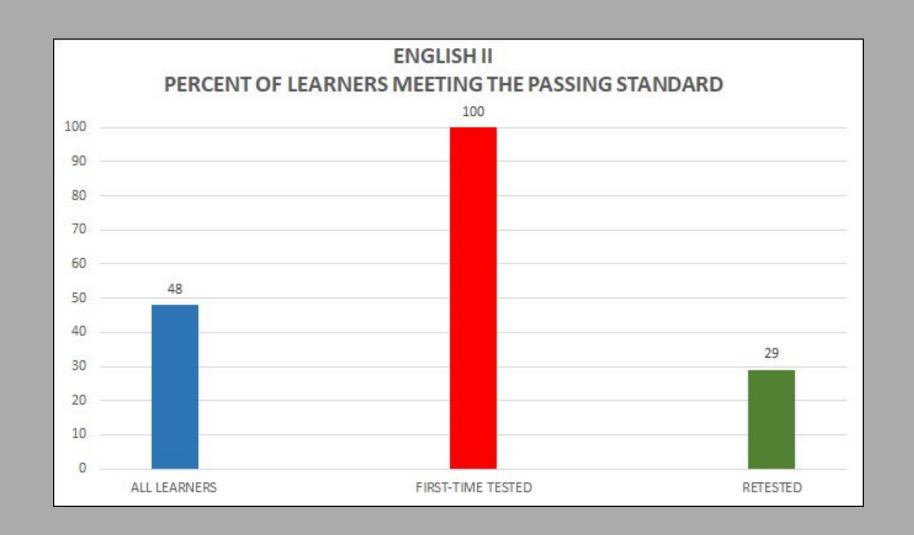


ENGLISH I EOC



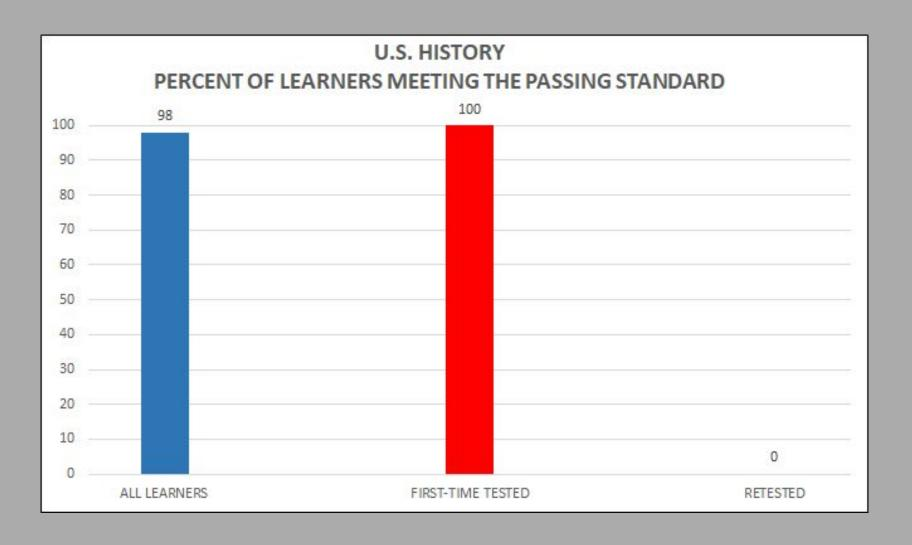


ENGLISH II EOC





U.S.HISTORY EOC





EOCs - Number of Times Taken by Learners

	# OF TIMES TAKEN				
SUBJECT	2	3	4	5	6
BIOLOGY	2	3		1	
ALGEBRA I		1	1		
ENGLISH I	1	5	2	1	2
ENGLISH II		7	3		
US HISTORY		1			



Number of EOCs Remaining for Testers

1 EOC Remaining: 19 Learners

2 EOCs Remaining: 10 Learners

3 EOCs Remaining: 5 Learners



RECOGNITIONS

- ☐ The number of EOCs remaining to be taken by retesters has decresed by 40%. The number of learners who have one EOC to retest for has decreased by 55%.
- ☐ The number of learners who have retested on EOCs has decreased for every assessment with English II decreasing the most..
- ☐ The percentage of retesters who met the passing standards for Algebra I and English II increased from 2019 to 2020.
- The percentage of retesters meeting the passing standard on the Algebra I EOC increased by 10%.



AREAS FOR GROWTH

- ☐ The percentage of first-time testers who met the passing standard on the Algebra I EOC dropped from 100% to 43% from 2019 to 2020.
- ☐ The percentage of first-time testers who met the passing standard on the English I EOC dropped from 50% to 38% from 2019 to 2020.
- ☐ The percetage of retesters who met the passing standard on the Biology EOC dropped 10% from 2019 to 2020.





