

Stephenville Independent School District



February 16, 2021

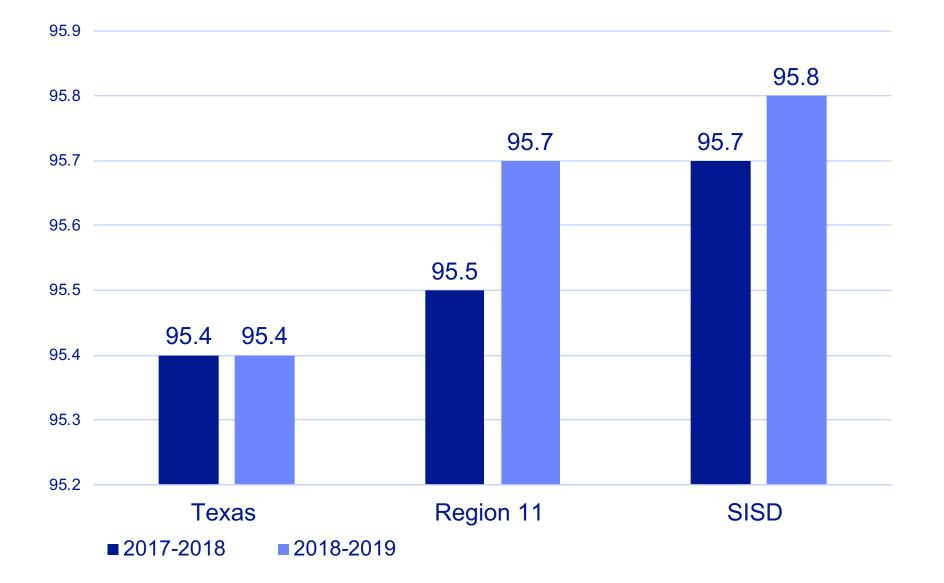
Siso Texas Academic Performance Report

Accountability Rating: Not Rated: Declared State of Disaster

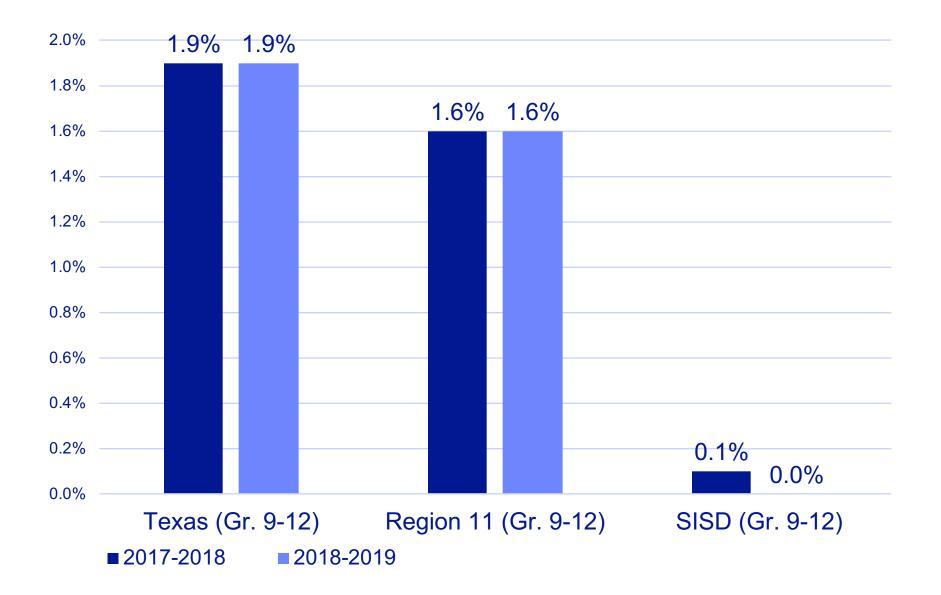
Due to the cancellation of Spring 2020 STAAR/EOC Assessments, the data for the following items have not been updated since the last report:

STAAR Performance and Academic Growth
Progress of Prior Year Non-Proficient Students
STAAR Participation

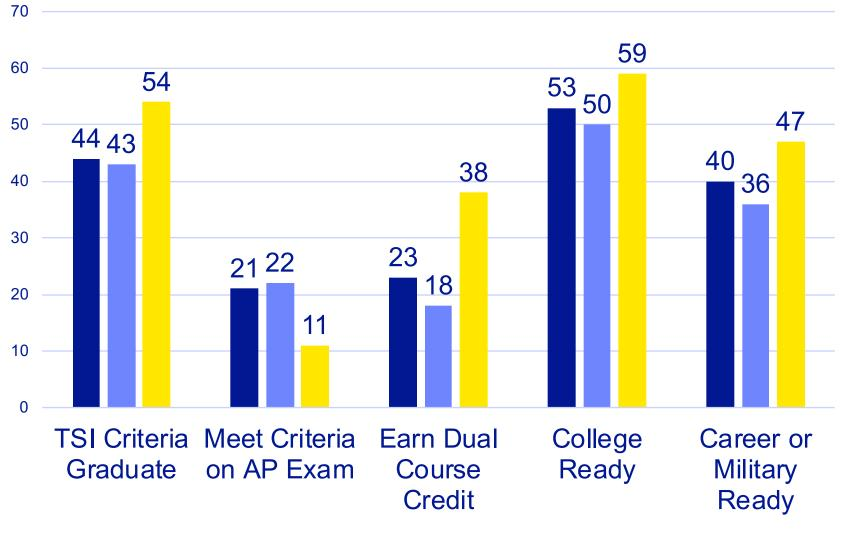








College, Career and Military Ready



■ Texas ■ Region 11 ■ SISD

Siso College, Career and Military Ready

Industry Based Certifications that benefit both the student and the district for accountability purposes...

□ IBCs offered at SISD include:

- Welding
- Digital Certifications
- Health Science Certifications

Coming Soon:

Certifications aligned with Auto Mechanics

Siso College, Career and Military Ready

≻Local partnerships that are available...

Ranger College Partnership

- Pathway to a Licensed Vocational Nurse Degree
- Cosmetology License
- Emergency Medical Technician (EMT) Certification
- Machining Certification

□ Saint-Gobain Partnership

- Participating students could receive:
 - -Mentor Program
 - -On-Site Visits
 - -Preferential Interview/Resume Assistance
 - -Increased Starting Wage



Student performance in postsecondary institutions during the first year enrolled after graduation from high school. The data is compiled by the Texas Higher Education Coordinating Board (THECB).

Texas High School Graduates from FY2018 Enrolled in Texas Public or Independent Higher Education in FY 2019

| | | | | | GPA for 1st Year in Public Higher Education in Texas | | | | | |
|--------|-------------|-------------------------------------|--------------------|------|---|--------------|--------------|------|-----|--|
| County | District | | Total Graduates | <2.0 | 2.0- 2.49 | 2.5- 2.99 | 3.0- 3.49 | >3.5 | Unk | |
| | STEPHENVILL | E ISD | | | | | | | | |
| | 072903001 | STEPHENVILLE H S | | | | | | | | |
| | | Four-Year Public University | 86 | 15 | 7 | 15 | 24 | 25 | 0 | |
| | | Two-Year Public Colleges | 54 | 23 | 7 | 7 | 7 | 6 | 4 | |
| | | Independent Colleges & Universities | 4 | | | | | | | |
| | | Not Trackable | 9 | | | | | | | |
| | | Not Found | 64 | | | | | | | |
| | | Total High School Graduates | 217 | | | | | | | |



Report on Violent or Criminal Incidents Student Disciplinary Action Incident Counts by Reason Code 2019-2020 School Year

| Reason Code | Description | Central | Chamberlin | Hook | Gilbert | Henderson JH | Stephenvill e HS |
|----------------|--|---------|------------|------|---------|-----------------|---------------------|
| Code | | # | # | # | # | # | # |
| 11 | Used, exhibited, possessed firearm | 0 | 0 | 0 | 0 | 0 | 0 |
| 12 | Used, exhibited possessed illegal knife | 0 | 0 | 0 | 0 | 0 | 0 |
| 13 | Used, exhibited, possessed illegal club | 0 | 0 | 0 | 0 | 0 | 0 |
| 14 | Used, exhibited, possessed prohibited weapon | 0 | 0 | 0 | 0 | 0 | 0 |
| 16 | Arson | 0 | 0 | 0 | 0 | 0 | 0 |
| 17 | Murder, capital murder, criminal attempt to commit murder/capital murder | 0 | 0 | 0 | 0 | 0 | 0 |
| 18 | Indecency with a child | 0 | 0 | 0 | 0 | 0 | 0 |
| 19 | Aggravated kidnapping | 0 | 0 | 0 | 0 | 0 | 0 |
| 29 | Aggravated assault against school district employee/volunteer | 0 | 0 | 0 | 0 | 0 | 0 |
| 30 | Aggravated assault against non- employee/volunteer | 0 | 0 | 0 | 0 | 0 | 0 |
| 31 | Sexual assault/aggravated sexual assault against school district employee/volunteer | 0 | 0 | 0 | 0 | 0 | 0 |
| 32 | Sexual assault/aggravated sexual assault against non-employee/volunteer | 0 | 0 | 0 | 0 | 0 | 0 |
| 36 | Felony controlled substance violation | 0 | 0 | 0 | 0 | 0 | 0 |
| 37 | Felony alcohol violation | 0 | 0 | 0 | 0 | 0 | 0 |
| 46 | Aggravated robbery | 0 | 0 | 0 | 0 | 0 | 0 |
| 47 | Manslaughter | 0 | 0 | 0 | 0 | 0 | 0 |
| 48 | Criminally negligent homicide | 0 | 0 | 0 | 0 | 0 | 0 |
| | Total Incidents | 0 | 0 | 0 | 0 | 0 | 0 |

Disciplinary Action Reason Codes 11, 12, 13, 14, 16, 17, 18, 19, 29, 30, 31, 32, 36, 37, 46, 47 and 48 are the Codes used by TEA in identifying a "Persistently Dangerous School" under No Child Left Behind.

For information concerning school violence prevention and violence intervention policies that the district is using to protect students, please refer

TAPR Reporting Requirements

- District Accreditation Status:
 - □ Not Applicable for 2020
- Special Ed Determination Status
 - □ Meets Requirements
- Access other portions of this report, such as the PEIMS Financial Standard Reports and the Campus Performance Objectives at:

www.sville.us

 Click on Our District, Public Information and Required Postings

Cther Information

- The full district report will be posted on the district website within two weeks.
- Paper copies of the District's Annual Report may be requested at the district's central office and on each campus in the district.
 - □ Per the TEA guidelines, the full report will include:
 - Texas Academic Performance Report (TAPR)
 - PEIMS Financial Standard Report District
 - Accreditation Status
 - Campus Performance Objectives
 - Report of Violent or Criminal Incidents on Campuses
 - Student Performance in Postsecondary Institutions
 - TAPR Glossary

➤Contact: Renee Goodwin

□ 254-968-7990 or renee.goodwin@sville.us