# Achievement Gap Reduction - AGR

Fall Semester Update

Short Cycle Report February 2025

Presented by:
Julie Schell, Jon Euting & AGR Principals



Our Mission . . . To advance student learning, achievement, and success.

# AGR Program Overview (Achievement Gap Reduction)

Program was established to improve student achievement

- Maintain 18:1 or 30:2 classroom ratios and provide professional learning on small group instruction
- Instructional coaching for teachers provided by a licensed teacher
- Each school will create performance objectives for students:
  - Kindergarten grade 3,
  - Mathematics and Reading, and
  - Identify a specific local assessment used to monitor academic progress

Aimsweb+ Screener: K-5 Fall/Winter/Spring - ELA

■ iReady Diagnostic: 1-5 Fall - Math

K - Number Sense in Fall K-5 Winter/Spring - Math



# What are we attempting to accomplish as a team? (Be proactive)

- Build capacity around responding to data and changes in student need over time.
  - District & Building Administrator Learning and Collaboration to inform Continuous Improvement Planning Process
  - PSP Support Days data facilitated by Literacy Coordinators and Principals
- Professional learning and coaching to support effective pacing and small group differentiated instruction
  - Wit and Wisdom Support
  - K-2 ELA Standards Unpacking and Alignment
  - AVMR Training (Continued in 24-25 school year)
  - In-District Coaching with District Math, Literacy, EL, eMLSS Coordinators, and Tech Integration Specialists
  - Professional Learning Communities Collaboration
    - o Inform department and grade level conversations



# Description of Assessments

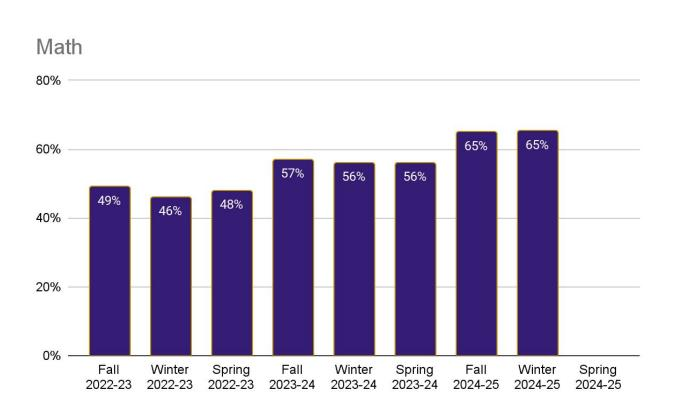
### **Data Sources:**

- Starting this year ('24-25) we used Aimsweb+ Screener ELA
  - Part of Act 20 Legislation in every district in WI in grades 4K-3
  - Screener will be utilized in K-8 for consistent data collection and outcome analysis moving forward.
- iReady Math Diagnostic serves as Math Screener in grades K-8
  - Currently analyzing shift to Aimsweb+ Screener in Math in 25-26
- On data slides you will also see our previous ELA Screener iReady Reading
  - Both Assessments provide students progress towards end of the year goals.

# K-5 Math Summary

### All Buildings

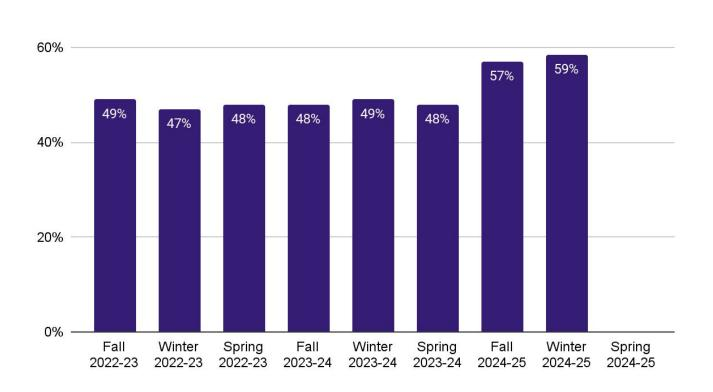
i-Ready Diagnostic Assessment



# **K-5 Math Summary**

AGR Buildings

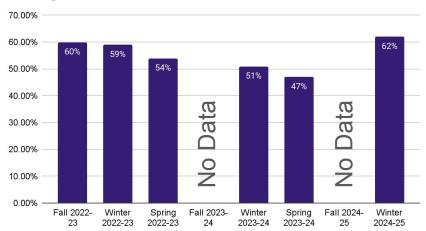
i-Ready Diagnostic Assessment



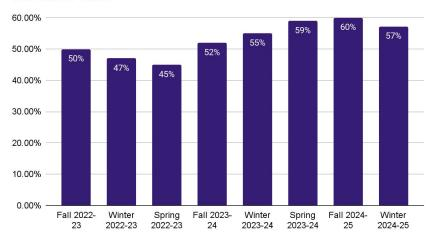
# Kindergarten - 2nd Grade All AGR Schools Combined

### i-Ready Math Diagnostic

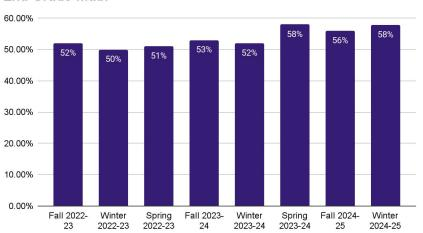




#### 1st Grade Math

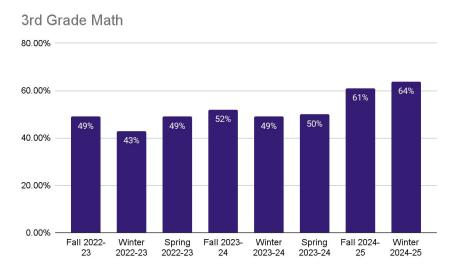


#### 2nd Grade Math

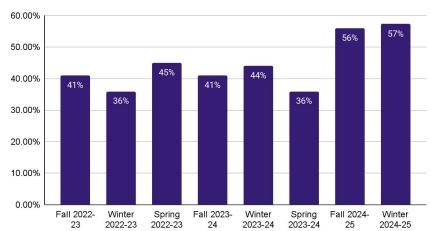


# 3rd - 5th Grade All AGR Schools Combined

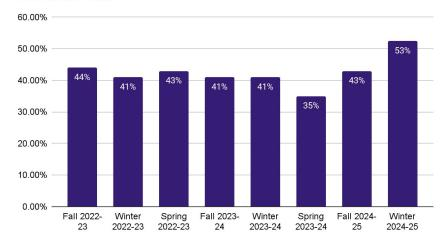
# i-Ready Math Diagnostic



#### 4th Grade Math



#### 5th Grade Math



# Aimsweb+ Screeners - Reading Data Walls

**Kindergarten:** Early Literacy\* (score based on Letter Naming Fluency and Letter Word Sounds Fluency)

**1st grade:** Early Literacy (score based on Oral Reading Fluency) and Oral Reading Fluency\*

2nd & 3rd grade: Reading Composite and Oral Reading Fluency\*

4th & 5th grade: Reading Composite

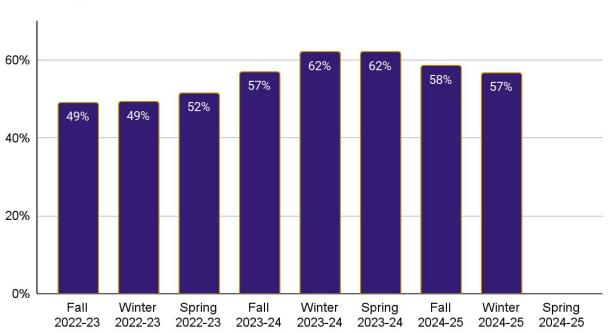
\* Assessment identified in Act 20 for kindergarten through 3rd grade as the indicator for further diagnostic testing and a Personal Support Plan for students who score below the 25th percentile

# K-5 Reading Summary

All Buildings

Combination of Assessments

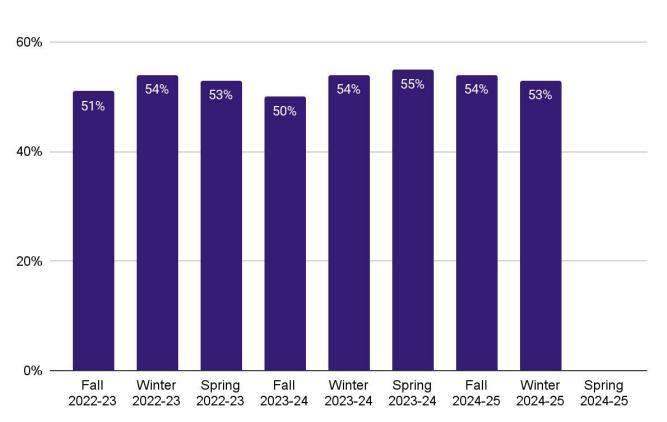
### Reading



# K-5 Reading Summary

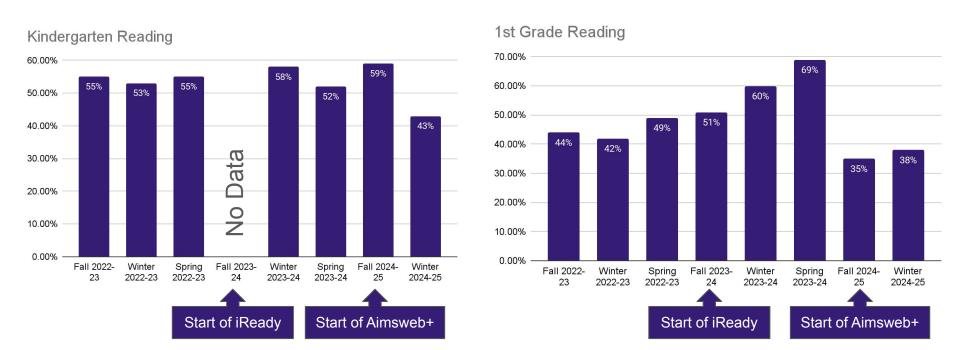
**AGR Buildings** 

Combination of Assessments



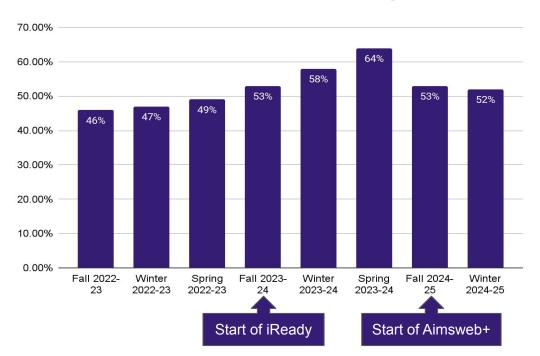
# Kindergarten and 1st Grade All AGR Schools Combined

Fall 2022 - Spring 2023: FastBridge - Early Reading English Composite
Fall 2023 - Spring 2024 - iReady Composite
Fall 2024 & on - Aimsweb+ Early Literacy



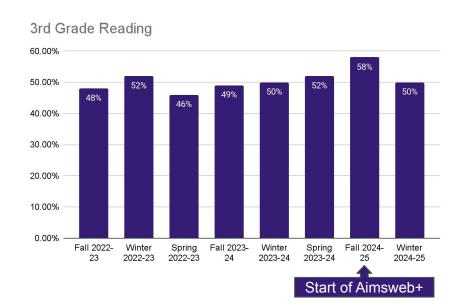
# **2nd Grade**All AGR Schools Combined

Fall 2022 - Spring 2023: FastBridge - aReading Fall 2023 - Spring 2024: iReady Fall 2024 & on - Aimsweb+ Reading Composite

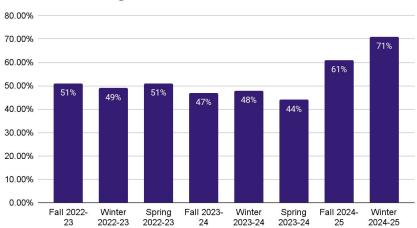


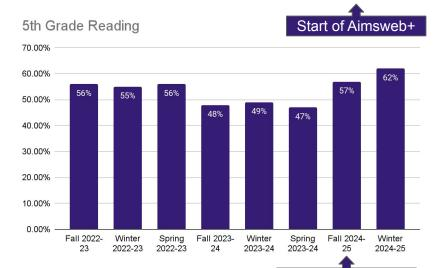
# 3rd - 5th Grade All AGR Schools Combined

Fall 2022 - Spring 2024: i-Ready Fall 2024 & ongoing: Aimsweb+ Reading Composite









Start of Aimsweb+

# What are the Next Steps?

- Continue to support adult learning through Professional Development Initiatives
  - ACT 20 Additional Foundational Training for all K-3 Teachers beginning 24-25
  - Engaging in a process that is identifying strengths in our practices and areas of need to provide continuing professional learning for staff in response to all learners.
- Engage in Adult and Student Goal Setting Capacity Building through LIM
- Continue our work with ELA Standards Based Work
  - Unpacking Standards and building capacity around highly relevant skills and strategies
  - Continued work with ELA Core Resources: Access Points for all learners, performance tasks, assessments and reporting pathways
- Continue work with Math Core Resources and Intervention Supports
  - AVMR, Standards Work
- Enhancing our support of multilingual learners Newcomer Center/EL Coach

# Wausau School District 415 Seymour Street = P.O. Box 359 = Wausau WI 54402-0359 = 715-261-0500

### www.wausauschools.org

■ facebook.com/WausauSchDist ■ twitter.com/WausauSchDist ■ instagram.com/WausauSchDist





Our Mission . . . To advance student learning, achievement, and success.

# Aimsweb+ Screeners - Reading Graphs

**Kindergarten:** Early Literacy\* which is a composite score of Letter Naming Fluency (LNF) and Letter Word Sounds Fluency (LWSF) scores

1st grade: Early Literacy which uses only the Oral Reading Fluency (ORF)\*

**2nd - 5th grade:** Reading Composite which is a composite score of...

- 2nd & 3rd grade: Reading Comprehension, Vocabulary, and Oral Reading Fluency (ORF)\*
- 4th& 5th grade: Reading Comprehension, Vocabulary, and Silent Reading Fluency (if invalid requires ORF)

<sup>\*</sup> Assessment identified in Act 20 for kindergarten through 3rd grade as the indicator for further diagnostic testing and a Personal Support Plan for students who score below the 25th percentile

# **Franklin Screeners**

### Reading - Aimsweb+

(Percentage of students at or above benchmark)

	Fall 2024	Winter 2025	Spring 2025
KG Early Literacy	43.5	28	
1st Early Literacy / ORF	27.6/27.6	29/29	
2nd Reading Composite / ORF	55.2/55.2	62.1/44.8	
3rd Reading Composite / ORF	75/28	50/26.7	
4th Reading Composite	67.6	73.0	
5th Reading Composite	45.0	47.6	

### Math - iReady

	Fall 2024	Winter 2025	Spring 2025
KG i-Ready Math	-	38.0	
1st i-Ready Math	46.6	51.7	
2nd i-Ready Math	51.7	58.6	
3rd i-Ready Math	36.6	50.0	
4th i-Ready Math	53.8	50.0	
5th i-Ready Math	38.1	33.3	

# **Grant Screeners**

### Reading - Aimsweb+

(Percentage of students at or above benchmark)

	Fall 2024	Winter 2025	Spring 2025
KG Early Literacy	36.4	11.8	
1st Early Literacy / ORF	39.3/39.3	39.3/39.3	
2nd Reading Composite / ORF	65.4/53.8	70.4/51.9	
3rd Reading Composite / ORF	-/54.5	57.1/34.3	
4th Reading Composite	77.8	74.2	
5th Reading Composite	58.6	65.6	

### Math - iReady

	Fall	Winter	Spring
	2024	2025	2025
KG i-Ready Math	-	60.6	
1st i-Ready Math	55.5	64.2	
2nd i-Ready Math	53.9	69.3	
3rd i-Ready Math	68.6	80.0	
4th i-Ready Math	64.5	53.2	
5th i-Ready Math	47.2	38.9	

# **G.D. Jones Screeners**

### Reading - Aimsweb+

(Percentage of students at or above benchmark)

	Fall 2024	Winter 2025	Spring 2025
KG Early Literacy	67.6	47.1	
1st Early Literacy / ORF	30.2/30.2	28.9/28.9	
2nd Reading Composite / ORF	45.7/52.2	44.2/36.5	
3rd Reading Composite / ORF	62.5/55	59.1/31.8	
4th Reading Composite	55.1	71.4	
5th Reading Composite	58.5	60.9	

### Math - iReady

	Fall 2024	Winter 2025	Spring 2025
KG i-Ready Math	-	47.0	
1st i-Ready Math	61.3	39.1	
2nd i-Ready Math	52.2	41.2	
3rd i-Ready Math	63.4	61.4	
4th i-Ready Math	54.0	56.9	
5th i-Ready Math	43.7	44.9	

# **Hawthorn Hills Screeners**

### Reading - Aimsweb+

(Percentage of students at or above benchmark)

	Fall 2024	Winter 2025	Spring 2025
KG Early Literacy	73.7	59.1	
1st Early Literacy / ORF	38.7/38.7	45.2/45.2	
2nd Reading Composite / ORF	51.5/42.4	50/46.9	
3rd Reading Composite / ORF	46.4/33.3	44.1/35.3	
4th Reading Composite	52.4	69.2	
5th Reading Composite	47.8	47.8	

### Math - iReady

	Fall 2024	Winter 2025	Spring 2025
KG i-Ready Math	-	60.8	
1st i-Ready Math	51.5	45.4	
2nd i-Ready Math	45.4	53.0	
3rd i-Ready Math	73.5	73.6	
4th i-Ready Math	53.9	50.0	
5th i-Ready Math	34.5	41.3	

# **Lincoln Screeners**

### Reading - Aimsweb+

(Percentage of students at or above benchmark)

	Fall 2024	Winter 2025	Spring 2025
KG Early Literacy	55.6	42.9	
1st Early Literacy / ORF	40.7/40.7	39.3/39.3	
2nd Reading Composite / ORF	55.2/55.2	50/26.7	
3rd Reading Composite / ORF	-/56.8	40/24.4	
4th Reading Composite	50.0	53.6	
5th Reading Composite	55.6	63.9	

### Math - iReady

	Fall 2024	Winter 2025	Spring 2025
KG i-Ready Math	-	71.4	
1st i-Ready Math	67.8	60.7	
2nd i-Ready Math	62.1	65.5	
3rd i-Ready Math	53.3	43.5	
4th i-Ready Math	28.6	50.0	
5th i-Ready Math	56.7	50.0	

# **Thomas Jefferson Screeners**

### Reading - Aimsweb+

(Percentage of students at or above benchmark)

	Fall 2024	Winter 2025	Spring 2025
KG Early Literacy	72.1	64.4	
<b>1st</b> Early Literacy / ORF	35.7/35.7	45.5/45.5	
2nd Reading Composite / ORF	-/58	47.1/51	
3rd Reading Composite / ORF	58/37	48.1/31.5	
4th Reading Composite	62.8	77.8	
5th Reading Composite	66.7	72	

### Math - iReady

	Fall 2024	Winter 2025	Spring 2025
KG i-Ready Math	-	81.8	
1st i-Ready Math	72.1	81.8	
2nd i-Ready Math	60.5	67.3	
3rd i-Ready Math	64.8	74.0	
4th i-Ready Math	75.0	75.6	
5th i-Ready Math	75.5	86.0	