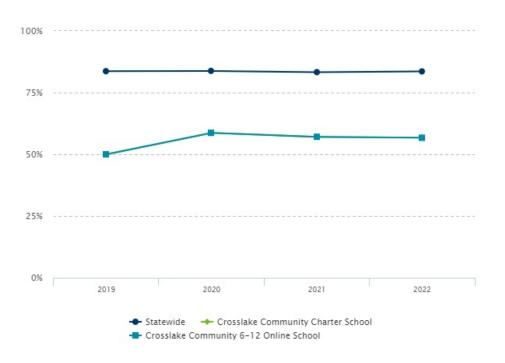


Crosslake Community 6-12 Online School Crosslake Community Charter School Year: 2022 Demographics: All Students

Graduation Rate Trend 4-YEAR



Organization	Year	Graduated count	Graduated %
Statewide	2019	57,171	83.7%
Statewide	2020	56,684	83.8%
Statewide	2021	57,137	83.3%
Statewide	2022	58,586	83.6%
Crosslake Community Charter School	2019	19	50.0%
Crosslake Community Charter School	2020	27	58.7%
Crosslake Community Charter School	2021	32	57.1%
Crosslake Community Charter School	2022	38	56.7%
Crosslake Community 6-12 Online School	2019	19	50.0%
Crosslake Community 6-12 Online School	2020	27	58.7%
Crosslake Community 6-12 Online School	2021	32	57.1%
Crosslake Community 6-12 Online School	2022	38	56.7%

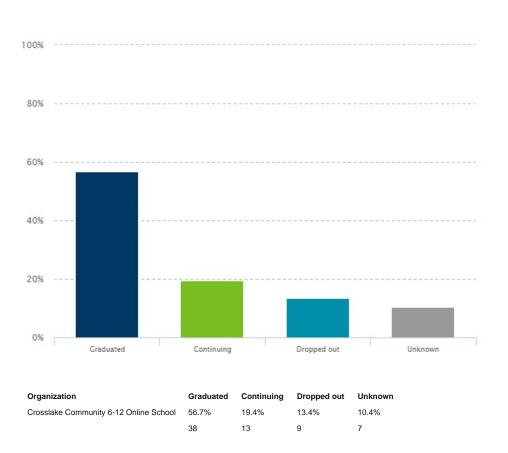


Crosslake Community 6-12 Online School Crosslake Community Charter School Year: 2022 Demographics: All Students

4-Year Graduation Rate

Students in the class of 2022 graduating in 2022 or earlier.





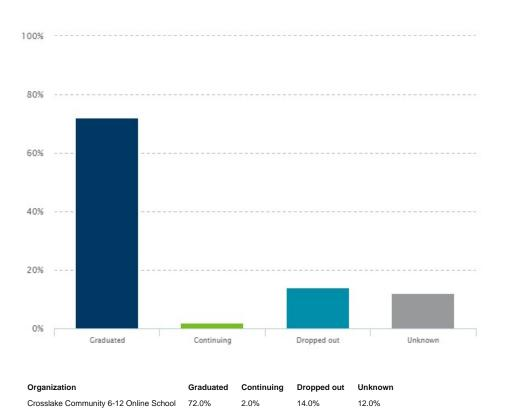


Crosslake Community 6-12 Online School Crosslake Community Charter School Year: 2022 Cohort: 6-Year Rate Demographics: All Students

6-Year Graduation Rate

6-YEAR

Students in the class of 2020 graduating in 2022 or earlier.

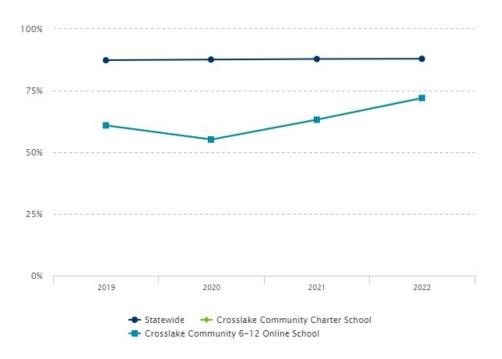




Crosslake Community 6-12 Online School Crosslake Community Charter School Year: 2022 Cohort: 6-Year Rate Demographics: All Students

Graduation Rate Trend





Organization	Year	Graduated count	Graduated %
Statewide	2019	57,791	87.3%
Statewide	2020	58,772	87.6%
Statewide	2021	59,918	87.8%
Statewide	2022	59,356	87.9%
Crosslake Community Charter School	2019	14	60.9%
Crosslake Community Charter School	2020	16	55.2%
Crosslake Community Charter School	2021	24	63.2%
Crosslake Community Charter School	2022	36	72.0%
Crosslake Community 6-12 Online School	2019	14	60.9%
Crosslake Community 6-12 Online School	2020	16	55.2%
Crosslake Community 6-12 Online School	2021	24	63.2%
Crosslake Community 6-12 Online School	2022	36	72.0%