DENTON INDEPENDENT SCHOOL DISTRICT

ANNUAL REVIEW OF INVESTMENT PERFORMANCE

SCHOOL YEAR 2013-2014

October 28, 2014

PREPARED BY

DEBBIE MONSCHKE & JULIE SIMPSON

TABLE OF CONTENTS

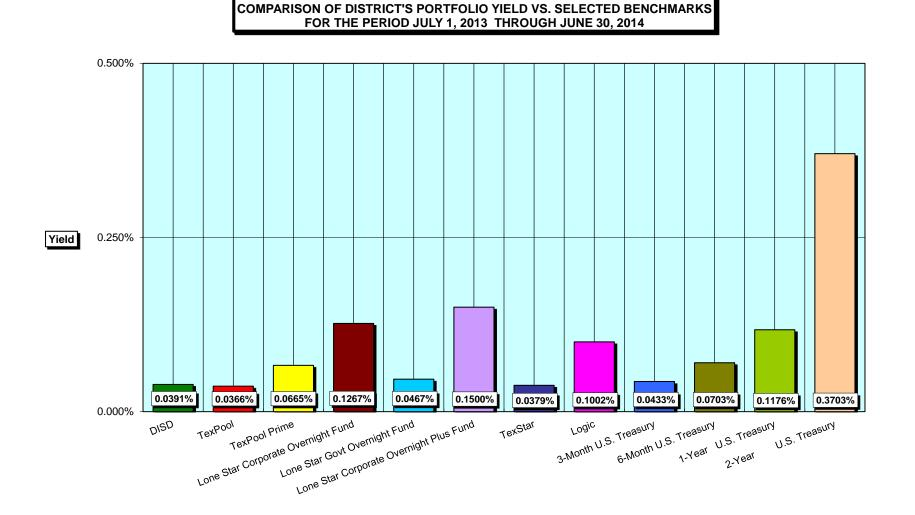
DETAIL OF INVESTMENT PORTFOLIO - BY INVESTMENT TYPE For the Period July 1, 2013 Through June 30, 2014	1
COMPARISON OF DISTRICT'S PORTFOLIO YIELD vs. SELECTED BENCHMARKS For the Period July 1, 2013 Through June 30, 2014	2
COMPARISON OF U.S. TREASURY RATES January 2002 - June 2014	3
COMPARISON OF INVESTMENT POOL RATES January 2002 - June 2014	4
COMPARISON OF TEXPOOL INVESTMENT RATES January 2002 - June 2014	5
COMPARISON OF LONE STAR INVESTMENT POOL RATES January 2002 - June 2014	6
COMPARISON OF DISD INVESTMENTS January 2002 - June 2014	7
SCHEDULE OF MONTHLY INTEREST RATES January 2002 - June 2014	8
SCHEDULE OF AVERAGE INTEREST RATES January 2002 - June 2014	9
INVESTMENT EARNINGS BY POOL TYPE For the Period July 1, 2013 Through June 30, 2014	10
INVESTMENT EARNINGS BY FUND For the Period July 1, 2013 Through June 30, 2014	11
DAILY INVESTMENT BALANCE BY TYPE - GENERAL FUND For the Period July 1, 2013 Through June 30, 2014	12
DAILY INVESTMENT BALANCE BY TYPE - DEBT SERVICES For the Period July 1, 2013 Through June 30, 2014	13

DENTON INDEPENDENT SCHOOL DISTRICT DETAIL OF INVESTMENT PORTFOLIO - BY INVESTMENT TYPE FOR THE PERIOD JULY 1, 2013 THROUGH JUNE 30, 2014

Investment Description	Average Daily Amount Invested	Actual Annual Earnings	DISD Yield (A)	Average Yield (B)
TexPool Lone Star Govt Overnight Fund TexSTAR	\$65,699,044 \$85,511,165 \$53,121,365	\$23,696 \$36,524 \$19,764	0.0361% 0.0427% 0.0372%	0.0366% 0.0467% 0.0379%
Totals	\$204,331,574	\$79,984	0.0391%	0.0404%

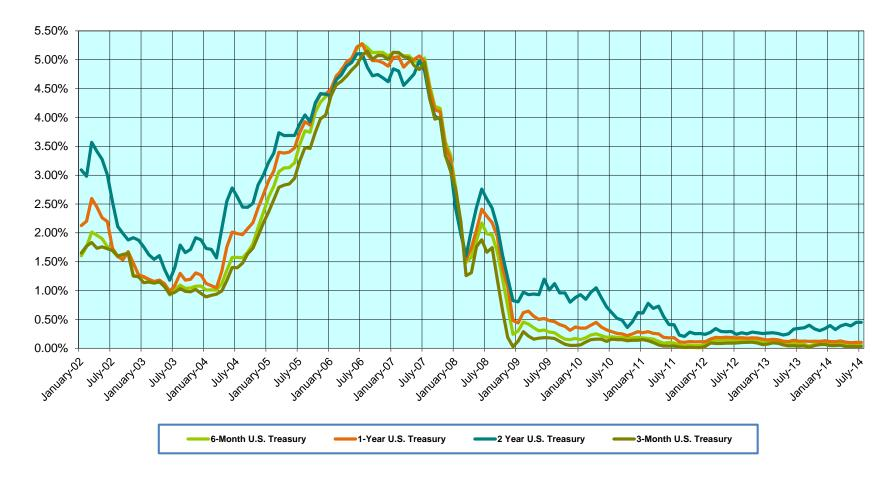
(A) - The DISD Yield is calculated based on the Actual Annual Earnings for the period of July 1, 2013 to June 30, 2014 divided by the Average Daily Amount Invested during the same period.

(B) - The Average Yield for each investment is based on an average of the published monthly average yield.

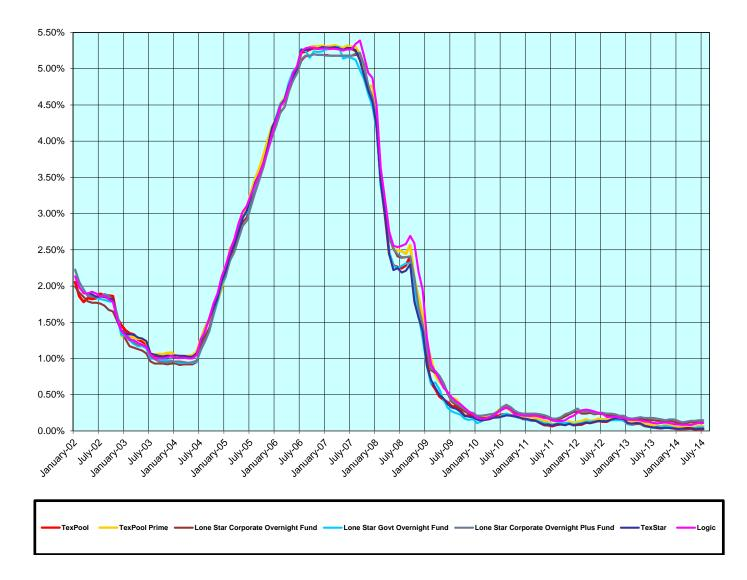


DENTON INDEPENDENT SCHOOL DISTRICT

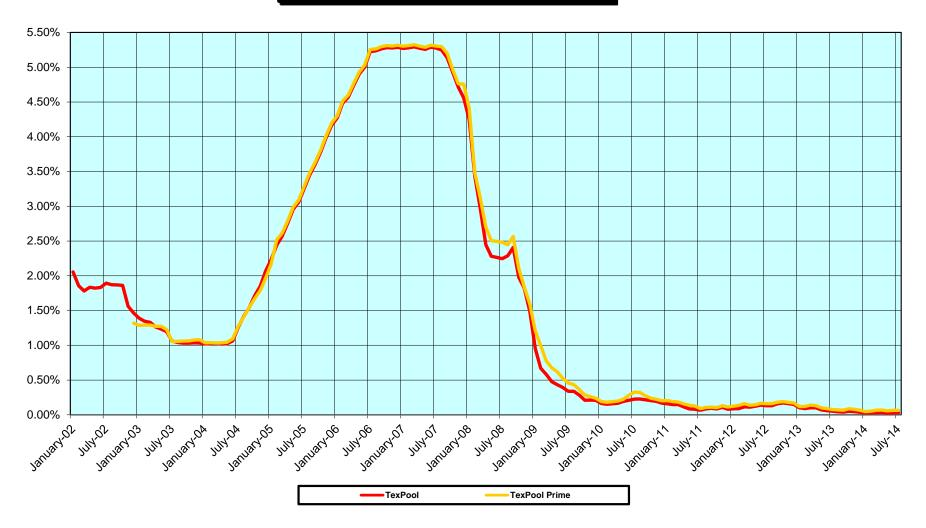
DENTON INDEPENDENT SCHOOL DISTRICT COMPARISON OF U. S. TREASURY RATES JANUARY 2002 - JUNE 2014



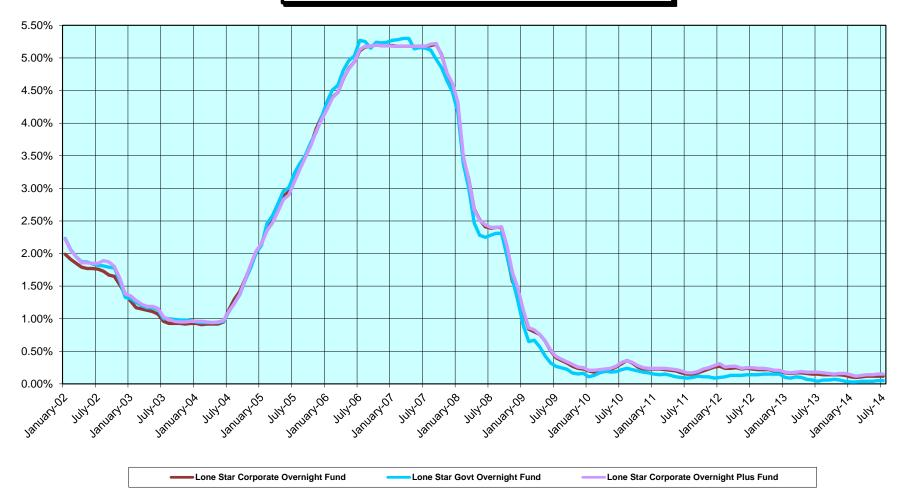




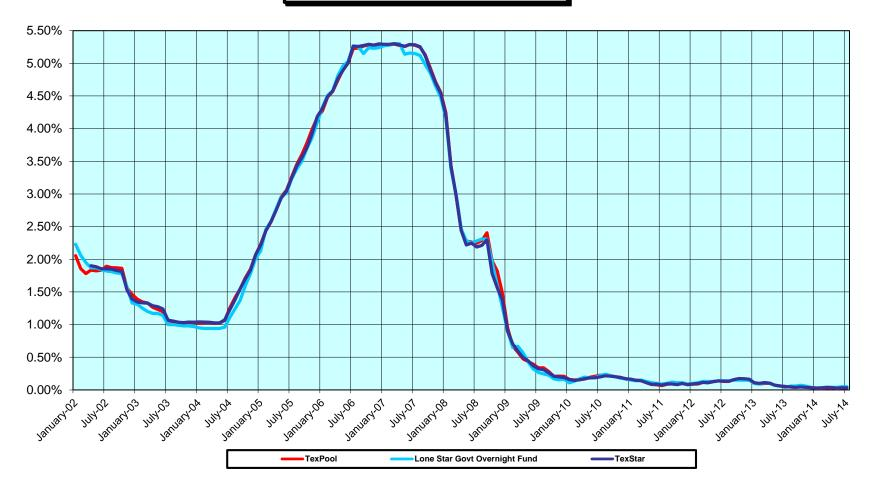
DENTON INDEPENDENT SCHOOL DISTRICT COMPARISON OF TEXPOOL INVESTMENT RATES JANUARY 2002 - JUNE 2014



DENTON INDEPENDENT SCHOOL DISTRICT COMPARISON OF LONE STAR INVESTMENT POOL RATES JANUARY 2002 - JUNE 2014



DENTON INDEPENDENT SCHOOL DISTRICT COMPARISON OF DISD INVESTMENTS JANUARY 2002 - JUNE 2014



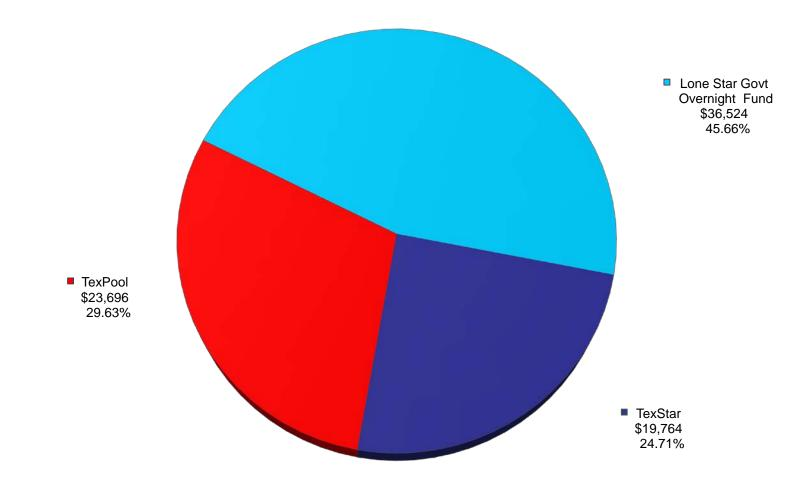
DENTON INDEPENDENT SCHOOL DISTRICT SCHEDULE OF MONTHLY INTEREST RATES JULY 2013 - JUNE 2014

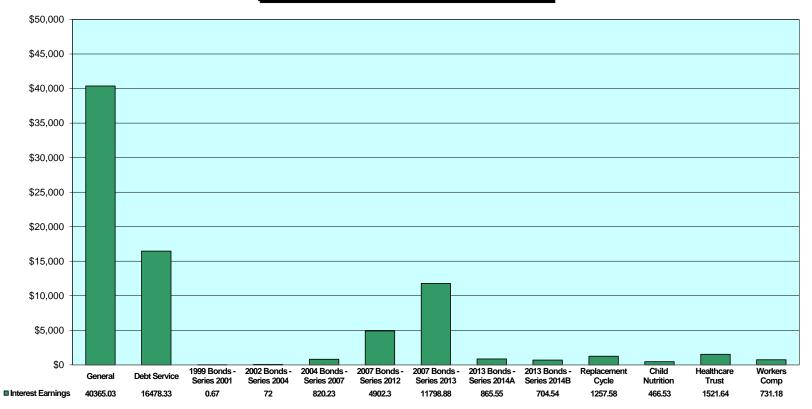
	DISD	TexPool	TexPool Prime	Lone Star Corporate Overnight Fund	Lone Star Govt Overnight Fund	Lone Star Corporate Overnight Plus Fund	TexStar	Logic	3-Month U.S. Treasury	6-Month U.S. Treasury	1-Year U.S. Treasury	2 Year U.S. Treasury
Jul-13	0.0391%	0.0531%	0.0765%	0.1500%	0.0400%	0.1800%	0.0487%	0.1107%	0.0358%	0.0735%	0.1226%	0.3439%
Aug-13	0.0391%	0.0437%	0.0705%	0.1400%	0.0600%	0.1700%	0.0474%	0.1053%	0.0429%	0.0707%	0.1258%	0.3545%
Sep-13	0.0391%	0.0394%	0.0658%	0.1400%	0.0600%	0.1600%	0.0390%	0.1125%	0.0167%	0.0410%	0.1197%	0.4013%
Oct-13	0.0391%	0.0498%	0.0863%	0.1400%	0.0700%	0.1500%	0.0434%	0.1183%	0.0484%	0.0737%	0.1216%	0.3352%
Nov-13	0.0391%	0.0446%	0.0771%	0.1400%	0.0600%	0.1600%	0.0405%	0.1085%	0.0660%	0.0973%	0.1210%	0.3063%
Dec-13	0.0391%	0.0372%	0.0657%	0.1300%	0.0400%	0.1600%	0.0357%	0.0965%	0.0669%	0.0948%	0.1323%	0.3426%
Jan-14	0.0391%	0.0273%	0.0464%	0.1100%	0.0300%	0.1400%	0.0303%	0.0884%	0.0468%	0.0710%	0.1168%	0.3932%
Feb-14	0.0391%	0.0283%	0.0532%	0.1000%	0.0300%	0.1200%	0.0318%	0.0842%	0.0486%	0.0789%	0.1154%	0.3254%
Mar-14	0.0391%	0.0299%	0.0671%	0.1100%	0.0400%	0.1300%	0.0400%	0.0874%	0.0523%	0.0784%	0.1281%	0.3858%
Apr-14	0.0391%	0.0336%	0.0674%	0.1200%	0.0400%	0.1400%	0.0379%	0.0829%	0.0313%	0.0523%	0.1070%	0.4170%
May-14	0.0391%	0.0244%	0.0576%	0.1200%	0.0400%	0.1400%	0.0273%	0.0989%	0.0323%	0.0516%	0.0971%	0.3887%
Jun-14	0.0391%	0.0284%	0.0644%	0.1200%	0.0500%	0.1500%	0.0322%	0.1087%	0.0323%	0.0597%	0.1040%	0.4497%

DENTON INDEPENDENT SCHOOL DISTRICT SCHEDULE OF AVERAGE INTEREST RATES JANUARY 2002 - JUNE 2014

	DISD	TexPool	TexPool Prime	Lone Star Corporate Overnight Fund	Lone Star Govt Overnight Fund	Lone Star Corporate Overnight Plus Fund	TexStar	Logic	3-Month U.S. Treasury	6-Month U.S. Treasury	1-Year U.S. Treasury	2-Year U.S. Treasury
Jun-02	N/A	1.8638%	N/A	1.8467%	1.9700%	1.9650%	1.8807%	1.9560%	1.7451%	1.8325%	2.3055%	3.2217%
Jun-03	1.0130%	1.5232%	1.2794%	1.3842%	1.4458%	1.4833%	1.5064%	1.4701%	1.3024%	1.3132%	1.3473%	1.7819%
Jun-04	1.0149%	1.0338%	1.0561%	0.9292%	0.9658%	0.9642%	1.0419%	1.0161%	1.0220%	1.1194%	1.3089%	1.8978%
Jun-05	2.2311%	2.1549%	2.1507%	2.0700%	2.0842%	2.0458%	2.1420%	2.2014%	2.1594%	2.3459%	2.6773%	3.0514%
Jun-06	4.1581%	4.1849%	4.2151%	4.1025%	4.1650%	4.0800%	4.1737%	4.1591%	4.0686%	4.3133%	4.4046%	4.4088%
Jun-07	5.2684%	5.2698%	5.2996%	5.1775%	5.2358%	5.1792%	5.2813%	5.2731%	5.0369%	5.1023%	5.0140%	4.7776%
Jun-08	3.5436%	3.9586%	4.0831%	4.0375%	3.8975%	4.0492%	3.9423%	4.1785%	2.9017%	3.0700%	3.0742%	3.0700%
Jun-09	1.3228%	1.3107%	1.4851%	1.4058%	1.2733%	1.4392%	1.2449%	1.6201%	0.5516%	0.8279%	1.0523%	1.3802%
Jun-10	0.1997%	0.2190%	0.2752%	0.2542%	0.1837%	0.2775%	0.2079%	0.2700%	0.1167%	0.2050%	0.3875%	0.9275%
Jun-11	0.1593%	0.1634%	0.2151%	0.2475%	0.1675%	0.2633%	0.1603%	0.2294%	0.1158%	0.1617%	0.2500%	0.5700%
Jun-12	0.1075%	0.0988%	0.1267%	0.2192%	0.1133%	0.2408%	0.0998%	0.2166%	0.0490%	0.0912%	0.1477%	0.2804%
Jun-13	0.1172%	0.1181%	0.1452%	0.1892%	0.1175%	0.2050%	0.1248%	0.1709%	0.0806%	0.1194%	0.1572%	0.2643%
Jun-14	0.0391%	0.0366%	0.0665%	0.1267%	0.0467%	0.1500%	0.0379%	0.1002%	0.0433%	0.0703%	0.1176%	0.3703%

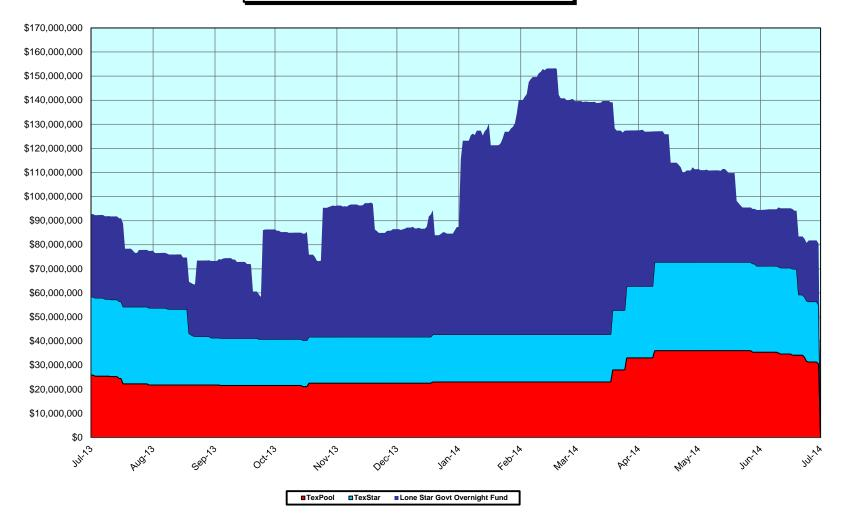
DENTON INDEPENDENT SCHOOL DISTRICT INVESTMENT EARNINGS BY POOL TYPE FOR THE PERIOD JULY 1, 2013 THROUGH JUNE 30, 2014





DENTON INDEPENDENT SCHOOL DISTRICT INVESTMENT EARNINGS BY FUND FOR THE PERIOD JULY 1, 2013 THROUGH JUNE 30, 2014

DENTON INDEPENDENT SCHOOL DISTRICT DAILY INVESTMENT BALANCE BY TYPE - GENERAL FUND FOR THE PERIOD JULY 1, 2013 THROUGH JUNE 30, 2014



12

