

# **EAST MOUNTAIN HIGH SCHOOL**

Grades 6-12 Fall 2024





### **Summary**

Topic Description	Results	Comparison	
School Climate  Perceptions of the overall social and learning climate of the school.		38%	New Mexico Public Education Department
	▼ 1 since last survey	47%	ALBUQUERQUE
School Safety  Perceptions of student physical and psychological safety at school.	<b>78</b> %	55%	New Mexico Public Education Department
	<b>▼ 3</b> since last survey	<b>52</b> %	ALBUQUERQUE

205 responses



#### **School Climate**

Your average Change

62%

205 responses since last survey

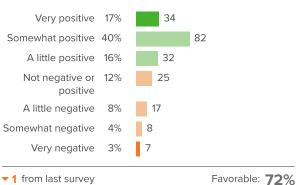
State average: 38% New Mexico Public Education

Department

District average: 47% ALBUQUERQUE

How did people respond?

## Q.1: How positive or negative is the mood at your school?



Extremely fair 18% 36

Very fair 43% 88

Q.2: How fair are the rules at this school?

Somewhat fair 27% 56

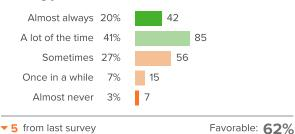
A little fair 6% 13

Not fair at all 5% 11

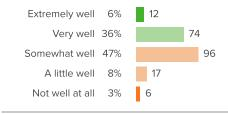
▼ 8 from last survey

Favorable: 61%

## Q.3: How often do your teachers seem excited to be teaching your classes?



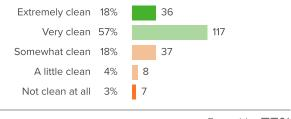
### Q.4: How well do students follow the rules of your school?



Favorable: 42%



## $\ensuremath{\mathsf{Q.5}}\xspace$ . How clean is the building where you go to school?



Favorable: 75%



#### **School Safety**

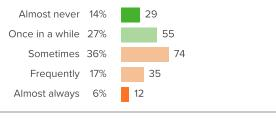


State average: 55% New Mexico Public Education Department

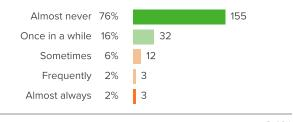
District average: 52% ALBUQUERQUE

How did people respond?

## Q.1: How often are people disrespectful to others at your school?



Q.2: How often do students get into physical fights at your school?



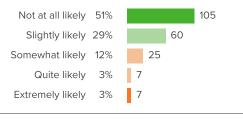
▼ 10 from last survey

Favorable: 41%

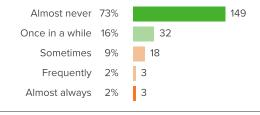
▼ 7 from last survey

Favorable: 91%

## Q.3: How likely is it that someone from your school will bully you online?



Q.4: How often do you worry about violence at your school?

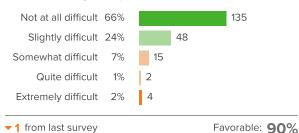


▲ 5 from last survey Favorable: 81%

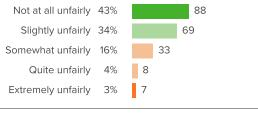
▼ 4 from last survey

Favorable: 88%

### Q.5: If a student is bullied in school, how difficult is it for him/her to get help from an adult?



Q.6: At your school, how unfairly do the adults treat the students?



**▼3** from last survey

Favorable: **77**%