

FINANCE & SUPPORT SERVICES MONTHLY BOARD REPORT

March, 2024

Impact Aid Program

IMPACT AID FY23 PAYMENTS OVERVIEW

The Federal government is exempt from paying taxes on its property. Local tax revenue comprises a significant part of a school district budget, so Congress created the Impact Aid Program to reimburse school districts for lost local revenue caused by the Federal presence – Title VII of the Every Student Succeeds Act (ESSA).

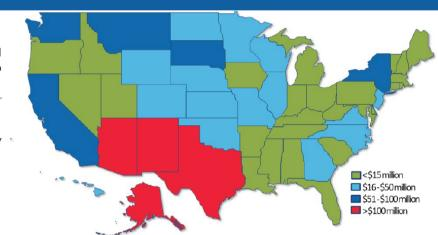
1,130

Total number of Federally Impacted School Districts, located in every state, DC, Puerto Rico, Guam and the Virgin Islands.

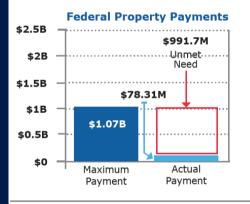
991 Basic Support School Districts **199** Federal Property School Districts

60

Both Federal Property & Basic Support School Districts



SECTION 7002 - FEDERAL PROPERTY

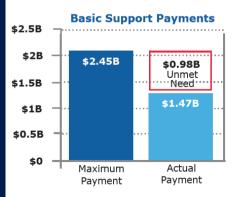


4.7M

Total Number of Federal Acres in Section 7002 School Districts 60 School Districts Have

Nontaxable Federal Land (such as national parks, VA hospitals, military academies, national laboratories, etc.)

SECTION 7003 - BASIC SUPPORT



817,926 Federal Students 35,756 Federal Children with Disabilities 8,756,612 Total Student Enrollment

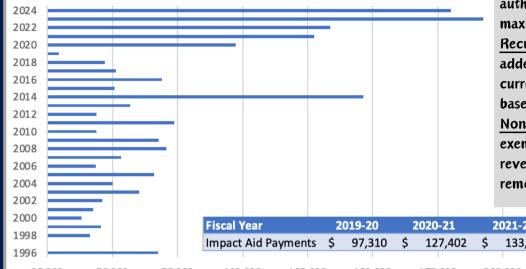
\mathbf{O}						
Students by	Туре					
Military	312,334					
Indian Land	113,229					
Low Rent Housing	164,966					
Civilian	227,397					

Note: This information comes from the U.S. Department of Education and is based on FY 2023 data.



Impact Aid Program (cont.)

Impact Aid Payments Fiscal Year Ending 1996 - 2024



REVENUE LIMIT EXEMPTIONS

State law allows additional revenue authority beyond the allowable revenue maximum if certain conditions exist. Recurring The amount of the exemption is added to the district's revenue limit in the current year and remains in the district's base revenue in subsequent school years. Non-Recurring The amount of the exemption is added to the district's revenue limit in the current year and removed in subsequent years.

00		_		Fiscal	Year	2	2019-20	2020-21	2	021-22	2	2022-23	2	023-24
98 96				Impac	t Aid Payme	nts \$	97,310	\$ 127,402	\$	133,790	\$	192,552	\$	180,064
96 25,0	000	50,000	75,0	00 100),000 12	5,000	150,000	175,000	200	,000				

	2023-2024 Revenue Limit Worksh		
	2023-24 Base Revenue (Funds 10, 38, 41)	(from left)	10,552,463
	Base Sept Membership Avg (2020+.4ss, 2021+.4ss, 2022+.4ss)/3	(from left)	989
	2023-24 Base Revenue Per Member (Ln 1 / Ln2)	(with cents)	10,669.83
4.	2023-24 Per Member Change (A+B)		330.17
	2023-24 Low Revenue Ceiling per s.121.905(1):	11,000.00	
A.	Allowed Per-Member Change for 23-24	325.00	
В.	Low Rev Incr ((Low Rev Ceiling-(3+4A))-4C) NOT<0	5.17	
С.	Value of the CCDEB (23-24 DPI Computed-CCDEB Dists only)	0.00	
	2023-24 Maximum Revenue / Member (Ln 3 + Ln 4)		11,000.00
6.	Current Membership Avg (2021+.4ss, 2022+.4ss, 2023+.4ss)/3	(from left)	984
7.	2023-24 Rev Limit, No Exemptions (Ln7A + Ln 7B)	(rounded)	10,824,000
A.	Max Rev/Memb x Cur Memb Avg (Ln 5 x Ln 6)	10,824,000	
	Hold Harmless Non-Recurring Exemption	0	
8.	Total 2023-24 Recurring Exemptions (A+B+C+D+E)	(rounded)	12,488
Α.	Prior Year Carryover	0	
В.	Transfer of Service	0	
C.	Transfer of Territory/Other Reorg (if negative, include sign)	0	
	Federal Impact Aid Loss (2021-22 to 2022-23)	12,488	
E.	Recurring Referenda to Exceed (If 2023-24 is first year)	r ()	
	2023-24 Limit with Recurring Exemptions (Ln 7 + Ln 8)		10,836,488
	Total 2023-24 Non-Recurring Exemptions (A+B+C+D+E+F+G+H+I)		159,975
	Non-Recurring Referenda to Exceed 2023-24 Limit	0	
	Declining Enrollment Exemption for 2023-24 (from left)	55,000	
	Energy Efficiency Net Exemption for 2023-24 (see pg 4 for details)	0	
	Adjustment for Refunded or Rescinded Taxes, 2023-24	0	
	Prior Year Open Enrollment (uncounted pupil[s])	23,337	
	Reduction for Ineliaible Fund 80 Expenditures (enter as negative)	0	
	Other Adjustments (Fund 39 Bal Transfer)	0	
	WPCP and RPCP Private School Voucher Aid Deduction	81,638	
١.	SNSP Private School Voucher Aid Deduction	0	
	2023-24 Revenue Limit With All Exemptions (Ln 9 + Ln 10)		10,996,463
12.	Total Aid to be Used in Computation (12A + 12B + 12C + 12D)		1,384,703
	2023-24 OCT 15 CERT OF GENERAL AID	1,374,825	
В.	State Aid to High Poverty Districts (\$0 per 2023 Act 19)	0	
C.	State Aid for Exempt Computers (Source 691)	1,662	
	State Aid for Exempt Personal Property (Source 691)	8,216	
	DISTRICTS MUST USE THE OCT 15 AID CERT WHEN SETTING THE	DISTRICT LEVY.	
13.	Allowable Limited Revenue: (Line 11 - Line 12)		9,611,760
	(10, 38, 41 Levies)		
14.	Total Limited Revenue To Be Used (A+B+C)	Not >line 13	9,599,272
	Entries Dequired Polecy: Enter empto peoded by purpose and fund		