

HB 3 Board Goals: Looking **Back and Planning Forward**





Presentation to the Board of Trustees June 10, 2024

Purpose

- •What are HB 3 Board Goals
- Data, Events, and Processes from the First Five Years
- •TEA Interim- and Long-Term Targets
- Next Steps



What are HB 3 Board Goals

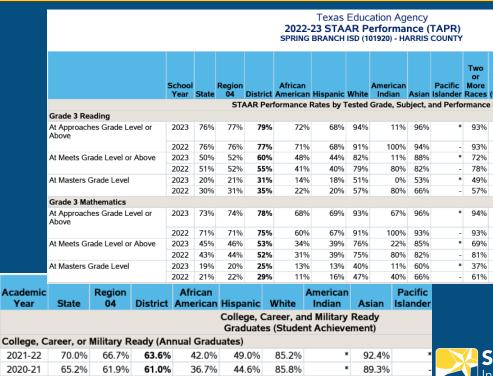
Measurable annual goals for student performance in:

- Early Literacy
- Early Numeracy
- College, Career, Military Readiness (CCMR)
- Based on Grade 3 STAAR ELAR and math performance at the Meets Grade Level or Above, and CCMR rates



What are HB 3 Board Goals

Data Source:
Annual
Texas
Academic
Performance
Report (TAPR)

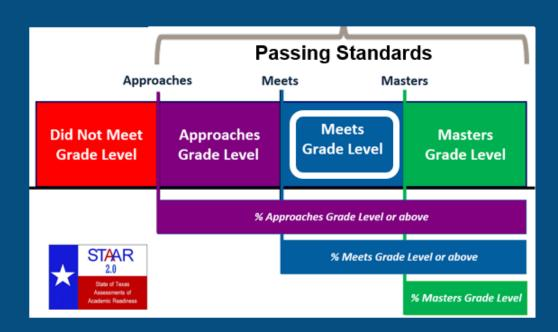




HB 3 Targeted Areas

Alignment of Indicators

- Early Literacy
- Early Numeracy
- Performance at the higher passing standard, Meets
 Grade Level





HB 3 Targeted Areas

Alignment of Indicators

- Early Literacy
- Early Numeracy
- College, Career,Military Readiness(CCMR)



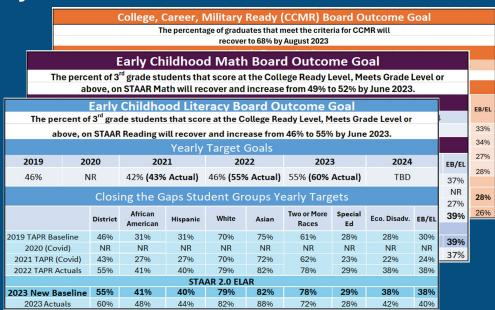




Looking Back: Data, Events, and Processes from the First Five Years

Data - Tables from the first 5-years

Targets and Actuals



Looking Back: Data, Events, and Processes from the First Five Years

Data - Tables from the first 5-years

Targets and Actuals

Processes from the First Five Years

- Annual review of results with upward target adjustments
- Impact of pandemic on goals
- Impact of transition from STAAR to STAAR 2.0





Early Childhood Literacy Board Outcome Goal

The percent of 3rd grade students that score at the College Ready Level Meets Grade Level above, on STAAR Reading will recover and increase from 46% to 55% by June 2023.

Yearly Target Goals

2019	2020	2021	2022	2023	2024
46%	NR	42% (43% Actual)	46% (55% Actual)	55% (60% Actual)	TBD

Cloring the Gaps Student Groups Yearly Targets

Baseline set using		ording the cups student croups really rangets									
2019 re	9	District	African American	Hispanic	White	Asian	Two or More Races	Special Ed	Eco. Disadv.	EB/EL	
	T400 0 "	100/		040/	700/	750/			0004	0004	
2019	TAPR Baseline	46%	31%	31%	70%	75%	61%	28%	28%	30%	
2	2020 (Covid)	NR	NR	NR	NR	NR	NR	NR	NR	NR	
202	1 TAPR (Covid)	43%	27%	27%	70%	72%	62%	23%	22%	24%	
202	2 TAPR Actuals	55%	41%	40%	790%	82%	78%	29%	38%	38%	
				STA	AR 2.0 EL/	AR					
2023	New Baselin	e 55%	41%	40%	79%	82%	78%	29%	38%	38%	
2	2023 Actuals	60%	48%	44%	82%	88%	72%	28%	42%	40%	

STAAR Redesigned for 2023



Planning Forward: TEA Interim- and Long-Term Targets

- TEA developed federally required targets under the Every Student Succeeds Act (ESSA) by levels (Elem, MS, HS/K12) and student groups
- Targets align with Domain 3 student groups and indicators
- Interim targets in place for 5 years over a 15-year period toward long-term goals in
 2037-2038

Appendix A: ESSA Long-Term and Interim Goals 2017-18 through 2036-37

2022-23 through 2036-37

	Elementary Schools									
	Targets	All Students	African American	Hispanic	White	American Indian	Asian	Pacific Islander	Two or More Races	
	Baseline: 2016-17 Rates	46%	34%	39%	59%	44%	73%	46%	55%	
	2022-23 through 2026-27	46%	34%	39%	59%	44%	73%	46%	55%	
Aca. Ach. Status: RLA	2027-28 through 2031-32	55%	45%	49%	66%	53%	78%	55%	63%	
	2032-33 through 2036-37	64%	56%	59%	73%	62%	83%	64%	71%	
	2037-38	73%	67%	70%	80%	72%	87%	73%	78%	
	Baseline: 2016-17 Rates	49%	33%	44%	60%	47%	82%	Pacific More Islander Races 46% 55% 46% 55% 55% 63% 64% 71%		
	2022-23 through 2026-27	49%	33%	44%	60%	47%	82%	51%	55%	
Aca. Ach. Status: Math	2027-28 through 2031-32	58%	44%	53%	67%	56%	85%	59%	cific More Reces 68% 55% 55% 55% 55% 63% 71% 35% 78% 19% 55% 55% 55% 55% 63% 77% 77% 77%	
	2032-33 through 2036-37	67%	55%	62%	74%	65%	88%	67%	71%	
	2037-38	75%	67%	72%	80%	74%	91%	76%	78%	



- Baseline 2023 aligned with change to STAAR 2.0
- TEA Interimand Longand Longand Term Targets can inform future target setting discussion

Early Childhood Literacy Board Outcome Goal

The percent of 3rd grade students that score at the Meets Grade Level or above on STAAR Reading will increase from 60% to XX% by June 2029.

			Yearly Tai	rget Goals		
2023	2024	2025	2026	2027	2028	2029
60%						

Closing t	he Gap	s Studen	t Group	s Yearl	/ Targets

	District	African American	Hispanic	White	Asian	Two or More Races	Spec Ed	Eco. Disadv.	EB/EL
2023 District Baseline	60%	48%	44%	82%	88%	72 %	28%	42%	40%
2023-27 State Targets	46%	34%	39%	59%	73%	55%	26%	35%	37%
2028-32 State Targets	55%	45%	49%	66%	78%	63%	38%	46%	48%
2033-37 State Targets	64%	56%	59%	73%	83%	71%	50%	57%	59%
2038 State Targets	73%	67%	70%	80%	87%	78%	63%	68%	69%
2024 Actuals									
2025 Targets									
2026 Targets									
2027 Targets									
2028 Targets									
2029 Targets									



How do 2023 Results compare with TEA Interim Targets?

- For Early Literacy in 2023, the District and every student group exceeded 2027
 Interim Targets
- District and half of the student groups exceeded 2032 Targets or beyond

Early Childhood Literacy Board Outcome Goal

The percent of 3rd grade students that score at the Meets Grade Level or above on STAAR Reading will increase from 60% to XX% by June 2029.

I.		Yearly Target Goals									
l	2023	2024	2025	20	26	2027		2028		2029	
J (60%										
		(Closing	the Gap	s Stude	nt Group	s Yea	rly Targe	ts		
			District	African American	Hispanic	White	Asian	Two or More Races	Spec Ed	Eco. Disadv.	EB/EL
	2023 Distri	ct Baseline	60%	48%	44%	82 %	88%	72 %	28%	42 %	40 %
	2023-27 Sta	ate Targets	46%	34%	39%	59%	73%	55%	26%	35%	37%
	2028-32 Sta	ate Targets	55%	45%	49%	66%	78%	63%	38%	46%	48%
	2033-37 Sta	ate Targets	64%	56%	59%	73%	83%	71%	50%	57%	59%
	2038 Stat	e Targets	73%	67%	70%	80%	87%	78%	63%	68%	69%
	2024 A	ctuals									
	2025 T	argets									
	2026 T	argets									
	2027 T	argets									
	2028 T	argets									
	2029 T	argets									



Early Childhood Math Board Outcome Goal The percent of 3rd grade students that score at the Meets Grade Level or above on STAAR Math will increase from 53% to XX% by June 2029. Yearly Target Goals 2026 2027 2028 2029 2023 2024 2025 53% Closing the Gaps Student Groups Yearly Targets Two or More Spec Eco. Disadv. EB/EL White District Hispanic 2023 District Baseline 53% 34% 39% 76% 85% 69% 30% 37% 2023-27 State Targets 44% 82% 40% 49% 33% 60% 55% 29% 45% 2028-32 State Targets 58% 44% 53% 67% 85% 63% 41% 50% 54% 2033-37 State Targets 67% 55% 62% 74% 88% 71% 53% 60% 63% 75% 2038 State Targets 67% 72% 80% 91% 78% 65% 70% 73% 2024 Actuals College, Career, Military Ready (CCMR) Board Outcome Goal 2025 Targets The percentage of graduates that meet the criteria for CCMR will 2026 Targets increase from 64% to XX% by August 2028, Class of 2028 2027 Targets Yearly Target Goals 2028 Targets 2023 2024 2025 2026 2027 2028 2029 2029 Targets 64% Closing the Gaps Student Groups Yearly Targets Graduating African Eco. Disadv. EB/EL Data Reported District Currently Class of American 42% 85% 60% 46% 26% 2023 District Baseline 2022 64% 64% 2023-2027 State Targets 63% 47% 60% 63% 51% 73% 74% 61% 2028-2032 State Targets 57% 2033-2037 State Targets 83% 67% 83% 84% 71% 93% 77% 2038 State Targets 81%

12th Gr

11th Gr

10th Gr 9th Gr

8th Gr

2023

2024

2025

2026

2027

2028

2024 Actuals

2025 Targets

2026 Targets

2027 Targets

2028 Targets

2029 Targets

In similar tables for Grade 3 math and CCMR targets, district performance in 2023 exceeded 2032 TEA Interim targets in more than half of student groups



Next Steps

- November 2023-2024 TAPR Published
- New HB 3 slides updated with 2024 data
- December Target setting for 2025 2029



Discussion





