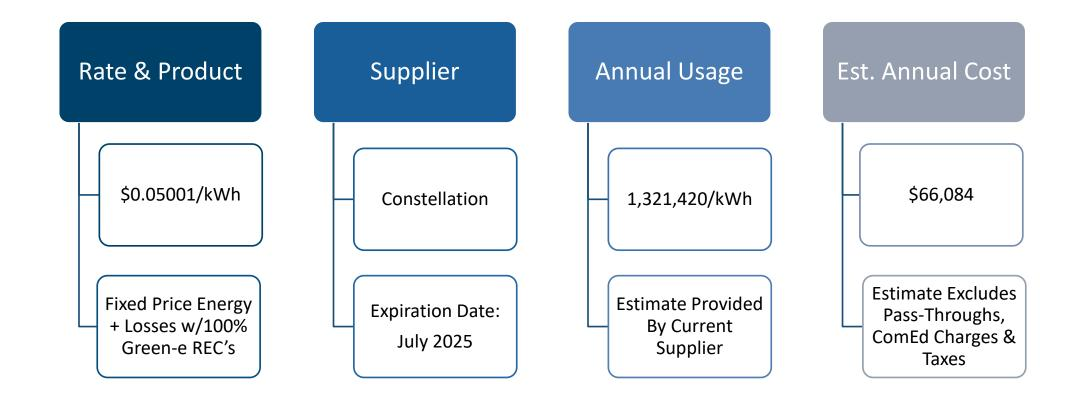


Electricity Supply Review



Current Electric Contract



Energy Market Update

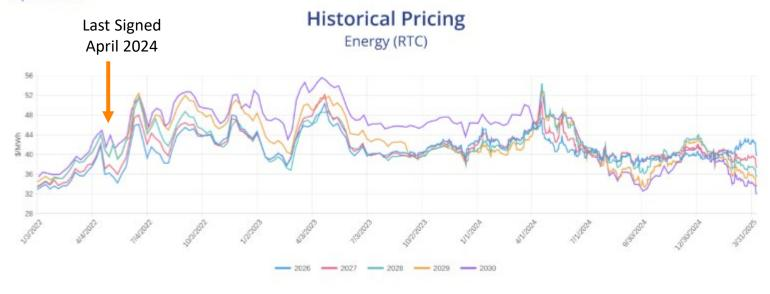
The electricity market is still seeing retiring coal plants, increasing demand from automation, and data centers

 Long-term rates currently more favorable than short-term.

ComEd (PJM ComEd)

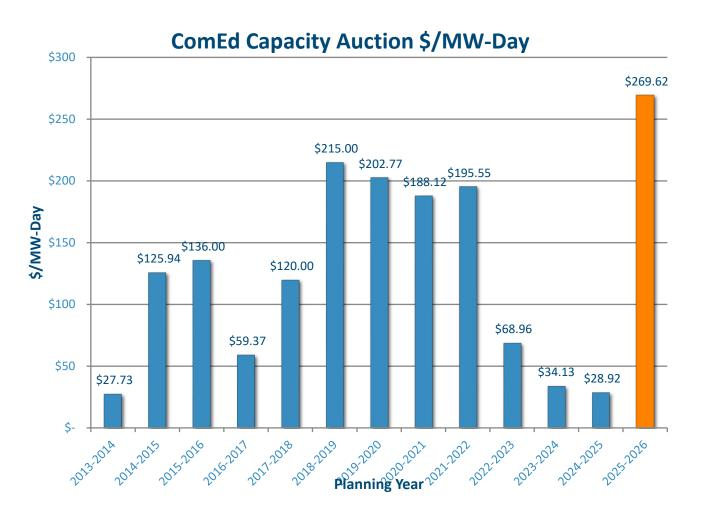
Apr 8, 2025





Start Mo	Term (months)	Price* (\$/MWh)	Daily Change	Weekly Change	Monthly Change	
Jan 26	12 (Cal 2026)	\$39.68	(\$0.95)	(\$3.23)	(\$1.33)	
Jan 27	12 (Cal 2027)	\$37.31	(\$0.54)	(\$2.39)	(\$1.87)	
Jan 28	12 (Cal 2028)	\$35.43	(\$0.37)	(\$2.11)	(\$2.76)	
Jan 29	12 (Cal 2029)	\$33.43	(\$0.43)	(\$2.39)	(\$3.26)	
Jan 30	12 (Cal 2030)	\$31.89	(\$0.45)	(\$2.29)	(\$2.99)	

Capacity costs increasing for all ComEd users on June 1st



- What is capacity? Payments to generators to keep enough reserve electricity to meet spikes in demand.
- Where is capacity listed on the bill?
 Within the supply price—it accounts for ~20% of your rate.
- Capacity costs are increasing 800%. How will this affect my total cost? Expected impact is 2.35 cents/kWh, roughly a 35% increase, beginning June 1, 2025. 20-25% budgetary impact expected

Electric Supply Results: Fixed Energy+losses with 100% Green-E REC's

- Three valid responses
 received by RFP deadline it's
 a volatile market day and
 Direct and Constellation have
 both halted pricing for today.
- Low-bid is Direct for the 1-yr and Freepoint for all other terms.
- The market is backwardated, with the lowest available terms being the longest ones.

PRICING PROPOSAL





START DATE 07/01/25



USAGE 1,321,420 kWh



COMMODITY Electricity



UTILITYCommonwealth Edison

(ComEd)

PREPARED FOR		YOUR ENERGY REPRESENTATIVE		
Customer Name	River Forest Public School District	Name	Seth Crackel	
Contact	Anthony Cossi	Phone		
Phone	(708) 771-8282	Email	scrackel@naniaenergy.com	
Address	7776 West Lake St			
City, State, Zip	River Forest, IL 60305			

ACCOUNT INFORMATION		PRICING SUMMARY		
Meter Count	3	Quote Date	04/09/25	
Annual kWh	1,321,420	Quote Expiration	04/09/25 11:59 PM CST	
Peak kWh	130,784	Current Price		

Supplier	Product type and name	Pass Through	12	24	36	48
Freepoint Energy Solutions	Fixed	Capacity, Zonal Basis, Commodity, Ancillaries, RPS, RMR, Transmission	0.049150	0.047580	0.046820	0.046050
Constellation	Fixed	Capacity, Zonal Basis, Commodity, Ancillaries, RPS, RMR, Transmission	0.049920	0.048660	0.047630	0.046930
Direct Energy	Fixed	Capacity, Zonal Basis, Commodity, Ancillaries, RPS, RMR, Transmission	0.047700	0.048500	0.049200	0.049800
Dynegy	Fixed	Capacity, Zonal Basis, Commodity, Ancillaries, RPS, RMR, Transmission	0.051170	0.050300	0.049760	0.049310
		End Date	06/30/26	06/30/27	06/30/28	06/30/29
		kWh	1,321,420	2,642,840	3,964,260	5,285,680