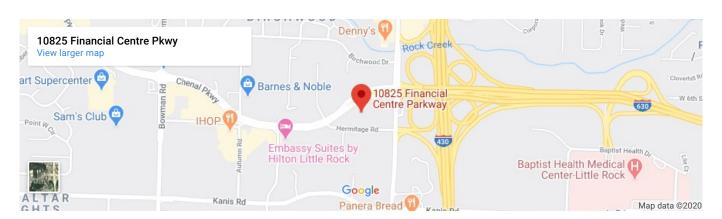




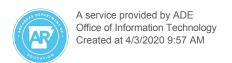
Information

| Grades Served | K - 12 |
|------------------------|---------------------------------------|
| Enrollment | 2,218 |
| County | Pulaski |
| Congressional District | Arkansas's 2nd Congressional District |
| Со-ор | Pulaski County Schools - 9999000 |
| Representatives | No data |
| Senators | No data |
| School Board Count | 5 |
| Zoned Status | × NO |



10825 Financial Centre Pkwy Su Little Rock, AR 72211

Links



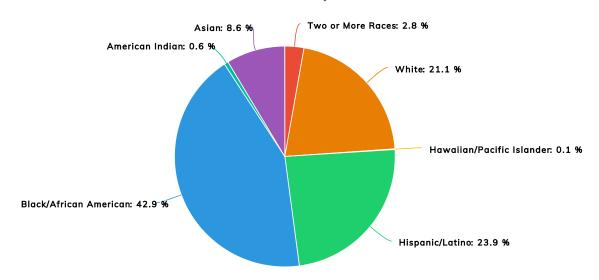


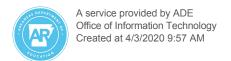
Statistics

| College Going Rate | N/A |
|--------------------------|------------|
| Per Pupil Expenditures | \$8,782.28 |
| Graduation Rate | 87 % |
| Student to Teacher Ratio | 13:1 |
| Average Class Size | 17 |

| English Learners | 16 % |
|--|------|
| Low Income | 59 % |
| Average Years Teaching Experience | 4.48 |
| Students Eligible to Receive Special Education | 10 % |

Race/Ethnicity







Schools

| Name | LEA | Grades Served | Enrollment | Letter Grade |
|--|---------|---------------|------------|--------------|
| Lisa Academy | 6041702 | 7 - 8 | 327 | В |
| Lisa Academy Chenal | 6041707 | K - 6 | 607 | C |
| <u>Lisa Academy High</u> | 6041703 | 9 - 12 | 440 | C |
| Lisa Academy North Elementary Charter School | 6041701 | K - 5 | 423 | B |
| Lisa Academy North High Charter School | 6041706 | 9 - 12 | 184 | A |
| Lisa Academy North Middle Charter School | 6041705 | 6 - 8 | 237 | A |