## ANGEL'S ATTIC


# Senior Projects


#### **INTRODUCTION**

#### Hunter Michaelson



#### Kiatia Mack







### Helping our Homeless Youth and Families for Clothing, Shoes & Toiletries (Baby to Adult)

**Located at Special Programs Office** 

Open School Days Wednesday 1pm-3pm Friday 1pm-3pm

This is a community effort to keep our local resources, local, and to help our local homeless youth and families.













#### HUNTER AND KIATIA'S SENIOR PROJECT

- Co- partners Managing and Organizing Angels Attic
- Focusing on Organizing

#### WHY WE STARTED THIS PROJECT

- We were both have been teacher aides for Mrs. Hofenbredl at the Special Programs Office
- Last year Mrs. Hofenbredl created Angel's Attic as a resource for our homeless students
- The community supported it so much that last year the volunteers and the previous district homeless liaison became overwhelmed
- This year my mom, Leigh Anne Michaelson became the homeless liaison and wanted to organized this valuable resources.
- Both Kiatia and I saw how much this program helps so many people, that we wanted to help Mrs. Hofenbredl and my mom.
- We helped them organize it to make it easier to help people.

#### STEP ONE: TURN OLD SORTING ROOM INTO CONFERENCE ROOM






#### NEW SORTING ROOM



## STEP TWO: TODDLER AND INFANT ROOM



#### ORGANIZED AND LABELED LIKE RETAIL





#### STEP THREE: ORGANIZE THE KID AND ADULT ROOM








Boys Jeans and T-shirts


#### ORGANIZED THE LINGERIE AND SOCKS





#### SIZE AND COLORIZE LADIES CLOTHING





#### NOW ANGEL'S ATTIC IS MORE ORGANIZED





# OUR PROJECT INSPIRED ANOTHER SENIOR PROJECT

### INTRODUCTIONS

Alexis Whittington

Cassady Vanzant






### OUR PROJECT

Take current donated clothing and upscale them to more modern and fun clothing

#### STEP ONE: CREATE A SEW CLUB






### STEP TWO: GET OLD SHS HOME ECONOMIC SEWING MACHINES










#### STEP THREE: LEARNING ABOUT THE SEWING MACHINES



#### STEP FOUR

- Make a plan
- We talked with Mrs. Michaelson and Mrs. Hofenbredl about our plan
- We moved the sewing machines to the Special Programs Office
  - Mrs. Michaelson bought us sewing supplies as a donation to our project
  - Mrs. Hofenbredl donated lots thread and sewing notions
    - We are using fabric donated to us

## STEP FIVE PICK ITEMS TO UP SCALE












#### STEP SIX: LETS GET SEWING



#### LILY UPSCALING HER JEAN JACKET







# THANKYOU

We hope our senior projects inspires other to help our youth in need!