Homedale Elementary School Memo

To: Homedale Board of Trustees, Superintendent Rob Sauer

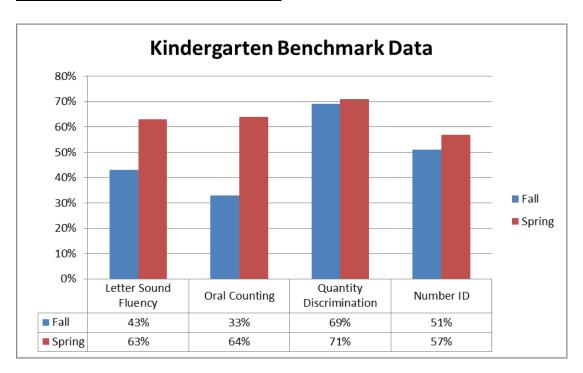
From: Terri Vasquez, Principal

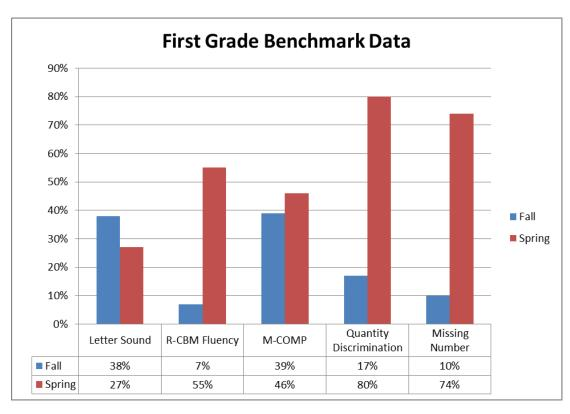
Date: June 13, 2016

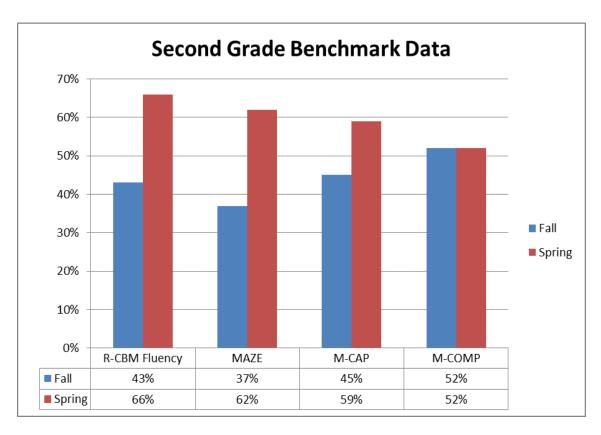
Re: Report to Board of Trustees

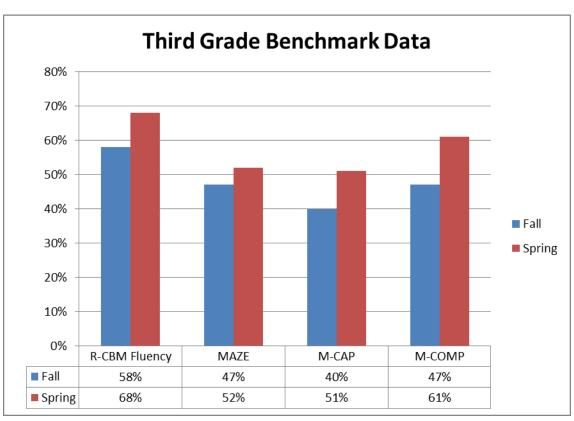


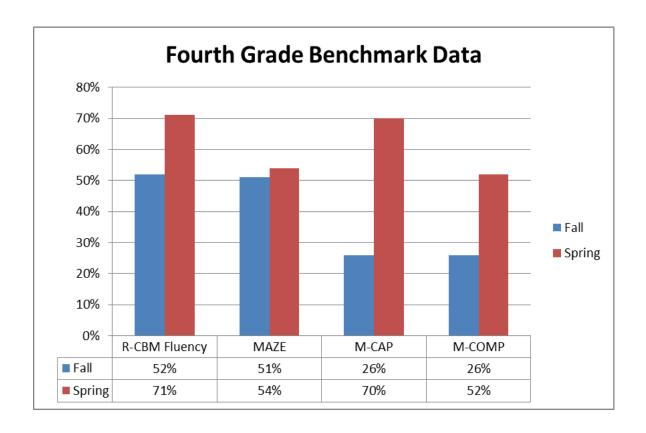
INSTRUCTIONAL BENCHMARK DATA:











ISAT DATA 2016:

THIRD GRADE		
ENGLISH/LANGUAGE ARTS	2016 ISAT	
Advanced	12 students = 16%	
Proficient	16 students = 21%	1 ELL
Basic	19 students = 26%	1 SPED
Below Basic	28 students = 37%	5 SPED, 8 ELL
	Prof/Adv = 37%	
	READING	WRITING
Above Standard	9 students - 12%	15 students = 20%
At/Near Standard	37 students = 49%	30 students = 40%
Below Standard	29 students = 39%	30 students = 40%
Below Standard	29 students = 39% LISTENING	30 students = 40% RESEARCH/INQUIRY
Below Standard Above Standard	,	
	LISTENING	RESEARCH/INQUIRY

THIRD GRADE

MATH 2016 ISAT

Advanced
Proficient
Basic
Below Basic

2010 13A1	
8 students = 10%	
22 students = 29%	1 ELL
22 students = 29%	2 SPED, 4 ELL
24 students = 32%	4 SPED, 7 ELL
Prof/Adv = 39%	

COMMUNICATING REASONING

PROB. SOLVE/MODEL, DATA ANALYSIS

Above Standard
At/Near Standard
Below Standard

ď	14 students = 18%	19 students = 25%
d	43 students = 57%	24 students = 32%
d	19 students = 25%	33 students = 43%

CONCEPTS & PROCEDURES

Above Standard	18 students = 24%
At/Near Standard	25 students - 33%
Below Standard	33 students = 43%

FOURTH GRADE

ENGLISH/LANG ARTS

2015 ISAT (as 3rd

Advanced	2016 ISA I		graders)	
Proficient	20 students = 24%		16 students = 17%	
Basic	11 students = 13%		20 students = 21%	6 ELL
Below Basic	32 students = 38%	1 ELL	34 students = 36%	10 ELL
				6 SPED, 7
	21 students = 25%	9 SPED, 3 ELL	24 students = 26%	ELL
	Prof/Adv = 37%		Prof/Adv = 38%	

	READING	WRITING
Above Standard	17 students = 20%	17 students = 20%
At/Near Standard	36 students = 43%	46 students = 55%
Below Standard	31 students = 37%	21 students = 25%

	LISTENING	RESEARCH/INQUIRY
Above Standard	11 students = 13%	14 students = 17%
At/Near Standard	66 students = 79%	49 students = 58%
Below Standard	7 students = 8 %	21 students = 25%

FOURTH GRADE

			2015 ISAT (as 3 rd	
MATH	2016 ISAT		graders)	
Advanced	7 students = 8%		10 students = 11%	
Proficient	18 students = 21%		30 students = 32%	7 ELL
				1 SPED, 10
Basic	37 students = 43%	1 SPED	24 students = 25%	ELL
				5 SPED, 6
Below Basic	24 students = 28%	8 SPED, 3 ELL	30 students = 32%	ELL
	Prof/Adv = 29%		Prof/Adv = 43%	

	COMMUNICATING	PROB. SOLVE/MODEL,
	REASONING	DATA ANALYSIS
Above Standard	13 students = 15%	12 students = 14%
At/Near Standard	51 students = 59%	46 students = 53%
Below Standard	22 students = 26%	28 students = 33%

CONCEPTS & PROCEDURES

Above Standard	11 students = 13%
At/Near Standard	38 students = 44%
Below Standard	37 students = 43%

BIKES FOR BOOKS: Silver City Masonic Lodge #13 donated eight (8) bikes to be given away to students who read books between February 15th and May 19th. Each student had to read 10 books to be able to earn a ticket for the drawing. They could read as many books as they wanted to earn tickets. The 1st grade students read 2,210 books. The 2nd grade students read 1,290 books, up from 650 books last year. The 3rd grade students read 620 books, up from last year's 470 books, and 4th grade read 1,940 books, up from last year's 1,820 books. This year the students read 6,060 books compared to last year's total of 5,360 books. The students read 700 more books!! The winners were Elena Ozuna & Logan Barret (1st grade), Kate Johnstone & Nathan Marston (2nd grade), Neidy Ramirez-Gaytan & Todd Thatcher (3rd grade), Jocelynn Rosborough & Andrew Sanchez-Dominguez (4th grade).




Elementary Happenings:

AM and PM Kindergarten Graduations











Third Grade Music Program:



Fourth Grade Music Program:



Painting the US Map on the Playground (4th graders and PTO)





