

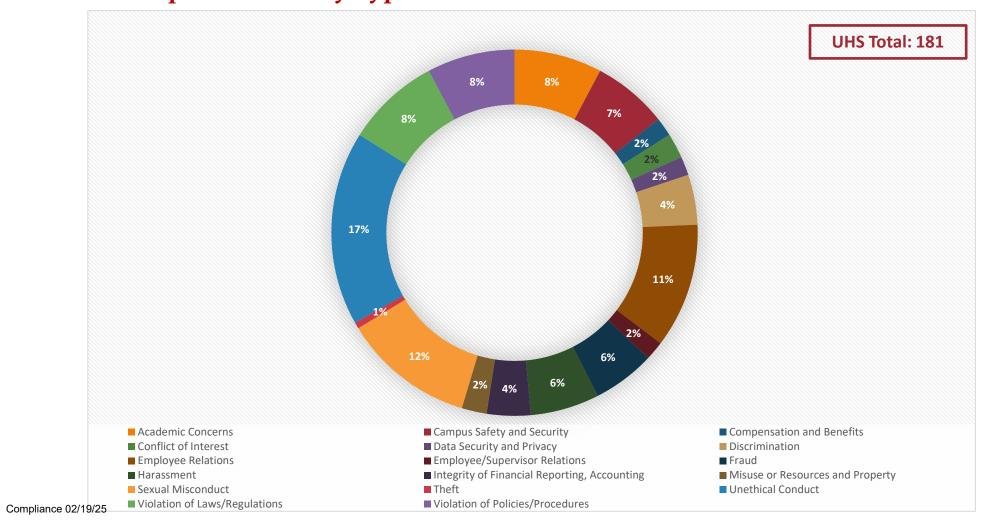
# **University of Houston System**

Report on Fraud and Non-Compliance Reports, Summary Report, Fiscal Year 2024

Compliance 02/19/25 1 of 5

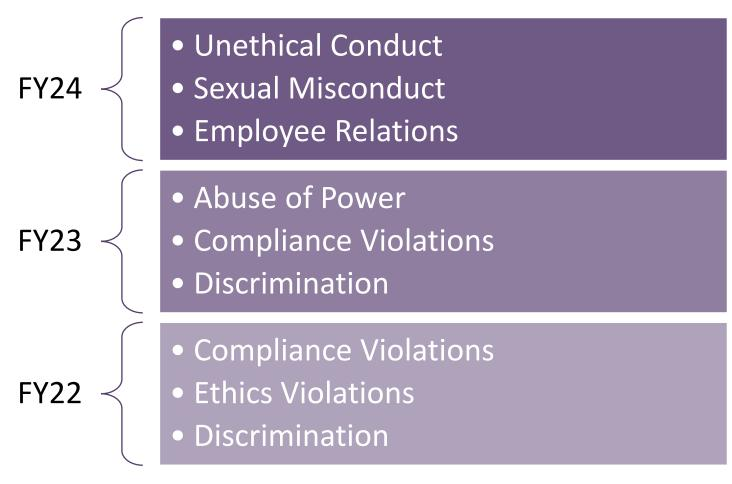


### Fiscal Year 2024 Reported Issues by Type Across UHS





#### Top 3 Reported Hotline Issues for the past 3 Fiscal Years - UHS

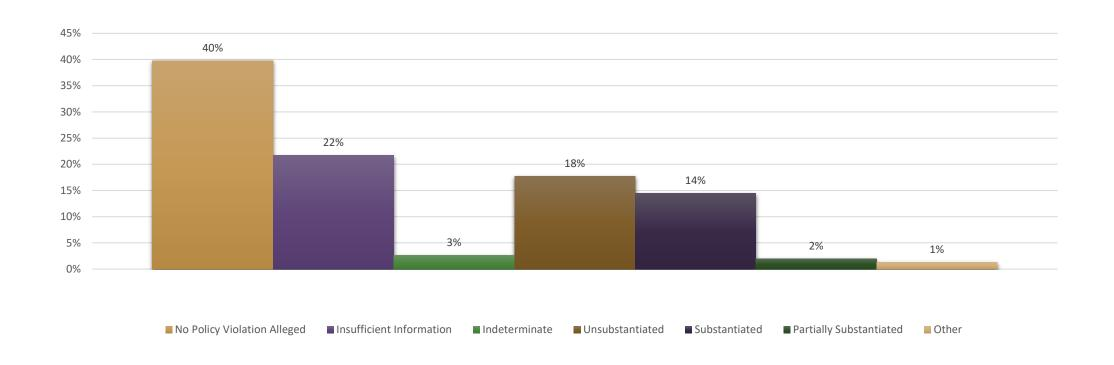


Compliance 02/19/25 3 of 5



## **Fiscal Year 2024 Outcome of Closed Hotline Reports**

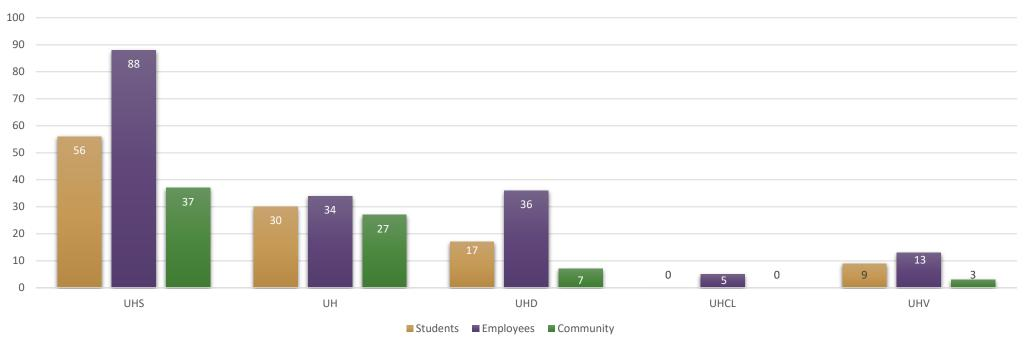
**Total Closed: 152** 



Compliance 02/19/25 4 of 5



## Fiscal Year 2024 Breakdown of Hotline Reports by Type of Reporter



	% Submitted by Students	% Submitted by Employees	% Submitted by Community
UHS	31%	49%	20%
UH	33%	37%	30%
UHD	24%	61%	10%
UHCL	0%	100%	0%
UHV	36%	52%	12%

Compliance 02/19/25 5 of 5