

2022 Grade 3-5 Student Survey 2022 School Climate & Connectedness Survey



2022 School Climate & Connectedness Survey 2022 Grade 3-5 Student Survey, 2022 Grade 3-5 Student Survey



### **Summary**

Topic Description	Results	Compa	Comparison	
Caring Others (Grades 3-5)  Level of caring and support that students received from peers, staff, and community members at school.	63% •1 since last survey	62% 65% 64% 62%	Elementary K/PK -12 Rural Schools Participating Alaska Districts	
Recommendation Question (Grades 3-5)	67%  ▼3 since last survey	70% 74% 71% 71%	Elementary K/PK -12 Rural Schools Participating Alaska Districts	
Safety Question (Grades 3-5)	63% ▼9 since last survey	64% 71% 68% 65%	Elementary K/PK -12 Rural Schools Participating Alaska Districts	
Social and Emotional Learning (Grades 3-5)  Students marked how often they use SEL skills in self-awareness, social awareness, self-management, relationship skills, and good decision -making.	61% ▼1 since last survey	63% 63% 63% 64%	Elementary K/PK -12 Rural Schools Participating Alaska Districts	

61 responses

2022 School Climate & Connectedness Survey 2022 Grade 3-5 Student Survey, 2022 Grade 3-5 Student Survey



### **Caring Others (Grades 3-5)**

Your average Change

63%

61 responses since last survey

School Type average: 62% Elementary

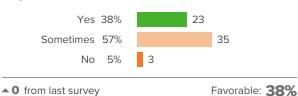
School Type average: 65% K/PK -12

School Type average: 64% Rural Schools

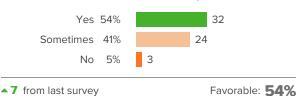
State average: 62% Participating Alaska Districts

How did people respond?

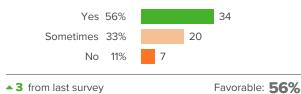
# Q.1: Students in this school help each other, even if they are not friends.



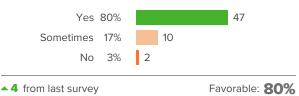
#### Q.2: Students here treat me with respect.



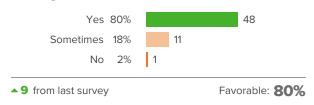
Q.3: When students see another student being picked on, they try to stop it.



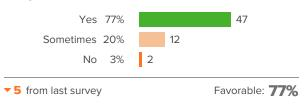
Q.4: At this school, students are encouraged to do their very best.



Q.5: The adults at this school believe that all students can do good work.



Q.6: Adults in my community let me know that school is important.

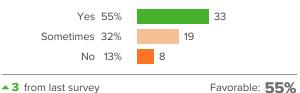




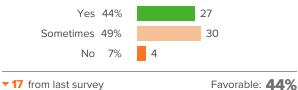
2022 School Climate & Connectedness Survey 2022 Grade 3-5 Student Survey, 2022 Grade 3-5 Student Survey



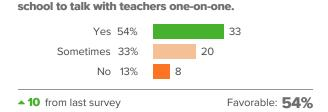
# Q.7: There is an adult at this school who I can talk to about things that are bothering me.



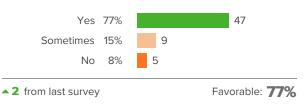
Q.8: At school, there is a teacher or some other adult who will miss me when I'm absent.



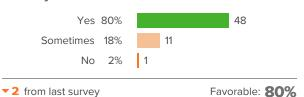
Q.9: There are lots of chances for students in my



Q.10: I can name at least five adults who really care about me.



Q.11: At school, other adults besides my teachers know my name.



2022 School Climate & Connectedness Survey 2022 Grade 3-5 Student Survey, 2022 Grade 3-5 Student Survey



### **Demographics**

How did people respond?

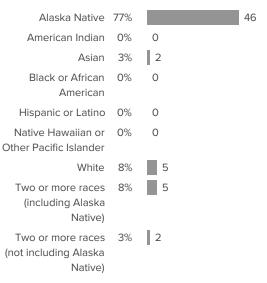
#### Q.1: What grade are you in?



#### Q.2: Are you a



# Q.3: Which groups describe you best? (Choose all that apply)



# Q.4: Is there a language other than English spoken in your home?



#### Q.5: How are you attending school right now?





2022 School Climate & Connectedness Survey 2022 Grade 3-5 Student Survey, 2022 Grade 3-5 Student Survey

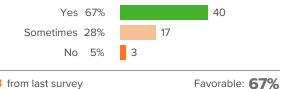


### **Recommendation Question (Grades 3-5)**

Your average Change		School Type average:	<b>70</b> %	Elementary
	School Type average:	<b>74</b> %	K/PK -12	
<b>67</b> %	▼3	School Type average:	<b>71</b> %	Rural Schools
61 responses	since last survey	State average:	<b>71</b> %	Participating Alaska Districts

How did people respond? \_

#### Q.1: I think other students would like going to my school.



**▼3** from last survey



2022 School Climate & Connectedness Survey 2022 Grade 3-5 Student Survey, 2022 Grade 3-5 Student Survey



### **Safety Question (Grades 3-5)**

Your average Change

63%

61 responses since last survey

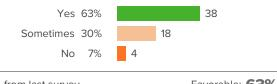
School Type average: **64%** Elementary
School Type average: **71%** K/PK -12

School Type average: **68%** Rural Schools

State average: **65%** Participating Alaska Districts

How did people respond?

#### Q.1: I feel safe at school.



2022 School Climate & Connectedness Survey 2022 Grade 3-5 Student Survey, 2022 Grade 3-5 Student Survey



### **Social and Emotional Learning (Grades 3-5)**

Your average Change

61%
since last survey

School Type average: **63%** Elementary

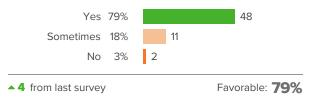
School Type average: **63%** K/PK -12

School Type average: **63%** Rural Schools

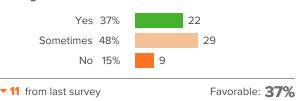
State average: **64%** Participating Alaska Districts

How did people respond?

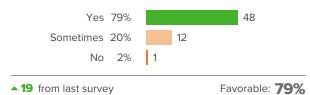
#### Q.1: I try hard to do well in school.



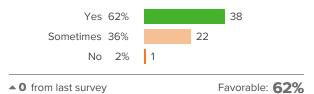
# Q.2: If someone asks me, I can tell them how I am feeling.



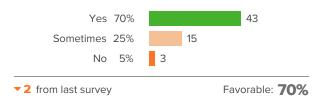
### Q.3: I know what kinds of work I need help with to be successful.



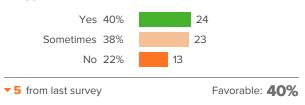
Q.4: I ask for help from my teachers or others when I need it.



## Q.5: I am careful when I use something that belongs to someone else.



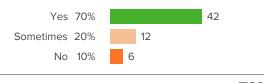
# Q.6: I can control myself when I am frustrated, or disappointed.



2022 School Climate & Connectedness Survey 2022 Grade 3-5 Student Survey, 2022 Grade 3-5 Student Survey



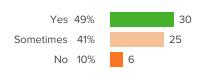




2 from last survey

Favorable: 70%

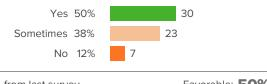
#### Q.8: If something is bothering me, I think of different ways I can react.



▲ 1 from last survey

Favorable: 49%

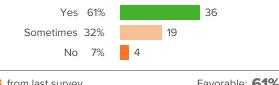
#### Q.9: I set goals and then work to reach them.



27 from last survey

Favorable: 50%

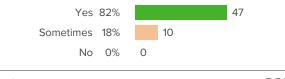
#### Q.10: I care about other people's feelings and what they think.



▼3 from last survey

Favorable: 61%

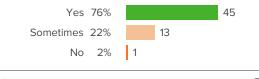
#### Q.11: It is important for me to help others in my school.



2 from last survey

Favorable: 82%

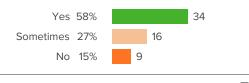
#### Q.12: I respect people even if they are different.



▼ 6 from last survey

Favorable: 76%

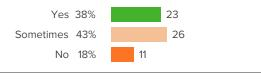
#### Q.13: I can tell when someone is getting angry or upset before they say anything.



▲ 7 from last survey

Favorable: 58%

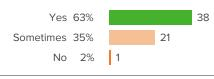
#### Q.14: I know how to disagree without starting a fight or an argument.



▼ 6 from last survey

Favorable: 38%

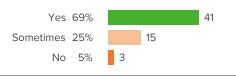
#### Q.15: I get along well with other students.



▲ 5 from last survey

Favorable: 63%

#### Q.16: I know how to make friends with new people.



▲ 12 from last survey

Favorable: 69%