

District Continuous Improvement Scorecard



April 28, 2025



Mission

Equip all students with the skills to be productive members of society.

Values

We will always put student needs first.

We believe relationships matter.

We expect accountability.


We operate with transparency.

We prioritize student and staff safety.

Vision

We are a destination district built on relationships, collaboration, and a culture of excellence.

Goals




Students will master grade-level reading targets by the beginning of third grade. For their remaining school career, they will achieve reading targets at/or above grade level.

Students will perform at/or above grade level in math.

Schools and administrative buildings will be safe, welcoming environments where authentic, productive relationships are valued.

Our system guarantees relevant classes for every secondary student and maximizes student choice.



Students will master gradelevel reading targets by the beginning of third grade. For their remaining school career, they will achieve reading targets at/or above grade level.

District Goal #1: Measuring Progress

1. Reading Proficiency									
Key Strategic Measures		5 Year Goal	Baseline	23-24	24-25	25-26	26-27	27-28	28-29
1.1	% of students reading on/above grade level by start of 3rd grade (Lexile)	70%	54%	56%	EOY				
1.2	% of 4th/6th/8th/10th grade students on/above grade level per ATLAS (Arkansas Teaching and Learning Assessment System)CSA/Interim				EOY				
1.3	% of 3rd-10th gr. students on/above grade level per ATLAS Summative Assessment (ACT Aspire*)	70%	36%	32%	EOY				
1.4	% of 11th gr. students scoring 19 or above per ACT	70%	47%	49%	52%				



Students Will
Perform at/or Above
Grade Level in Math.

District Goal #2: Measuring Progress

2. Mathematics Proficiency 5 Year 24-25 Baseline **Key Strategic Measures** Goal 23-24 (April) 25-26 26-27 27-28 28-29 % of K-2 students on/above grade 2.1 70% 55% 58% **EOY** level per summative assessment* % of 4th/6th/8th/10th grade students on/above grade level per 2.2 EOY ATLAS CSA/Interims (Fall/Spring) % of 3rd-10th gr. students on/above grade level per ATLAS 2.3

29%

35%

EOY

36%

70%

60%

Summative Assessment (ACT

% of 11th gr. students scoring 19 or

Aspire*)

above per ACT

2.4

36%

30%

Schools and administrative buildings will be safe, welcoming environments where authentic, productive relationships are valued.





District Goal #3: Measuring Progress

3. Safe Learning Environment										
Key Strategic Measures		5 Year Goal	Baseline	23-24	24-25 (April)	25-26	26-27	27-28	28-29	
3.1		% of students achieving at least 95% attendance rate	70%	44%	49%	51%				
3.2		% of teachers achieving at least 95% attendance rate	75%	36%	18%	31%				
3.3		students receiving out of ool suspensions (K-5)	3%	4%	4%	3.6%				
		students receiving out of ool suspensions (6-8)	5%	12%	12%	9.8%				
	% of students receiving out of school suspensions (9-12)		5%	7%	8%	7.2%				

District Goal #3: Measuring Progress

3. Safe	3. Safe Learning Environment									
Key Strategic Measures		5 Year Goal	23-24	24-25	25-26	26-27	27-28	28-29		
3.4	% students who agree they are in a safe, welcoming environment (per survey)	95%	82%	82%						
3.5	% parents who agree the school is a safe, welcoming environment (per survey)	95%	90%	95%						
3.6	% staff who agree they are in a safe, welcoming environment (per survey)	95%	90%	88%						

Our System
Guarantees Relevant
Classes for Every
Secondary Student
and Maximizes
Student Choice.





District Goal #4: Measuring Progress

4. Student Success Plans

Key Strategic Measures		5 Year Goal	Baseline	23-24	24-25 (April)	25-26	26-27	27-28	28-29
4.1	% of students who successfully complete a CTE Program of study (CTE Completers)	800	587	58%	(59%) *June '25				
4.2	% of students who have a 4 year student success plan in 8th grade.	100%		94%	97%				
4.3	% of time spent scheduling with students in grades 6-12 per SCUTA (School Counseling Use of Time Analysis)			37%	41%				
4.4	% of high school students who get their first choice in courses that don't require auditions/tryouts	90%		90%	90%				
4.5	% of high school students who have earned credits in courses as laid out in the student success plan	90%		64%	*June '25				

Elementary / Middle School

Arkansas' New Accountability System

Indicator

Achievement

Students are achieving level 3 or 4 on state assessments.

Growth of All Students

Students are achieving their individualized growth targets.

Growth of the Lowest 25%

Students who are farthest behind are growing.

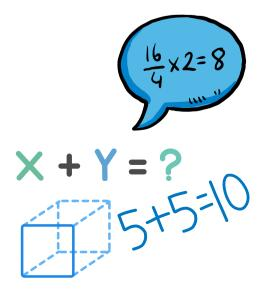
Description (9 total measures)

% Proficient English Language Arts% Proficient in Math% Proficient in Science

% Met Growth Target English Language Arts & ELP
% Met Growth Target Math
% Met Growth Target Science

% Met Growth Target English Language Arts% Met Growth Target Math% Met Growth Target Science





High School

Arkansas' New Accountability System

Indicator

Achievement

Students are achieving level 3 or 4 on state assessments.

Growth of All Students

Students are achieving their individualized growth targets.

Growth of the Lowest 25%

Students who are farthest behind are growing.

Graduation Rate

Students are graduating in 4 years.

Merit & Distinction

Students are demonstrating postsecondary readiness for enlistment, enrollment, or employment.

Description (9 total measures)

% Proficient English Language Arts% Proficient in Math% Proficient in Science

% Met Growth Target English Language Arts & ELP% Met Growth Target Math% Met Growth Target Science

% Met Growth Target English Language Arts% Met Growth Target Math% Met Growth Target Science

% Graduating in four year cohort.

%Graduating with merit or distinction *Until 2027, % graduates completing 3+ AP, IB, CC, or H2 concentrator



Simulated Letter Grade Comparison

School	2022	2023	Simulated 2024 (Not Public)
Chaffin	А	Α	Α
Darby	D	D	С
Kimmons	D	D	С
Ramsey	С	С	С
Northside	D	D	С
Southside	С	В	С

School	2022	2023	Simulated 2024 (Not Public)
Ballman	С	С	В
Barling	С	С	С
Beard	В	С	С
Bonneville	С	С	В
Carnall	D	D	F
Cavanaugh	В	С	В
Cook	В	С	В
Euper Lane	В	В	В
Fairview	D	С	С
Howard	D	D	С
Morrison	D	D	F
Orr	D	D	С
Park	D	D	D
Spradling	D	D	С
Sunnymede	D	D	С
Sutton	F	D	F
Tilles	D	D	F
Woods	А	Α	Α

"Small daily improvements over time lead to stunning results."
-Robin Sharma

