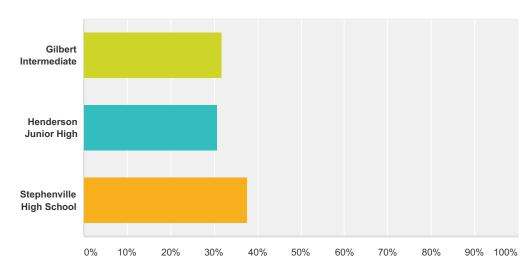
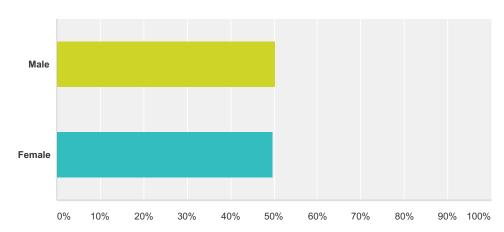
#### Stephenville ISD Student Survey 2015-2016

#### Q1 Select your campus.



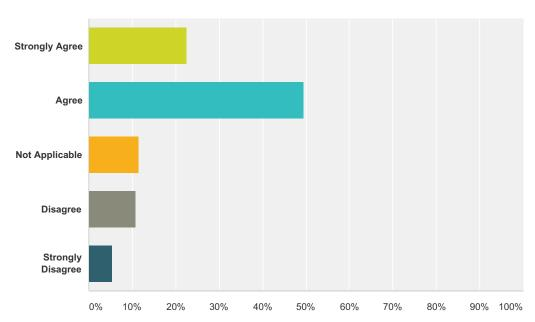
Answer Choices	Responses	
Gilbert Intermediate	31.68%	499
Henderson Junior High	30.73%	484
Stephenville High School	37.59%	592
Total		1,575

#### Q2 What is your gender?



Answer Choices	Responses	
Male	50.29%	792
Female	49.71%	783
Total		1,575

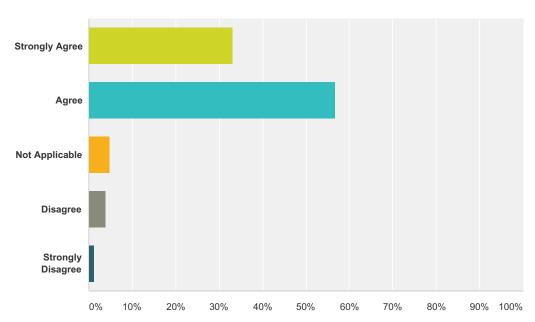
# Q3 There is a teacher, counselor or other staff member at school I can talk to about personal problems.



Answer Choices	Responses	
Strongly Agree	22.54%	355
Agree	49.52%	780
Not Applicable	11.56%	182
Disagree	10.86%	171
Strongly Disagree	5.52%	87
Total		1,575

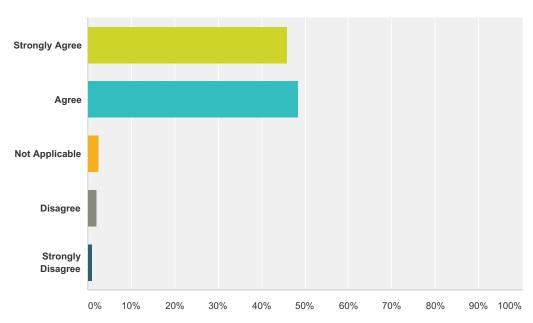
## Q4 The school communicates with my parents through phone calls, emails, newsletters, notes, and social media.





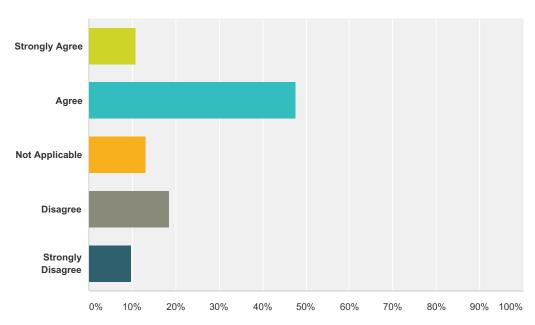
Answer Choices	Responses	
Strongly Agree	33.27%	524
Agree	56.70%	893
Not Applicable	4.70%	74
Disagree	4.06%	64
Strongly Disagree	1.27%	20
Total		1,575

### Q5 I know my grades and how well I am doing in school.



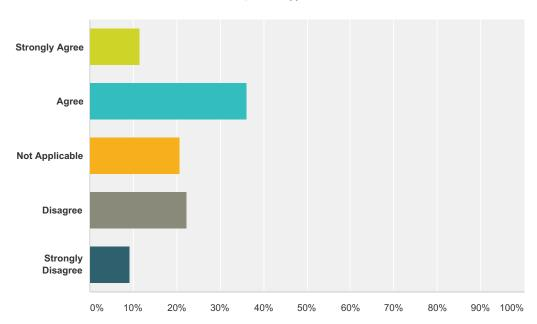
Answer Choices	Responses	
Strongly Agree	45.90%	723
Agree	48.51%	764
Not Applicable	2.41%	38
Disagree	2.16%	34
Strongly Disagree	1.02%	16
Total		1,575

### Q6 My teachers show me how our lessons relate to life outside of school.



Answer Choices	Responses	
Strongly Agree	10.86%	171
Agree	47.56%	749
Not Applicable	13.14%	207
Disagree	18.54%	292
Strongly Disagree	9.90%	156
Total		1,575

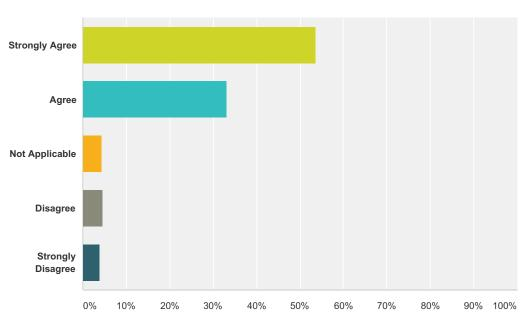
# Q7 The school counselor at school has explored post-high school career and education paths with me.



Answer Choices	Responses
Strongly Agree	<b>11.49%</b> 181
Agree	<b>36.19%</b> 570
Not Applicable	<b>20.76%</b> 327
Disagree	<b>22.41%</b> 353
Strongly Disagree	9.14%
Total	1,575

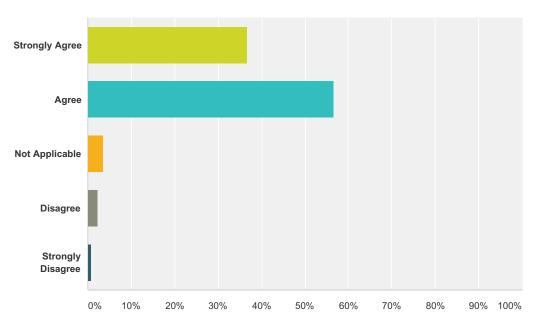
#### Q8 I have access to the internet at home.





Answer Choices	Responses	
Strongly Agree	53.71%	846
Agree	33.27%	524
Not Applicable	4.44%	70
Disagree	4.51%	71
Strongly Disagree	4.06%	64
Total		1,575

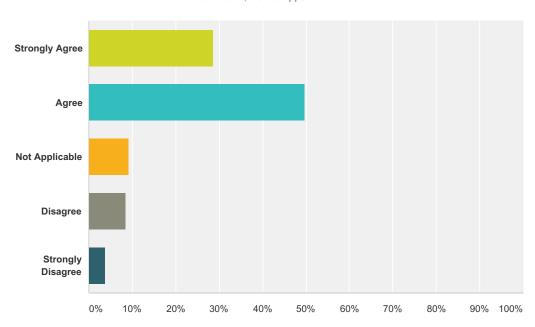
### Q9 My teachers use technology to teach during class.



Answer Choices	Responses	
Strongly Agree	36.70%	578
Agree	56.57%	891
Not Applicable	3.62%	57
Disagree	2.29%	36
Strongly Disagree	0.83%	13
Total		1,575

#### Stephenville ISD Student Survey 2015-2016

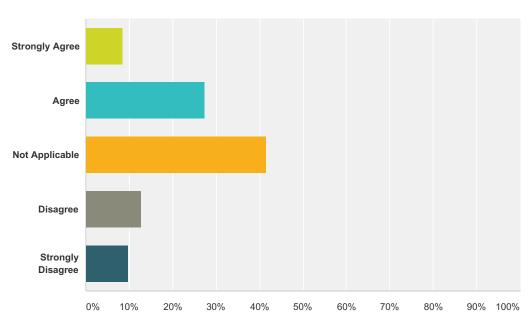
#### Q10 I feel safe at this school.



Answer Choices	Responses	
Strongly Agree	28.70%	452
Agree	49.78%	784
Not Applicable	9.14%	144
Disagree	8.63%	136
Strongly Disagree	3.75%	59
Total		1,575

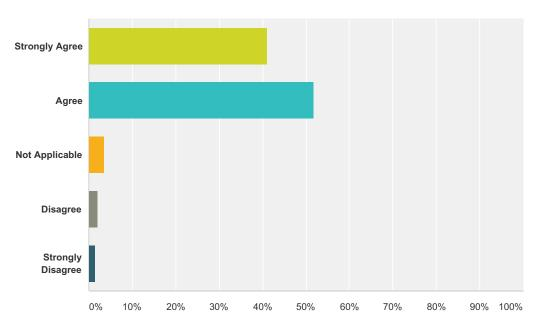
#### Stephenville ISD Student Survey 2015-2016

#### Q11 I feel safe riding the school bus.



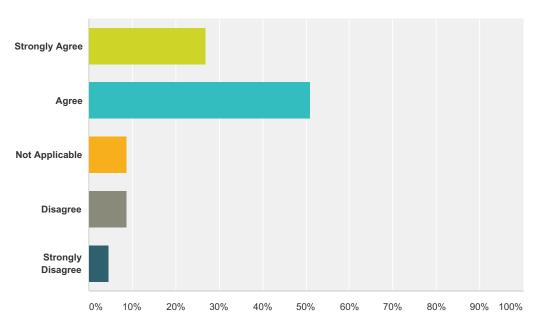
Answer Choices	Responses
Strongly Agree	<b>8.63%</b> 136
Agree	<b>27.30%</b> 430
Not Applicable	<b>41.46%</b> 653
Disagree	<b>12.70%</b> 200
Strongly Disagree	9.90% 156
Total	1,575

### Q12 My teachers expect me to get good grades on assigned work and tests.



Answer Choices	Responses	
Strongly Agree	41.08%	647
Agree	51.81%	816
Not Applicable	3.62%	57
Disagree	2.10%	33
Strongly Disagree	1.40%	22
Total		1,575

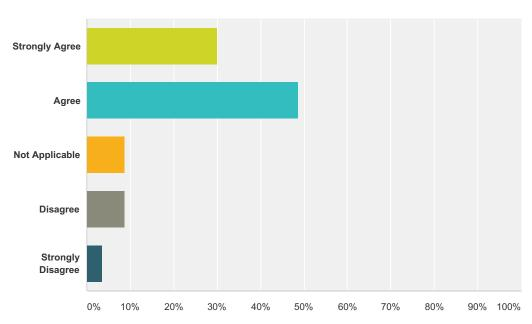
### Q13 The teachers in this school treat all students as if they can learn.



Answer Choices	Responses	
Strongly Agree	26.86%	423
Agree	50.98%	803
Not Applicable	8.83%	139
Disagree	8.83%	139
Strongly Disagree	4.51%	71
Total		1,575

### Q14 Teachers really care and are willing to help students who don't understand work.

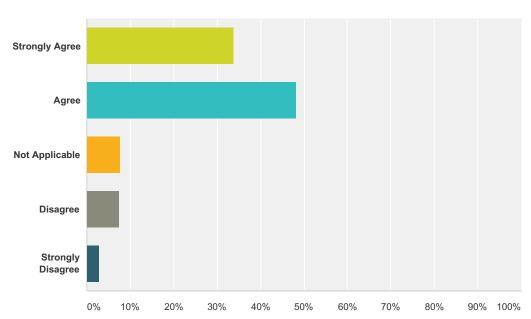




Answer Choices	Responses	
Strongly Agree	30.10%	474
Agree	48.63%	766
Not Applicable	8.83%	139
Disagree	8.83%	139
Strongly Disagree	3.62%	57
Total		1,575

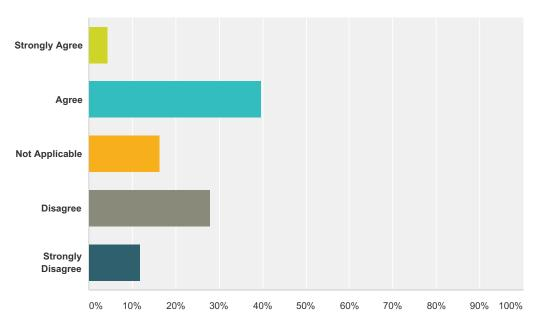
# Q15 The school provides many types of extracurricular activities for students like sports, clubs, organizations, and social activities.





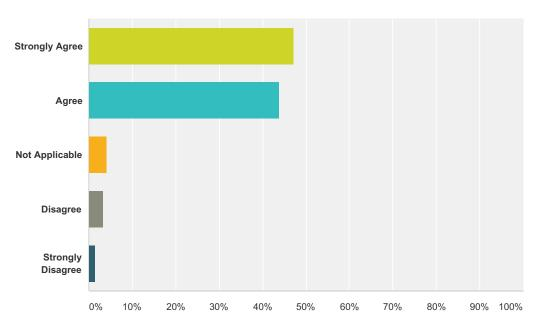
Answer Choices	Responses
Strongly Agree	<b>33.78%</b> 532
Agree	<b>48.19%</b> 759
Not Applicable	<b>7.68%</b> 121
Disagree	<b>7.43%</b> 117
Strongly Disagree	<b>2.92%</b> 46
Total	1,575

### Q16 Students are usually well-behaved and do not disrupt classroom work.



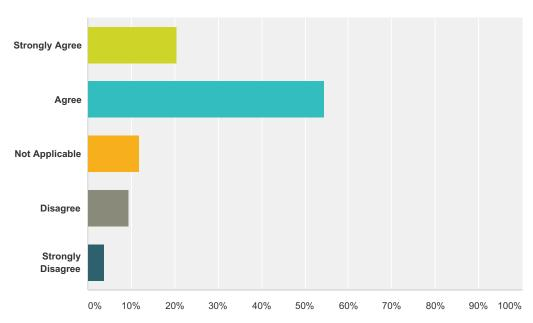
Answer Choices	Responses	
Strongly Agree	4.44%	70
Agree	39.68%	625
Not Applicable	16.19%	255
Disagree	27.87%	439
Strongly Disagree	11.81%	186
Total		1,575

### Q17 I know who the assistant principal and principal are at my school.



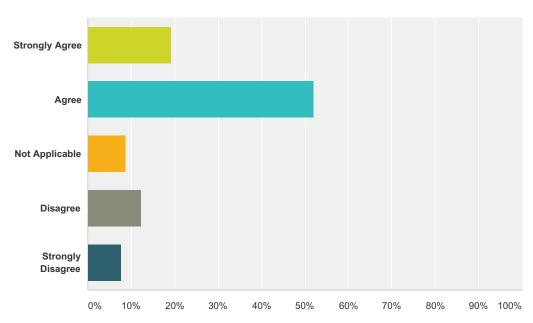
Answer Choices	Responses	
Strongly Agree	47.24%	744
Agree	43.81%	690
Not Applicable	4.13%	65
Disagree	3.30%	52
Strongly Disagree	1.52%	24
Total		1,575

### Q18 The principal visits with students and teachers around the school.



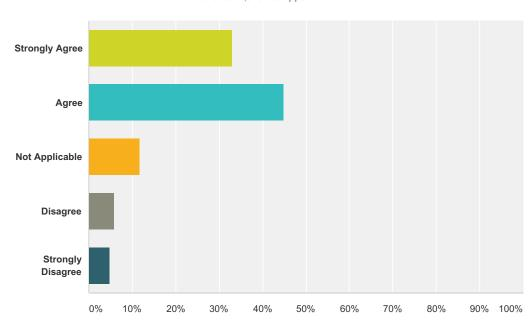
Answer Choices	Responses	
Strongly Agree	20.51%	323
Agree	54.41%	857
Not Applicable	11.87%	187
Disagree	9.46%	149
Strongly Disagree	3.75%	59
Total		1,575

### Q19 Rules are enforced fairly and consistently.



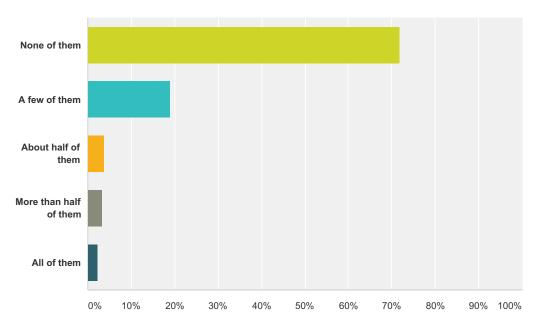
Answer Choices	Responses	
Strongly Agree	19.11%	301
Agree	52.06%	820
Not Applicable	8.76%	138
Disagree	12.32%	194
Strongly Disagree	7.75%	122
Total		1,575

#### Q20 I am proud to go to this school.



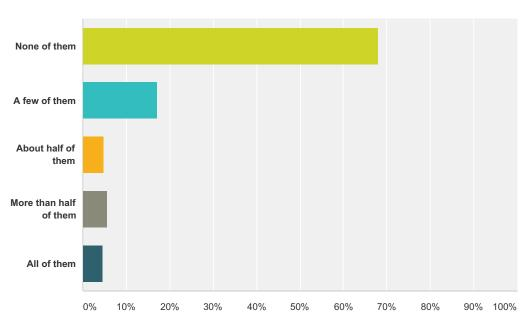
Answer Choices	Responses
Strongly Agree	<b>32.89</b> % 518
Agree	<b>44.89%</b> 707
Not Applicable	<b>11.68%</b> 184
Disagree	<b>5.84%</b> 92
Strongly Disagree	<b>4.70%</b> 74
Total	1,575

### Q21 How many of your friends use tobacco?



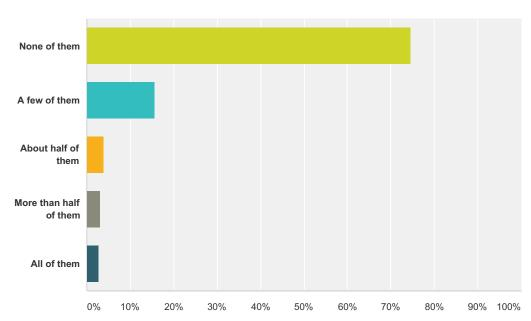
Answer Choices	Responses	
None of them	71.75%	1,130
A few of them	18.92%	298
About half of them	3.75%	59
More than half of them	3.37%	53
All of them	2.22%	35
Total		1,575

#### Q22 How many of your friends use alcohol?



Answer Choices	Responses	
None of them	68.00%	1,071
A few of them	17.08%	269
About half of them	4.70%	74
More than half of them	5.71%	90
All of them	4.51%	71
Total		1,575

#### Q23 How many of your friends use drugs? (Marijuana, Cannabis, Weed, Heroine, Cocaine, Meth, LSD, Crack, Speed, etc)



Answer Choices	Responses	
None of them	74.60%	1,175
A few of them	15.56%	245
About half of them	3.94%	62
More than half of them	3.17%	50
All of them	2.73%	43
Total		1,575