

SOUTH SAN ANTONIO INDEPENDENT SCHOOL DISTRICT

Agenda Item Summary

Meeting Date:	January 20, 202	21						
Purpose:	□ Presentation □	n/Report	□ Reco	ognition	□ Disc	ussion/ P	Possible Action	
□ Closed/Exec	cutive Session	□ Work S	ession	☐ Discu	ssion Only	/ [Consent	
From: Theresa Servellon, Chief Academic Officer								
Item Title: Acader	nic Health Repor	t						
Description:								
This report is a follow up to our August budget workshop discussion, in which we committed to providing "essential reports" to assist trustees with academic progress monitoring.								
Recommendation:								
N/A								
District Goal/Strategy:								
Strategy 1 We will engage all school community members through transparency and effective								
communication to promote a positive perception and create a strong brand.								
Funding Budget Code and Amount:							CFO Approval	
APP	ROVED BY:	SIGNATU	RE		DA	TE		
			-		21.	_		
Chie	f Officer:							
Supe	rintendent:							

Executive Summary: Academic Health Report

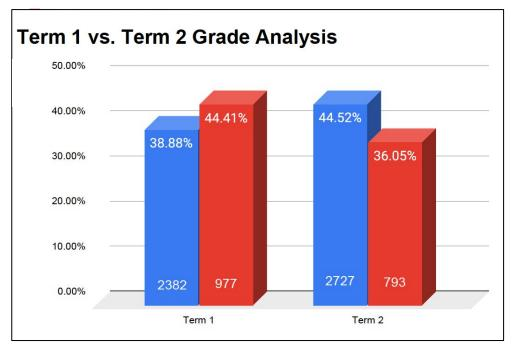


2020-2021 SY Term 1 vs. Term 2 Special Programs



Remote Learning/In-Person Learning



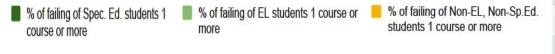


Executive Summary: Academic Report

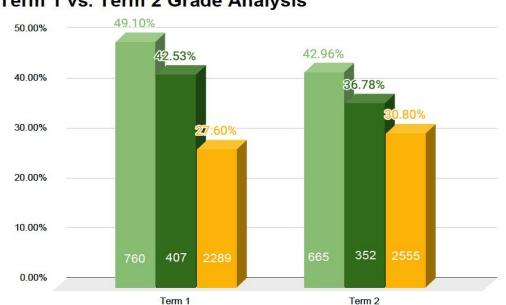
	Final Term 2					
School	Remote Learning		In Person Learning			
Athens ES	10.2%	18/175	20.5%	8/39		
Hutchins ES	8.6%	21/244	4.7%	8/167		
Kindred ES	19.1%	38/198	19.6%	23/117		
Palo Alto ES	25.8%	90/348	13.5%	20/148		
Price ES	23.6%	59/250	16.7%	23/137		
Madla ES	35.4%	119/336	32.8%	21/64		
Five Palms ES	34.3%	105/304	32.1%	28/121		
Armstrong ES	38.2%	81/212	23.6%	18/76		
Carrillo ES	29.6%	68/229	10.1%	18/177		
Benavidez ES	29.7%	125/420	16.1%	22/136		
Dwight MS	53.1%	242/455	33.9%	39/115		
Kazen MS	62.0%	85/137	49.3%	39/79		
Shepard MS	31.6%	144/455	31.6%	37/117		
Zamora MS	63.9%	255/399	58.7%	77/131		
South San HS	65.9%	1193/1810	72.5%	388/535		
West Campus HS	55.2%	84/152	58.5%	24/41		

Final Term 2

English Learners and Special Education Students



Term 1 vs. Term 2 Grade Analysis



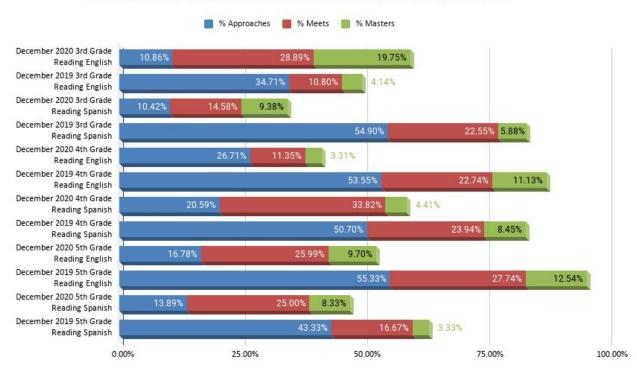
	Final term 2				
School	English L	earners	Special Education		
Athens ES	10.29%	7/68	17.39%	4/23	
Hutchins ES	8.82%	9/102	0%	0/48	
Kindred ES	33.00%	1/3	26.19%	11/42	
Palo Alto ES	66.67%	4/6	22.41%	13/58	
Price ES	23.03%	35/152	20.83%	10/48	
Madla ES	25.00%	2/8	47.62%	20/42	
Five Palms ES	32.38%	68/210	22.22%	8/36	
Armstrong ES	50.00%	6/12	32.65%	16/49	
Carrillo E\$	40.00%	4/10	45.24%	19/42	
Benavidez ES	25.54%	47/184	30.51%	18/59	
Dwight MS	57.24%	83/145	41.89%	31/74	
Kazen MS	46.67%	21/45	74.29%	26/35	
Shepard MS	31.97%	39/122	25.00%	17/68	
Zamora MS	68.55%	85/124	64.41%	38/59	
South San HS	72.84%	228/313	61.08%	113/185	
West Campus HS	70.27%	26/37	61.54%	8/13	

December 2020 Common Assessment Results



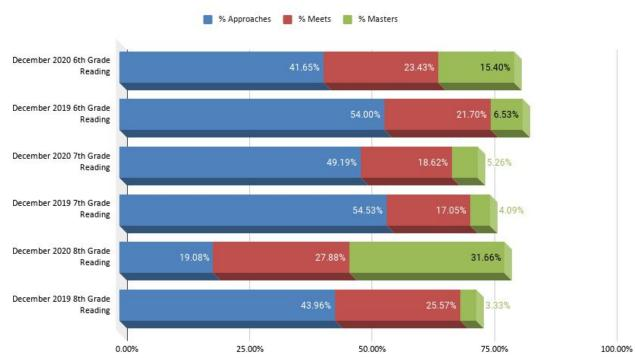
Reading Common Assessment 3-5

December Common Assessment 2019 vs. 2020



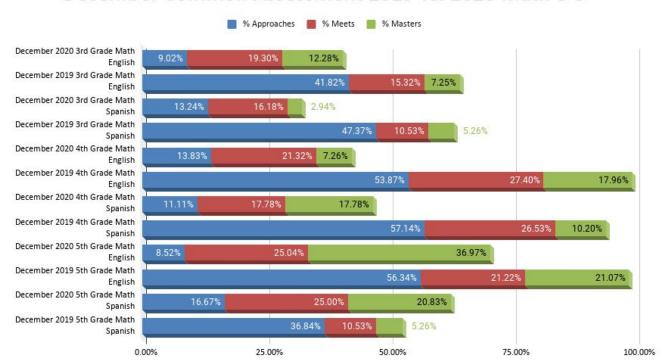
Reading Common Assessment 6-8

December Common Assessment 2019 vs. 2020 Reading 6-8



Math Common Assessment 3-5

December Common Assessment 2019 vs. 2020 Math 3-5



Math Common Assessment 6-8

December Common Assessment 2019 vs. 2020 Math 6-8

