

October 1, 2024

# Annual Bond & Capital Expenditure Report

Per A.R.S. **§** 15-491 (K) 7/1/23 - 6/30/24



















## Per A.R.S. § 15-491 (K)

District Administration is required to present to the Board an annual review of projects being funded with bond funds

Included in this presentation is data from three District funding sources for facility capital improvements:

**Bond Funds** 

Adjacent Ways Funds

**Building Renewal Grant Funds** 



















## SY '23 – '24 Adjacent Ways Project Expenditures

\$294,774

- Donaldson Elementary School fire lane paving \$48,089
- Prince Elementary School sidewalk replacement \$4,242
- Painted Sky Elementary School fire lane paving \$67,556
- Amphi Middle School sidewalk replacement \$2,112
- Amphi Middle School fire lane paving \$49,838
- Amphi High School fire lane paving \$122,955



















## SY '23 – '24 Building Renewal Grant Expenditures

\$6,343,690

#### **Amphitheater High School - \$2,097,340**

- Central plant 3 pipe replacement design \$2,218
- East campus roof replacement design \$71,740
- West campus roof replacement design \$70,120
- 300 wing site drainage renovation \$485,002
- North gym HVAC conversion \$788,639
- 800 building HVAC conversion design \$24,330
- Central plant 3 cooling tower replacement \$195,017
- Central plant 2 cooling tower replacement \$143,531
- Domestic water line replacement \$110,000

















- Central plant 2 pipe replacement design \$10,031
- Central plant 3 chiller replacement design \$24,095
- South gym HVAC conversion design \$7,848
- Land Lab fire alarm assessment \$570
- 200 wing electrical feed replacement \$19,700
- 800 building HVAC conversion \$144,500





















#### **Amphitheater Middle School - \$83,400**

• Library roof leak repair - \$83,400

#### Canyon del Oro High School - \$899,130

- Weatherization assessment phase 1 \$8,380
- Weatherization assessment phase 2 \$8,130
- North gym HVAC conversion \$882,620

















#### **Copper Creek Elementary School - \$672,661**

• MPR Roof Replacement - \$672,661





















#### **Cross Middle School - \$10,500**

• Weatherization assessment - \$10,500

#### **Donaldson Elementary School - \$23,600**

• Building A & MPR roof repairs - \$23,600

#### **Harelson Elementary School - \$6,705**

• Campus roof assessment - \$6,705

















#### **Innovation Academy - \$24,981**

- Temporary chiller \$12,000
- Chiller replacement design \$10,643
- Chiller replacement \$2,338

#### Ironwood Ridge High School - \$547,354

- Mold remediation \$93,022
- Academic buildings weatherization \$438,690
- Classroom carpet replacement \$15,642



































#### La Cima Middle School - \$54,478

- Mold remediation \$5,578
- Campus roof replacement design \$48,900

#### Mesa Verde Elementary School - \$418,853

• Campus roof replacement - \$418,853



















#### Nash Elementary School – \$13,355

- Campus roof assessment \$7,505
- MPR, Kitchen & Admin building roof repairs \$5,850

#### Painted Sky Elementary School - \$651,982

- Fire alarm replacement \$635,237
- Weatherization assessment \$9,405
- Boiler replacement design \$7,340

















#### Prince Elementary School – \$169,763

- Campus roof assessment \$7,105
- Campus weatherization assessment \$9,095
- Cooling tower replacement \$153,563



















#### Rillito Center – \$6,945

Swimming pool room HVAC Repair - \$6,945

#### Rio Vista Elementary School - \$35,273

- Fire alarm repairs \$12,687
- Chiller compressor replacement \$22,586

















#### Wilson K-8 School - \$627,370

- MPR stage HVAC replacement \$79,679
- MPR roof design \$11,630
- Underground hot/chilled water pipe replacement \$523,997
- Weatherization assessment \$12,065









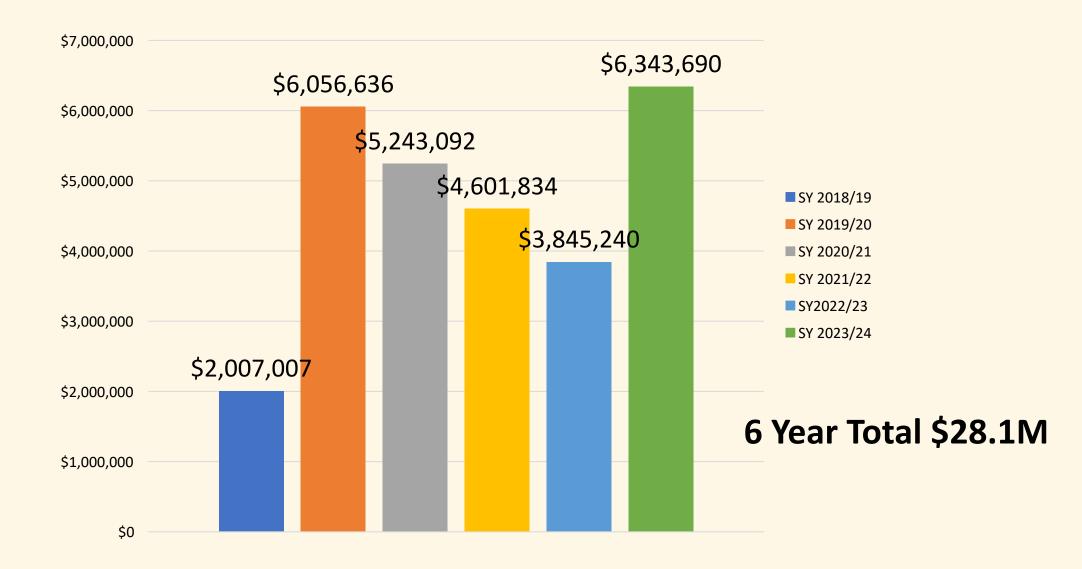








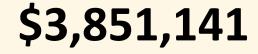
#### Building Renewal Grant Expenditures By School Year





## SY '23-'24 Facilities Renewal Bond Project Expenditures







#### **Amphitheater High School - \$699,743**



Security fencing - \$30,922



Student parking lot restoration - \$122,995



Single point of entry security booth - \$75,466



Building E parking lot restoration - \$29,977



Building H renovation - \$132,853



Land Lab bathroom renovation - \$29,744



- Central plant # 1 VFD \$18,149
- Bottle fillers \$31,840
- Central plant # 1 & 2 control upgrades \$63,246

















- Performing Arts Center access controls \$44,238
- Building 800 renovations \$34,157
- Campus clock replacements \$69,664
- Parking lot drainage improvements \$16,494





















#### **Amphitheater Middle School - \$176,356**

- Parking lot replacement \$97,118
- B building stage bathroom floor replacement \$7,571
- Campus building improvements \$71,667

#### Canyon del Oro High School - \$395,142

- East parking lot replacement design \$1,092
- BN building HVAC \$3,632
- Dance room renovations \$13,946
- North Gym HVAC design \$5,870

















- Auto shop heater replacement \$15,508
- Security fencing \$2,376
- Central plant pipe replacement \$33,210
- East parking lot light fixture conduit/conductors \$55,915
- Bottle fillers \$39,299
- HVAC controls \$22,600
- N building flooring \$5,129
- South gym floor resurfacing \$42,621
- Access controls \$153,945





































#### **Copper Creek Elementary School - \$120,545**

- Central plant renovation design \$20,935
- Campus building & site improvements \$99,610

#### Coronado K-8 School - \$231,050

- Locker rooms HVAC replacement \$114,238
- Bottle fillers \$19,560
- Exterior building painting \$97,251

















#### Cross Middle School - \$98,521

- Bottle filler \$4,300
- Sidewalk replacement \$10,323
- Library renovations \$83,898

#### **Donaldson Elementary School - \$124,903**

- Parking lot replacement \$105,196
- Campus PA replacement \$19,708

















#### Harelson Elementary School - \$36,254

- Bottle filler \$8,810
- Exterior painting \$27,444

#### Holaway Elementary School - \$270,492

- Admin office renovation \$116,912
- Access controls \$37,818
- Security fencing \$23,311
- Campus improvements \$92,451



















#### **Innovation Academy - \$18,125**

- Chiller replacement design \$11,367
- Fencing \$6,757

#### **Ironwood Ridge High School - \$416,459**

- Kitchen renovations \$2,500
- Central plant valve replacement \$187,802
- D building access controls \$27,166
- Central plant controls \$17,300
- Classroom carpet replacement \$60,934


















- Kitchen floor renovations \$74,373
- Main gym floor resurfacing \$46,384



















#### La Cima Middle School - \$64,508

- Security fencing \$1,692
- Central plant controls \$1,384
- Central courtyard renovations \$61,432

#### Mesa Verde Elementary School - \$3,752

• Handicap sidewalk ramp - \$3,752



















#### Nash Elementary School - \$161,146

- Kitchen HVAC replacement \$32,835
- Playground equipment replacement \$128,311

#### Painted Sky Elementary School - \$151,303

- Classroom carpet replacement \$27,103
- Classroom, bathroom & MPR renovations \$124,200

















#### **Prince Elementary School - \$91,675**

- C building HVAC renovations \$42,136
- C building HVAC controls \$49,539

#### Rillito Center - \$77,339

Playground renovations - \$77,339



















#### Rio Vista Elementary School - \$164,222

- Building C access controls \$19,790
- Security fencing \$13,930
- MDF HVAC replacement- \$14,597
- Playground equipment replacement \$115,905



















#### Walker Elementary School - \$187,074

- Building E Renovations \$88,100
- Building I HVAC replacements \$98,974

#### Wilson K-8 School - \$306,720

- South MPR & locker room HVAC replacement \$183,609
- Basketball court & track improvements \$20,895
- Parking lot improvements \$27,084
- Security fencing \$16,423
- Classroom carpet replacement \$58,708

















## SY '23 – '24 Bond Expenditures - Transportation

• 1 – Bus with Wheel Chair Lift - \$196,780



















## SY '23 – '24 Bond Expenditures - Technology

 Computers, technology equipment, cabling and infrastructure - \$1,642,773









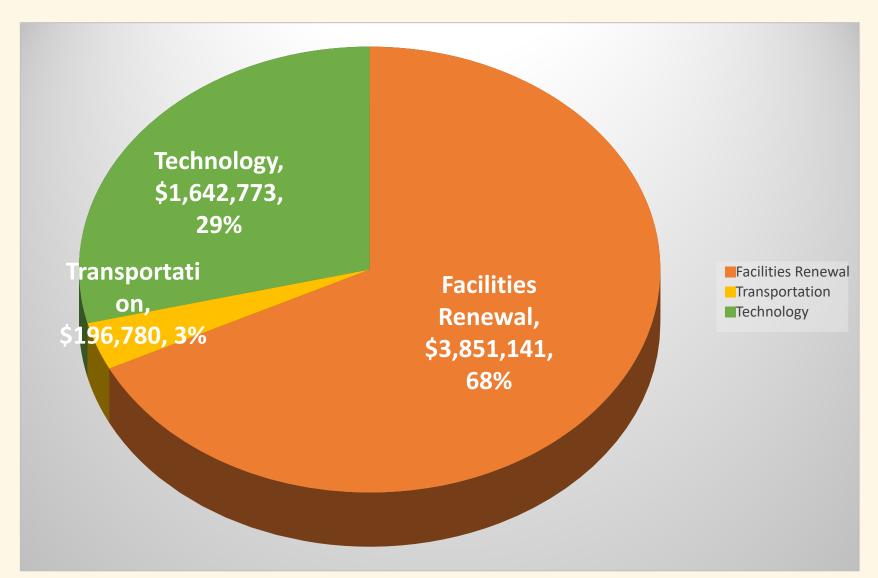








## 2023-2024 SY Bond Expenditures \$5,690,694



















### 2023 - 2024 SY Facilities Expenditure Summary

Adjacent Ways

Building Renewal Grant

Bond

\$ 294,774

\$ 6,343,690

\$ 3,851,141

**Total** 

\$10,489,605

















## Questions?

