SENATE	HOUSE	<b>Decision Senate/Decision House</b>	Projection
CCAP - Critical Electrical Systems: Healthand Safety (0.0 FTEs)	CCAP - Critical Electrical Systems: Healthand Safety (0.0 FTEs)	Nothing/Nothing	
CCAP Campus Wide MEP Systems  Jpgrade Health & Safety (0.0 FTEs)	CCAP Campus Wide MEP Systems Upgrade Health & Safety (0.0 FTEs)	Nothing/Nothing	
Tiger Fleet Modernization (\$3,771,500) Article XI	Tiger Fleet Modernization (\$5,000,000);	Art. 11/Adopted	Low: \$3,771,500; Mid: \$4,385,750; Max: \$5,000,000
CCAP - Thurgood Marshall School of Law Edifice Reformation (\$120,000,000)	CCAP - Thurgood Marshall School of Law Edifice Reformation (\$131,000,000)	Art. 11/Art. 11	Low: \$120m; Mid: \$125.5; Max:\$131m
Figer Success Unlimited ("TSU") Texas Educator Excellence (50.0 FTEs)	Tiger Success Unlimited ("TSU") Texas Educator Excellence (\$4.5m)	Nothing/Adopted	Low: 0; Mid: \$2,250,000; Max: \$4.5m
AI Driven Excellence: Transforming Student- Success from Recruitment to Graduation (13.0 FTEs)	AI-Driven Excellence: Transforming Student Success from Recruitment to Graduation (\$6,567,780)	Nothing/Art. 11	Low: \$0; Mid: \$3,283,890; Max: \$6,567,780
FSU Center for Nursing Education, Research, and MaternalInfant Health (ONLINE) (21.0-FTEs)	TSU Center for Nursing Education, Research, and Maternal Infant Health (ONLINE) (\$3.0m)	Nothing/Adopted	Low: \$0; Mid: \$1.5; Max: \$3.0m
PharmD Satellite Campuses (6.0 FTEs)	PharmD Satellite Campuses (\$9,074,100)	Nothing/Adopted	Low:\$0; Mid: \$4,537,050;Max: \$9,074,100
CCAP - Active Learning Environments (0.0- TTEs)	CCAP - Active Learning Environments (0.0- FTEs)	Nothing/Nothing	
Aerospace Engineering (Drone/Rocket) (19.0- TEs)	Aerospace Engineering (Drone/Rocket) (\$3,161,100)	Nothing/Art. 11	Min: \$0; Mid: \$1,580,550; Max:\$3,161,100
CCAP Aerospace Engineering Institute- Complex (0.0 FTEs)	CCAP - Aerospace Engineering Institute- Complex (0.0 FTEs)	Nothing/Nothing	
CCAP—Aerospace Engineering Complex- Furniture, Furnishings, and Equipment (FFE)- 0.0 FTEs)	CCAP Aerospace Engineering Complex- Furniture, Furnishings, and Equipment (FFE)- (0.0 FTEs)	Nothing/Nothing	

SENATE	HOUSE	Decision Senate/Decision House	Projection
CCAP Research Drone Netting Facility (0.0-FTEs)	CCAP—Research Drone Netting Facility (0.0-FTEs)	Nothing/Nothing	
Tiger Online Learning Expansion (19.0 FTEs)	Tiger Online Learning Expansion (\$3.0m)	Nothing/Adopted	Min: \$0; Mid: \$1.5m; Max: \$3.0
	Research Fooscued on Maternal Mortality of Black Women and Infants (\$12m)	Not Offered/Art. 11	Min: \$0; Mid: (\$6m); Max: \$12m
Accreditation Continuation - Pharmacy (\$1,329,592)	Accrediation Continuation - Pharmacy (\$4m)	Art. 11/Art. 11	Min: \$1,329,592; Mid: \$2,664,796 Max: \$4.0; will urge potential House conferees to agree with Senate proposal and bring this item to adoption either on House floor or in conference
	Texas Law Enforcement Peer Network Contingency	Not Offered/Art. 11	Min: \$0; Mid: \$1.2; Max: \$2.4
	Medical School Feasibility Study	Not Offered/Art. 11	Min: \$0; Mid: \$100k; Max: \$200k



PRESIDENTIAL ACTIONS

# AMERICA FIRST POLICY DIRECTIVE TO THE SECRETARY OF STATE

**EXECUTIVE ORDER** 

January 20, 2025

By the authority vested in me as President by the Constitution and the laws of the United States of America, it is hereby ordered: Section 1. Purpose. From this day forward, the foreign policy of the United States shall champion core American interests and always put America and American citizens first.

- Sec. 2. Policy. As soon as practicable, the Secretary of State shall issue guidance bringing the Department of State's policies, programs, personnel, and operations in line with an America First foreign policy, which puts America and its interests first.
- Sec. 3. General Provisions. (a) Nothing in this order shall be construed to impair or otherwise affect:
- (i) the authority granted by law to an executive department or agency; or
- (ii) the functions of the Director of the Office of Management and Budget relating to budgetary, administrative, or legislative proposals.
- (b) This order shall be implemented consistent with applicable law and subject to the availability of appropriations.
- (c) This order is not intended to, and does not, create any right or benefit, substantive or procedural, enforceable at law or in equity by any party against the United States, its departments, agencies, or entities, its officers, employees, or agents, or any other person.

THE WHITE HOUSE,

January 20, 2025.

News

Administration

Issues

Contact

Visit

### THE WHITE HOUSE

1600 Pennsylvania Ave NW Washington, DC 20500







# THE WHITE HOUSE

WH.GOV

Copyright

Privacy

### UNIVERSITY OF NORTH TEXAS AT DALLAS

(Continued)

Percent Lower Division Semester Credit Hours Taught by		
Tenured or Tenure-Track Faculty	32.4%	33%
State Licensure Pass Rate of Law Graduates	75.6%	77.1%
A.1.1. Strategy: OPERATIONS SUPPORT		
Efficiencies:		
Administrative Cost as a Percent of Total Expenditures	9.41%	9.22%
Average Cost of Resident Undergraduate Tuition And Fees		
For 15 Semester Credit Hours	4,797	4,797
Explanatory:		
Average Student Loan Debt	16,713	16,713
Percent of Students with Student Loan Debt	16.03%	15.87%

- **32.** Expansion Funding University of North Texas at Dallas. It is the intent of the legislature that non-formula General Revenue operations funding in Strategy C.1.1, Expansion Funding for the University of North Texas at Dallas will be phased out by one-fourth over the four biennia following the biennium the institution reaches 6,000 full-time student equivalents.
- **43.** Law School. Out of funds appropriated above in Strategy C.1.2, Law School, \$1,453,499 infrom the General Revenue Fund in fiscal year 20242026 and \$1,453,499 from the General Reevnue Fund in fiscal year 20252027 shall be used to support operations of the University of North Texas at Dallas College of Law, including the development of a new instructional model for student success.
- 54. Student Mobility, Transfer and Success Initiative. Out of funds appropriated above in Strategy C.1.3, Student Mobility, Transfer and Success Initiative, \$950,000 infrom the General Revenue Fund in fiscal year 20242026, and \$950,000 infrom the General Revenue Fund in fiscal year 20252027, shall be used to support and enhance student success initiatives at the University of North Texas at Dallas. Any unexpended balances as of August 31, 20242026, are appropriated for the same purpose for the fiscal year 20252027.
- **65. Center for Socioeconomic Mobility.** Out of funds appropriated to the University of North Texas at Dallas in Strategy C.2.1, Center for Socioeconomic Mobility, \$1,750,000 infrom the General Revenue Fund in fiscal year 20242026 and \$1,750,000 infrom the General Revenue Fund in fiscal year 20252027 will be used to support the Center for Socioeconomic Mobility. Any unexpended balances as of August 31, 20242026, are appropriated for the same purpose for the fiscal year beginning September 1, 20242026.
- 76. Classroom to Career Initiative. Included in amounts above in Strategy C.3.1, Classroom to Career Initiative, \$3,000,000 out of the General Revenue Fund and 30 FTEs in each fiscal year of the 2024-25 biennium are appropriated to the University of North Texas Dallas to support the Classroom to Career Initiative. Out of funds appropriated in Strategy C.3.1, Classroom to Career Initiative, \$3,000,000 from the General Revenue Fund in fiscal year 2026 and \$3,000,000 from the General Revenue Fund in fiscal year 2027 will be used to support the Classroom to Career Initiative.

### **TEXAS SOUTHERN UNIVERSITY**

		For the Year	s End	ling
	A	August 31,		August 31,
Method of Financing: General Revenue Fund	\$	<u>2026</u> 44,668,101	\$	<u>2027</u> 44,676,851
GR Dedicated - Estimated Other Educational and General Income Account No. 770	\$	24,036,403	\$	24,036,403
Total, Method of Financing	<u>\$</u>	68,704,504	\$	68,713,254
This bill pattern represents an estimated 34.9% of this agency's estimated total available funds for the biennium.				
Number of Full-Time-Equivalents (FTE)- Appropriated Funds		545.3		545.3

### TEXAS SOUTHERN UNIVERSITY

(Continued)

Items of Appropriation:  A. Goal: INSTRUCTION/OPERATIONS Provide Instructional and Operations Support.				
A.1.1. Strategy: OPERATIONS SUPPORT A.1.2. Strategy: TEACHING EXPERIENCE SUPPLEMENT A.1.3. Strategy: STAFF GROUP INSURANCE PREMIUMS A.1.4. Strategy: WORKERS' COMPENSATION INSURANCE A.1.5. Strategy: TEXAS PUBLIC EDUCATION GRANTS A.1.6. Strategy: ORGANIZED ACTIVITIES	\$	27,792,329 518,695 2,596,568 208,312 2,387,378 54,970	\$	27,792,329 518,695 2,596,568 208,312 2,387,378 54,970
<b>A.1.7. Strategy:</b> CRU FUNDING Performance-based Funding For Comprehensive Universities.		993,547		993,547
Total, Goal A: INSTRUCTION/OPERATIONS	\$	34,551,799	\$	34,551,799
<b>B. Goal:</b> INFRASTRUCTURE SUPPORT Provide Infrastructure Support.				
<b>B.1.1. Strategy:</b> E&G SPACE SUPPORT Educational and General Space Support.	\$	5,832,606	\$	5,832,606
B.1.2. Strategy: CCAP REVENUE BONDS Capital Construction Assistance Projects Revenue Bonds.		12,701,650		12,710,400
<b>B.1.3. Strategy:</b> SMALL INSTITUTION SUPPLEMENT		331,248		331,248
Total, Goal B: INFRASTRUCTURE SUPPORT	\$	18,865,504	\$	18,874,254
C. Goal: NON-FORMULA SUPPORT Provide Non-formula Support. C.1. Objective: INSTRUCTIONAL SUPPORT				
C.1.1. Strategy: THURGOOD MARSHALL SCHOOL OF LAW C.1.2. Strategy: ACCREDITATION - BUSINESS Accreditation Continuation - Business.	\$	155,372 25,706	\$	155,372 25,706
C.1.3. Strategy: ACCREDITATION - PHARMACY		25,928		25,928
Accreditation Continuation - Pharmacy.  C.1.4. Strategy: ACCREDITATION - EDUCATION  Accreditation Continuation - Education.  C.2. Objective: PUBLIC SERVICE		32,481		32,481
C.2.1. Strategy: MICKEY LELAND CENTER Mickey Leland Center on World Hunger and Peace.	\$	36,146	\$	36,146
<b>C.2.2. Strategy:</b> URBAN REDEVELOPMENT/RENEWAL Urban Redevelopment and Renewal.		44,857		44,857
C.2.3. Strategy: TEXAS SUMMER ACADEMY C.3. Objective: INSTITUTIONAL SUPPORT		224,284		224,284
<b>C.3.1. Strategy:</b> MIS/FISCAL OPERATIONS Integrated Plan to Improve MIS and Fiscal Operations.	\$	73,964	\$	73,964
Total, Goal C: NON-FORMULA SUPPORT	\$	618,738	\$	618,738
D. Goal: ACADEMIC DEVELOPMENT INITIATIVE D.1.1. Strategy: ACADEMIC DEVELOPMENT INITIATIVE	\$	13,990,262	\$	13,990,262
E. Goal: RESEARCH FUNDS E.1.1. Strategy: COMPREHENSIVE RESEARCH FUND	\$	678,201	\$	678,201
Grand Total, TEXAS SOUTHERN UNIVERSITY	\$	68,704,504	\$	68,713,254
Object-of-Expense Informational Listing:	Ф	1405455	Ф	15.061.066
Salaries and Wages Other Personnel Costs Faculty Salaries (Higher Education Only)	\$	14,854,773 2,918,318 29,605,653	\$	15,861,266 2,914,776 28,569,853
Professional Fees and Services Consumable Supplies		44,857 41,908		44,857 42,071
Debt Service		12,701,650		12,710,400
Other Operating Expense Grants		6,100,102 2,387,378		6,141,019 2,387,378
Capital Expenditures		49,865		41,634
Total, Object-of-Expense Informational Listing	\$	68,704,504	\$	68,713,254

### **TEXAS SOUTHERN UNIVERSITY**

(Continued)

**Estimated Allocations for Employee Benefits and Debt Service Appropriations Made Elsewhere in this Act:** 

Employee Benefits				
Retirement	\$	4,372,651	\$	4,689,112
Group Insurance		5,413,541		5,846,231
Social Security		4,026,189		4,251,655
Total, Estimated Allocations for Employee Benefits and Debt Service Appropriations Made				
Elsewhere in this Act	¢	13.812.381	Φ	14.786.998
LISCWIICIC III LIIIS ALL	LD LD	1.7.014701	LID.	17./00.770

1. Performance Measure Targets. The following is a listing of the key performance target levels for the Texas Southern University. It is the intent of the Legislature that appropriations made by this Act be utilized in the most efficient and effective manner possible to achieve the intended mission of the Texas Southern University. In order to achieve the objectives and service standards established by this Act, the Texas Southern University shall make every effort to attain the following designated key performance target levels associated with each item of appropriation.

	2026	2027
A. Goal: INSTRUCTION/OPERATIONS		
Outcome (Results/Impact):		
Percent of First-time, Full-time, Degree-seeking Freshmen		
Who Earn a Baccalaureate Degree within Six Academic Years	29%	32%
Percent of First-time, Full-time, Degree-seeking Freshmen		
Who Earn a Baccalaureate Degree within Four Academic Years	14%	16%
Persistence Rate of First-time, Full-time, Degree-seeking		
Freshmen Students after One Academic Year	75%	75%
Certification Rate of Teacher Education Graduates	100%	100%
Percent of Baccalaureate Graduates Who Are First Generation		
College Graduates	40.7%	40.7%
Percent of Incoming Full-time Undergraduate Transfer		
Students Who Graduate within Four Years	55%	56%
Percent of Incoming Full-time Undergraduate Transfer		
Students Who Graduate within Two Years	36%	37%
Percent of Lower Division Semester Credit Hours Taught by		
Tenured or Tenure-Track Faculty	27%	27%
State Licensure Pass Rate of Law Graduates	71%	71%
State Licensure Pass Rate of Pharmacy Graduates	87%	87%
Dollar Value of External or Sponsored Research Funds (in		
Millions)	7	7
A.1.1. Strategy: OPERATIONS SUPPORT		
Efficiencies:		
Administrative Cost as a Percent of Total Expenditures	10.9%	10.9%
Average Cost of Resident Undergraduate Tuition And Fees		
For 15 Semester Credit Hours	4,586.65	4,586.65
Explanatory:		
Average Student Loan Debt	32,492	32,492
Percent of Students with Student Loan Debt	80%	80%
Average Financial Aid Award Per Full-Time Student	15,847	15,847
Percent of Full-Time Students Receiving Financial Aid	95.5%	95.5%

- **32. Thurgood Marshall School of Law.** In addition to monies from the General Revenue Funds identified above for the operation and maintenance of the Thurgood Marshall School of Law, all tuition and fee revenues generated through enrollment in the School of Law, including Texas Public Education Grants and Emergency Loans under Education Code, Chapter 56 (Student Financial Aid Assistance), shall be allocated for use by the School of Law and may only be expended for purposes related to the operation and maintenance of the School of Law and its students.
- **43. Governing Board.** Out of the funds appropriated above, an amount not to exceed \$30,000 in each year of the biennium shall be for all expenses associated with the governing board's duties including, but not limited to: travel, entertainment, lodging, and expenses of state employees who provide services for the governing board.

A separate record of the board's expenditures shall be kept and retained in the same manner as the fiscal records of the institution(s) the board governs. No funds may be used for the governing board's expenses except for the specific amounts designated above. Funds appropriated for the governing board's expenses may be used for any other purpose covered by this Act.

**54. Academic Development Initiative.** Funds appropriated above in Strategy D.1.1, Academic Development Initiative, in the amount of \$13,990,262 in fiscal year 20242026 and \$13,990,262 in

### **TEXAS SOUTHERN UNIVERSITY**

(Continued)

fiscal year 20252027, are to be used for (1) proven academic success programs; (2) existing graduate programs; (3) undergraduate education; and (4) initiatives to target enrollment growth. The University shall submit to the Texas Southern University Board of Regents, the Texas Higher Education Coordinating Board, the Legislative Budget Board, and the Governor a report describing the use of the funds appropriated that states the goals to be achieved through use of the funds and established timelines and milestones for showing progress in meeting the goals. The report shall include proposed actions to be taken in the event a milestone is not met. The report shall be due with the submission of the Legislative Appropriations Request in a format prescribed by the Legislative Budget Board and which documents the year the funding was established, the mission of programs funded with the appropriation, major accomplishments achieved, future goals, and the impact on programs should funding be discontinued. Any unexpended balances as of August 31, 20242026, (estimated to be \$0) appropriated by the Legislature for the Academic Development Initiative, are appropriated to Texas Southern University for the fiscal year beginning September 1, 20242026.

### TEXAS TECH UNIVERSITY SYSTEM ADMINISTRATION

	For the Year August 31, 2026	s Ending August 31, 2027	
Method of Financing: General Revenue Fund	\$ 1,299,600	\$ 1,299,600	
Total, Method of Financing	\$ 1,299,600	\$ 1,299,600	
This bill pattern represents an estimated 4.6% of this agency's estimated total available funds for the biennium.			
Number of Full-Time-Equivalents (FTE)- Appropriated Funds	74.3	74.3	
Items of Appropriation:  A. Goal: INSTRUCTION/OPERATIONS Provide Instructional and Operations Support.  A.1.1. Strategy: SYSTEM OFFICE OPERATIONS	\$ 1,299,600	\$ 1,299,600	
<b>Grand Total</b> , TEXAS TECH UNIVERSITY SYSTEM ADMINISTRATION	<u>\$ 1,299,600</u>	\$ 1,299,600	
<b>Object-of-Expense Informational Listing:</b> Salaries and Wages	\$ 1,299,600	\$ 1,299,600	
Total, Object-of-Expense Informational Listing	\$ 1,299,600	\$ 1,299,600	
Estimated Allocations for Employee Benefits and Debt Service Appropriations Made Elsewhere in this Act: Employee Benefits			
Retirement Group Insurance Social Security	\$ 583,196 955,461 434,539	\$ 655,096 1,031,897 458,873	
Subtotal, Employee Benefits	\$ 1,973,196	\$ 2,145,866	
Debt Service Lease Payments	<u>\$ 384,015</u>	\$ 412,923	
Total, Estimated Allocations for Employee Benefits and Debt Service Appropriations Made Elsewhere in this Act	<u>\$ 2,357,211</u>	\$ 2,558,789	

1. Governing Board. Out of the funds appropriated above, an amount not to exceed \$125,000 in each year of the biennium shall be for all expenses associated with the governing board's duties including, but not limited to: travel, entertainment, lodging, and expenses of state employees who provide services for the governing board.

# General Academic Institutions Summary of Budget Recommendations - House

Page III-83
Colin Brock, LBB Analyst

Method of Financing	2024-25 Base	2026-27 Recommended	Biennial Change (\$)	Biennial Change (%)
General Revenue Funds	\$8,042,266,876	\$6,671,563,055	(\$1,370,703,821)	(17.0%)
GR Dedicated Funds	\$2,431,583 <i>,775</i>	\$2,372,903,597	(\$58,680,178)	(2.4%)
Total GR-Related Funds	\$10,473,850,651	\$9,044,466,652	(\$1,429,383,999)	(13.6%)
Federal Funds	\$61,033,089	\$0	(\$61,033,089)	(100.0%)
Other	\$7,936,694	\$7,824,326	(\$112,368)	(1.4%)
All Funds	\$10,542,820,434	\$9,052,290,978	(\$1,490,529,456)	(14.1%)

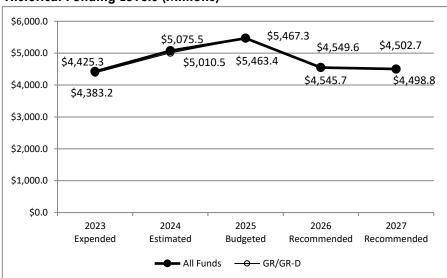
	FY 2025	FY 2027	Biennial	Percent
	Budgeted	Recommended	Change	Change
FTEs	46,289.8	44,700.9	(1,588.9)	(3.4%)

### Agency Budget and Policy Issues and/or Highlights

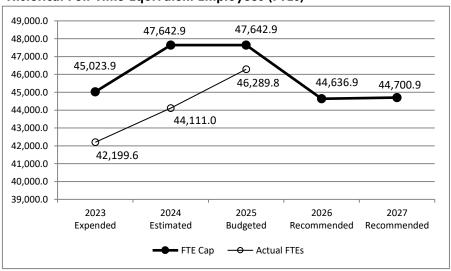
Senate Bill 30, 88th Legislature, Regular Session, appropriated \$703.7 million in General Revenue for one-time funding to the General Academic Institutions (GAIs), Lamar State Colleges (LSCs), and Texas State Technical Colleges (TSTCs). Most of this funding was carried into the 2024-25 biennium and is reflected in comparisons throughout this document.

Full-Time-Equivalent Employees for FY 2026-27 reflect funding changes based on recommendations using FY 2025 budgeted FTEs as the base amounts. See Fiscal and Policy Issues section for more information on FTE methodology for GAIs, TSTCs, and LSCs.

### **Historical Funding Levels (Millions)**



### Historical Full-Time-Equivalent Employees (FTEs)



# General Academic Institutions, Lamar State Colleges, and Texas State Technical Colleges Summary of Funding Changes and Recommendations - House

	Funding Changes and Recommendations for the 2026-27 Biennium compared to the 2024-25 Base Spending Level (in millions)		GR-Dedicated	Federal Funds	Other Funds	All Funds
SI	GNIFICANT Funding Changes and Recommendations (each issue is explained in Section 3):					
A)	Increase in General Revenue to increase rate for the LSC I&O formula.	\$24.2	\$0.0	\$0.0	\$0.0	\$24.2
В)	Increase in General Revenue to maintain rates in Texas Research University Fund (TRUF), National Research Support Fund (NRSF), and Comprehensive Research Fund (CRF) research formulas.	\$39.1	\$0.0	\$0.0	\$0.0	\$39.1
C)	General Revenue-Dedicated amounts reflect changes in estimated tuition collections and expenditures across all institutions. Institutions' tuition expenditures in FY 2024-25 exceeded appropriations, increasing the base by \$246.9 million. Estimated tuition collections and expenditures increased by \$193.4 million for 2026-27, resulting in an estimated decrease of \$53.5 million from the 2024-25 biennium. This includes amounts for formula, Texas Public Education Grants, Staff Group Insurance, and Organized Activities.	\$0.0	(\$53.5)	\$0.0	\$0.0	(\$53.5)
D)	Decrease in General Revenue, mostly comprised of \$10.0 million decrease to adjust GAI Instruction & Operations (I&O) Weight Matrix and Rate and one-time and start-up non-formula support item funding for 2024-25, including supplemental funding appropriated in Senate Bill 30, 88th Legislature, Regular Session, but also including funding transferred between strategies.	(\$1,048.3)	\$0.0	\$0.0	\$0.0	(\$1,048.3)
E)	Decrease in General Revenue for Capital Construction Assistance Project (CCAP) debt service, the majority of which were authorized in Senate Bill 52, 87th Legislature, 3rd Called Session.	(\$25.1)	\$0.0	\$0.0	\$0.0	(\$25.1)
F)	Decrease in General Revenue due to reductions in Institutional Enhancement across all General Academic Institutions.	(\$360.6)	\$0.0	\$0.0	\$0.0	(\$360.6)
0	OTHER Funding Changes and Recommendations (these issues are not addressed in Section 3):					
G)	Board Authorized Tuition (BAT) amounts reflect changes in estimated tuition collections from graduate students and expenditures of these funds across all institutions. Institutions' BAT expenditures in FY 2024-25 exceeded appropriations, increasing the base by \$5.6 million. Estimated tuition collections and expenditures decreased by \$6.1 million for 2026-27, resulting in a net decrease of \$11.7 million from the 2024-25 biennium.	\$0.0	(\$11. <i>7</i> )	\$0.0	\$0.0	(\$11. <i>7</i> )

# General Academic Institutions, Lamar State Colleges, and Texas State Technical Colleges Summary of Funding Changes and Recommendations - House

	Funding Changes and Recommendations for the 2026-27 Biennium compared to the 2024-25 Base Spending Level (in millions)	General Revenue	GR-Dedicated	Federal Funds	Other Funds	All Funds
F	Decrease in one-time Federal Funding appropriated during the 87th Legislature and carried forward into FY 2024-25.	\$0.0	\$0.0	(\$61.0)	\$0.0	(\$61.0)
I	Increase in estimated other General Revenue-Dedicated funds at Midwestern State University, Prairie View A&M University, Sam Houston State University, and Texas A&M University at Galveston.	\$0.0	\$6.5	\$0.0	\$0.0	\$6.5
J	) Increase in estimated Other Funds from the License Plate Trust and Tobacco Fund.	\$0.0	\$0.0	\$0.0	(\$0.1)	(\$0.1)

TOTAL SIGNIFICANT & OTHER Funding Changes and Recommendations (in millions)	(\$1,370.7)	(\$58.7)	(\$61.0)	(\$0.1)	(\$1,490.5)
SIGNIFICANT & OTHER Funding Increases	\$63.3	\$6.5	\$0.0	\$0.0	\$69.8
SIGNIFICANT & OTHER Funding Decreases	(\$1,434.0)	(\$65.2)	(\$61.0)	(\$0.1)	(\$1,560.3)

NOTE: Totals may not sum due to rounding.

# General Academic Institutions, Lamar State Colleges, and Texas State Technical Colleges Selected Fiscal and Policy Issues - House

1. Funding Overview for General Academic Institutions (GAIs). GAIs receive appropriations through five primary funding categories: formula funding, nonformula support (formerly special items), Capital Construction Assistance Projects (CCAP) Revenue Bonds debt service, research funding, and other nonformula items. Approximately 70% of funds appropriated to institutions is through the two main formulas and their supplements – the Instruction and Operations (I&O) formula, the Infrastructure formula, the Teaching Experience Supplement, and the Small Institution Supplement. These formulas provide for faculty salaries, departmental operating expenses, library resources, instructional administration, research enhancement, student services, institutional support, facility maintenance and operations, and utilities. Unlike other state agencies, institutions of higher education are not bound to spend appropriations within the specified strategy as appropriations are provided to GAIs as lump sum amounts.

Appropriations for GAIs are composed primarily of General Revenue and General Revenue-Dedicated (GR-D) funds, the latter of which are primarily estimated statutory tuition and fee revenue. Because GR-D appropriations for statutory tuition are estimated, institutions may collect a different amount and adjust spending to the revenue collected. GAIs also collect non-appropriated funds including designated funds (e.g. designated tuition, interest on local funds, restricted funds, earnings on endowments, contracts, grants and gifts), and auxiliary income. These funds are not appropriated by the General Appropriations Act (GAA).

2. **2024-25 Funding Decisions.** The Eighty-eighth Legislature increased funding for General Academic Institutions (GAIs), Lamar State Colleges (LSCs), Texas State Technical Colleges (TSTCs), and component system offices in the 2024-25 biennium by \$1,660.9 million in All Funds from the 2022-23 biennium.

	2022-23 Appropriations	2024-25 Appropriations	Biennial Increase/(Decrease) of GR	Biennial Increase/(Decrease) of GR-D/OF	Total Biennial Increase/(Decrease)
GAI I&O Formula Funding	\$4,406.9 million	\$4,620.1 million	\$220.3 million	(\$7.1 million)	\$213.2 million
Lamar State Colleges I&O Funding	\$58.5 million	\$73.1 million	\$14.6 million	N/A	\$14.6 million
Texas State Technical Colleges I&O Funding	\$139.8 million	\$190.2 million	\$50.4 million	N/A	\$50.4 million
Infrastructure Formula	\$862.5 million	\$898.1 million	\$43.5 million	(\$8.0 million)	\$35.5 million
CRU Formula Funding <sup>1</sup>	\$0.0 million	\$71.5 million	\$71.5 million	N/A	\$71.5 million
CCAP Debt Service <sup>2</sup>	\$919.6 million	\$1,023.1 million	\$103.5 million	N/A	\$103.5 million
Nonformula Support <sup>3</sup>	\$811.0 million	\$2,000.0 million	\$1,189.0 million	N/A	\$1,189 million
Research Funding	\$278.5 million	\$362.9 million	\$84.4 million	N/A	\$84.4 million
Other Program Areas <sup>4</sup>	\$1,040.1 million	\$938.8 million	(\$3.4 million)	(\$97.9 million)	(\$101.3 million)
Total Funding	\$8,516.9 million	\$10,177.8 million	\$1,773.8 million	(\$113.0 million)	\$1,660.9 million

- 1. Comprehensive Regional University Performance-based Funding for At-risk Students (CRU) was established as a new formula by the 88th Legislature.
- 2. CCAP Debt Service for 2022-25 includes funding appropriated by SB 8, Eighty-seventh Legislature, Third Called Session, 2021.
- 3. Nonformula Support for 2024-25 includes funding appropriated by SB 30, Eighty-eighth Legislature, Regular Called Session, 2023.
- 4. Examples include Board Authorized Tuition, Texas Public Education Grants (TPEG), Staff Group Insurance, Facilities Leases, and programs funded at System Offices.

  Note: Amounts above include FY 2023 appropriations from SB 30, Eighty-eighth Legislature, Regular Called Session, 2023, under 2024-25 appropriations due to institutions spending most or all funding within the 2024-25 biennium.

3. **2026-27 Recommended Formula Funding for GAIs, LSCs, and TSTCs.** Recommendations include \$4,474.2 million in General Revenue and \$1,500.2 million in General Revenue — Dedicated for the GAI, TSTC, and LSC formulas in the 2026-27 biennium, an increase of \$12.1 million in General Revenue and an increase of \$180.8 million in General Revenue — Dedicated from 2024-25 appropriations.

GAI formula amounts are impacted by enrollment increases resulting in greatly increased statutory tuition over 2024-25 projected amounts and moderate increases in the primary drivers: weighted semester credit hours (WSCH) and predicted square feet (PSF). The LSC Instruction and Operation formula is impacted by an increase in contact hours. TSTCs saw a decline in their Returned Value (RTV) formula due to a recommended change in the base wage calculation, which will be discussed later in this packet. The TSTCs and LSCs do not contribute statutory tuition to offset General Revenue in the I&O formula as do the GAIs, and only 10% of statutory tuition generated by the LSCs and TSTCs contributes to the Infrastructure Formula. Allocations can be seen in Appendices 1 through 5.

Formula funding is calculated using an All Funds methodology. Statutory tuition is estimated using data provided by each institution and the Coordinating Board and is included first in allocations of formula funds across institutions.

- a) **Tuition Estimate Methodology**. As part of the statutory tuition estimate, the Legislative Budget Board (LBB) uses Semester Credit Hour (SCH) rate of change over the base period: the fall, spring, and summer prior to the legislative session. Current methodology aggregated changes in resident and non-resident SCHs for the purpose of estimating statutory tuition growth, which factor into the I&O and Infrastructure formulas. The Formula Advisory Committee requested changing this methodology by using actual tuition data from the previous base year rather than the LBB forecast. While the current methodology has historically trended closer to actual tuition received by the institutions, moving to an actual tuition methodology would be in line with the Health Related Institution (HRI) formulas and provide better predictability for institutions. Additionally, making this change for the 2026-27 biennium better accommodates for the circumstances the institutions faced following bounce back enrollment growth following the COVID-19 Pandemic, which makes future growth projections unreliable.
- b) **THECB Data and the "Spring Update"**. During the spring of a Legislative session year, the LBB receives updated data from the Coordinating Board for elements used in the calculation of the I&O and Infrastructure Support formulas as well as updated research expenditure information for the Comprehensive Regional University funding for at-risk students (CRU), the Texas Research University Fund, National Research Support Fund, and Comprehensive Research Fund. If the Legislature chooses to use updated data in the formulas, funding would be reallocated among institutions and an overall increase or decrease in funding could be required to maintain the rates included in these recommendations.
- General Academic Institutions (GAIs) Instruction and Operations (I&O) Formula The GAI I&O formula provides funding for faculty salaries, administrative expenses, student services, and other institutional support and is the largest source of formula funding for GAIs. Formula funding is allocated across institutions per weighted semester credit hour (SCH) with a 10% bonus for lower-level SCH taught by tenured or tenure-track instructors. Weighted semester hours (WSCH) increased from the 2024-25 biennium due to enrollment growth. In line with this enrollment growth, tuition greatly increased requiring less additional General Revenue to maintain rates even with the increase in WSCH. Additionally, recommendations for the GAI I&O formula includes Pharmacy funding for UT Tyler following the enactment of House Bill 1794, which removed the prohibition on formula funding for the program.

Based on Formula Advisory Committee recommendations, the cost weight matrix that is applied to the institutions' SCHs has been adjusted. As a reminder, the Higher Education Coordinating Board conducts a biennial cost expenditure study of all GAIs that draws on "all funds" expenses reported in the

institutions' annual financial reports to produce a relative weight "matrix" used in calculating the GAI I&O formula funding. This matrix can be found in Section 26 of Special Provisions Relating Only to State Agencies of Higher Education. In previous biennia, the matrix compared actual costs for all courses as compared to the cost of a lower-level liberal arts (LLLA) course. This means that the LLLA course weight was always 1.0. The new methodology included in recommendations would instead compare all course costs to the previous 5-year average LLLA cost. Because this new methodology factors in growth in costs over time, the LLLA course weight has increased to 1.1 and all other weights have increased accordingly, growing all weights by about 10%.

Recommendations include adjusting the 2024-25 rate by applying the new 2026-27 weight matrix to 2024-25 appropriations, resulting in a decrease in General Revenue of \$10.0 million.

GAI I&O Formula	2024-25 Appropriations	2026-27 Recommended	Biennial Increase/(Decrease)
General Revenue	\$3,506.3 million	\$3,496.4 million	(\$10.0 million)
General Revenue - Dedicated (770)	\$1,113.8 million	\$1,254.0 million	\$140.2 million
Annual Rate per Weighted SCH	\$59.08	\$55.15	(\$3.93)
Total WSCH	39,098,318	43,064,867	3,966,549

d) Lamar State Colleges (LSCs) - Instruction and Operations (I&O) Formula. The Lamar Institute of Technology, Lamar State College — Orange, and Lamar State College — Port Arthur comprise the group known as the "Lamar State Colleges" for formula purposes. I&O formula funding for the LSCs is allocated across institutions based on academic and vocational/technical contact hours. The LSCs experienced positive growth in contact hours over the base period. Recommendations increase 2024-25 rates for the LSC I&O Formula from \$8.16 to \$9.16 per contact hour as requested by the LSCs, requiring an additional \$22.1 million in General Revenue funds.

LSC I&O Formula	2024-25 Appropriations	2026-27 Recommended	Biennial Increase/(Decrease)
General Revenue	\$73.1 million	\$95.2 million	\$22.1 million
Rate per Contact Hour	\$8.16 (annually)	\$9.16 (annually)	\$1.00
Total Contact Hours	4,480,667	5,195,612	714,945

e) Texas State Technical Colleges (TSTCs) - Institution and Operations (I&O) Formula. TSTC's I&O formula uses the Returned-Value methodology adopted by the Eighty-third Legislature, 2013. The formula averages student wages over a five-year period from a cohort of students that have completed nine semester credit hours or more at a TSTC institution compared to federal minimum wage to determine the additional estimated direct and indirect value a TSTC graduate may generate for the state. Formula Advisory Committee Recommendations requested to change the base wage used to compare former TSTC student wages to the mean wage for high school graduates in Texas with no postsecondary education attainment.

Recommendations adopt the new base wage, which results in decreased Returned Value generated by graduates of TSTCs. Recommendations maintain 2024-25 General Revenue in the TSTC I&O formula.

TSTC I&O Formula	2024-25 Appropriations	2026-27 Recommended	Biennial Increase/(Decrease)
General Revenue	\$190.2 million	\$190.2 million	\$0.0 million
Returned Value Rate	35.9%	46.4%	10.5%
Total Returned Value	\$529.8 million	\$409.4 million	(\$120.4 million)

f) Infrastructure Formula – GAIs, LSCs, and TSTCs. The Infrastructure (INF) formula for GAIs, TSTCs, and Lamar State Colleges provides funding for operations and maintenance as well as utilities. The formula is driven by Predicted Square Feet (PSF) as assessed by the Texas Higher Education Coordinating Board's Space Projection Model. Utilities costs are adjusted to reflect local utility rates relative to other institutions. Additionally, certain institutions with a headcount of less than 10,000 are eligible to receive a Small Institution Supplement.

Predicted Square Feet assessed to all institutions increased from the 2024-25 biennium, and as a result more funding is required to maintain rates. However, similar to the I&O formula, increases in estimated statutory tuition General Revenue-Dedicated funding make up much of the need to reach the previous rates. **Recommendations maintain 2024-25 General Revenue.** 

Infrastructure Formula	2024-25 Appropriations	2026-27 Recommended	Biennial Increase/(Decrease)
General Revenue	\$692.5 million	\$692.5 million	\$0.0 million
General Revenue - Dedicated (770)	\$205.6 million	\$246.2 million	\$40.6 million
Rate per PSF	\$5.75 (annually)	\$5.94 (annually)	\$0.19
Total PSF	73,119,582	74,224,885	1,105,273

4. Comprehensive Regional University Funding (CRU). The Eighty-seventh Legislature, Regular Session passed Senate Bill 1295 which allows for performance-based funding for institutions designated as a comprehensive, doctoral, or master's university under the coordinating board's accountability system. Senate Bill 1295 provides that each eligible institution may receive a base appropriation of \$500,000 or greater and \$1,000 or greater per at-risk degree awarded. While no appropriation was made during the regular session to fund the provisions of the bill, Senate Bill 8, Eighty-seventh Legislature, 3<sup>rd</sup> Called Session provided \$20.0 million in Coronavirus Relief Funds to the Higher Education Coordinating Board for this purpose. Senate Bill 8 funding provided a base of \$250,000 for each eligible institution and \$441 for each at-risk degree awarded. The Eighty-eighth Legislature, Regular Session established a more permanent methodology in line with statute and funded CRU with \$71.5 million in General Revenue with a base rate of \$500,000 per institution plus \$1,911 per at-risk degree awarded. See Appendix 7 for allocations. Recommendations maintain 2024-25 General Revenue and methodology.

Comprehensive Regional University Funding for At-risk Students	2024-25 Appropriations	2026-27 Recommended	Biennial Increase/(Decrease)
General Revenue Appropriations	\$71.5 million	\$71.5 million	\$0.0 million
Total At-Risk Degrees	30,352	30,192	(160)
Rate per At-Risk Graduate	\$1,911	\$1,921	\$10

- 5. **Research Funding.** The Legislature provides direct support for research to the institutions through various funding formulas for 1) the Texas Research University Fund (TRUF) to The University of Texas (UT) at Austin and Texas A&M University; 2) the National Research Support Fund (NRSF) to UT Arlington, UT Dallas, UT El Paso, and UT San Antonio; and 3) the Comprehensive Research Fund (CRF) for institutions not eligible for TRUF or NRSF. **Recommendations maintain funding rates from the 2024-25 biennium requiring an additional \$34.1 million in General Revenue.** See Appendix 6 for allocations.
  - a) The **Texas Research University Fund (TRUF)** appropriation is provided directly to institutions based on the allocation defined in Education Code, Section 62.053. Allocations are based on each eligible institution's share of the 3-year average of total research expenditures. **Total Research expenditures** increased by \$134.4 million requiring an additional \$13.3 in General Revenue to maintain rates from the 2024-25 biennium.

Texas Research University Fund	2024-25 Appropriations	2026-27 Recommended	Biennial Increase/(Decrease)
General Revenue Appropriations	\$156.9 million	\$170.2 million	\$13.3 million
Total Research Expenditures	\$1,586.3 million	\$1,720.6 million	\$134.4 million

Rate per \$10 million Expenditure	9.9%	9.9%	0.0%

b) Formerly the Core Research Support Fund, the **National Research Support Fund (NRSF)** appropriation is provided directly to institutions based on the allocation defined in Education Code, Section 62.13. Allocations are based in part on each eligible institution's share of the 3-year average of federal and private research expenditures for all eligible institutions. The fund name, eligibility, and allocation methodology were amended by the Eighty-eighth Legislature, Regular Session, 2023, through the enactment of House Bill 1595. UT Arlington, UT Dallas, UT El Paso, and UT San Antonio are all eligible to receive this funding, and the previously eligible University of Houston, University of North Texas, Texas Tech University, and Texas State University, are now eligible for the Texas University Fund.

To be eligible for the NRSF, an institution must be entitled to participate in funding from the Available University Fund, have spent a three-year average of at least \$20.0 million in federal and private research funds, and have awarded a three-year average of at least 45 research doctoral degrees. Funding is allocated accordingly: 85.0 percent of the total amount is allocated based on an institution's proportionate share of the total three-year average of research funds; and 15.0 percent is allocated based on an institution's proportionate share of the total three-year average of research doctoral degrees awarded. Based on preliminary fiscal year 2024 data from THECB, UT RGV is approaching eligibility to receive funding and likely to be determined eligible when certified data is available in Spring 2025. Total federal and private research expenditures increased by \$21.7 million, and total doctoral degrees awarded decreased by 25 requiring an additional \$14.7 million in General Revenue to maintain rates from the 2024-25 biennium.

National Research Support Fund	2024-25 Appropriations	2026-27 Recommended	Biennial Increase/(Decrease)
General Revenue Appropriations	\$175.0 million	\$189.7 million	\$14.7 million
Total Research Expenditures	\$258.1 million	\$279.8 million	\$21.7 million
Total Research Doctoral Degrees Awarded	708	683	(25)
Rate	57.6%	57.6%	0.0%

c) The Comprehensive Research Fund (CRF) appropriation is provided directly to institutions based on the allocation defined in Education Code, Section 62.095. Allocations are based on each eligible institution's share of the 3-year average of federal and private research expenditures for all eligible institutions. Total research expenditures increased by \$18.7 million requiring an additional \$6.1 million in General Revenue to maintain rates from the 2024-25 biennium.

Comprehensive Research Fund	2024-25 Appropriations	2026-27 Recommended	Biennial Increase/(Decrease)
General Revenue Appropriations	\$31.0 million	\$37.1 million	\$6.1 million
Total Research Expenditures	\$94.4 million	\$113.1 million	\$18.7 million
Rate	32.8%	32.8%	0.0%

6. **Nonformula Support Items Funding.** Recommendations largely maintain General Revenue appropriations for nonformula support items funding for GAIs and System Offices except for funding projects identified as one-time funding, including Senate Bill 30 appropriations, reductions in start-up funding, and removal of Institutional Enhancement funding for GAIs. **Recommendations include \$662.8 million in General Revenue**, a decrease of \$1,319.2 million from the 2024-25 biennium.

Nonformula Support Items	2024-25 Appropriations	2026-27 Recommended	Biennial Increase/(Decrease)
General Revenue	\$1,982.0 million	\$662.8 million	(\$1319.2 million)

General Revenue - Dedicated	\$17.2 million	\$17.2 million	\$0.0
Other Funds	\$0.9 million	\$0.9 million	(\$0.1 million)

a) One-time Funding. Seven institutions received funding determined to be for one-time projects. Recommendations remove funding for all one-time items impacting the following institutions:

Institution	Appropriation	Purpose
UT Austin	\$18,771,078	Texas Digital Molten Salt Reactor
UT Austin	\$440,000,000	Texas Institute for Electronics
UT Austin	\$8,000,000	Texas Science & Natural History Museum
UT El Paso	\$250,000	Law School Planning Study
Stephen F. Austin University	\$19,000,000	Capital Renewal and Modernization
TAMU System Administration	\$226,400,000	Advanced Technologies
TAMU	\$200,000,000	Space Facilities
Lamar University	\$10,000,000	Disaster Mitigation & Renewal
Lamar State College — Port Arthur	\$5,000,000	Disaster Mitigation & Renewal
Lamar Institute of Technology	\$4,000,000	Disaster Mitigation & Renewal
Lamar State College - Orange	\$6,500,000	Disaster Mitigation & Renewal

- b) **Texas A&M University Space Facilities.** TAMU was appropriated \$200.0 million in General Revenue funding to support the construction of facilities to support the Texas Aerospace Research and Space Economy Consortium. Recommendations include unexpended balance authority (estimated to be \$88.0 million) to complete the project in the 2026-27 biennium.
- c) **Sul Ross State University Borderlands Research Institute**. Recommendations include \$8.0 million in General Revenue funding to support the Borderlands Research Institute at Sul Ross State University.
- d) **UT Austin Clements Center**. Recommendations include \$12.1 million in General Revenue funding to support the Clements Center at UT Austin.
- e) Institutional Enhancement. Recommendations include a \$423.1 million General Revenue funding decrease across all GAIs for Institutional Enhancement.
- 7. Capital Construction Assistance Projects Revenue Bonds (CCAPS). Senate Bill 52, Eighty-seventh Legislature, Third Called Session, 2021, changed the name of tuition revenue bonds to Capital Construction Assistance Projects and authorized \$3.3 billion in bonds for projects at institutions of higher education, \$2.6 billion of which were for GAIs, LSCs, and TSTCs. Senate Bill 8, Eighty-seventh Legislature, Third Called Session, 2021, appropriated \$325.0 million in Coronavirus Relief Funds for debt service on the projects authorized in Senate Bill 52, \$259.3 million of which were allocated to the GAIs, LSCs, and TSTCs and were included in base appropriations for the 2024-25 biennium. Recommendations include a reduction of \$36.3 million in General Revenue below 2024-25 appropriated amounts as debt service is paid down.
- 8. **FTE Methodology.** Base amounts of full-time equivalent (FTE) employees at institutions are set at the 2025 budgeted amounts for each institution as reported to the State Auditor's Office (SAO). Recommendations include adjusting FTEs for each institution in proportion to the increase or decrease in total funding for the 2026-27 biennium. The FTE cap would be increased/decreased by the lower of 1.0 additional FTE for every \$100,000 (GAIs) or \$90,000 (LSCs and TSTCs) change between 2024-25 and 2026-27 or the amount requested for nonformula support items which are appropriated to the institution. Funding for capital projects is not included in FTE calculations.

Additionally, all seven Systems have requested to amend Article IX, Section 6.10, Limitation on State Employee Levels, to provide regulatory relief related to FTE reporting required by the GAA. Currently, institutions receive funding outside of their individual bill patterns that are often used to pay for FTEs which are included in SAO FTE reports. This funding includes various grants from THECB, constitutional and statutory funds such as the Available University Fund, Higher Education Fund, Texas University Fund, and Texas Child Mental Health Care Consortium funding. However, because there is no longer a provision to exceed FTE caps in Article IX, institutions cannot submit requests to exceed their FTE caps set within their bill patterns in the GAA. To account for this, **Recommendations include moving FTE amounts listed in the bill pattern into the Informational Listing of Appropriated Funds riders within each institution's bill pattern.** This would establish more flexibility for the institutions to utilize funding not included within their bill patterns for FTEs and decrease the administrative burden for each institution. Additionally, this change would align with the current practice of providing institutions with funding flexibility for appropriations between strategies.

- 9. Higher Education Affordability. The Eighty-eighth Legislature, Regular Session, 2023, increased formula appropriations by \$263.8 million in General Revenue funds compared to the 2022-23 biennial appropriations for the I&O and INF formulas for the General Academic institutions. This increase was part of a contingency funding package stipulated in the Eighty-eighth Legislature, General Appropriations Act, Article III, Special Provisions Relating Only to Agencies of Higher Education, Section 58, Higher Education Affordability, in which the Legislature increased funding to formulas, research, Higher Education Group Insurance, and Support for Military and Veterans Exemptions in exchange for institutions holding resident undergraduate tuition constant through the end of fiscal year 2025. Institutions have submitted certifications that requirements have been met and have requested deletion of the rider. Recommendations include deletion of the Higher Education Affordability rider due to the one-time nature of the provisions, but add a new rider establishing the intent of the Legislature that certain institutions adopt policies to maintain total resident undergraduate academic costs at currently approved levels for the next two academic years and submit to LBB a letter from the Board of Regents certifying such by September 1, 2025.
- 10. **University of Houston College of Optometry.** The University of Houston is currently the only institution with a College of Optometry. The institution is requesting formula funding to support the program at the HRI I&O weight of 4.753 per Full-time Student Equivalent, which would be in line with the current Medical and Podiatry weights in the HRI formula. Currently, the program receives funding through the GAI I&O formula at a weight of 5.70 per WSCH. Recommendations include \$9.8 million in funding for Optometry at UH. If this request were adopted, it would cost \$74.9 million in additional funding. This request is not included in recommendations.
- 11. Texas State School Safety Center and Advanced Law Enforcement Rapid Response Training (ALERRT) at Texas State University. Texas State University received \$35.0 million to support the School Safety Center and ALERRT for the 2024-25 biennium. Recommendations include \$1.4 million in additional funding for the School Safety Center and \$1.4 million for ALERRT to maintain, refine, and expand the initiatives.
- 12. **Texas A&M University Commerce Name Change.** On September 24, 2024, the Texas A&M University System adopted to change the name of Texas A&M University Commerce to East Texas A&M University. Given this is the new formal name for the institution and does not contradict with statute, **Recommendations** include adjusting all references, including the bill pattern name for the institution, to the new formal name of East Texas A&M University.

11

# General Academic Institutions, Lamar State Colleges, and Texas State Technical Colleges Rider Highlights - House

### The University of Texas (UT) System Administration

**New Riders** 

1. Rider 6, TRC4. Rider grants explicit authority related to the transfer of funds for the Trauma Research and Combat Care Collaborative (TRC4).

### UT - Arlington

No Significant Rider Changes.

### UT - Austin

**Modification of Existing Riders** 

- 1. Rider 6, College of Fine Arts. Rider updated to reflect new strategy for funding support for the College of Fine Arts UTeach Initiative.
- 2. Rider 8, Marine Science Institute. Rider updated to reflect total funding for the Marine Science Institute and remove language that is no longer relevant.
- 3. Rider 12, Center for Societal Impacts Heart Galleries. Rider updated to provide unexpended balance authority.

**New Riders** 

1. Rider 11, Clements Center. New rider added to reflect Clements Center funding included in recommendations.

### UT - Dallas

No Significant Rider Changes.

### UT - El Paso

**Deleted Riders** 

- 1. Rider 4, Permanent Endowment Fund. UTEP is the only institution that receives tobacco funds that has this rider. Recommend deletion for consistency.
- 2. Rider 6, Law School Planning Study. Study has been completed.

### UT - Permian Basin

No Significant Rider Changes.

### UT - Rio Grande Valley

No Significant Rider Changes.

### UT - San Antonio

No Significant Rider Changes.

### UT - Tyler

No Significant Rider Changes.

### Stephen F. Austin State University

**Deleted Rider** 

1. Rider 2, Governing Board. The Institution is now under The UT System governing board, so the rider is no longer relevant.

### Texas A&M University (TAMU) System Administration

No Significant Rider Changes.

### **TAMU**

**New Riders** 

1. **Rider 3, Construction of Facilities Adjacent to the Johnson Space Center Unexpended Balances.** New rider added to provide UB authority for the Johnson Space Center funding appropriated during the 88<sup>th</sup> Legislative Session.

### TAMU - Galveston

**New Riders** 

1. Rider 3, Oyster Sales Account Funds. New rider added to provide additional authority for the GR-D Oyster Sales Account No. 5022.

### Prairie View A&M University

**Modification of Existing Riders** 

1. Rider 5, Office of International Affairs. Rider updated to reflect new strategy for funding support for the Office of International Affairs.

### **Tarleton State University**

No Significant Rider Changes.

### TAMU - Central Texas

No Significant Rider Changes.

### TAMU - Corpus Christi

No Significant Rider Changes.

### TAMU - Kingsville

No Significant Rider Changes.

### TAMU - San Antonio

No Significant Rider Changes.

### Texas A&M International University

No Significant Rider Changes.

### West Texas A&M University

No Significant Rider Changes.

### East Texas A&M University

**Modification of Existing Riders** 

- 1. Rider 2, Performance Measure Targets. Change all references to TAMU Commerce to East Texas A&M University.
- 2. Rider 3, Institute for Competency-Based Education. Change all references to TAMU Commerce to East Texas A&M University.

### TAMU - Texarkana

No Significant Rider Changes.

### University of Houston (UH) System Administration

No Significant Rider Changes.

UH

No Significant Rider Changes.

UH - Clear Lake

No Significant Rider Changes.

UH - Downtown

No Significant Rider Changes.

UH - Victoria

No Significant Rider Changes.

### University of North Texas (UNT) System Administration

No Significant Rider Changes.

UNT

No Significant Rider Changes.

UNT - Dallas

No Significant Rider Changes.

**Texas Southern University** 

No Significant Rider Changes.

Texas Tech University (TTU) System Administration

No Significant Rider Changes.

TTU

No Significant Rider Changes.

**Angelo State University** 

No Significant Rider Changes.

Midwestern State University

No Significant Rider Changes.

Texas Woman's University (TWU) System Administration

No Significant Rider Changes.

### TWU

**Modification of Existing Special Provisions Rider** 

1. Special Provisions, Section 17, System Offices Funding Authorized. Provide transfer authority between TWU System and components to align with other system offices.

### **Texas State University System Administration**

**New Riders** 

1. Rider 4, Aircraft Authorized. New rider added providing authorization to acquire, operate, and maintain one passenger airplane.

### **Lamar University**

No Significant Rider Changes.

### Sam Houston State University

No Significant Rider Changes.

### **Texas State University**

**New Riders** 

- 1. Rider 4, Texas School Safety Center. New rider added reflecting additional recommended funding.
- 2. Rider 5, ALERRT Center. New rider added reflecting additional recommended funding.

### **Sul Ross State University**

No Significant Rider Changes.

### Sul Ross State University - Rio Grande Valley

No Significant Rider Changes.

### Lamar State College - Orange

No Significant Rider Changes.

### Lamar Institute of Technology

No Significant Rider Changes.

### Lamar State College - Port Arthur

No Significant Rider Changes.

### Texas State Technical College (TSTC) System Administration

No Significant Rider Changes.

### TSTC - Harlingen

No Significant Rider Changes.

### TSTC - West Texas

No Significant Rider Changes.

### TSTC - Marshall

No Significant Rider Changes.

### TSTC - Waco

No Significant Rider Changes.

### TSTC - Fort Bend County

No Significant Rider Changes.

### TSTC - North Texas

No Significant Rider Changes.

### TSTC - East Williamson County

**New Riders** 

- 1. **Rider 1, Informational Listing of Appropriated Funds.** TSTC East Williamson County was established as a separate campus by the 88th, Legislature and will now have a bill pattern.
- 2. **Rider 2, Performance Measure Targets.** TSTC East Williamson County was established as a separate campus by the 88th, Legislature and will now have a bill pattern.

## The following riders include recommendations to remove obsolete language, make conforming changes such as updating fiscal years and amounts to reflect funding recommendations, and clarify deadlines:

UT System Administration – Rider 3, Rider 4, Rider 5; UT Arlington – Rider 6, Rider 7, Rider 8, Rider 9; UT Austin – Rider 3, Rider 6, Rider 7, Rider 8, Rider 9, Rider 10, Rider 11, Rider 12; UT Dallas – Rider 3, UT El Paso – Rider 3, Rider 5; UT Rio Grande Valley – Rider 3; UT Permian Basin – Rider 4, Rider 5, Rider 6; UT San Antonio – Rider 3, Rider 4, Rider 5, Rider 6; UT Tyler – Rider 3, Rider 4; Stephen F. Austin State University – Rider 4, Rider 5, Rider 6; TAMU System Administration – Rider 3; TAMU – Rider 3, Rider 4; Prairie View A&M University – Rider 4, Rider 5, Rider 6, Rider 7, Rider 8; Tarleton State University – Rider 4, Rider 6, Rider 7, Rider 8; Tarleton State University – Rider 3, Rider 4, Rider 5; TAMU Corpus Christi – Rider 3, Rider 4, Rider 5, Rider 6; TAMU Kingsville – Rider 3; Texas A&M International University – Rider 3, Rider 4; West Texas A&M University – Rider 3; TAMU Texarkana – Rider 3, Rider 5, Rider 6, Rider 7; UH System Administration – Rider 4; UH – Rider 4, Rider 5, Rider 6; UH Clear Lake – Rider 4, Rider 5; UH Downtown – Rider 3; UH Victoria – Rider 4; UNT – Rider 5; UNT Dallas – Rider 4, Rider 5, Rider 6, Rider 7; Texas Southern University – Rider 3, Rider 4, Rider 5, Rider 6, Rider 7; Lamar Institute of Technology – Rider 3, Rider 4, Rider 5; Lamar State College Orange – Rider 3, Rider 4, Rider 5, Rider 6, Rider 7; Texas State University – Rider 3, Rider 4, Rider 5, Rider 6, Rider 7; Rider 9, Rider 9, Rider 9, Rider 11.

### Law School Rider

		2026-	27 Biennial Total				
		GR & GR-D	All Funds	FTEs	Information Technology Involved?	Contracting Involved?	Estimated Continued Cost 2028-29
Insti	tution Exceptional Items Not Included (in institution priority order)						
The	University of Texas System Administration						
1)	Laredo Center Activity Expansion. Funding for the expansion of the Dementia Care research clinic operated by the Glenn Biggs Institute for Alzheimer's & Neurodegenerative Diseases.	\$1,408,000	\$1,408,000	0.0	No	No	\$1,408,000
2)	CCAP Debt Service - Laredo Education and Research Center. The exceptional item is for debt service for a new capital construction assistance project (CCAP). This project will be part of the UT Education and Research Center at Laredo.	\$8,720,000	\$8,720,000	0.0	No	No	\$8,720,000
	Rider Revisions Requested						
1)	HE Special Provisions, Section 14, Off Campus Instruction. UT System is requesting to add language that exempts programs taught by faculty members at the MITC in Laredo, operated by UT System, from the half-time requirements for faculty members as required by the rider.						
2)	HE Special Provisions, Section 56, Emerging Research Universities Research Funding. UT System is requesting to add language to reflect institutions eligible for the National Research Support Fund do not particiapte directly in the Available University Fund but rather receive support in the form of Permanent University Fund Bond Proceeds repaid from the AUF.						
3)	Article IX, Section 6.08(c), Benefits Paid Proportional by Method of Finance. UT System requests that language surrounding the local funds adjustment for benefits be clarified so as to include the Available University Fund (AUF).						
	Total - The University of Texas System Administration	\$10,128,000	\$10,128,000	0.0			\$10,128,000
The	University of Texas at Arlington		1		ı		
1)	<b>UTA West.</b> One-time startup funding from the Legislature to accelerate UT Arlington's expansion in Fort Worth and Parker County by hiring faculty, equipping lab and instructional space, and developing cutting-edge programs.	\$60,000,000	\$60,000,000	50.0	No	No	\$0

17

		2026-2	7 Biennial Total			Contracting Involved?	
		GR & GR-D	All Funds	FTEs	Information Technology Involved?		Estimated Continued Cost 2028-29
2)	Institute of Biomanufacturing and Precision Medicine for North Texas (IMPRINT). The institution is requesting funding and adoption of a new name, Institute of Biomanufacturing and Precision Medicine for North Texas (IMPRINT), for the item currently named BioHealth Innovation Institute. IMPRINT utilizes cross-disciplinary expertise and complex technologies to impact healthcare outcomes, while addressing workforce needs through research and professional training.  As part of this exceptional item, the institution is requesting to change the name of strategy, C.1.2, Health Innovation Institute to Institute of Biomanufacturing and Precision Medicine for North Texas (IMPRINT).	\$16,000,000	\$16,000,000	80.0	No	No	\$16,000,000
3)	Artificial Intelligence for Research and Innovation in Science and Engineering. Funding for the creation of an multidisciplinary center that uses artificial intelligence to increase the efficiency and productivity of traditional engineering processes as well as pioneer new innovations in engineering, especially manufacturing and transportation engineering.	\$20,000,000	\$20,000,000	10.0	No	No	\$20,000,000
4)	North Texas Water Institute. Funding for the creation of the North Texas Water Institute (NTWI) which aims to create a synergistic platform to tackle emerging challenges in water resources impacted by rapid population growth, urban development, and extreme weather in the Dallas-Fort Worth Metroplex.	\$16,000,000	\$16,000,000	10.0	No	No	\$16,000,000
5)	CCAP Debt Service -Fine Arts Building Renovation. The exceptional item is for debt service for a capital construction assistance project (CCAP) to renovate the Fine Arts Building.	\$20,210,000	\$20,210,000	0.0	No	No	\$20,210,000
)	CCAP Debt Service -UTA West - Building A. The exceptional item is for debt service for a new capital construction assistance project (CCAP) to construct a building, currently known as Building A on the UTA West Campus Development Plan.	\$22,230,000	\$22,230,000	0.0	No	No	\$22,230,00
	Total - The University of Texas at Arlington	\$154,440,000	\$154,440,000	150.0			\$94,440,00

		2026-	27 Biennial Total				
		GR & GR-D	All Funds	FTEs	Information Technology Involved?	Contracting Involved?	Estimated Continued Cost 2028-29
1)	Texas Momentum Beyond the Year of AI. The University is requesting one-time state support across six areas to place Texas at the forefront of Artificial Intelligence. These areas include: 1) Building the Foundation for AI Innovation (\$40 million), 2) Materials Discovery Center (\$30 million), 3) Quantum Metrology Lab (\$20 million), 4) Designing Fit-For-Purpose Human Centered Robots (\$30 million), 5) Texas Institute for Therapeutic Nanotechnology (TITAN) (\$26.5 million) and 6) Nuclear Energy Systems Efficiency Lab (\$13.5 million).	\$160,000,000	\$160,000,000	27.0	No	No	\$0
2)	CCAP - Materials Sciences Laboratory Space. The exceptional item is for debt service for a new capital construction assistance project (CCAP). The project will provide dedicated laboratory space for Materials Science Laboratory Space.	\$24,410,000	\$24,410,000	0.0	No	No	\$24,410,000
3)	CCAP - TIE Microelectronics & Engineering Research Center Cleanroom Expansion. The exceptional item is for debt service for a new capital construction assistance project (CCAP). The project would support the classroom expansion at the Texas Institute for Electronics (TIE)	\$26,160,000	\$26,160,000	0.0	No	No	\$26,160,000
	Rider Revisions Requested						
	<b>Revision: Rider 11, TexNet Seismic Monitoring.</b> UT Austin requests unexpended balance authority within the biennium.						
	Total - The University of Texas at Austin	\$210,570,000	\$210,570,000	27.0			\$50,570,000
The	University of Texas at Dallas						
	Fentanyl Detection Initiative. Funding to design, develop, and demonstrate highly specific handheld detectors capable of rapidly quantifying the amount of fentanyl in environmental and biological samples.	\$12,000,000	\$12,000,000	14.0	No	No	\$12,000,000
2)	Callier Mobile Audiology Clinic. Funding to establish a mobile audiology clinic to reduce healthcare disparities in communities with limited access to audiology services and improve language and literacy outcomes for deaf and hard of hearing children in the surrounding communities.	\$1,900,000	\$1,900,000	3.0	No	No	\$2,000,000
3)	Center for Advanced Pain Studies. Funding for the Center for Advanced Pain Studies, which is working to create non-opioid treatments for chronic pain and opioid epidemics.	\$12,000,000	\$12,000,000	14.0	No	No	\$12,000,000
4)	<b>Re-Engage UTD.</b> Funding to support a comprehensive strategy to re-enroll vulnerable students and to re-engage stop-out students to complete their degrees.	\$4,000,000	\$4,000,000	2.0	No	No	\$4,000,000

	Γ	2026-	27 Biennial Total				
		GR & GR-D	All Funds	FTEs	Information Technology Involved?	Contracting Involved?	Estimated Continued Cost 2028-29
5)	PTSD Innovations. Funding to bring advances for a novel therapy developed at The University of Texas at Dallas for chronic, treatment resistant PTSD that allows use of next-generation technology at home.	\$6,000,000	\$6,000,000	8.0	No	No	\$6,000,000
6)	CCAP Debt Service -Science, Technology, and Utility Facilities. The exceptional item is for debt service for a new capital construction assistance project (CCAP). Funding would support the construction of a new Multidisciplinary Science and Technology Building (MSTB) accompanied by a supplemental North Utility Plant.	\$26,160,000	\$26,160,000	0.0	No	No	\$26,160,000
	Total - The University of Texas at Dallas	\$62,060,000	\$62,060,000	41.0			\$62,160,000
TI.	University of Texas at El Paso						
	CCAP Debt Service -Student Success Building. The exceptional item is for debt service for a new capital construction assistance project (CCAP). Funding would support the construction of a new Student Success Building.	\$17,440,000	\$17,440,000	0.0	No	No	\$17,440,000
2)	Mining Engineering Program. Funding for a new mining engineering program.	\$20,000,000	\$20,000,000	4.0	No	No	\$20,000,000
	Total - The University of Texas at El Paso	\$37,440,000	\$37,440,000	4.0			\$37,440,000
The	University of Texas Rio Grande Valley						
1)	School of Optometry. Funding to establish and operate a School of Optometry and the Doctor of Optometry (OD) degree program.	\$10,000,000	\$10,000,000	22.0	No	No	\$10,000,000
2)	Institutional Enhancement. Funding for eight degree programs within its Institutional Enhancement line item. These degree programs include five PhD programs and three doctoral professional programs.	\$6,900,000	\$6,900,000	50.9	No	No	\$6,900,000
3)	Border Economic and Enterprise Development. Funding to add two full-time positions which will allow the Office of Workforce & Economic Development to broaden its capacity to support workforce development, new industry recruitment, industry engagement and small business development.	\$340,000	\$340,000	2.0	No	No	\$340,000
4)	Starr County Upper Level Center. Funding to expand the use of the Starr County Upper Level Center (ULC) beyond bilingual education training. The additional funding would enable recruitment of bilingual and special education teachers and provide expanded services, via funding of three part-time faculty, at the master's level in teacher leadership and principal preparation.	\$290,000	\$290,000	3.5	No	No	\$290,000

		2026-27	7 Biennial Total				
		GR & GR-D	All Funds	FTEs	Information Technology Involved?	Contracting Involved?	Estimated Continued Cost 2028-29
	CCAP Debt Service-Health Professions Workforce Building. The exceptional item is for debt						
5)	service for a new capital construction assistance project (CCAP). Funding would support the construction of a new Health Professions Workforce building.	\$26,160,000	\$26,160,000	0.0	No	No	\$26,160,000
	Total - The University of Texas-Rio Grande Valley	\$43,690,000	\$43,690,000	78.4			\$43,690,000
_							
ıе	University of Texas Permian Basin					1	
1)	CCAP Debt Service -Permian Basin Health Initiative Building. The exceptional item is for debt service for a new capital construction assistance project (CCAP). Funding would support the construction of a new Health Initiative building.	\$26,160,000	\$26,160,000	0.0	No	No	\$26,160,000
	Workforce Education Center. Funding to create a new Workforce Center to serve current UTPB						
2)	students by adding stackable micro credentials to their existing degree plans alongside workforce credentials to the broader community that will include CE credits, stackable, and micro credentials.	\$2,675,000	\$2,675,000	4.0	No	No	\$2,310,000
	Total - The University of Texas-Permian Basin	\$28,835,000	\$28,835,000	4.0			\$28,470,000
he	University of Texas at San Antonio						
	College of Artificial Intelligence, Computing, Cyber and Data Sciences. Funding to launch a new						
1)	college to build an innovation ecosystem for high impact research and applied technology development that creates solutions for global grand challenges.	\$32,000,000	\$32,000,000	19.0	Yes	No	\$32,000,000
	San Antonio Life Sciences Institute. Funding to support a new Cancer Research Initiative, a Health						
2	Analytics training program and bioinformatics research center, as well as a Human Mobility and Resilience laboratory.	\$14,000,000	\$14,000,000	16.0	No	No	\$14,000,000
_	CCAP Debt Service -Interdisciplinary Research Complex. The exceptional item is for debt service						
3	for a new capital construction assistance project (CCAP). Funding would support the construction of a new Interdisciplinary Research Complex.	\$26,160,000	\$26,160,000	0.0	No	No	\$26,160,000
	Total - The University of Texas at San Antonio	\$72,160,000	\$72,160,000	35.0			\$72,160,000

		2026-2	7 Biennial Total				
		GR & GR-D	All Funds	FTEs	Information Technology Involved?	Contracting	Estimated Continued Cost 2028-29
1)	East Texas Teacher Training Initiative. Funding to redesign teacher training programs and curriculum, recruit key faculty members, and significantly expand capacity to meet workforce needs of the region and state. Funding will enable the development of accelerated bachelor's and master's degree options in education and programming to target high school students with new dual credit course offerings that can accelerate their pathway to the classroom.	\$4,800,000	\$4,800,000	13.0	No	No	\$3,800,000
2	CCAP Debt Service -Core Academic Facilities and Deferred Maintenance. The exceptional item is for debt service for a capital construction assistance project (CCAP). Funding would support renovations of Core Academic Facilities and other deferred maintenance needs.	\$23,980,000	\$23,980,000	0.0	No	No	\$23,980,000
	Total - The University of Texas at Tyler	\$28,780,000	\$28,780,000	13.0			\$27,780,000
_	L. F.A. P. Colo H.S 9						
te	chen F. Austin State University  CCAP Debt Service -Campus Capital Renewal and Modernization. The exceptional item is for	T	I				
1)	debt service for a capital construction assistance project (CCAP). Funding would support Campus Capital Renewal and Modernization.	\$26,160,000	\$26,160,000	0.0	No	No	\$26,160,000
2	Engineering Technology. Funding to establish a comprehensive Bachelor of Science degree in Engineering Technology with specialized tracks in Power Generation and Manufacturing.	\$8,000,000	\$8,000,000	11.0	No	No	\$4,000,000
	Entrepreneurship Expansion and Workforce Innovation. Funding to expand entrepreneurship activities and workforce development on campus and in the community. Activities include, but are	\$10,500,000	¢10.500.000	40.0	No	No	\$11,000,000
3	not limited to, internships, research assistantships, the establishment of artificial intelligence and virtual/augmented reality specialties in entrepreneurship, and extensive career coaching for all SFA students, with specialized attention available in the field of entrepreneurship.	\$10,300,000	\$10,500,000	40.0	NO	140	
3	virtual/augmented reality specialties in entrepreneurship, and extensive career coaching for all	\$8,500,000	\$8,500,000	19.0	No	No	\$5,000,000

		2026-	27 Biennial Total				
		GR & GR-D	All Funds	FTEs	Information Technology Involved?	Contracting	Estimated Continued Cost 2028-29
1)	<b>Energy Proving Ground.</b> Funding to support construction and expansion of the RELLIS campus to support research and development in energy technologies.	\$200,000,000	\$200,000,000	12.0	No	No	\$30,750,000
2)	<b>Easterwood Airport Runway.</b> Funding to support the Easterwood Airport Runway project construction. The total request is \$150.0 million in state support over the course of the project and includes \$25.0 million in state support through supplemental appropriations to cover immediate costs and \$10.9 million per year for debt service over the life of the project.	\$46,796,140	\$46,796,140	0.0	No	No	\$21,800,000
3)	Ballistic, Aero-Optics, & Materials Range Phase II Infrastructure. Funding to support expansion of the Ballistic, Aero-Optics, and Materials (BAM) Range on the Texas A&M - RELLIS campus in partnership with the state of Texas and Army Futures Command.	\$31,300,000	\$31,300,000	0.0	No	No	\$0
4)	CCAP Debt Service - Workforce Development Center in Fort Worth. CCAP funding to support construction of an additional two floors to house a Workforce Development Center for classrooms, medical simulation laboratories, aerospace robotics laboratories, food processing laboratories, and other collaborative spaces.	\$13,949,530	\$13,949,530	0.0	No	No	\$13,949,530
	Rider Revisions Requested						
1)	<b>HE Special Provisions, Section 4, Transfer Provisions.</b> TAMU System requests to adjust language to allow for increased collaborations between TAMU System and the A&M System Agencies by allowing expanded transfer of funding authority.						
	Total - Texas A&M University System Administration	\$292,045,670	\$292,045,670	\$12			\$66,499,530
_							
1ex 1)	Meeting the State's Demand for a Texas A& University STEM Degree. Funding to support faculty salaries in STEM fields to meet state demands for STEM graduates.	\$45,000,000	\$45,000,000	130.0	No	No	\$45,000,000
2)	CCAP Debt Service - Capital Needs Request for TAMU Educational & Academic Classrooms (TEACH). CCAP debt service to support construction of the TAMU Educational & Academic Classroom Hall (TEACH) facility.	\$22,563,364	\$22,563,364	0.0	No	No	\$22,563,364
	Total - Texas A&M University	\$67,563,364	\$67,563,364	130.0			\$67,563,364
Tex	as A&M University at Galveston						
1)	Maritime Academy Workforce Development. Funding to support the operational costs of the Texas A&M Maritime Academy training program.	\$16,000,000	\$16,000,000	40.0	No	No	\$16,000,000

		2026-	27 Biennial Total				
		GR & GR-D	All Funds	FTEs	Information Technology Involved?	Contracting	Estimated Continued Cost 2028-29
2)	CCAP Debt Service - Immersive and Simulation Learning Environment Building. CCAP debt service to support design and construction of the Immersive and Simulation Learning Environment Building.	\$13,077,684	\$13,077,684	0.0	No	No	\$13,077,684
	Rider Revisions Requested						
1)	Maritime Infrastructure Project Unexpended Balances. TAMU Galveston requests UB authority for the dock infrastructure project authorized in the 87th and 88th Legislative Supplemental bills to complete construction of the project.						
	Total - Texas A&M University at Galveston	\$29,077,684	\$29,077,684	40.0			\$29,077,684
Pra	irie View A&M University						
1)	<b>Strengthening the Research Enterprise.</b> Funding to support PVAMU's research enterprises through recruitment of faculty, doctor all and post-doctoral support, and the hiring and training of research administration support staff.	\$10,000,000	\$10,000,000	40.0	No	No	\$10,000,000
2)	Public and Allied Health. Funding to support five degree programs in Public Health BS/BA, Kinesiology BS, Health BS, Physical Education MEd/MS, and Health MEd/MS.	\$5,000,000	\$5,000,000	24.0	No	No	\$5,000,000
3)	<b>Juvenile Crime Prevention Center Expansion.</b> GR-D Funding to support additional staff for the Juvenile Crime Prevention Center.	\$1,000,000	\$1,000,000	2.5	No	No	\$1,060,000
4)	CCAP Debt Service - School of Public and Allied Health Complex. CCAP debt service to support construction of a new public and allied health complex focused on health, public health, and kinesiology.	\$22,667,986	\$22,667,986	0.0	No	No	\$22,667,986
	Rider Revisions Requested						
1)	<b>Juvenile Crime Prevention Center.</b> PVAMU requests additional GR-D authority to support the Texas Center for the Study and Prevention of Juvenile Crime and Delinquency.						
	Total - Prairie View A&M University	\$38,667,986	\$38,667,986	66.5			\$38,727,986
T	Later Cardo Heirensche						
ıar	leton State University	Ī				I I	
1)	College of Osteopathic Medicine. Funding to support the establishment of a College of Osteopathic Medicine. Funding would be utilized to obtain accreditation, hire faculty and staff, establish clinical rotations and positions, and begin student recruitment for an estimated start date in Summer of 2028.	\$25,000,000	\$25,000,000	71.0	No	No	\$25,000,000

		2026-27	Biennial Total				
		GR & GR-D	All Funds	FTEs	Information Technology Involved?	Contracting	Estimated Continued Cost 2028-29
2)	CCAP Debt Service - Agriculture and Natural Resources Building. CCAP debt service to support construction of an Agriculture and Natural Resources building.	\$17,436,912	\$17,436,912	0.0	No	No	\$17,436,912
3)	CCAP Debt Service - STEM Debt Service. CCAP debt service to support construction of new classrooms, laboratories, and collaboration spaces for the Mayfield College of Engineering and the College of Science and Mathematics.	\$17,436,912	\$17,436,912	0.0	No	No	\$17,436,91
	Total - Tarleton State University	\$42,436,912	\$42,436,912	71.0			\$42,436,912
_	A0MU : 11 G . 17						
ex	as A&M University Central Texas		<u> </u>				
1)	Military Talent Pipeline. Funding to establish a new Military Transition Program to support veterans transitioning from active duty to the civilian workforce. Request would support development of coursework and training in semiconductor technology, cyber security, data analytics, and STEM education with accelerated career paths for veterans.	\$5,000,000	\$5,000,000	12.0	No	No	\$5,000,00
2)	CCAP Debt Service - Student Success Building. CCAP debt service to support construction of a Student Success Building.	\$11,333,994	\$11,333,994	0.0	No	No	\$11,333,99
	Total - Texas A&M University Central Texas	\$16,333,994	\$16,333,994	12.0			\$16,333,99 <sub>9</sub>
ex	as A&M University Corpus Christi						
1)	Addressing Critical Statewide Challenges in Nursing and Mental Health. Funding to support students in completion of their degrees in Doctor of Nursing Practice, Counseling, and Exercise Science.	\$8,000,000	\$8,000,000	0.0	No	No	\$8,000,000
2)	<b>Texas Resilience and Innovation for Ports.</b> Funding will support the development of artificial intelligence and workforce development in maritime, engineering, energy, coastal resiliency, and port industry.	\$5,000,000	\$5,000,000	16.0	No	No	\$5,000,000
3)	CCAP Debt Service - Student Success & Classroom Space. CCAP debt service to support the redesigning and repurposing of the Center for the Arts building that will include a centralized advising center, expanded classroom space, and support for the university's ROTC program.	\$11,333,994	\$11,333,994	0.0	No	No	\$11,333,99
	Total - Texas A&M University Corpus Christi	\$24,333,994	\$24,333,994	16.0			\$24,333,994

	2026-2	27 Biennial Total				
	GR & GR-D	All Funds	FTEs	Information Technology Involved?	Contracting Involved?	Estimated Continued Cost 2028-29
Rural Nursing & Health Professions Programs. Funding to establish a South Texas Health Hub to provide rural South Texas with clinical, research, and academic programs in Rural Nursing and Health Professions.	\$10,000,000	\$10,000,000	17.0	No	No	\$10,000,000
2) CCAP Debt Service - Science, Technology, & Engineering Building. CCAP debt service to construct a Science, Technology, and Engineering Building.	\$15,693,222	\$15,693,222	0.0	No	No	\$15,693,222
Total - Texas A&M University Kingsville	\$25,693,222	\$25,693,222	17.0			\$25,693,222
Texas A&M University San Antonio						
Future-Proofing the Talent Pipeline for a Greater South Texas. Funding to develop Environmental Education, Science, Technology, Engineering and Math [ESTEM] degree programs to address the state's current and future workforce as well as pathways built into these programs from five community college districts in South & Central Texas.	\$10,000,000	\$10,000,000	27.0	No	No	\$10,000,000
2) CCAP Debt Service - Engineering Building. CCAP debt service to construct an Engineering academic building and associated infrastructure.	\$11,333,994	\$11,333,994	0.0	No	No	\$11,333,994
Total - Texas A&M University San Antonio	\$21,333,994	\$21,333,994	27.0			\$21,333,994
Texas A&M International University						
Civil Engineering and Computer Science: Addressing Texas' Transportation Infrastructure.  1) Funding to support new programs in logistics- and transportation-focused civil engineering and computer science.	\$6,000,000	\$6,000,000	11.0	No	No	\$6,000,000
2) CCAP Debt Service - Nursing Research Simulation and Education (NURSE) Center. CCAP debt service to support construction of the Nursing Research Simulation and Education (NURSE) Center.	\$16,347,106	\$16,347,106	0.0	No	No	\$16,347,106
Total - Texas A&M International University	\$22,347,106	\$22,347,106	11.0			\$22,347,106
Nest Texas A&M University						
Behavioral Health Workforce Initiative. Funding to support a behavioral health workforce						
initiative to increase the supply and quantity of a behavioral healthcare workforce in the Texas  Panhandle.	\$8,000,000	\$8,000,000	39.0	No	No	\$8,000,000
2) CCAP Debt Service - Multi-Disciplinary Research Building. CCAP debt service to support construction of a multi-disciplinary research building.	\$12,554,578	\$12,554,578	0.0	No	No	\$12,554,578

		2026-27 Biennial Total					
		GR & GR-D	All Funds	FTEs	Information Technology Involved?	Contracting Involved?	Estimated Continued Cost 2028-29
	Resilience Center. Funding to support water resource specialists, educators, ergraduate and graduate research positions at the West Texas Water	\$4,000,000	\$4,000,000	18.0	No	No	\$4,000,000
	Total - West Texas A&M University	\$24,554,578	\$24,554,578	57.0			\$24,554,578
East Texas A&M Univ	ersity						
	ed Education Expansion to Build a Strong Texas Workforce. Funding to support rency-based education (CBE) programs as well as increase the capacity of rams.	\$5,000,000	\$5,000,000	20.0	No	No	\$5,000,000
CCAP Debt Service 2) service to construct	te - Agricultural Mutipurpose Education & Training Center - Phase II te - Ted and Donna Lyon Cener for Gamebird Research - Phase II. CCAP debt t Phase II of the Agricultural Multipurpose Education and Training Center. debt service to construct Phase II of the Ted & Donna Lyon Center for Gamebird	\$13 <i>,775</i> ,162	\$13,775,162	0.0	No	No	\$13,775,162
•	Total - East Texas A&M University	\$18,775,162	\$18,775,162	20.0			\$18,775,162
Texas A&M University				_		I I	
Communication Sc	Healthcare Initiative. Funding to support new and existing degree programs in iences and Disorders, Medical Imaging, Medical Laboratory Sciences, py, Speech-Language Pathology, Nursing Practice-Certified RN Anesthetist ational Therapy.	\$5,996,368	\$5,996,368	27.0	No	No	\$8,140,900
	re - Nursing and Health Professions Building. CCAP debt service to support the Jursing and Health Professions Building.	\$13,949,530	\$13,949,530	0.0	No	No	\$13,949,530
	Total - Texas A&M University Texarkana	\$19,945,898	\$19,945,898	27.0			\$22,090,430
University of Houston	System Administration					T T	
1) programs and acc	<b>Expansion.</b> Funding to support the migration and expansion of existing UH addemic paths at the University of Houston at Katy instructional site with needed o create new leaders and professionals meeting the regional workforce needs.	\$20,000,000	\$20,000,000	30.0	No	No	\$20,000,000

		2026-2	7 Biennial Total				
		GR & GR-D	All Funds	FTEs	Information Technology Involved?	Contracting Involved?	Estimated Continued Cost 2028-29
2)	CCAP Debt Service - Katy Academic Building #2. CCAP debt service to construct a new academic building on the University of Houston – Katy campus. The capital project would need to be authorized in statute.	\$28,770,904	\$28,770,904	0.0	No	No	\$28,770,904
	Rider Revisions Requested						
1)	<b>Teacher Preparation Program.</b> UH System requests additional language to be added to the rider to reflect the program expansion to include additional participating school districts in the area.						
	Total - University of Houston Administration	\$48,770,904	\$48,770,904	30.0			\$48,770,904
						•	
Uni	versity of Houston						
1)	Doctor of Optometry (OD) HRI Formula Funding Request. Request to move UH College of Optometry from GAI formula to HRI formula and add an Optometry weight of 4.753 to the HRI I&O formula.	\$75,147,494	\$75,147,494	187.8	No	No	\$75,147,494
2)	Perioperative Nursing Center of Excellence, Training, and Education. Funding to support the development of a Perioperative Nursing Center of Excellence by building a state-of-the-art operating room theater, complete with simulation capabilities and virtual reality enhancement, to help mitigate an acute nursing shortage of operating room nurses in the State of Texas.	\$15,000,000	\$15,000,000	0.0	No	No	\$15,000,000
3)	CCAP Debt Service - Doctor of Optometry Building. CCAP debt service for the University of Houston's College of Optometry.	\$30,514,596	\$30,514,596	0.0	No	No	\$30,514,596
4)	CCAP Debt Service - Sugar Land Nursing Building and Utility Plant. CCAP debt service for the University of Houston at Sugar Land campus to construct nursing academic building and utility plant.	\$20,924,294	\$20,924,294	0.0	No	No	\$20,924,294
5)	Small Business Development Center (SBDC). Funding for the UH Small Business Development Center which would be utilized to increase partner support to markets through chambers of commerce, developing new partnerships, and leveraging federal matching funds for this same initiative.	\$2,312,126	\$2,312,126	21.0	No	No	\$2,312,126
	Total - University of Houston	\$143,898,510	\$143,898,510	208.8			\$143,898,510

	Γ	2026-	27 Biennial Total				
		GR & GR-D	All Funds	FTEs	Information Technology Involved?	Contracting Involved?	Estimated Continued Cost 2028-29
1)	CCAP Debt Service - STEM and Classroom Building Phase II. Funding would support CCAP debt service for construction of a Phase II STEM/Classroom building to meet growing demand for STEM-programs, such as Computer Engineering, Computer Programming, Information Systems, and Cyber Security.	\$23,741,716	\$23,741,716	0.0	No	No	\$23,741,716
2)	Center for Autism and Developmental Disabilities. Funding would allow the UHCL Center for Autism and Developmental Disabilities to serve an additional 200 families each biennium by maintaining its current programs and expanding its services to families and professionals.	\$1,000,000	\$1,000,000	9.0	No	No	\$1,400,000
	Total - University of Houston Clear Lake	\$24,741,716	\$24,741,716	9.0			\$25,141,716
Uni	versity of Houston Downtown					I	
1)	Crime & Urban Issues Data Analysis Center. Funding would support the establishment of a dedicated Criminal Justice Data Analysis Center to address challenges of crime and public safety.	\$2,519,000	\$2,519,000	4.0	No	No	\$2,428,550
2)	CCAP Debt Service - Police and Emergency Operation Center. Funding would support CCAP debt service for the acquisition of property for and the construction of a Police and Emergency Operation Center to replace to the current UHD Police Department facility.	\$17,785,650	\$17,785,650	0.0	No	No	\$17,785,650
	Total - University of Houston Downtown	\$20,304,650	\$20,304,650	4.0			\$20,214,200
Uni	versity of Houston Victoria						
1)	Sustainability Funding. Funding would address compensation issues, increased operational costs, restoration of downward expansion funding, begin new academic programs for regional workforce needs, and finally, to continue to ramp up the new aviation program.	\$22,741,649	\$22,741,649	6.0	No	No	\$23,645,378
2)	<b>Small Business Development Center (SBDC).</b> Funding would restore funding for the Small Business Development Center from previous deductions.	\$609,248	\$609,248	0.0	No	No	\$615,280
3)	<b>CCAP Debt Service - Hurricane Resiliancy.</b> Funding to support backup generators for hurricane resiliency.	\$435,924	\$435,924	0.0	No	No	\$435,924
4)	CCAP Debt Service - Classroom & Office Updates. CCAP debt service to support instructional clasroom and office updates.	\$1,307,770	\$1,307,770	0.0	No	No	\$1,307,768
5)	CCAP Debt Service - Aviation Academic Building. CCAP debt service to suppot construction of a new Aviation Academic building.	\$ <b>7</b> ,881,484	\$7,881,484	0.0	No	No	\$7,881,484

		2026-2	7 Biennial Total				
		GR & GR-D	All Funds	FTEs	Information Technology Involved?	Contracting Involved?	Estimated Continued Cost 2028-29
6)	<b>CCAP Debt Service - Land Acquisitions.</b> CCAP debt service to support the acquisition of land for further construction of new facilities.	\$1,133,400	\$1,133,400	0.0	No	No	\$1,133,40
	Total - University of Houston Victoria	\$34,109,475	\$34,109,475	6.0			\$35,019,23
Jni	iversity of North Texas System Administration						
1)	Better Together. The exceptional item will support programs across the UNT System to incentivize and foster collaboration, eliminating institutional silos to focus on the mission of serving students. Funding for the Better Together initiative will also provide opportunities to bridge financial gaps for UNT System students and families.	\$5,000,000	\$5,000,000	2.0	No	No	\$5,000,00
	Total - University of North Texas System Administration	\$5,000,000	\$5,000,000	2.0			\$5,000,00
Jni	iversity of North Texas						
1)	Texas Talent Pipeline. The exceptional item funding will allow UNT to support high-impact programs and services best suited to meet the needs of students, Texas employers and the state's economy. Examples include supporting competitive academic programs in high demand fields such as data analytics, computer science and business and recruiting and retaining high-quality faculty and researchers.	\$50,000,000	\$50,000,000	100.0	No	No	\$50,000,00
2)	Center for Integrated Intelligent Mobility Systems. Funding would support collaborative research with corporate partners and government agencies to deploy intelligent mobility systems, developing and expanding innovative technologies, and for leveraging collaborations with industry and government agencies to co-develop new and innovative applications.	\$10,000,000	\$10,000,000	20.0	No	No	\$10,000,00
3	CCAP Debt Service -Renovation and Modernization. The exceptional item is for debt service for a capital construction assistance project (CCAP).	\$42,720,600	\$42,720,600	0.0	No	No	\$42,720,60
4	CCAP Debt Service -Learning and Technology Building. The exceptional item is for debt service for a new capital construction assistance project (CCAP).	\$15,693,400	\$15,693,400	0.0	No	No	\$15,693,40
4		\$118,414,000	\$118,414,000	120.0			\$118,414,00

		2026-	27 Biennial Total				
		GR & GR-D	All Funds	FTEs	Information Technology Involved?	Contracting Involved?	Estimated Continued Cost 2028-29
1)	Classroom to Career. Funding to expand the Academic Bridge Program for students that need extra help with foundational college skills, to promote persistence, such as embedded tutoring in gateway classes, and to support career development and readiness initiatives such as internships and recruiting events.	\$10,000,000	\$10,000,000	29.0	No	No	\$10,000,000
2)	Future Focused Credentials. The funding is focused on data analytics, information technology and artificial intelligence. The funding would support undergraduate academic programs, development and training, and computer technology and infrastructure.	\$2,500,000	\$2,500,000	7.0	No	No	\$2,500,000
3)	CCAP Debt Service -Business Building. The exceptional item is for debt service for a new capital construction assistance project (CCAP).	\$21,796,200	\$21,796,200	0.0	No	No	\$21,796,200
	Total - University of North Texas at Dallas	\$34,296,200	\$34,296,200	36.0			\$34,296,200
Tex	as <mark>Southern University</mark>					T I	
1)	<b>CCAP Debt Service - Critical Electrical Systems: Health &amp; Safety.</b> CCAP debt service funding to support repair and replacement of critical electrical systems across campus.	\$1,008,298	\$1,008,298	0.0	No	No	\$0
2)	CCAP Debt Service - Campus-Wide Mechanical, Electrical, and Plumbing (MEP) Systems Upgrade Health & Safety. CCAP debt service funding to support deferred maintenance of plumbing, electrical, and mechanical systems across campus.	\$3,076,933	\$3,076,933	0.0	No	No	\$6,153,866
3)	Tiger Fleet Modernization. Funding to support aircraft fleet modernization.	\$7,543,000	\$7,543,000	0.0	No	No	\$0
4)	CCAP Debt Service - Thurgood Marshall School of Law Edifice Reformation. CCAP debt service to support ABA accreditation construction requirements.	\$7,806,713	\$7,806,713	0.0	No	No	\$15,613,426
5)	<b>Tiger Success Unlimited (TSU) Texas Educator Excellence.</b> Funding to support expansion of staff and faculty to improve and expand education programs for K-12 educators.	\$10,587,000	\$10,587,000	50.0	No	No	\$10,587,000
6)	TSU Center for Nursing Education, Research, and Maternal-Infant Health (ONLINE). Funding to support Nursing Education, Research, and Maternal-Infant Health to address the state need for highly qualified nurses in underserved areas.	\$5,717,844	\$5,717,844	21.0	No	No	\$5,717,844
7)	CCAP Debt Service - Research Drone Netting Facility. CCAP debt service to support a Research Drone Netting Facility within the College of Science, Engineering, and Technology.	\$130,103	\$130,103	0.0	No	No	\$0
8)	PharmD Satellite Campus. Funding for Pharmacy satellite campuses to enhance pharmacy programs, address the acute need for competent healthcare professionals in Texas, particularly in underserved communities.	<mark>\$9,074,100</mark>	\$9,074,100	6.0	No	No	\$9,074,100

		2026-2	7 Biennial Total				
		GR & GR-D	All Funds	FTEs	Information Technology Involved?	Contracting Involved?	Estimated Continued Cost 2028-29
9)	Aerospace Engineering (Drone/Rocket). Funding to support the establishment of the TSU  Aerospace Institute at the Houston Spaceport to leverage the resources within TSU's Aviation  Program. This institute will serve as a hub for research, education, industry collaboration, and workforce development in the aerospace sector.	\$7,891,686	\$7,891,686	10.0	No	No	\$7,891,686
10)	CCAP Debt Service - TSU Aeronautical Science Research Complex. CCAP debt service to support a new complex for an Aerospace Engineering Institute.	\$1,951,543	\$1,951,543	0.0	No	No	\$307,500
	Al-Driven Excellence: Transforming Student Success from Recruitment to Graduation. Funding to support integration of Al technology for education programs, enhance recruitment and retention, improve student progression and retention, and facilitate successful student graduation.	\$3,567,780	\$3,567,780	13.0	No	No	<b>\$3,567,780</b>
1 2)	CCAP Debt Service - Active Learning Environments. CCAP debt service funding to support upgrades and deferred maintenance for technology and furniture in older classrooms and lecture spaces.	\$1,235,978	\$1,235,978	0.0	No	No	\$2,471,956
13)	Tiger Online Learning Expansion. Funding to support online education programming.	\$4,350,000	\$4,350,000	19.0	No	No	\$4,350,000
	Total - Texas Southern University	\$63,940,978	\$63,940,978	119.0			\$65,735,158
ex	as Tech University System Administration		T			I	
1)	General Revenue Growth and Inflation Adjustment for System Office Operations. Inflation and growth adjustment to support the growth of Texas Tech System and component institutions.	\$5,136,800	\$5,136,800	33.9	No	No	\$5,136,800
2)	CCAP Debt Service-One Health Innovation Building. The funding would be used for the construction of the Institute for One Health Innovation Building.	\$21,796,140	\$21,796,140	0.0	No	No	\$21,796,140
	Total - Texas Tech University System Administration	\$26,932,940	\$26,932,940	33.9			\$26,932,940

		2026-2	27 Biennial Total				
		GR & GR-D	All Funds	FTEs	Information Technology Involved?	Contracting Involved?	Estimated Continued Cost 2028-29
1)	Institute for One Health Innovation. Funding to hire high-caliber faculty researchers, bringing world-renowned speakers to Lubbock, seeding multi-institutional collaborations, and increasing student engagement in One Health research. The One Health Institute will serve the West Texas community by training scientists and health professionals in leading transdisciplinary research and developing solutions to today's most pressing One Health challenges.	\$20,000,000	\$20,000,000	20.0	No	No	\$20,000,000
2)	Strategic Enrollment. Funding to align programs with evolving workforce demands, establish completion pathways, and other early interventions for at-risk students.	\$5,000,000	\$5,000,000	30.0	No	No	\$5,000,000
3	West Texas Ag and Urban Water Sustainability Initiative. Funding to integrate advances in conservation of underground water resources and exploit innovations in desalination and wastewater reuse for agriculture and municipal use for long-term sustenance of agriculture and urbanization in West Texas.	\$6,000,000	\$6,000,000	30.0	No	No	\$6,000,000
4	Small Business Development Center. The funding will be used to add rural counselor positions, communication and media positions, and additional FTEs to support SBDC centers.	\$1,026,090	\$1,026,090	8.0	No	No	\$1,026,090
5	CCAP Debt Service-Six Different Colleges, Schools and Departments. The exceptional item is for debt service for capital construction assistance projects for six different colleges, schools and departments. The funding will provide state-of-the-art spaces for the College of Architecture, School of Art, and Departments of Design/Interior Design, Landscape Architecture, Construction Management and Construction Engineering.	\$12,205,838	\$12,205,838	0.0	No	No	\$12,205,838
	Rider Revisions Requested						
1)	<b>Revision: Rider 3, Veterinary Medicine.</b> Texas Tech University requests to update the rider to reflect allowable uses of funds appropriated in Strategy C.1.2., Veterinary Medicine, to reflect the progress in successfully initiating programmatic delivery and focusing on completing final stages necessary for accreditation.						
	Total - Texas Tech University	\$44,231,928	\$44,231,928	88.0			\$44,231,928

	Γ	2026-2	27 Biennial Total				
		GR & GR-D	All Funds	FTEs	Information Technology Involved?	Contracting Involved?	Estimated Continued Cost 2028-29
1)	Center of Excellence for Artificial Intelligence. Funding to establish a Center for Excellence for Al and Cybersecurity. The Center will leverage state and federal resources to conduct research, educate students, and become a regional and national leader on Artificial Intelligence and Cybersecurity issues in critical sectors such as banking, insurance, medicine, and the food, fiber, and fuel industries.	\$14,140,000	\$14,140,000	18.0	No	No	\$14,140,000
2)	Student Achievement and Support 2.0. Funding to support a comprehensive approach for holistic student needs impacting retention, graduation, and workforce development. The funding would expand on practices currently used by the Freshman College initiative that is aimed at freshman retention to obtain similar results for Sophomore, Junior and Senior years.	\$6,770,000	\$6,770,000	17.0	No	No	\$6,770,000
3)	CCAP Debt Service-Innovation HUB. The exceptional item is for debt service for a new capital construction assistance project (CCAP). This project will be an innovation HUB, including space for faculty and academic support staff.	\$8,788,204	\$8,788,204	0.0	No	No	\$8,788,204
	Total - Angelo State University	\$29,698,204	\$29,698,204	35.0			\$29,698,204
Mic	lwestern State University		I				
1)	Student Success and Military Education Support Center. Funding to establish the Student Success and Military Education Center as a centralized support hub, offering streamlined access to tailored services for military-affiliated students, including service members, their families, and veterans in the region.	\$5,679,678	\$5,679,678	25.0	No	No	\$5,679,678
2)	CCAP Debt Service-Infrastructure Upgrades, Code Compliance Measures, and Repairs Across Multiple Campus Buildings. The exceptional item is for debt service for a capital construction assistance project (CCAP). The project encompasses extensive infrastructure upgrades, code compliance measures, and repairs across multiple campus buildings, including Fain Fine Arts, Moffett Library, Bridwell, Hardin, West Campus Annex, Ligon, Ferguson, and McCoy Engineering	\$11,769,916	\$11,769,916	0.0	No	No	\$11,769,916
			4	0.0	No	No	\$112,028
3)	<b>Small Business Development.</b> Funding to further the recovery and growth of small businesses in rural and urban areas.	\$112,028	\$112,028	0.0	140	140	Ψ112,020

		2026-2	27 Biennial Total				
		GR & GR-D	All Funds	FTEs	Information Technology Involved?	Contracting Involved?	Estimated Continued Cost 2028-29
ex	as Woman's University System Administration						
1)	No Exceptional Item Requests.	\$0	\$0	0.0	No	No	\$
	Total - Texas Woman's University System Administration	\$0	\$0	0.0			\$
ex	as Woman's University						
1)	<b>FAA Center of Excellence.</b> Funding would support the establishment of the state's first Center of Excellence in Aviation, a research consortium for the Federal Aviation Administration.	\$2,000,000	\$2,000,000	7.5	No	No	\$2,000,00
2)	<b>Institutional Transformation Additional Funding.</b> Funding would support the institution's efforts to build a world-class university system.	\$3,000,000	\$3,000,000	19.0	No	No	\$3,000,00
3)	Frontiers "Bridge" Program for Foster Youth Entering Higher Education Additional Funding.  Funding would support the efforts of the Center for Foster Care Alumni Success to scale the Frontiers "Bridge" Program for Foster Youth Entering Higher Education from high school to higher education.	\$3,200,000	\$3,200,000	17.0	No	No	\$3,200,00
4)	Center for Research on Women's Health Additional Funding. Funding would support the Center for Research on Women's Health and expand clinical services.	\$919,764	\$919,764	5.0	No	No	\$919,76
5)	Center for Rural Health. Funding would support the establishment of the Center for Rural Health, which aims to engage in research and expand clinical services to facilitate healthy aging and improved quality of life for rural communities.	\$4,850,000	\$4,850,000	0.0	No	No	\$4,850,00
6)	CCAP Debt Service - Business Building. CCAP debt service to support new facility construction for the institution's College of Business to address space needs for officing and instruction.	\$11,979,625	\$11,979,625	0.0	No	No	\$11,971,83
	Total - Texas Woman's University	\$25,949,389	\$25,949,389	48.5			\$25,941,60

		2026-	27 Biennial Total				
		GR & GR-D	All Funds	FTEs	Information Technology Involved?	Contracting Involved?	Estimated Continued Cost 2028-29
1)	Texas State University System Tuition Promise Plan. The Texas State System component universities offer a Tuition Promise Program that guarantees free tuition and mandatory fees (for 15 credit hours per semester) to Texas residents who are new entering freshmen with a FAFSA income that does not exceed \$40,000 - \$50,000, depending on the institution. The exceptional item would support increasing the various Promise Plan's income eligibility threshold from current levels to \$100,000 for incoming freshmen and new transfer students.	\$30,000,000	\$30,000,000	0.0	No	No	\$30,000,000
	Total - Texas State University System Administration	\$30,000,000	\$30,000,000	0.0			\$30,000,000
Lau	mar University						
1)	Nurses & Allied Health Programs. Funding to establish programs that create the workforce pipeline of advanced practice registered nurses in the field of psychiatric mental health nurse practitioners (PMHNP) and certified registered nurse anesthetists (CRNAs) along with mid-level allied healthcare providers such as occupational therapists and medical lab scientists (MLAs).	\$1 <i>5</i> ,000,000	\$15,000,000	31.0	No	No	\$15,000,000
2)	Entrepreneurship, Innovation & Economic Development. Funding to create a set of university-based programs to catalyze synergies of entrepreneurship, innovation, and economic development by developing marketable research products and increasing the number of graduates and participating community members. This initiative will investigate market needs for innovation, support prototypes, proofs-of-concept, and patent applications.	\$10,000,000	\$10,000,000	25.0	No	No	\$10,000,000
3)	Nursing & Allied Health Renovation. Exceptional item request for a one-time appropriation to renovate the Hayes Biology Building to increase nursing and allied health instructional space.	\$20,000,000	\$20,000,000	0.0	No	No	\$0
4)	Mary & John Gray Library Renovation. Senate Bill 52, 87th Legislature, 3rd Called Session, authorized \$44.9 million in capital construction assistance bonds for the renovation of the Mary & John Gray Library. Lamar University reports that the initial allocation is not enough to cover all the infrastructure and programmatic needs to renovate the building and is requesting \$22,600,000 in one-time funding to supplement the original bond allocation and total estimated cost of the renovation.	\$22,600,000	\$22,600,000	0.0	No	No	\$0

36

		2026-2	7 Biennial Total	_			
		GR & GR-D	All Funds	FTEs	Information Technology Involved?	Contracting Involved?	Estimated Continued Cost 2028-29
5)	CCAP Debt Service-Campus Modernization & Renovation. The exceptional item is for debt service for a capital construction assistance project (CCAP). Funding would support modernization of multiple campus buildings.	\$12,210,000	\$12,210,000	0.0	No	No	\$12,210,000
	Total - Lamar University	\$79,810,000	\$79,810,000	56.0			\$37,210,000
San	n Houston State University						
	Sam Houston State University - Polytechnic College Workforce Development. Funding to support a new Polytechnic College that will allow students to earn credentials that can be immediately used in the workforce with an opportunity to stack those credentials to earn industry focused degrees. The Polytechnic College will award credentials at the post-secondary level that align with skills needed to drive the Texas economy.	\$10,000,000	\$10,000,000	46.0	No	No	\$10,150,500
2)	Sam Houston State University School of Nursing Expansion. Funding to expand the School of Nursing. Funding will be used to renovate existing space to increase the number of students accepted each year, recruit high-quality faculty and staff, supply necessary equipment for growth, and support student success initiatives.	\$24,000,000	\$24,000,000	42.5	No	No	\$10,255,000
3)	Center for Intelligence and Crime Analysis (CICA) and Cyber Forensics and Intelligence Center (CFIC). Funding to support training and internships at the Center for Intelligence and Crime Analysis (CICA) and the Cyber Forensics and Intelligence Center (CFIC), a national center of academic excellence in Cyber Defense.	\$5,000,000	\$5,000,000	17.0	No	No	\$4,730,000
4)	CCAP Debt Service-Science and Engineering Technology Complex. The exceptional item is for debt service for a capital construction assistance project (CCAP). Funding would support construction of a Science and Engineering Technology Complex.	\$16,000,000	\$16,000,000	0.0	No	No	\$16,000,000
5)	Forensic Training Center. Funding to address growing enrollment, enhance research capabilities, and provide specialized training for forensic and law enforcement professionals.	\$7,500,000	\$7,500,000	10.0	No	No	\$2,000,000
	Total - Sam Houston State University	\$62,500,000	\$62,500,000	115.5			\$43,135,500

		2026-	27 Biennial Total				
		GR & GR-D	All Funds	FTEs	Information Technology Involved?	Contracting Involved?	Estimated Continued Cost 2028-29
1)	<b>Texas State University Equity Funding.</b> The institution reports the additional funding would put them near the average amount of funding provided by the state to their peer institutions on a perstudent basis and ensure their ability to recruit highly qualified faculty and staff to produce and support competitive programs.	\$50,000,000	\$50,000,000	282.0	No	No	\$50,000,000
2)	<b>Round Rock Higher Education.</b> Funding for the Round Rock Campus to expand educational and workforce development services and enhancing community engagement.	\$5,000,000	\$5,000,000	21.0	No	No	\$5,000,000
3)	Student Success Center. Funding to support programs aimed at increasing student retention, graduation, and career placement.	\$4,000,000	\$4,000,000	13.0	No	No	\$4,000,000
4)	<b>STEM Pedestrian Overpass.</b> Funding for a pedestrian overpass to provide safe access for faculty, staff, and students to access the newly-created residential, classroom, and research neighborhood on campus.	\$4,000,000	\$4,000,000	0.0	No	No	\$0
6)	<b>ALERRT Training Facilities.</b> The majority of the requested funding, \$25 million in FY 2026, is for ALERRT's training facilities build-out. The Federal government is poised to give 75 acres of land to Texas State University for an ALERRT campus with the stipulation it is built out within 3 years.	\$26,360,000	\$26,360,000	0.4	No	No	\$1,360,000
7)	CCAP Debt Service-New Chemistry Building on San Marcos Campus and new Multi-purpose building on the Round Rock Campus. The exceptional item is for debt service for a new capital construction assistance project. The funding would be used for the construction of a new Chemistry Building on the San Marcos Campus and a new Multi-purpose building on the Round Rock Campus.	\$29,650,000	\$29,650,000	0.0	No	No	\$29,650,000
	Total - Texas State Universoty	\$119,010,000	\$119,010,000	316.4			\$90,010,000
Sul	Ross State University						
1)	Academic Program Development. Funding to support programs in the fields of nursing, healthcare administration, accounting, finance, cybersecurity/information assurance and education.	\$10,000,000	\$10,000,000	59.0	No	No	\$10,000,000
2)	West Texas Water Research Center. The West Texas Water Research Center will serve the communities of west Texas by providing the best science available to make informed decisions on water conservation and planning, and help meet the workforce demands of Texas by graduating students that are capable of managing water resources	\$2,000,000	\$2,000,000	6.0	No	No	\$2,000,000

		2026-2	7 Biennial Total				
		GR & GR-D	All Funds	FTEs	Information Technology Involved?	Contracting Involved?	Estimated Continued Cost 2028-29
3)	CCAP Debt Service-Agriculture, Life, and Physical Sciences Expansion. Funding for renovating an existing building for the College of Health Sciences to house programs including nursing majors and health sciences majors, a one-story expansion that would focus on Range and Animal Science programs and a new facility that would create opportunities for the growth and expansion of our Agricultural and Natural Science programs.	\$12,210,000	\$12,210,000	0.0	No	No	\$12,210,000
	Total - Sul Ross University	\$24,210,000	\$24,210,000	65.0			\$24,210,000
Jul	Ross State Rio Grande College						
1)	Academic Program Development Support. Funding to support programs in the fields of nursing, healthcare administration, accounting, finance, cybersecurity/information assurance and education.	\$10,000,000	\$10,000,000	59.0	No	No	\$10,000,000
2)	CCAP Debt Service-Academic Building. The exceptional item is for debt service for a capital construction assistance project (CCAP). Funding would support the construction a new academic building.	\$12,210,000	\$12,210,000	0.0	No	No	\$12,210,00
	Total -Sul Ross Rio Grande College	\$22,210,000	\$22,210,000	59.0			\$22,210,000
.am	ar Institute of Technology						
	<b>Technical Program Support.</b> Funding to provide support for the development of new programs to produce skilled and qualified technicians to meet current and future workforce demands. Lamar Institute of Technology plans to launch the following technician programs in Spring 2025: Mechatronics, Commercial Electrical, Electronics, Computer Engineering, Electromechanical Engineering, and Robotics and Automation.	\$1,500,000	\$1,500,000	6.0	No	No	\$1,500,000
2)	Public Service and Safety Center. Funding for the creation of a Public Service and Safety Center.  The Center will house the existing Regional Police Academy, Regional Fire Academy, and  Emergency Medical Services programs.	\$10,000,000	\$10,000,000	0.0	No	No	\$0
3)	CCAP Debt Service-Student Success and Academic Center. The exceptional item is for debt service for a capital construction assistance project (CCAP). Funding would support construction of a Student Success and Academic Center.	\$8,597,172	\$8,597,172	0.0	No	No	\$8,597,17
	Total - Lamar Institute of Technology	\$20,097,172	\$20,097,172	6.0			\$10,097,172

	2026-	27 Biennial Total				
	GR & GR-D	All Funds	FTEs	Information Technology Involved?	Contracting Involved?	Estimated Continued Cost 2028-29
Industrial Training Academy Building. Funding for an Industrial Training Academy Building.	\$10,000,000	\$10,000,000	0.0	No	No	\$0
<b>Technical Program Support.</b> Funding to support the development of technical training programs in Lamar State College-Orange's newest site, Livingston, Texas.	\$1,500,000	\$1,500,000	3.0	No	No	\$1,500,000
CCAP Debt Service- Technical Arts Training Center. The exceptional item is for debt service for a capital construction assistance project (CCAP). Funding would support construction of a Technical Arts Training Center.	\$8,597,172	\$8,597,172	0.0	No	No	\$8,597,172
Total - Lamar State College-Orange	\$20,097,172	\$20,097,172	3.0			\$10,097,172
					1	
and desires to offer new programs in response to industry demand by offering a Renewable	\$1,500,000	\$1,500,000	3.0	No	No	\$1,500,000
Technical Program Building. Funding for a Technical Program Building to support the renovation	\$13,000,000	\$13,000,000	0.0	No	No	\$0
Madison Monroe Educational Building. Lamar State College - Port Arthur has begun the process to renovate the Madison Monroe Educational Building authorized in the 87th Legislature, 3rd Called Session. Due to concerns with building mechanical failure, the institution is requesting additional funding to undergo a full Mechanical, Electrical and Plumbing (MEP) demolition and replacement, including a new roofing system, window replacement, and interior architectural remodel.	\$13,000,000	\$13,000,000	0.0	No	No	\$0
CCAP Debt Service-Academic Building. The exceptional item is for debt service for a capital construction assistance project (CCAP). Funding would support the construction a new academic building.	\$8,597,172	\$8,597,172	0.0	No	No	\$8,597,172
Total - Lamar State College-Port Arthur	\$36,097,172	\$36,097,172	3.0			\$10,097,172
Returned-Value formula funding in order to continue operating and maintaining the institution's	\$19,387,928	\$19,387,928	32.0	No	No	\$7,387,928
	Technical Program Support. Funding to support the development of technical training programs in Lamar State College-Orange's newest site, Livingston, Texas.  CCAP Debt Service- Technical Arts Training Center. The exceptional item is for debt service for a capital construction assistance project (CCAP). Funding would support construction of a Technical Arts Training Center.  Total - Lamar State College-Orange  mar State College-Port Arthur  Technical Program Expansion. Funding for Technical Program Expansion in its existing programs and desires to offer new programs in response to industry demand by offering a Renewable Energy Degree.  Technical Program Building. Funding for a Technical Program Building to support the renovation of its Cosmetology building and its annex.  Madison Monroe Educational Building. Lamar State College - Port Arthur has begun the process to renovate the Madison Monroe Educational Building authorized in the 87th Legislature, 3rd Called Session. Due to concerns with building mechanical failure, the institution is requesting additional funding to undergo a full Mechanical, Electrical and Plumbing (MEP) demolition and replacement, including a new roofing system, window replacement, and interior architectural remodel.  CCAP Debt Service-Academic Building. The exceptional item is for debt service for a capital construction assistance project (CCAP). Funding would support the construction a new academic building.  Total - Lamar State College-Port Arthur  Cas State Technical College System Administration  Startup-Funding Comal/Guadalupe County. Funding would resolve the delay in receiving	Industrial Training Academy Building. Funding for an Industrial Training Academy Building.  \$10,000,000  Technical Program Support. Funding to support the development of technical training programs in Lamar State College-Orange's newest site, Livingston, Texas.  CCAP Debt Service- Technical Arts Training Center. The exceptional item is for debt service for a capital construction assistance project (CCAP). Funding would support construction of a Technical Arts Training Center.  Total - Lamar State College-Orange  \$20,097,172  Technical Program Expansion. Funding for Technical Program Expansion in its existing programs and desires to offer new programs in response to industry demand by offering a Renewable strong Degree.  Technical Program Building. Funding for a Technical Program Building to support the renovation of its Cosmetology building and its annex.  Madison Monroe Educational Building. Lamar State College - Port Arthur has begun the process to renovate the Madison Monroe Educational Building authorized in the 87th Legislature, 3rd Called Session. Due to concerns with building mechanical failure, the institution is requesting additional funding to undergo a full Mechanical, Electrical and Plumbing (MEP) demolition and replacement, including a new roofing system, window replacement, and interior architectural remodel.  CCAP Debt Service-Academic Building. The exceptional item is for debt service for a capital construction assistance project (CCAP). Funding would support the construction a new academic \$8,597,172  Total - Lamar State College-Port Arthur  \$36,097,172	Industrial Training Academy Building. Funding for an Industrial Training Academy Building.  10,000,000 \$10,000,000 \$10,000,000 \$10,000,000 \$1,5	Industrial Training Academy Building. Funding for an Industrial Training Academy Building.  \$10,000,000 \$10,000,000 0.0  Technical Program Support. Funding to support the development of technical training programs in Lamar State College-Orange's newest site, Livingston, Texas.  CCAP Debt Service-Technical Arts Training Center. The exceptional item is for debt service for a capital construction assistance project (CCAP). Funding would support construction of a Technical Arts Training Center.  Total - Lamar State College-Orange \$20,097,172 \$8,597,172 0.0  Arts Training Center.  Total - Lamar State College-Orange \$20,097,172 \$20,097,172 3.0  mar State College-Port Arthur  Technical Program Expansion. Funding for Technical Program Expansion in its existing programs and desires to offer new programs in response to industry demand by offering a Renewable Energy Degree.  Freshrical Program Building. Funding for a Technical Program Building to support the renovation of its Cosmetology building and its annex.  Madison Monroe Educational Building. Lamar State College - Port Arthur has begun the process to renovate the Madison Monroe Educational Building authorized in the 87th Legislature, 3rd Called Session. Due to concerns with building mechanical failure, the institution is requesting additional funding to undergo a full Mechanical, Electrical and Plumbing (MEP) demolition and replacement, including a new roofing system, window replacement, and interior architectural remodel.  CCAP Debt Service-Academic Building. The exceptional item is for debt service for a capital construction assistance project (CCAP). Funding would support the construction a new academic \$8,597,172 \$8,597,172 0.0  Statup-Funding Comal/Guadalupe County. Funding would resolve the delay in receiving 8terumed/Value formula funding in order to continue operating and maintaining the institution's \$19,387,928 \$19,387,928 32.0	Industrial Training Academy Building. Funding for an Industrial Training Academy Building.    Society   So	Industrial Training Academy Building. Funding for an Industrial Training Academy Building.  Industrial Training Academy Building. Funding for an Industrial Training Academy Building.  Industrial Training Academy Building. Funding to support the development of technical training programs in Lamar State College-Orange's newest site, Livingston, Texas.  CCAP Debt Service- Technical Arts Training Center. The exceptional item is for debt service for a capital construction assistance project (CCAP). Funding would support construction of a Technical \$8,597,172 \$8,597,172 0.0 No No No Arts Training Center.  Total - Lamar State College-Orange \$20,097,172 \$20,097,172 3.0 No

	2026-2	7 Biennial Total				
	GR & GR-D	All Funds	FTEs	Information Technology Involved?	Contracting Involved?	Estimated Continued Cost 2028-29
Startup-Funding Denton County. Funding would resolve the delay in receiving Returned-Value formula funding in order to establish the institution's new campus in Denton County.	\$900,000	\$900,000	3.0	No	No	\$900,000
CCAP Debt Service - New Campus Comal/Guadalupe County. CCAP debt service to support two additional buildings and equipment needed for the new campus in Comal/Guadalupe County.	\$26,266,650	\$26,266,650	0.0	No	No	\$26,263,000
4) CCAP Debt Service - New Campus Denton County. CCAP debt service to support two additional buildings and equipment needed for the new campus in Denton County.	\$26,266,650	\$26,266,650	0.0	No	No	\$26,263,000
Statewide CDL Program Expansion. Funding would support the expansion of TSTC's Statewide  Commercial Driver License training program to address the shortage of truck drivers and the growing supply chain issues in the state.	\$7,693,260	\$ <i>7</i> ,693,260	1.0	No	No	\$7,070,460
Total - Texas State Technical College System	\$80,514,488	\$80,514,488	36.0			\$67,884,388
Cexas State Technical College Harlingen  CDL Program Expansion. Funding would support the expansion of TSTC's Statewide Commercial						
1) Driver License training program to address the shortage of truck drivers and the growing supply chain issues in the state.	\$11,545,390	\$11,545,390	7.0	No	No	\$1,906,592
Total - Texas State Technical College Harlingen	\$11,545,390	\$11,545,390	7.0			\$1,906,592
exas State Technical College West Texas						
Statewide CDL Expansion. Funding would support the expansion of TSTC's Statewide Commercial  Driver License training program to address the shortage of truck drivers and the growing supply chain issues in the state.	\$12,083,390	\$12,083,390	6.0	No	No	\$1,935,104
Total - Texas State Technical College West Texas	\$12,083,390	\$12,083,390	6.0			\$1,935,104
Texas State Technical College Marshall						
CDL Program Expansion. Funding would support the expansion of TSTC's Statewide Commercial						
1) Driver License training program to address the shortage of truck drivers and the growing supply	\$11, <i>77</i> 2,090	\$11 <i>,77</i> 2,090	5.0	No	No	\$1,728,848
chain issues in the state.						

Γ	2026-	27 Biennial Total				
	GR & GR-D	All Funds	FTEs	Information Technology Involved?	Contracting Involved?	Estimated Continued Cost 2028-29
CDL Program Expansion. Funding would support the expansion of TSTC's Statewide Commercial  Driver License training program to address the shortage of truck drivers and the growing supply chain issues in the state.	\$12,847,574	\$12,847,574	8.0	No	No	\$2,249,742
Total - Texas State Technical College Waco	\$12,847,574	\$12,847,574	8.0			\$2,249,742
Texas State Technical College Fort Bend County						
CDL Program Expansion. Funding would support the expansion of TSTC's Statewide Commercial  Driver License training program to address the shortage of truck drivers and the growing supply chain issues in the state.	\$10,561,927	\$10,561,927	5.0	No	No	\$1,668,848
Total - Texas State Technical College Fort Bend County	\$10,561,927	\$10,561,927	5.0			\$1,668,848
Texas State Technical College North Texas						
CCAP Debt Service - North Texas Expansion - Buildings. CCAP debt service to support two additional buildings and equipment needed to operate an expanded campus in Ellis County.	\$26,266,650	\$26,266,650	0.0	No	No	\$26,263,000
CDL Expansion Program. Funding would support the expansion of TSTC's Statewide Commercial  Driver License training program to address the shortage of truck drivers and the growing supply chain issues in the state.	\$10,131,422	\$10,131,422	4.0	No	No	\$1,135,519
Total - Texas State Technical College North Texas	\$36,398,072	\$36,398,072	4.0			\$27,398,519
Texas State Technical College East Williamson County						
1) Institutional Enhancement. Funding would support core educational support activities, instructional services, and student services.	\$750,000	\$750,000	4.0	No	No	\$750,000
Total - Texas State Technical College East Williamson County	\$750,000	\$750,000	4.0			\$750,000
Lamar State Colleges						
No Additional Requests						
Total - Lamar State Colleges						
Global System Offices						
Special Provison Rider Revisions Requested by Systems						
1) Section 58, Higher Education Affordability. Several systems requested to delete the rider.						

		2026-2	7 Biennial Total		]		
		GR & GR-D	All Funds	FTEs	Information Technology Involved?	Contracting Involved?	Estimated Continued Cost 2028-29
	Article IX Rider Revisions Requested by Systems						
1)	Section 6.08(g), Benefits Paid Proportional by Method of Finance. Several System Offices requested to revise the rider to limit the amount of time the CPA has to review the APS 11.						
2)	Section 7.04, Contract Notifications: Amounts Greater than \$50,000. Several System Offices requested to raise the rider threshold from \$50,000 to \$150,000.						
3)	Section 9.09, Assignment of Contract Responsibilities. Several System Offices requested to modify the rider to indicate that a "contract" does not include items listed in Section 7.04(a) which do not meet the notice requirements of Government Code, Section 322.020(a)(1) and (2).						
4)	Section 11.03, Statewide Capital Planning. Several systems requested to revise the rider to align with facility information they submit to the Higher Education Coordinating Board.						
5)	Section 17.10, Energy Efficiency. Several systems requested to delete this ridder for regulatory relief.						
	Total - System Offices						
Μυ	Itiple Institutions' Request						
1)	Restoration of Institutional Enhancement Funding.	\$299,185,204	\$299,185,204				\$299,185,204
	Total - Multiple Institutions	\$299,185,204	\$299,185,204				\$299,185,204

### TOTAL Items Not Included in Recommendations \$2,871,912,731 \$2,871,912,731 2,393.0 \$2,215,396,435

Note: Items listed above reflect requested exceptional items as of their Legislative Appropriations Request as well as any revised requests received as of January 24, 2025. These items may be updated in future documents.

# General Academic Institutions, Lamar State Colleges, and Texas State Technical Colleges Appendices - House

	Table of Contents											
Appendix	Appendix Title	Page										
1	Formula Funding Allocations Compared to 2024-25	44										
2	Formula Funding Allocations with Drivers Compared to 2024-25	46										
3	Instruction & Operation Formula Allocations Compared to 2024-25	48										
4	Infrastructure Formula Allocations Compared to 2024-25	50										
5	Small Institution Supplement Funding Compared to 2024-25	52										
6	Research Funding Allocations Compared to 2024-25	53										
7	Performance-Based Funding for At-Risk Students at Comprehensive Regional Universities (CRU) Allocations	54										

<sup>\*</sup> Appendices A-E not included for General Academic Institutions, Lamar State Colleges, and Texas State Technical Colleges due to aggregation of funding recommendations.

All Formulas Funding	Total Formula eneral Revenue 2024-2025	G	Total Formula General Revenue 2026-2027	Total Formula eneral Revenue Difference	% GR Difference Biennium
UT Arlington	\$ 213,765,734	\$	207,994,972	\$ (5,770,763)	-2.7%
UT Austin	\$ 438,757,171	\$	450,178,825	\$ 11,421,654	2.6%
UT Dallas	\$ 227,784,513	\$	195,334,426	\$ (32,450,087)	-14.2%
UT El Paso	\$ 137,082,721	\$	144,611,786	\$ 7,529,065	5.5%
UT Rio Grande Valley	\$ 162,274,716	\$	172,010,606	\$ 9,735,889	6.0%
UT Permian Basin	\$ 21,911,997	\$	22,706,295	\$ 794,299	3.6%
UT San Antonio	\$ 200,066,966	\$	194,615,222	\$ (5,451,744)	-2.7%
UT Tyler	\$ 49,224,098	\$	58,725,145	\$ 9,501,047	19.3%
Texas A&M University	\$ 595,883,799	\$	603,326,094	\$ 7,442,295	1.2%
Texas A&M Univ. at Galveston	\$ 24,945,186	\$	25,477,414	\$ 532,229	2.1%
Prairie View A&M University	\$ 36,780,335	\$	35,018,830	\$ (1,761,505)	-4.8%
Tarleton State University	\$ 78,920,007	\$	75,312,031	\$ (3,607,977)	-4.6%
Texas A&M University - Central Texas	\$ 14,082,847	\$	15,579,552	\$ 1,496,705	10.6%
Texas A&M University - Corpus Christi	\$ 60,618,794	\$	57,844,384	\$ (2,774,410)	-4.6%
Texas A&M University - Kingsville	\$ 34,537,889	\$	36,126,986	\$ 1,589,097	4.6%
Texas A&M University - San Antonio	\$ 28,150,878	\$	30,612,288	\$ 2,461,409	8.7%
Texas A&M International University	\$ 43,390,505	\$	40,441,047	\$ (2,949,458)	-6.8%
West Texas A&M University	\$ 46,830,230	\$	47,072,304	\$ 242,074	0.5%
East Texas A&M University	\$ 79,938,702	\$	72,434,742	\$ (7,503,961)	-9.4%
Texas A&M - Texarkana	\$ 11,762,560	\$	12,745,913	\$ 983,353	8.4%
University of Houston	\$ 288,107,636	\$	294,406,796	\$ 6,299,160	2.2%
UH-Clear Lake	\$ 44,787,993	\$	42,374,405	\$ (2,413,588)	-5.4%
UH-Downtown	\$ 48,216,253	\$	51,517,067	\$ 3,300,814	6.8%
UH-Victoria	\$ 20,047,683	\$	19,924,834	\$ (122,850)	-0.6%
University of North Texas	\$ 235,423,647	\$	197,967,302	\$ (37,456,345)	-15.9%
University of North Texas at Dallas	\$ 25,095,692	\$	24,280,658	\$ (815,034)	-3.2%
Stephen F. Austin State Univ.	\$ 59,885,195	\$	54,552,530	\$ (5,332,665)	-8.9%
T <mark>exas Southern Univers</mark> ity	\$ 38,787,093	\$	30,954,783	\$ (7,832,310 <mark>)</mark>	-20.2%
Texas Tech University	\$ 323,604,539	\$	344,888,181	\$ 21,283,642	6.6%
Angelo State University	\$ 39,802,900	\$	42,112,518	\$ 2,309,618	5.8%
Midwestern State University	\$ 28,201,119	\$	26,352,607	\$ (1,848,512)	-6.6%
Texas Woman's University	\$ 104,427,091	\$	95,858,556	\$ (8,568,535)	-8.2%
Lamar University	\$ 96,567,113	\$	97,512,684	\$ 945,571	1.0%
Sam Houston State University	\$ 101,708,751	\$	109,883,757	\$ 8,175,006	8.0%
Texas State University	\$ 180,691,253	\$	195,303,847	\$ 14,612,594	8.1%
Sul Ross State University	\$ 9,656,272	\$	11,969,325	\$ 2,313,053	24.0%
Sul Ross State Univ. Rio Grande College	\$ 5,352,717	\$	5,257,559	\$ (95,158)	-1.8%
General Academics Subtotal	\$ 4,157,072,597	\$	4,143,286,271	\$ (13,786,325)	-0.3%

Total Formula GR-D 770 2024-2025	Total Formula GR-D 770 2026-2027	Total Formula GR-D 770 Difference	% GR-D Difference Biennium
1014-1015	1010-1017	Difference	Diciniioni
\$ 96,307,536	\$ 100,726,977	\$ 4,419,442	4.6%
\$ 149,837,122	\$ 165,774,204	\$ 15,937,082	10.6%
\$ 89,370,999	\$ 98,123,745	\$ 8,752,746	9.8%
\$ 34,241,447	\$ 37,076,211	\$ 2,834,764	8.3%
\$ 47,826,034	\$ 48,123,610	\$ 297,577	0.6%
\$ 10,467,288	\$ 9,685,441	\$ (781,848)	-7.5%
\$ 50,319,581	\$ 68,913,897	\$ 18,594,316	37.0%
\$ 14,830,008	\$ 14,651,734	\$ (178,274)	-1.2%
\$ 135,221,729	\$ 154,507,318	\$ 19,285,590	14.3%
\$ 6,404,367	\$ 6,171,986	\$ (232,381)	-3.6%
\$ 27,138,938	\$ 32,331,800	\$ 5,192,862	19.1%
\$ 17,900,841	\$ 26,193,162	\$ 8,292,322	46.3%
\$ 2,602,326	\$ 3,954,709	\$ 1,352,383	52.0%
\$ 21,588,590	\$ 25,735,939	\$ 4,147,349	19.2%
\$ 15,852,289	\$ 16,831,714	\$ 979,425	6.2%
\$ 10,127,773	\$ 10,793,965	\$ 666,193	6.6%
\$ 14,556,200	\$ 16,068,359	\$ 1,512,159	10.4%
\$ 13,843,387	\$ 14,455,960	\$ 612,573	4.4%
\$ 7,619,983	\$ 7,953,791	\$ 333,809	4.4%
\$ 3,450,158	\$ 3,270,482	\$ (179,676)	-5.2%
\$ 96,441,626	\$ 103,426,881	\$ 6,985,255	7.2%
\$ 15,352,591	\$ 14,924,877	\$ (427,714)	-2.8%
\$ 24,660,166	\$ 24,054,291	\$ (605,875)	-2.5%
\$ 7,377,071	\$ 6,617,325	\$ (759,745)	-10.3%
\$ 124,186,342	\$ 169,938,296	\$ 45,751,954	36.8%
\$ 4,173,993	\$ 6,261,425	\$ 2,087,432	50.0%
\$ 10,188,316	\$ 14,570,763	\$ 4,382,447	43.0%
\$ 30,460,633	\$ 37,994,975	\$ 7,534,342	24.7%
\$ 73,937,242	\$ 84,686,025	\$ 10,748,784	14.5%
\$ 11,179,953	\$ 13,978,504	\$ 2,798,551	25.0%
\$ 6,597,902	\$ 7,107,533	\$ 509,631	7.7%
\$ 18,707,883	\$ 26,282,504	\$ 7,574,621	40.5%
\$ 31,628,559	\$ 32,655,340	\$ 1,026,781	3.2%
\$ 31,718,386	\$ 27,926,194	\$ (3,792,192)	-12.0%
\$ 57,869,013	\$ 63,772,968	\$ 5,903,955	10.2%
\$ 2,061,921	\$ 1,450,082	\$ (611,839)	-29.7%
\$ 837,119	\$ 759,365	\$ (77,754)	-9.3%
\$ 1,316,885,309	\$ 1,497,752,353	\$ 180,867,044	13.7%

Total Formula	Total Formula	Total Formula	% All Funds
All Funds	All Funds	All Funds	Difference
2024-2025	2026-2027	Difference	Biennium
\$ 310,073,270	\$ 308,721,949	(\$1,351,321)	-0.4%
\$ 588,594,293	\$ 615,953,029	\$27,358,736	4.6%
\$ 317,155,512	\$ 293,458,171	(\$23,697,341)	-7.5%
\$ 171,324,168	\$ 181,687,997	\$10,363,829	6.0%
\$ 210,100,750	\$ 220,134,216	\$10,033,466	4.8%
\$ 32,379,285	\$ 32,391,736	\$12,451	0.0%
\$ 250,386,547	\$ 263,529,119	\$13,142,572	5.2%
\$ 64,054,106	\$ 73,376,879	\$9,322,773	14.6%
\$ 731,105,527	\$ 757,833,412	\$26,727,885	3.7%
\$ 31,349,553	\$ 31,649,401	\$299,848	1.0%
\$ 63,919,273	\$ 67,350,630	\$3,431,357	5.4%
\$ 96,820,848	\$ 101,505,193	\$4,684,345	4.8%
\$ 16,685,173	\$ 19,534,261	\$2,849,088	17.1%
\$ 82,207,384	\$ 83,580,323	\$1,372,939	1.7%
\$ 50,390,178	\$ 52,958,700	\$2,568,522	5.1%
\$ 38,278,651	\$ 41,406,253	\$3,127,602	8.2%
\$ 57,946,705	\$ 56,509,406	(\$1,437,299)	-2.5%
\$ 60,673,617	\$ 61,528,264	\$854,647	1.4%
\$ 87,558,685	\$ 80,388,533	(\$7,170,152)	-8.2%
\$ 15,212,718	\$ 16,016,395	\$803,677	5.3%
\$ 384,549,262	\$ 397,833,677	\$13,284,415	3.5%
\$ 60,140,584	\$ 57,299,282	(\$2,841,302)	-4.7%
\$ 72,876,419	\$ 75,571,358	\$2,694,939	3.7%
\$ 27,424,754	\$ 26,542,159	(\$882,595)	-3.2%
\$ 359,609,989	\$ 367,905,598	\$8,295,609	2.3%
\$ 29,269,685	\$ 30,542,083	\$1,272,398	4.3%
\$ 70,073,511	\$ 69,123,293	(\$950,218)	-1.4%
\$ 69,247,726	\$ 68,949,758	(\$297,968)	-0.4%
\$ 397,541,780	\$ 429,574,206	\$32,032,426	8.1%
\$ 50,982,853	\$ 56,091,022	\$5,108,169	10.0%
\$ 34,799,021	\$ 33,460,140	(\$1,338,881)	-3.8%
\$ 123,134,974	\$ 122,141,060	(\$993,914)	-0.8%
\$ 128,195,672	\$ 130,168,024	\$1,972,352	1.5%
\$ 133,427,137	\$ 137,809,951	\$4,382,814	3.3%
\$ 238,560,266	\$ 259,076,815	\$20,516,549	8.6%
\$ 11,718,193	\$ 13,419,407	\$1,701,214	14.5%
\$ 6,189,836	\$ 6,016,924	(\$172,912)	-2.8%
•			
\$ 5,473,957,905	\$ 5,641,038,624	\$ 167,080,719	3.1%

All Formulas Funding	Gei	otal Formula neral Revenue 2024-2025	Total Formula General Revenue 2026-2027	Total Formula General Revenue Difference	% GR Difference Biennium	T	otal Formula GR-D 770 2024-2025	Total Formula GR-D 770 2026-2027		Total Formula GR-D 770 Difference	% GR-D Difference Biennium	Total Formula All Funds 2024-2025	Total Formula All Funds 2026-2027	Total Formula All Funds Difference	% All Funds Difference Biennium
Lamar State College - Orange (Infrastructure)	\$	4,485,471	\$ 4,956,020	\$ 470,549	10.5%	\$	330,613	\$ 269,9	95 \$	(60,618)	-18.3%	\$ 4,816,084	\$ 5,226,015	\$ 409,931	8.5%
Lamar Institute of Technology (Infrastructure)	\$	5,585,285	\$ 5,960,535	\$ 375,249	6.7%	\$	745,571	\$ 486,07	73 \$	(259,497)	-34.8%	\$ 6,330,856	\$ 6,446,608	\$ 115,752	1.8%
Lamar State College - Port Arthur (Infrastructure)	\$	4,989,353	\$ 5,954,991	\$ 965,638	19.4%	\$	346,695	\$ 275,4	53 \$	(71,232)	-20.5%	\$ 5,336,048	\$ 6,230,454	\$ 894,406	16.8%
LSC INFRASTRUCTURE SUBTOTAL	\$	15,060,109	\$ 16,871,545	\$ 1,811,436	12.0%	\$	1,422,879	\$ 1,031,5	32 \$	(391,347)	-27.5%	\$ 16,482,988	\$ 17,903,077	\$ 1,420,089	8.6%
TSTC - Harlingen (Infrastructure)	\$	5,205,123	\$ 6,190,513	\$ 985,390	18.9%	\$	355,049	\$ 387,43	78 \$	32,429	9.1%	\$ 6,042,676	\$ 5,352,678	\$ (689,998)	-11.4%
TSTC - West Texas (Infrastructure)	\$	4,036,497	\$ 4,349,648	\$ 313,151	7.8%	\$	124,938	\$ 150,12	71 \$	25,233	20.2%	\$ 3,552,238	\$ 4,043,995	\$ 491,757	13.8%
TSTC - Waco (Infrastructure)	\$	7,795,532	\$ 5,019,330	\$ (2,776,203)	-35.6%	\$	449,636	\$ 671,2	38 \$	221,603	49.3%	\$ 7,593,320	\$ 6,204,370	\$ (1,388,950)	-18.3%
TSTC - Marshall (Infrastructure)	\$	3,330,645	\$ 3,744,775	\$ 414,130	12.4%	\$	56,428	\$ 75,8	54 \$	19,436	34.4%	\$ 2,549,664	\$ 3,408,611	\$ 858,947	33.7%
TSTC - North Texas (Infrastructure)	\$	2,877,261	\$ 2,909,572	\$ 32,311	1.1%	\$	27,224	\$ 35,80	01 \$	8,577	31.5%	\$ 1,617,470	\$ 2,833,375	\$ 1,215,905	75.2%
TSTC - Fort Bend County (Infrastructure)	\$	3,449,825	\$ 3,590,345	\$ 140,520	4.1%	\$	55,172	\$ 85,4	)2 \$	30,230	54.8%	\$ 2,399,920	\$ 3,473,313	\$ 1,073,393	44.7%
TSTC - East Williamson County (Infrastructure)	\$	- (	\$ 2,893,432	\$ 2,893,432	100.0%	\$	-	\$ 29,9	25 \$	29,925	100.0%	\$ 2,399,920	\$ 3,473,313	\$ 1,073,393	100.0%
TSTC INFRASTRUCTURE SUBTOTAL	\$	26,694,883	\$ 28,697,615	\$ 2,002,731	7.5%	\$	1,068,447	\$ 1,435,8	79 \$	367,433	34.4%	\$ 27,763,330	\$ 30,133,494	\$ 2,370,164	8.5%
Lamar State College - Orange (I&O)	\$	18,491,557	\$ 24,747,111	\$ 6,255,554	33.8%	\$	-	\$ -	\$	-	\$ -	\$ 18,491,557	\$ 24,747,111	\$ 6,255,554	33.8%
Lamar Institute of Technology (I&O)	\$	34,946,884	\$ 40,239,666	\$ 5,292,782	15.1%	\$	-	\$ -	\$	-	\$ -	\$ 34,946,884	\$ 40,239,666	\$ 5,292,782	15.1%
Lamar State College - Port Arthur (I&O)	\$	19,686,044	\$ 30,196,829	\$ 10,510,785	53.4%	\$	-	\$ -	\$	-	\$ -	\$ 19,686,044	\$ 30,196,829	\$ 10,510,785	53.4%
LSC 1&O SUBTOTAL	\$	73,124,486	\$ 95,183,607	\$ 22,059,121	30.2%	\$	-	\$ -	\$	-	\$ -	\$ 73,124,486	\$ 95,183,607	\$ 22,059,121	30.2%
TSTC - Harlingen (I&O)	\$	55,364,691	\$ 47,927,114	\$ (7,437,577)	-13.4%	\$	-	\$ -	\$	_	\$ -	\$ 55,364,691	\$ 47,927,114	\$ (7,437,577)	-13.4%
TSTC - West Texas (I&O)	\$	29,594,282	\$ 30,249,928	\$ 655,646	2.2%	\$	-	\$ -	\$	-	\$ -	\$ 29,594,282	\$ 30,249,928	\$ 655,646	2.2%
TSTC - Waco (I&O)	\$	84,303,681	\$ 77,999,908	\$ (6,303,773)	-7.5%	\$	-	\$ -	\$	-	\$ -	\$ 84,303,681	\$ 77,999,908	\$ (6,303,773)	-7.5%
TSTC - Marshall (I&O)	\$	15,841,531	\$ 16,429,500	\$ 587,969	3.7%	\$	-	\$ -	\$	-	\$ -	\$ 15,841,531	\$ 16,429,500	\$ 587,969	3.7%
TSTC - North Texas (I&O)	\$	2,541,975	\$ 6,339,141	\$ 3,797,166	149.4%	\$	-	\$ -	\$	-	\$ -	\$ 2,541,975	\$ 6,339,141	\$ 3,797,166	149.4%
TSTC - Fort Bend County (I&O)	\$	2,561,066	\$ 5,390,674	\$ 2,829,609	110.5%	\$		\$ -	\$	-	\$ -	\$ 2,561,066	\$ 5,390,674	\$ 2,829,609	110.5%
TSTC - East Williamson County (I&O)	\$	- !	\$ 5,870,961	\$ 5,870,961	100.0%	\$	-	\$ -	\$	-	\$ -	\$ -	\$ 5,870,961	\$ 5,870,961	100.0%
TSTC I&O SUBTOTAL	\$	190,207,226	\$ 190,207,226	\$ -	0.0%	\$	-	\$ -	\$	-	\$ -	\$ 190,207,226	\$ 190,207,226	\$ -	0.0%
TOTAL LSC AND TSTC	\$	305,086,704	\$ 330,959,993	\$ 25,873,289	8.5%	\$	2,491,326	\$ 2,467,4	11 \$	(23,915)	-1.0%	\$ 307,578,030	\$ 333,427,404	\$ 25,849,374	8.4%
GRAND TOTAL ALL FORMULA ELEMENTS	\$	4,462,159,301	\$ 4,474,246,264	\$ 12,086,964	0.3%	\$	1,319,376,634	\$ 1,500,219,70	54 \$	180,843,129	13.7%	\$ 5,781,535,935	\$ 5,974,466,028	\$ 192,930,093	3.3%

All Formulas and Drivers	Total Formula All Funds 2024-2025	Formula All Funds 2026-2027	Formula All Funds Difference	% All Funds Difference Biennium	Formula WSCH 2024-2025	Formula WSCH 2026-2027	Formula Biennial Difference	% Difference Biennium	Predicted Square Feet 2024-2025	Formula PSF 2026-2027	Formula Biennial Difference	% Difference Biennium
UT Arlington	\$ 310,073,270	308,721,949	(\$1,351,321)	-0.4%	2,278,978	2,402,806	123,828	5.4%	3,555,033	3,641,337	86,305	2.4%
UT Austin	\$ 588,594,293	615,953,029	\$27,358,736	4.6%	3,976,869	4,422,034	445,166	11.2%	10,531,499	11,057,704	526,205	5.0%
UT Dallas	\$ 317,155,512	293,458,171	(\$23,697,341)	-7.5%	2,358,317	2,307,444	(50,874)	-2.2%	3,342,664	3,336,207	(6,457)	-0.2%
UT El Paso	\$ 171,324,168	181,687,997	\$10,363,829	6.0%	1,198,320	1,351,336	153,016	12.8%	2,509,526	2,545,733	36,207	1.4%
UT Rio Grande Valley	\$ 210,100,750	220,134,216	\$10,033,466	4.8%	1,519,637	1,706,864	187,226	12.3%	2,647,878	2,731,349	83,471	3.2%
UT Permian Basin	\$ 32,379,285	32,391,736	\$12,451	0.0%	215,838	232,281	16,442	7.6%	397,489	403,221	5,733	1.4%
UT San Antonio	\$ 250,386,547	263,529,119	\$13,142,572	5.2%	1,763,614	1,988,579	224,966	12.8%	3,402,468	3,417,656	15,188	0.4%
UT Tyler	\$ 64,054,106	73,376,879	\$9,322,773	14.6%	465,715	567,699	101,984	21.9%	764,420	<i>7</i> 94 <b>,</b> 911	30,491	4.0%
Texas A&M University	\$ 731,105,527	757,833,412	\$26,727,885	3.7%	5,353,583	5,966,930	613,347	11.5%	8,860,023	8,779,866	(80,157)	-0.9%
Texas A&M Univ. at Galveston	\$ 31,349,553	31,649,401	\$299,848	1.0%	177,093	188,428	11,335	6.4%	301,985	316,762	1 <i>4,77</i> 8	4.9%
Prairie View A&M University	\$ 63,919,273	67,350,630	\$3,431,357	5.4%	414,477	478,039	63,562	15.3%	1,097,251	1,091,179	(6,072)	-0.6%
Tarleton State University	\$ 96,820,848	101,505,193	\$4,684,345	4.8%	705,096	794,113	89,017	12.6%	1,185,596	1,204,184	18,588	1.6%
Texas A&M University - Central Texas	\$ 16,685,173	19,534,261	\$2,849,088	1 <i>7</i> .1%	104,148	135,412	31,264	30.0%	180,438	177,692	(2,746)	-1.5%
Texas A&M University - Corpus Christi	\$ 82,207,384	83,580,323	\$1,372,939	1.7%	588,292	636,586	48,295	8.2%	1,057,517	1,041,707	(15,811)	-1.5%
Texas A&M University - Kingsville	\$ 50,390,178	52,958,700	\$2,568,522	5.1%	339,720	385,954	46,234	13.6%	725,583	758,972	33,389	4.6%
Texas A&M University - San Antonio	\$ 38,278,651	41,406,253	\$3,127,602	8.2%	253,258	302,431	49,174	19.4%	530,045	522,001	(8,045)	-1.5%
Texas A&M International University	\$ 57,946,705	56,509,406	(\$1,437,299)	-2.5%	406,949	427,233	20,284	5.0%	716,970	676,746	(40,224)	-5.6%
West Texas A&M University	\$ 60,673,617	61,528,264	\$854,647	1.4%	434,861	467,649	32,789	7.5%	813,319	812,294	(1,024)	-0.1%
East Texas A&M University	\$ 87,558,685	80,388,533	(\$7,170,152)	-8.2%	660,399	643,563	(16,836)	-2.5%	823,626	810,958	(12,667)	-1.5%
Texas A&M - Texarkana	\$ 15,212,718	16,016,395	\$803,677	5.3%	87,330	98,672	11,342	13.0%	199,560	205,344	5,784	2.9%
University of Houston	\$ 384,549,262	397,833,677	\$13,284,415	3.5%	2,817,113	3,123,264	306,150	10.9%	4,977,175	4,925,578	(51,597)	-1.0%
UH-Clear Lake	\$ 60,140,584	57,299,282	(\$2,841,302)	-4.7%	444,694	451,331	6,637	1.5%	653,194	660,468	7,274	1.1%
UH-Downtown	\$ 72,876,419	75,571,358	\$2,694,939	3.7%	526,292	587,031	60,739	11.5%	925,612	917,206	(8,407)	-0.9%
UH-Victoria	\$ 27,424,754	26,542,159	(\$882,595)	-3.2%	182,138	186,894	4,755	2.6%	288,456	272,233	(16,223)	-5.6%
University of North Texas	\$ 359,609,989	367,905,598	\$8,295,609	2.3%	2,651,769	2,869,681	217,912	8.2%	3,872,527	4,057,000	184,473	4.8%
University of North Texas at Dallas	\$ 29,269,685	30,542,083	\$1,272,398	4.3%	193,861	218,725	24,865	12.8%	334,834	332,793	(2,041)	-0.6%
Stephen F. Austin State Univ.	\$ 70,073,511	69,123,293	(\$950,218)	-1.4%	493,519	521,196	27,677	5.6%	1,074,923	1,059,660	(15,263)	-1.4%
Texas Southern University	\$ 69,247,726	68,949,758	(\$297,968)	-0.4%	469,180	513,314	44,134	9.4%	1,134,594	1,010,211	(124,384)	-11.0%
Texas Tech University	\$ 397,541,780	429,574,206	\$32,032,426	8.1%	2,829,586	3,296,547	466,961	16.5%	5,217,451	5,283,391	65,941	1.3%
Angelo State University	\$ 50,982,853	56,091,022	\$5,108,169	10.0%	363,743	432,142	68,399	18.8%	683,545	704,631	21,086	3.1%
Midwestern State University	\$ 34,799,021	33,460,140	(\$1,338,881)	-3.8%	228,608	230,510	1,902	0.8%	468,916	466,266	(2,650)	-0.6%
Texas Woman's University	\$ 123,134,974	122,141,060	(\$993,914)	-0.8%	930,906	982,279	51,373	5.5%	1,208,318	1,259,019	50,701	4.2%
Lamar University	\$ 128,195,672	130,168,024	\$1,972,352	1.5%	971,829	1,049,650	<i>77,</i> 821	8.0%	1,122,984	1,161,258	38,274	3.4%
Sam Houston State University	\$ 133,427,137	137,809,951	\$4,382,814	3.3%	950,776	1,047,044	96,268	10.1%	1,828,581	1,785,221	(43,359)	-2.4%
Texas State University	\$ 238,560,266	259,076,815	\$20,516,549	8.6%	1,658,374	1,937,627	279,253	16.8%	3,585,351	3,754,776	169,425	4.7%
Sul Ross State University	\$ 11,718,193	13,419,407	\$1,701,214	14.5%	58,547	75,922	17,375	29.7%	186,401	188,008	1,607	0.9%
Sul Ross State Univ. Rio Grande College	\$ 6,189,836	6,016,924	(\$172,912)	-2.8%	24,877	25,168	291	1.2%	53,463	53,325	(138)	-0.3%
GENERAL ACADEMIC SUBTOTAL	\$ 5,473,957,905 \$	5,641,038,624 \$	167,080,719	3.1%	39,098,306	43,052,379	3,954,073	10.1%	71,259,214	72,216,869	957,655	1.3%

	_	1		1		0/ 411 = 1					0/		T		2/
		Total Formula	Formula		Formula	% All Funds		Formula	Formula	Formula	%	Predicted	Formula	Formula	%
All Formulas and Drivers		All Funds 2024-2025	All Funds 2026-2027		Biennial Difference	Difference Biennium		CH/RTV 024-2025	CH/RTV 2026-2027	Biennial Difference	Difference Biennium	Square Feet 2024-2025	PSF 2026-2027	Biennial Difference	Difference Biennium
	<u> </u>	2024-2025	2026-2027		Difference	biennium		024-2025	2020-2027	Difference	biennium	2024-2025	2020-2027	Difference	biennium
Lamar State College - Orange (Infrastructure)	\$	4,816,084	\$ 5,226,015	\$	409,931	8.5%		_	-	_	_	183,356	318,541	135,185	73.7%
Lamar Institute of Technology (Infrastructure)	\$	6,330,856	\$ 6,446,608	\$	115.752	1.8%		-	_	-	_	297,872	209,880	(87,992)	-29.5%
Lamar State College - Port Arthur (Infrastructure)	\$	5,336,048	\$ 6,230,454	\$	894,406	16.8%		-	_	-	_	209,483	251,250	41,767	19.9%
<u> </u>			•		•						'		,	·	
LSC INFRASTRUCTURE SUBTOTAL		16,482,988	17,903,077	\$	1,420,089	8.6%		-	-	-	-	690,711	779,671	88,960	12.9%
TOTO III II III III III		5 5 ( 0 1 7 0	¢		1 017 010	10.20/						277 000	201.000	24000	8.6%
TSTC - Harlingen (Infrastructure)	\$	5,560,172			1,017,819 338.384	18.3% 8.1%		-	-	-	-	277,989	301,998	24,009 8.310	6.9%
TSTC - West Texas (Infrastructure) TSTC - Waco (Infrastructure)	\$	4,161,435 8,245,168			(2,554,600)	-31.0%		-	-	-		120,246 588,809	128,556 545,369	(43,440)	-7.4%
TSTC - Waco (Infrastructure)	\$	3,387,073			433,566	12.8%		-	-	-	-	65,642	73,580	7,938	12.1%
TSTC - North Texas (Infrastructure)	\$	2,904,485	\$ 2,945,373		40,888	1.4%		-	-		-	38,316	44,163	5,847	15.3%
TSTC - Fort Bend County (Infrastructure)	\$	3,504,997	\$ 3,675,747		170,750	4.9%		-	-		-	78,655	93,600	14,945	19.0%
TSTC - East Williamson County (Infrastructure)	\$	3,304,777	\$ 2,923,357		2,923,357	100.0%		-	-			70,033	41,049	41,049	100.0%
131C - Edsi Williamson Cooliny (Illinashociole)	Ψ	-	ψ 2,723,037	ĮΨ	2,723,337	100.070			-	_		Ū	41,047	41,047	100.070
TSTC INFRASTRUCTURE SUBTOTAL		27,763,330	30,133,494	\$	2,370,164	8.5%		-	-	-	_	1,169,657	1,228,315	58,658	5.0%
Lamar State College - Orange (I&O)	\$	18,491,557	\$ 24,747,111	•	6,255,554	33.8%		1,106,758	1,313,750	206,99	2 18.7%		_	_	_
Lamar Institute of Technology (I&O)	\$	34,946,884	\$ 40,239,666		5,292,782	15.1%		2,160,262	2,215,596	55,3			-		
Lamar State College - Port Arthur (I&O)	\$	19,686,044	\$ 30,196,829		10,510,785	53.4%		1,213,647	1,666,266	452,6			_	_	_
Estituti orano estitogo i en vitino. (i.e.e)	<u> </u>	. , , 000, 0	ψ σση. γσησε γ		. 0,0 . 0,1 00	33.170		.72.070.7	.,000,200	.02/0	07.070	<u> </u>	L		
LSC I&O SUBTOTAL*	\$	73,124,486	\$ 95,183,607	\$	22,059,121	30.2%		4,480,667	5,195,612	714,94	16.0%	-	-	-	-
	_														
TSTC - Harlingen (I&O)	\$	55,364,691	\$ 47,927,114	_	(7,437,577)	-13.4%	\$	154,219,196	\$103,382,534.32			-	-	-	-
TSTC - West Texas (I&O)	\$	29,594,282	\$ 30,249,928		655,646	2.2%	\$	82,435,326	\$65,251,461.51	\$ (17,183,86		-	-	-	-
TSTC - Waco (I&O)	\$	84,303,681	\$ 77,999,908		(6,303,773)	-7.5%	\$	234,829,196	\$168,251,902.35			-	-	-	-
TSTC - Marshall (I&O)	\$	15,841,531	\$ 16,429,500		587,969	3.7%	\$	44,126,827	\$35,439,715.87		-1	-	-	-	-
TSTC - North Texas (I&O)	\$	2,541,975			3,797,166	149.4%	\$	7,080,710	\$11,628,106		_	-	-	-	-
TSTC - Fort Bend County (I&O)	\$	2,561,066	\$ 5,390,674		2,829,609	110.5%	\$	7,133,887	\$13,674,023.15			-	-	-	-
TSTC - East Williamson County (I&O)	\$	-	\$ 5,870,961	\$	5,870,961	100.0%	\$	-	\$11,777,633.16	\$ 11,777,63	100.0%	-	-	-	-
TSTC I&O SUBTOTAL*	\$	190,207,226	\$ 190,207,226	\$		0.0%	\$	529,825,143	409,405,376	\$ (120,419,70	-22.7%	_	_		
. S. C. ING GODINA	_	, ,	,,20,,220	1 7		2.2 /0	т	,,	,,				<u> </u>		
TOTAL LSCs AND TSTC	\$	307,578,030	\$ 333,427,404	\$	25,849,374	8.4%		534,305,810	414,600,988	(119,704,8	-22.4%	1,860,368	2,007,986	147,618	7.9%
GRAND TOTAL ALL FORMULA ELEMENTS		5,781,535,935	5,974,466,028	s	192,930,093	3.3%		573,404,116	457,653,367	(115,750,74	9) -20.2%	73,119,582	74,224,855	1,105,273	1.5%
		.,,,	2,22 2,22,020		,,	2.2.70		,	,,	( ) ( )	,	, /	,== .,500	.,,2.	70

<sup>\*</sup> Instruction and Operations All Funds for Lamar State Colleges and TSTCs contains General Revenue only; General Revenue-Dedicated 770 does not count against them in the I&O formula.

Instruction and Operations	I&O Formula GR 2024-2025	Fall I&O GR 2026-2027	Fall Biennial Difference	% GR Difference Biennium	I&O Formula GR-D 770 2024-2025	Fall I&O GRD-770 2026-2027	Fall Biennial Difference	% GR-D Difference Biennium	I&O Formula All Funds 2024-2025	Fall I&O All Funds 2026-2027	Fall Biennial Difference	% All Funds Difference Biennium
UT Arlinaton	\$ 187,844,919	180,712,450	(\$7,132,470)	-3.8%	 81,453,585	\$ 84,333,443	\$ 2,879,859	3.5%	\$ 269,298,504	\$ 265,045,893	\$ (4,252,611)	-1.6%
UT Austin	\$ 343,205,043		\$5,781,391	1.7%	\$ 126,727,058	\$ 138,794,094	\$ 12,067,036	9.5%	\$ 469,932,101	\$ 487,780,528	\$ 17,848,427	3.8%
UT Dallas	\$ 203,086,893		(\$30,714,023)	-15.1%	\$ 75,586,901	\$ 82,153,893	\$ 6.566,992	8.7%	\$ 278.673.794	·	\$ (24,147,031)	-8.7%
UT El Paso	\$ 112,640,896		\$5,378,666	4.8%	\$ 28,960,232	\$ 31,041,977	\$ 2,081,745	7.2%	\$ 141,601,128	· · · · · · · · · · · · · · · · · · ·	\$ 7,460,411	5.3%
UT Rio Grande Valley	\$ 139,120,415		\$8,866,891	6.4%	\$ 40,449,606	\$ 40,291,388	\$ (158,217)	-0.4%	\$ 179,570,021	\$ 188,278,695	\$ 8,708,674	4.8%
UT Permian Basin	\$ 16,651,980		\$861,032	5.2%	\$ 8,852,870	\$ 8,109,115	\$ (743,756)	-8.4%	\$ 25,504,850	\$ 25,622,126	\$ 117,276	0.5%
UT San Antonio	\$ 165,841,279		(\$4,185,418)	-2.5%	\$ 42,558,562	\$ 57,698,011	\$ 15,139,449	35.6%	\$ 208,399,841		\$ 10,954,031	5.3%
UT Tyler	\$ 42,489,164	1 \$ 51,729,259	\$9,240,095	21.7%	\$ 12,542,708	\$ 12,267,132	\$ (275,576)	-2.2%	\$ 55,031,872	\$ 63,996,391	\$ 8,964,519	16.3%
Texas A&M University	\$ 518,247,554	4 \$ 528,832,111	\$10,584,556	2.0%	\$ 114,365,862	\$ 129,360,916	\$ 14,995,055	13.1%	\$ 632,613,416	\$ 658,193,027	\$ 25,579,611	4.0%
Texas A&M Univ. at Galveston	\$ 15,509,871	1 \$ 15,617,418	\$107,547	0.7%	\$ 5,416,592	\$ 5,167,482	\$ (249,110)	-4.6%	\$ 20,926,463	\$ 20,784,900	\$ (141,563)	-0.7%
Prairie View A&M University	\$ 26,024,044	4 \$ 25,661,240	(\$362,804)	-1.4%	\$ \$ 22,953,175	\$ 27,069,730	\$ 4,116,555	17.9%	\$ 48,977,219	\$ 52,730,970	\$ 3,753,751	7.7%
Tarleton State University	\$ 68,178,696	5 \$ 65,665,885	(\$2,512,812)	-3.7%	\$ 15,139,913	\$ 21,930,168	\$ 6,790,256	44.9%	\$ 83,318,609	\$ 87,596,053	\$ 4,277,444	5.1%
Texas A&M University - CTX	\$ 10,105,876	5 \$ 11,625,784	\$1,519,908	15.0%	\$ 2,200,957	\$ 3,311,071	\$ 1,110,114	50.4%	\$ 12,306,833	\$ 14,936,855	\$ 2,630,022	21.4%
Texas A&M University - CC	\$ 51,257,401	48,672,449	(\$2,584,952)	-5.0%	\$ 18,258,883	\$ 21,547,359	\$ 3,288,476	18.0%	\$ 69,516,284	\$ 70,219,808	\$ 703,524	1.0%
Texas A&M University - Kingsville	\$ 26,736,099	28,481,032	\$1,744,933	6.5%	\$ 13,407,318	\$ 14,092,316	\$ 684,998	5.1%	\$ 40,143,417	\$ 42,573,348	\$ 2,429,931	6.1%
Texas A&M University - SA	\$ 21,360,814	4 \$ 24,323,012	\$2,962,197	13.9%	\$ 8,565,720	\$ 9,037,223	\$ 471,504	5.5%	\$ 29,926,534	\$ 33,360,235	\$ 3,433,701	11.5%
Texas A&M International University	\$ 35,776,501	33,673,471	(\$2,103,030)	-5.9%	\$ 12,311,131	\$ 13,453,199	\$ 1,142,068	9.3%	\$ 48,087,632	\$ 47,126,670	\$ (960,962)	-2.0%
West Texas A&M University	\$ 39,677,641	\$ 39,481,698	(\$195,943)	-0.5%	\$ 11,708,258	\$ 12,103,222	\$ 394,964	3.4%	\$ 51,385,899	\$ 51,584,920	\$ 199,021	0.4%
East Texas A&M University	\$ 71,592,210	64,330,102	(\$7,262,109)	-10.1%	\$ 6,444,718	\$ 6,659,295	\$ 214,578	3.3%	\$ 78,036,928	\$ 70,989,397	\$ (7,047,531)	-9.0%
Texas A&M - Texarkana	\$ 7,401,470	8,146,003	\$744,533	10.1%	\$ 2,918,024	\$ 2,738,204	\$ (179,820)	-6.2%	\$ 10,319,494	\$ 10,884,207	\$ 564,713	5.5%
University of Houston	\$ 251,321,010	257,923,327	\$6,602,317	2.6%	\$ 81,566,993	\$ 86,593,933	\$ 5,026,940	6.2%	\$ 332,888,003	\$ 344,517,260	\$ 11,629,257	3.5%
UH-Clear Lake	\$ 39,563,227	37,289,099	(\$2,274,128)	-5.7%	\$ 12,984,691	\$ 12,495,821	\$ (488,870)	-3.8%	\$ 52,547,918	\$ 49,784,920	\$ (2,762,998)	-5.3%
UH-Downtown	\$ 41,333,268	3 \$ 44,614,139	\$3,280,871	7.9%	\$ 20,856,716	\$ 20,139,403	\$ (717,313)	-3.4%	\$ 62,189,984	\$ 64,753,542	\$ 2,563,558	4.1%
UH-Victoria	\$ 15,283,344	15,075,290	(\$208,055)	-1.4%	\$ 6,239,272	\$ 5,540,341	\$ (698,930)	-11.2%	\$ 21,522,616	\$ 20,615,631	\$ (906,985)	-4.2%
University of North Texas	\$ 208,317,393	3 \$ 174,264,930	(\$34,052,463)	-16.3%	\$ 105,032,514	\$ 142,280,470	\$ 37,247,956	35.5%	\$ 313,349,907	\$ 316,545,400	\$ 3,195,493	1.0%
University of North Texas at Dallas	\$ 19,377,575	18,884,516	(\$493,059)	-2.5%	\$ 3,530,219	\$ 5,242,365	\$ 1,712,146	48.5%	\$ 22,907,794	\$ 24,126,881	\$ 1,219,087	5.3%
Stephen F. Austin State Univ.	\$ 49,700,448	3 \$ 45,292,170	(\$4,408,278)	-8.9%	\$ 8,616,925	\$ 12,199,339	\$ 3,582,414	41.6%	\$ 58,317,373	\$ 57,491,509	\$ (825,864)	-1.4%
Texas Southern University	\$ 29,678,746	24,810,838	(\$4,867,908)	-16.4%	\$ 25,762,550	\$ 31,811,211	\$ 6,048,661	23.5%	\$ 55,441,296	\$ 5 <mark>6,622,049</mark>	\$ 1,180,753	2.1%
Texas Tech University	\$ 271,828,339	9 \$ 292,728,427	\$20,900,087	7.7%	\$ 62,533,563	\$ 70,903,191	\$ 8,369,629	13.4%	\$ 334,361,902	\$ 363,631,618	\$ 29,269,716	8.8%
Angelo State University	\$ 33,526,612	2 \$ 35,964,769	\$2,438,157	7.3%	\$ 9,455,617	\$ 11,703,472	\$ 2,247,855	23.8%	\$ 42,982,229	\$ 47,668,241	\$ 4,686,012	10.9%
Midwestern State University	\$ 21,433,531	19,476,068	(\$1,957,463)	-9.1%	\$ 5,580,277	\$ 5,950,767	\$ 370,490	6.6%	\$ 27,013,808	\$ 25,426,835	\$ (1,586,973)	-5.9%
Texas Woman's University	\$ 94,179,285	5 \$ 86,347,126	(\$7,832,159)	-8.3%	\$ 15,822,481	\$ 22,004,970	\$ 6,182,489	39.1%	\$ 110,001,766	\$ 108,352,096	\$ (1,649,670)	-1.5%
Lamar University	\$ 88,087,120	88,442,890	\$355,770	0.4%	\$ \$ 26,750,342	\$ 27,340,612	\$ 590,270	2.2%	\$ 114,837,462	\$ 115,783,502	\$ 946,040	0.8%
Sam Houston State University	\$ 85,523,455	5 \$ 92,114,986	\$6,591,531	7.7%	\$ \$ 26,826,314	\$ 23,381,146	\$ (3,445,168)	-12.8%	\$ 112,349,769	\$ 115,496,132	\$ 3,146,363	2.8%
Texas State University	\$ 147,020,385	5 \$ 160,339,696	\$13,319,311	9.1%	\$ 48,943,610	\$ 53,393,780	\$ 4,450,170	9.1%	\$ 195,963,995	\$ 213,733,476	\$ 1 <i>7,</i> 769,481	9.1%
Sul Ross State University	\$ 5,174,382		\$1,986,227	38.4%	\$ 1,743,902	\$ 1,214,078	\$ (529,824)	-30.4%	\$ 6,918,284	\$ 8,374,687	\$ 1,456,403	21.1%
Sul Ross State Univ. RGC	\$ 2,231,627	2,140,451	(\$91,176)	-4.1%	\$ 708,006	\$ 635,777	\$ (72,229)	-10.2%	\$ 2,939,633	\$ 2,776,228	\$ (163,405)	-5.6%
GENERAL ACADEMICS I&O SUBTOTAL	\$ 3,506,328,516	3,496,356,289	\$ (9,972,227)	-0.3%	\$ 1,113,776,062	\$ 1,253,989,915	\$ 140,213,853	12.6%	\$ 4,620,104,578	\$ 4,750,346,204	\$ 130,241,626	2.8%

Instruction and Operations		I&O Formula GR	Fall I&O GR	Fall Biennial	% GR Difference		I&O Formula GR-D 770	GR	III I&O RD-770	Fall Biennial	% GR-D Difference		I&O Formula All Funds	Fall I&O All Funds	Fall Biennial	% All Funds Difference
		2024-2025	2026-2027	Difference	Biennium		2024-2025	202	26-2027	Difference	Biennium		2024-2025	2026-2027	Difference	Biennium
Lamar State College - Orange (I&O)	¢	18,491,557	\$ 24,747,111	\$ 6,255,554	33.8%	¢	. 1	¢		¢	0.0%	¢	18,491,557 \$	24,747,111	\$ 6,255,554	33.8%
Lamar Institute of Technology (I&O)	¢	34,946,884	\$ 40,239,666	\$ 5,292,782	15.1%	4	-	¢	-	ф <u>-</u>	0.0%	\$	34,946,884 \$	40,239,666		15.1%
Lamar State College - Port A. (I&O)	\$	19,686,044			53.4%	\$	-	\$	-	\$ -	0.0%	\$	19,686,044 \$	30,196,829		53.4%
LSC I&O SUBTOTAL	\$	73,124,486	\$ 95,183,607	\$ 22,059,121	30.2%	\$	<u>-</u>	\$	- 1	\$ -	0.0%	\$	73,124,486 \$	95,183,607	\$ 22,059,121	30.2%
300,000,000,000	<u> </u>	. 5,121,100	70/100/001	Ψ 12,002,121	00.270			<del>*</del>	1	Ψ	0.0 70	Ψ.	, c,,,,,,,,,,,,,,,,,,,,,,,,,,,,,,,,,,,	20/100/00/	¥ ==/00//:=:	33.270
TSTC - Harlingen (I&O)	\$	55,364,691	\$ 47,927,114	\$ (7,437,577)	-13.4%	\$	-	\$	-	\$ -	0.0%	\$	55,364,691 \$	47,927,114	\$ (7,437,577)	-13.4%
TSTC - West Texas (I&O)	\$	29,594,282	\$ 30,249,928	\$ 655,646	2.2%	\$	-	\$	-	\$ -	0.0%	\$	29,594,282 \$	30,249,928	\$ 655,646	2.2%
TSTC - Marshall (I&O)	\$	15,841,531	\$ 16,429,500	\$ 587,969	3.7%	\$	-	\$	-	\$ -	0.0%	\$	15,841,531 \$	16,429,500	\$ 587,969	3.7%
TSTC - Waco (I&O)	\$	84,303,681	\$ 77,999,908	\$ (6,303,773)	-7.5%	\$	-	\$	-	\$ -	0.0%	\$	84,303,681 \$	77,999,908	\$ (6,303,773)	-7.5%
TSTC - Fort Bend County (I&O)	\$	2,561,066	\$ 5,390,674	\$ 2,829,609	0.0%	\$	-	\$	-	\$ -	0.0%	\$	2,561,066 \$	5,390,674	\$ 2,829,609	110.5%
TSTC - North Texas (I&O)	\$	2,541,975	\$ 6,339,141	\$ 3,797,166	0.0%	\$	-	\$	-	\$ -	0.0%	\$	2,541,975 \$	6,339,141	\$ 3,797,166	149.4%
TSTC - East Williamson County (I&O)	\$	-	\$ 5,870,961	\$ 5,870,961	100.0%	\$	-	\$	-	\$ -	0.0%	\$	- \$	5,870,961	\$ 5,870,961	100.0%
TSTC I&O SUBTOTAL	\$	190,207,226	\$ 190,207,226	\$ -	0.0%	\$	-	\$	-	\$ -	0.0%	\$	190,207,226 \$	190,207,226	\$ -	0.0%
TOTAL LSCs AND TSTC I&O	¢	263,331,712	\$ 285 300 833	\$ 22,059,121	8.4%	T e	<u>.</u> I	¢	_ [	¢ _	0.0%	¢	263,331,712 \$	285,390,833	\$ 22,059,121	8.4%
IOINE ESCS MIND ISIC INO	7	203,331,712	φ <u>203,370,833</u>	φ 22,037,121	0.4%	7	-	4	- [	<del>-</del>	0.0%	₽	203,331,712 <b>3</b>	203,370,833	φ 22,037,121	<b>0.4</b> 70
GRAND TOTAL I&O	\$	3,769,660,228	\$ 3,781,747,122	\$ 12,086,894	0.3%	\$	1,113,776,062	\$ 1,25	53,989,915	\$ 140,213,853	12.6%	\$	4,883,436,290 \$	5,035,737,037	\$ 152,300,747	3.1%

### General Academic Institutions, Lamar State Colleges, and Texas State Technical Colleges Infrastructure Formula Allocations Compared to 2024-25 Appropriated - House

		Infrastructure		Fall		% GR		INF Formula	Fall			% GR-D		INF Formula		II INF			% All Funds
Infrastructure		Formula GR		NF GR	Biennial	Difference		GR-D 770	INF GR-D 770		Biennial	Difference		All Funds		Funds		ennial	Difference
	▎╚	2024-2025	20	26-2027	Difference	Biennium	L	2024-2025	2026-2027		Difference	Biennium		2024-2025	202	6-2027	Diff	ference	Biennium
				T		T =	_				T	1	_						
UT Arlington	\$	25,920,815	\$	//	\$ 1,361,707	5.3%		14,853,951	\$ 16,393,534	_	1,539,583	10.4%	\$	40,774,766		43,676,056		2,901,290	7.1
UT Austin	\$	95,552,128	\$	, . , . , . ,	\$ 5,640,263	5.9%		23,110,064		_	3,870,046	16.7%	\$	118,662,192		28,172,501	\$ 9	7,510,309	8.0
UT Dallas	\$	24,697,620	\$		\$ (1,736,064)	-7.0%	3		\$ 15,969,852		2,185,754	15.9%	\$	38,481,718		38,931,408	\$	449,690	1.2
UT El Paso	\$	24,441,825	\$		\$ 2,150,399	8.8%	3		\$ 6,034,234		753,019	14.3%	\$	., ., .		32,626,458		2,903,418	9.8
UT Rio Grande Valley	\$	23,154,301	\$	77	\$ 868,998	3.8%	\$	,	\$ 7,832,222	_	455,794	6.2%	\$	30,530,729	\$	31,855,521		1,324,792	4.3
UT Permian Basin	\$	5,260,017	\$	5,193,284	\$ (66,733)	-1.3%	3	,,	\$ 1,576,326		(38,092)	-2.4%	\$	6,874,435	\$	6,769,610		(104,825)	-1.5
UT San Antonio	\$	34,225,687	\$	. , ,	\$ (1,266,326)	-3.7%	3	,, , ,	\$ 11,215,886		3,454,867	44.5%	\$	41,986,706		44,175,247		2,188,541	5.2
UT Tyler	\$	6,734,934	\$	6,995,886	+/	3.9%		2,287,300	\$ 2,384,602		97,302	4.3%	\$	9,022,234	\$	9,380,488		358,254	4.0
Texas A&M University	\$	77,636,244	\$		\$ (3,142,263)	-4.0%	,		\$ 25,146,402		4,290,535	20.6%	\$	98,492,111		99,640,383	\$ 1	1,148,272	1.2
Texas A&M Univ. at Galveston	\$	9,435,315	\$	9,859,997	\$ 424,682	4.5%	3		\$ 1,004,504		16,729	1.7%	\$	-, -,		10,864,501	\$	441,411	4.2
Prairie View A&M University	\$	10,756,291	\$	9,357,590	\$ (1,398,701)	-13.0%	3	4,185,763	\$ 5,262,070		1,076,307	25.7%	\$	14,942,054	\$	14,619,660	\$	(322,394)	-2.2
Tarleton State University	\$	10,741,311	\$	9,646,146	\$ (1,095,165)	-10.2%	,	, ,	\$ 4,262,994	_	1,502,066	54.4%	\$	-11		13,909,140	\$	406,901	3.0
Texas A&M University - Central Texas	\$	3,976,971	\$	-,,	\$ (23,203)	-0.6%	,	401,369	\$ 643,638	\$	242,269	60.4%	\$	4,378,340	\$	4,597,406	\$	219,066	5.0
Texas A&M University - Corpus Christi	\$	9,361,393	\$	9,171,935	\$ (189,458)	-2.0%	,	3,329,707	\$ 4,188,580	\$	858,873	25.8%	\$	12,691,100	\$	13,360,515	\$	669,415	5.3
Texas A&M University - Kingsville	\$	7,801,790	\$	7,645,954	\$ (155,836)	-2.0%	,	2,444,971	\$ 2,739,398		294,427	12.0%	\$	10,246,761	\$	10,385,352	\$	138,591	1.4
Texas A&M University - San Antonio	\$	6,790,064	\$	6,289,276	\$ (500,788)	-7.4%	3	1,562,053	\$ 1,756,742	\$	194,689	12.5%	\$	8,352,117	\$	8,046,018	\$	(306,099)	-3.7
Texas A&M International University	\$	7,614,004	\$	6,767,576	\$ (846,428)	-11.1%	5	2,245,069	\$ 2,615,160	\$	370,091	16.5%	\$	9,859,073	\$	9,382,736	\$	(476,337)	-4.8
West Texas A&M University	\$	7,152,589	\$	7,590,606	\$ 438,017	6.1%	5	2,135,129	\$ 2,352,738	\$	217,609	10.2%	\$	9,287,718	\$	9,943,344	\$	655,626	<i>7</i> .1
East Texas A&M University	\$	8,346,492	\$	8,104,640	\$ (241,852)	-2.9%	,	1,175,265	\$ 1,294,496	\$	119,231	10.1%	\$	9,521,757	\$	9,399,136	\$	(122,621)	-1.3
Texas A&M - Texarkana	\$	4,361,090	\$	4,599,910	\$ 238,820	5.5%	,	532,134	\$ 532,278	\$	144	0.0%	\$	4,893,224	\$	5,132,188	\$	238,964	4.9
University of Houston	\$	36,786,626	\$	36,483,469	\$ (303,157)	-0.8%	,	14,874,633	\$ 16,832,948	\$	1,958,315	13.2%	\$	51,661,259	\$ .	53,316,417	\$ 1	1,655,158	3.2
UH-Clear Lake	\$	5,224,766	\$	5,085,306	\$ (139,460)	-2.7%	,	2,367,900	\$ 2,429,056	\$	61,156	2.6%	\$	7,592,666	\$	7,514,362	\$	(78,304)	-1.0
UH-Downtown	\$	6,882,985	\$	6,902,928	\$ 19,943	0.3%	(	3,803,450	\$ 3,914,888	\$	111,438	2.9%	\$	10,686,435	\$	10,817,816	\$	131,381	1.2
UH-Victoria	\$	4,764,339	\$	4,849,544	\$ 85,205	1.8%	(	1,137,799	\$ 1,076,984	\$	(60,815)	-5.3%	\$	5,902,138	\$	5,926,528	\$	24,390	0.4
University of North Texas	\$	27,106,254	\$	23,702,372	\$ (3,403,882)	-12.6%	(	19,153,828	\$ 27,657,826	\$	8,503,998	44.4%	\$	46,260,082	\$ .	51,360,198	\$ 5	5,100,116	11.0
University of North Texas at Dallas	\$	5,718,117	\$	5,396,142	\$ (321,975)	-5.6%	5	643,774	\$ 1,019,060	\$	375,286	58.3%	\$	6,361,891	\$	6,415,202	\$	53,311	0.8
Stephen F. Austin State Univ.	\$	10,184,747	\$	9,260,360	\$ (924,387)	-9.1%	5	1,571,391	\$ 2,371,424	\$	800,033	50.9%	\$	11,756,138	\$	11,631,784	\$	(124,354)	-1.1
Texas Southern University	\$	9,108,347	\$	6,143,945	\$ (2,964,402)	-32.5%	3	4,698,083	\$ 6,183,764	\$	1,485,681	31.6%	\$	13,806,430	\$	12,327,709	\$ (1	1,478,721)	-10.7
Texas Tech University	\$	51,776,199	\$	52,159,754	\$ 383,555	0.7%	5	11,403,679	\$ 13,782,834	\$	2,379,155	20.9%	\$	63,179,878	\$	55,942,588	\$ 2	2,762,710	4.4
Angelo State University	\$	6,276,288	\$	6,147,749	\$ (128,539)	-2.0%		1,724,336	\$ 2,275,032	\$	550,696	31.9%	\$	8,000,624	\$	8,422,781	\$	422,157	5.3
Midwestern State University	\$	6,767,588	\$	6,876,539	\$ 108,951	1.6%		1,017,625	\$ 1,156,766	\$	139,141	13.7%	\$	7,785,213	\$	8,033,305	\$	248,092	3.2
Texas Woman's University	\$	10,247,806	\$	9,511,430	\$ (736,376)	-7.2%	,	2,885,402	\$ 4,277,534	\$	1,392,132	48.2%	\$	13,133,208	\$	13,788,964	\$	655,756	5.0
Lamar University	\$	8,479,993	\$	9,069,794	\$ 589,801	7.0%	5	4,878,217	\$ 5,314,728	\$	436,511	8.9%	\$	13,358,210	\$	14,384,522	\$ 1	1,026,312	7.7
Sam Houston State University	\$	16,185,296	\$	17,768,771	\$ 1,583,475	9.8%	,	4,892,072	\$ 4,545,048	\$	(347,024)	-7.1%	\$	21,077,368	\$	22,313,819	\$ 1	1,236,451	5.9
Texas State University	\$	33,670,868	\$	34,964,151	\$ 1,293,283	3.8%	,	8,925,403	\$ 10,379,188	\$	1,453,785	16.3%	\$	42,596,271	\$	45,343,339		2,747,068	6.4
Sul Ross State University	\$	4,481,890	\$	4,808,716	\$ 326,826	7.3%	,	318,019	\$ 236,004	\$	(82,015)	-25.8%	\$	4,799,909	\$	5,044,720	\$	244,811	5.1
Sul Ross State Univ. Rio Grande College	\$	3,121,090	\$	3,117,108	\$ (3,982)	-0.1%		129,113	\$ 123,588	\$	(5,525)	-4.3%	\$	3,250,203	\$	3,240,696	\$	(9,507)	-0.3
<u> </u>				· · ·	, , , ,			•	,									/	
GENERAL ACADEMICS SUBTOTAL	\$	650,744,080	\$	646,929,980	\$ (3,814,100)	-0.6%	9	203,109,247	\$ 243,762,438	\$	40,653,191	20.0%	\$	853,853,327	\$ 8	90,692,418	\$ 36	5,839,091	4.3

Infrastructure	Infrastructure Formula GR 2024-2025	Fall INF GR 2026-2027	Biennial Difference	% GR Difference Biennium	INF Formula GR-D 770 2024-2025	Fo INF GR 2026-	2-D 770	Biennial Difference	% GR-D Difference Biennium	INF Formula All Funds 2024-2025	Fall INF All Funds 2026-2027	Biennial Difference	% All Funds Difference Biennium
Lamar State College - Orange (Infrastructure)	\$ 4,485,471	\$ 4,956,020	\$470,549	10.5%	\$ 330,613	\$	269,995	\$ (60,618)	-18.3%	\$ 4,816,084	5,226,015	\$ 409,931	8.5%
Lamar Institute of Technology (Infrastructure)	\$ 5,585,285	\$ 5,960,535	\$375,249	6.7%	\$ 745,571	\$	486,073	\$ (259,497)	-34.8%	\$ 6,330,856	6,446,608	\$ 115,752	1.8%
Lamar State College - Port Arthur (Infrastructure)	\$ 4,989,353	\$ 5,954,991	\$965,638	19.4%	\$ 346,695	\$	275,463	\$ (71,232)	-20.5%	\$ 5,336,048	6,230,454	\$ 894,406	16.8%
LSC SUBTOTAL	\$ 15,060,109	\$ 16,871,545	\$ 1,811,436	12.0%	\$ 1,422,879	\$ 1	1,031,532	\$ (391,347)	-27.5%	\$ 16,482,988	17,903,077	\$ 1,420,089	8.6%
TSTC - Harlingen (Infrastructure)	\$ 5,205,123	\$ 6,190,513	\$ 985,390	18.9%	\$ 355,049	\$	387,478	\$ 32,429	9.1%	\$ 5,560,172	6,577,991	\$ 1,017,819	18.3%
TSTC - West Texas (Infrastructure)	\$ 4,036,497	\$ 4,349,648	\$ 313,151	7.8%	\$ 124,938	\$	150,171	\$ 25,233	20.2%	\$ 4,161,435	4,499,819	\$ 338,384	8.1%
TSTC - Marshall (Infrastructure)	\$ 3,330,645	\$ 3,744,775	\$ 414,130	12.4%	\$ 56,428	\$	75,864	\$ 19,436	34.4%	\$ 3,387,073	3,820,639	\$ 433,566	12.8%
TSTC - Waco (Infrastructure)	\$ 7,795,532	\$ 5,019,330	\$ (2,776,203)	-35.6%	\$ 449,636	\$	671,238	\$ 221,603	49.3%	\$ 8,245,168	5,690,568	\$ (2,554,600)	-31.0%
TSTC - Fort Bend County (Infrastructure)	\$ 3,449,825	\$ 3,590,345	\$ 140,520	4.1%	\$ 55 <b>,</b> 172	\$	85,402	\$ 30,230	54.8%	\$ 3,504,997	3,675,747	\$ 170,750	4.9%
TSTC - North Texas (Infrastructure)	\$ 2,877,261	\$ 2,909,572	\$ 32,311	1.1%	\$ 27,224	\$	35,801	\$ 8,577	31.5%	\$ 2,904,485	2,945,373	\$ 40,888	1.4%
TSTC - East Williamson County (Infrastructure)	\$ -	\$ 2,893,432	\$ 2,893,432	100.0%	\$ -	\$	29,925	\$ 29,925	100.0%	\$ -   \$	2,923,357	\$ 2,923,357	100.0%
TSTC SUBTOTAL	\$ 26,694,883	\$ 28,697,615	\$ 2,002,731	7.5%	\$ 1,068,447	\$ 1	1,435,879	\$ 367,433	34.4%	\$ 27,763,330	30,133,494	\$ 2,370,164	8.5%
TOTAL LSC AND TSTC	\$ 41,754,992	\$ 45,569,160	\$ 3,814,168	9.1%	\$ 2,491,326	\$ 2	2,467,411	\$ (23,915)	-1.0%	\$ 44,246,318	48,036,571	\$ 3,790,253	8.6%
GRAND TOTAL INFRASTRUCTURE	\$ 692,499,073	\$ 692,499,140	\$ 68	0.0%	\$ 205,600,573	\$ 246	5,229,849	\$ 40,629,276	19.8%	\$ 898,099,645	938,728,989	\$ 40,629,344	4.5%

		1			Γ	
Institution	General Revenue 2024-25	General Revenue 2026-27	Difference	Fall 2022 Headcount (Certified)	Fall 2024 Headcount (Preliminary)	Difference
				-		
UT Permian Basin	\$ 2,501,476		\$ (164,307)	5,250	5,562	312
UT Tyler	\$ 543,479		\$ (543,479)	8,968	10,077	1,109
TAMU G	\$ 2,633,133		\$ -	2,232	2,134	(98)
PVAMU	\$ 527,680	\$ -	\$ (527,680)	8,998	10,042	1,044
TAMU Central Texas	\$ 2,633,133	\$ 2,633,133	\$ -	2,194	2,404	210
TAMU Kingsville	\$ 2,069,643	\$ 1,640,968	\$ (428,674)	6,070	6,884	814
TAMU San Antonio	\$ 1,462,442	\$ 1,104,863	\$ (357,579)	7,223	7,902	679
TAMIU	\$ 951,614	\$ 585,609	\$ (366,005)	8,193	8,888	695
WTAMU	\$ 399,183	\$ 497,662	\$ 98,479	9,242	9,055	(187)
Texas A&M Texarkana	\$ 2,633,133	\$ 2,633,133	\$ -	2,073	2,393	320
UH Clear Lake	\$ 757,289	\$ 979,525	\$ 222,236	8,562	8,140	(422)
UH Victoria	\$ 2,633,133	\$ 2,633,133	\$ -	4,062	3,619	(443)
Midwestern State	\$ 2,410,897	\$ 2,468,826	\$ 57,929	5,422	5,312	(110)
UNT Dallas	\$ 2,633,133	\$ 2,633,133	\$ -	3,701	3,800	99
Texas Southern	\$ 720,425	\$ 662,496	\$ (57,929)	8,632	8,742	110
Sul Ross State	\$ 2,633,133	\$ 2,633,133	\$ -	1,353	1,896	543
Sul Ross State - RGC	\$ 2,633,133	\$ 2,633,133	\$ -	718	653	(65)
TSTC-Harlingen	\$ 2,178,654	\$ 2,633,133	\$ 454,479	5,863	1,778	(4,085)
TSTC-West Texas	\$ 2,633,133	\$ 2,633,133	\$ -	1,818	939	(879)
TSTC-Marshall	\$ 2,633,133	\$ 2,633,133	\$ -	787	595	(192)
TSTC-Fort Bend	\$ 1,351,324	\$ 2,633,133	\$ 1,281,809	7,434	1,071	(6,363)
TSTC-North Texas	\$ 2,633,133	\$ 2,633,133	\$ -	648	567	(81)
TSTC-EWC	\$ 2,633,133	\$ 2,633,133	\$ -	399	807	408
Lamar Institute	\$ 2,633,133	\$ 2,255,542	\$ (377,591)	4,788	5,717	929
Lamr-Orange	\$ 2,633,133	\$ 2,633,133	\$ -	2,629	3,437	808
Lamar Port Arthur	\$ 2,633,133	\$ 2,633,133	\$ -	2,698	3,374	676
Totals	\$ 52,737,968	\$ 52,029,655	\$ (708,313)	119,95 <i>7</i>	115,788	(4,169)

Avg Fed. & Priv. Research Avg Fed. & Priv. Research

Texas Research University Fund
The University of Texas at Austin
Texas A&M University

Total Texas Research University Fund \*Maintains Rate of 9.9%

General		General	General	% GR
Revenue 2024-25		Revenue 2026-27	Revenue Difference	Variance Biennium
\$ 71,622,972	\$	77,784,330	\$ 6,161,358	8.6%
\$ 85,312,532	\$	92,444,056	\$ 7,131,524	8.4%
\$ 156.935.504	\$	170.228.386	\$ 13.292.882	8.5%

Avg Total Research Expenditures 2024-25	Avg Total Research Expenditures 2026-27	Difference	% Variance
723,949,426	786,227,149	62,277,723	8.6%
862,320,543	934,404,479	72,083,936	8.4%
1,586,269,969	1,720,631,628	134,361,659	8.5%

Comprehensive Research Fund
The University of Texas - Rio Grande Valley
The University of Texas of the Permian Basin
The University of Texas at Tyler
Texas A&M University at Galveston
Prairie View A&M University
Tarleton State University
Texas A&M University - Central Texas
Texas A&M University - Corpus Christi
Texas A&M University - Kingsville
Texas A&M University - San Antonio
Texas A&M International University
West Texas A&M University
East Texas A&M University
Texas A&M University - Texarkana
University of Houston - Clear Lake
University of Houston - Downtown
University of Houston - Victoria
University of North Texas - Dallas
Stephen F. Austin State University
Texas Southern University
Angelo State University
Midwestern State University
Texas Woman's University
Lamar University
Sam Houston State University
Sul Ross State University

Total Comprehensive Research Support Fund
Maintains Rate of 32.8%

General Revenue	General Revenue	General Revenue	% GR Variance
2024-25	2026-27	Difference	Biennium
\$ 3,417,766	\$ 7,456,040	\$ 4,038,274	118.2%
\$ 743,440	\$ 842,886	\$ 99,446	13.4%
\$ 503,494	\$ 587,680	\$ 84,186	16.7%
\$ 938,310	\$ 1,039,230	\$ 100,920	10.8%
\$ 3,528,520	\$ 3,986,842	\$ 458,322	13.0%
\$ 1,858,772	\$ 1,800,774	\$ (57,998)	-3.1%
\$ 184,370	\$ 202,652	\$ 18,282	9.9%
\$ 6,082,300	\$ 6,281,104	\$ 198,804	3.3%
\$ 4,973,994	\$ 5,050,306	\$ 76,312	1.5%
\$ 83,428	\$ 230,046	\$ 146,618	175.7%
\$ 691,250	\$ 840,556	\$ 149,306	21.6%
\$ 1,033,566	\$ 1,141,462	\$ 107,896	10.4%
\$ 426,528	\$ 488,106	\$ 61,578	14.4%
\$ 6,832	\$ 8,574	\$ 1,742	25.5%
\$ 342,772	\$ 453,278	\$ 110,506	32.2%
\$ 505,546	\$ 479,090	\$ (26,456)	-5.2%
\$ 31,530	\$ 79,020	\$ 47,490	150.6%
\$ 263,748	\$ 227,662	\$ (36,086)	-13.7%
\$ 22,164	\$ 64,808	\$ 42,644	192.4%
\$ 493,604	\$ 461,336	\$ (32,268)	-6.5%
\$ 1,079,184	\$ 1,356,402	\$ 277,218	25.7%
\$ 80,056	\$ 101,930	\$ 21,874	27.3%
\$ 801,786	\$ 912,430	\$ 110,644	13.8%
\$ 721,140	\$ 766,432	\$ 45,292	6.3%
\$ 1,649,500	\$ 1,675,250	\$ 25,750	1.6%
\$ 492,436	\$ 569,162	\$ 76,726	15.6%
\$ 30,956,036	\$ 37,103,058	\$ 6,147,022	19.9%

Expenditures 2024-25	Expenditures 2026-27	Difference	Variance
10,420,136	22,732,086	12,311,950	118.2%
2,266,610	2,569,803	303,192	13.4%
1,535,059	1,791,725	256,666	16.7%
2,860,734	3,168,420	307,687	10.8%
10,757,806	12,155,141	1,397,335	13.0%
5,667,055	5,490,224	(176,831)	-3.1%
562,107	617,851	55,744	9.9%
18,543,811	19,149,924	606,113	3.3%
15,164,793	15,397,450	232,656	1.5%
254,357	701,371	447,014	175.7%
2,107,491	2,562,700	455,209	21.6%
3,151,151	3,480,104	328,953	10.4%
1,300,404	1,488,145	187,742	14.4%
20,831	26,138	5,308	25.5%
1,045,051	1,381,959	336,908	32.2%
1,541,318	1,460,655	(80,662)	-5.2%
96,129	240,919	144,789	150.6%
804,118	694,097	(110,021)	-13.7%
67,571	197,588	130,017	192.4%
1,504,907	1,406,531	(98,376)	-6.5%
3,290,232	4,135,419	845,187	25.7%
244,077	310,764	66,688	27.3%
2,444,496	2,781,831	337,336	13.8%
2,198,625	2,336,709	138,085	6.3%
5,029,019	5,107,524	78,505	1.6%
1,501,348	1,735,267	233,919	15.6%
 94,379,236	113,120,347	18,741,111	19.9%

National Research Support Fund	General Revenue 2024-2025	General Revenue 2026-2027	General Revenue Difference
University of Texas at Arlington	\$ 42,563,854	\$ 43,443,782	\$ 879,928
University of Texas at Dallas	\$ 56,963,746	\$ 59,866,436	\$ 2,902,690
University of Texas at El Paso	\$ 39,354,212	\$ 45,692,514	\$ 6,338,302
University of Texas at San Antonio	\$ 36,077,076	\$ 40,661,370	\$ 4,584,294
Total Core Research Support Fund	\$ 174,958,888	\$ 189,664,102	\$ 14,705,214

Variance Biennium	
2.1%	
5.1%	
16.1%	
12.7%	
8.4%	

% GR

Avg Fed. & Priv. Research Expenditures 2024-25	Avg Fed. & Priv. Research Expenditures 2026-27	Difference	% Variance
60,043,460	61,305,180	1,261,720	2.19
83,042,136	86,266,549	3,224,414	3.99
61,099,284	71,136,483	10,037,199	16.49
53,931,610	61,102,866	7,171,256	13.39
258,116,490	279,811,079	21,694,589	8.49

Avg Doctoral Degrees Awarded 2022-2023	Avg Doctoral Degrees Awarded 2024-2025	Difference	% Variance	
215	195	(20)	-9.3%	
246	244	(2)	-0.8%	
112	113	1	0.9%	
135	131	(4)	-3.0%	
708	683	(25)	-3.5%	

\*Maintains Averge Effective Rate of 57.6%

	Gen	eral Revenue	General Revenue		Base Funding	Base Funding	3-Year Avg At-Risk Degrees	3-Year Avg At-Risk Degrees	Performance Funding	Performance Funding	
Institution		2024-25	2026-27	Difference	2024-25	2026-27	2020-22	2022-24	2024-25	2026-27	Difference
UT-Rio Grande Valley	\$	8,330,021	\$ 8,653,394	\$ 323,373	\$ 500,000	\$ 500,000	4,097	4,244	\$ 7,830,021	\$ 8,153,394	\$ 323,373
UT-Permian Basin	\$	1,570,886	\$ 1,565,686	\$ (5,200)	\$ 500,000	\$ 500,000	560	555	\$ 1.070.886	\$ 1,065,686	\$ (5,200)
UT-Tyler	φ.	2,733,509	\$ 2,672,360	\$ (61,149)	\$ 500,000		1,169	1,131	\$ 2,233,509	\$ 2,172,360	\$ (5,200) \$ (61,149)
TAMU-Galveston	φ.	799,415	\$ 2,072,300	\$ (19,544)	\$ 500,000		1,107	1,131	\$ 2,233,307	\$ 279,871	\$ (19,544)
Prairie View	\$	2,775,554	\$ 2,891,389	\$ 115,835	\$ 500,000	\$ 500,000	1,191	1,245	\$ 2,275,554	\$ 2,391,389	\$ (19,344) \$ 115,835
Tarleton	\$	4,017,171	\$ 2,891,389 \$ 4,091,567	\$ 74,396	\$ 500,000	\$ 500,000	1,141	1,243	\$ 2,273,334	\$ 2,391,367	\$ 74,396
TAMU-Central	¢	1,288,035	\$ 1,261,479	\$ (26,556)	\$ 500,000		412	396	\$ 788,035	\$ 761,479	\$ (26,556)
TAMU-CC	¢	3,034,835	\$ 2,849,761	\$ (185,074)	\$ 500,000	\$ 500,000	1,326	1,223	\$ 2,534,835	\$ 2,349,761	\$ (20,530) \$ (185,074)
TAMU-Kingsville	¢	2,120,663	\$ 2,017,194	\$ (103,470)	\$ 500,000	\$ 500,000	848	790	\$ 1,620,663	\$ 2,347,761 \$ 1,517,194	\$ (103,470)
TAMU-San Antonio	¢	2,429,634	\$ 2,382,242	\$ (47,392)	\$ 500,000	\$ 500,000	1,010	980	\$ 1,929,634	\$ 1,882,242	\$ (103,470) \$ (47,392)
TAMI	\$	2,615,654	\$ 2,613,440	\$ (2,214)	\$ 500,000	\$ 500,000	1,107	1,100	\$ 2,115,654	\$ 2,113,440	\$ (2,214)
WTAMU	\$	2,608,646	\$ 2,524,419	\$ (84,227)	\$ 500,000	\$ 500,000	1,103	1,054	\$ 2,108,646	\$ 2,024,419	\$ (84,227)
ETAMU	\$	2,827,792	\$ 2,810,694	\$ (17,098)	\$ 500,000	\$ 500,000	1,218	1,203	\$ 2,327,792	\$ 2,310,694	\$ (17,098)
TAMU-Texarkana	\$	1.035.125	\$ 1,020,675	\$ (14,450)	\$ 500,000		280	271	\$ 535,125	\$ 520,675	\$ (14,450)
UH-Clear Lake	\$	2,494,614	\$ 2,504,566	\$ 9,952	\$ 500,000	\$ 500,000	1.044	1,043	\$ 1,994,614	\$ 2,004,566	\$ 9,952
UH-Downtown	\$	4,671,424	\$ 4,703,183	\$ 31,759	\$ 500,000		2,183	2,188		\$ 4,203,183	\$ 31,759
UH-Victoria	\$	1,590,635	\$ 1,585,540	\$ (5,096)	\$ 500,000		571	565	\$ 1,090,635	\$ 1,085,540	\$ (5,096)
Midwestern	\$	1,832,078	\$ 1,844,916	\$ 12,838	\$ 500,000	\$ 500,000	697	700	\$ 1,332,078	\$ 1,344,916	\$ 12,838
UNT-Dallas	\$	1,703,394	\$ 1,736,682	\$ 33,289	\$ 500,000	\$ 500,000	630	644	\$ 1,203,394	\$ 1,236,682	\$ 33,289
SFA	\$	3,561,041	\$ 3,488,276	\$ (72,765)	\$ 500,000		1,602	1,555	\$ 3,061,041	\$ 2,988,276	\$ (72,765)
TSU	\$	1,951,844	\$ 1,987,093	\$ 35,249	\$ 500,000	\$ 500,000	760	774	\$ 1,451,844	\$ 1,487,093	\$ 35,249
Angelo	\$	1,921,266	\$ 1,971,723	\$ 50,457	\$ 500,000	\$ 500,000	744	766	\$ 1,421,266	\$ 1,471,723	\$ 50,457
TWU	\$	3,335,524	\$ 3,273,089	\$ (62,435)	\$ 500,000		1,484	1,443	\$ 2,835,524	\$ 2,773,089	\$ (62,435)
Lamar	\$	2,666,618	\$ 2,648,664	\$ (17,954)	\$ 500,000	\$ 500,000	1.134	1,118	\$ 2,166,618	\$ 2,148,664	\$ (17,954)
Sam Houston	\$	6,004,140	\$ 6,032,089	\$ 27,949	\$ 500,000	\$ 500,000	2,880	2,879	\$ 5,504,140	\$ 5,532,089	\$ 27,949
Sul Ross	\$	797,504	\$ 801,005	\$ 3,501	\$ 500,000		156	157	\$ 297,504	\$ 301,005	\$ 3,501
Sul Ross-Rio Grande	\$	790,496	\$ 796,522	\$ 6,026	\$ 500,000	\$ 500,000	152	154	\$ 290,496	\$ 296,522	\$ 6,026
									<u> </u>	· •	
TOTALs	\$	71,507,517	\$ 71,507,517	\$ (0)	\$ 13,500,000	\$ 13,500,000	30,352	30,192	\$ 58,007,517	\$ 58,007,517	\$ (0)



PRESIDENTIAL ACTIONS

# INITIAL RESCISSIONS OF HARMFUL EXECUTIVE ORDERS AND ACTIONS

**EXECUTIVE ORDER** 

January 20, 2025

and the laws of the United States of America, it is hereby ordered as follows:

Section 1. Purpose and Policy. The previous administration has embedded deeply unpopular, inflationary, illegal, and radical practices within every agency and office of the Federal Government. The injection of "diversity, equity, and inclusion" (DEI) into our institutions has corrupted them by replacing hard work, merit, and equality with a divisive and dangerous preferential hierarchy. Orders to open the borders have endangered the American people and dissolved Federal, State, and local resources that should be used to benefit the American people. Climate extremism has exploded inflation and overburdened businesses with regulation.

To commence the policies that will make our Nation united, fair, safe, and prosperous again, it is the policy of the United States to restore common sense to the Federal Government and unleash the potential of the American citizen. The revocations within this order will be the first of many steps the United States Federal Government will take to repair our institutions and our economy.

- Sec. 2. Revocation of Orders and Actions. The following executive actions are hereby revoked:
  - Executive Order 13985 of January 20, 2021 (Advancing Racial Equity and Support for Underserved Communities

- Through the Federal Government).
- Executive Order 13986 of January 20, 2021 (Ensuring a Lawful and Accurate Enumeration and Apportionment Pursuant to the Decennial Census).
- Executive Order 13987 of January 20, 2021 (Organizing and Mobilizing the United States Government To Provide a Unified and Effective Response To Combat COVID-19 and To Provide United States Leadership on Global Health and Security).
- Executive Order 13988 of January 20, 2021 (Preventing and Combating Discrimination on the Basis of Gender Identity or Sexual Orientation).
- Executive Order 13989 of January 20, 2021 (Ethics Commitments by Executive Branch Personnel).
- Executive Order 13990 of January 20, 2021 (Protecting Public Health and the Environment and Restoring Science To Tackle the Climate Crisis).
- Executive Order 13992 of January 20, 2021 (Revocation of Certain Executive Orders Concerning Federal Regulation).
- Executive Order 13993 of January 20, 2021 (Revision of Civil Immigration Enforcement Policies and Priorities).
- Executive Order 13995 of January 21, 2021 (Ensuring an Equitable Pandemic Response and Recovery).
- Executive Order 13996 of January 21, 2021 (Establishing

the COVID-19 Pandemic Testing Board and Ensuring a Sustainable Public Health Workforce for COVID-19 and Other Biological Threats).

- Executive Order 13997 of January 21, 2021 (Improving and Expanding Access to Care and Treatments for COVID-19).
- Executive Order 13999 of January 21, 2021 (Protecting Worker Health and Safety).
- Executive Order 14000 of January 21, 2021 (Supporting the Reopening and Continuing Operation of Schools and Early Childhood Education Providers).
- Executive Order 14002 of January 22, 2021 (Economic Relief Related to the COVID-19 Pandemic).
- Executive Order 14003 of January 22, 2021 (Protecting the Federal Workforce).
- Executive Order 14004 of January 25, 2021 (Enabling All Qualified Americans To Serve Their Country in Uniform).
- Executive Order 14006 of January 26, 2021 (Reforming Our Incarceration System To Eliminate the Use of Privately Operated Criminal Detention Facilities).
- Executive Order 14007 of January 27, 2021 (President's Council of Advisors on Science and Technology).
- Executive Order 14008 of January 27, 2021 (Tackling the Climate Crisis at Home and Abroad).

- Executive Order 14009 of January 28, 2021 (Strengthening Medicaid and the Affordable Care Act).
- Executive Order 14010 of February 2, 2021 (Creating a Comprehensive Regional Framework To Address the Causes of Migration, To Manage Migration Throughout North and Central America, and To Provide Safe and Orderly Processing of Asylum Seekers at the United States Border).
- Executive Order 14011 of February 2, 2021 (Establishment of Interagency Task Force on the Reunification of Families).
- Executive Order 14012 of February 2, 2021 (Restoring Faith in Our Legal Immigration Systems and Strengthening Integration and Inclusion Efforts for New Americans).
- Executive Order 14013 of February 4, 2021 (Rebuilding and Enhancing Programs To Resettle Refugees and Planning for the Impact of Climate Change on Migration).
- Executive Order 14015 of February 14, 2021 (Establishment of the White House Office of Faith-Based and Neighborhood Partnerships).
- Executive Order 14018 of February 24, 2021 (Revocation of Certain Presidential Actions).
- Executive Order 14019 of March 7, 2021 (Promoting Access to Voting).
- Executive Order 14020 of March 8, 2021 (Establishment of

- the White House Gender Policy Council).
- Executive Order 14021 of March 8, 2021 (Guaranteeing an Educational Environment Free From Discrimination on the Basis of Sex, Including Sexual Orientation or Gender Identity).
- Executive Order 14022 of April 1, 2021 (Termination of Emergency With Respect to the International Criminal Court).
- Executive Order 14023 of April 9, 2021 (Establishment of the Presidential Commission on the Supreme Court of the United States).
- Executive Order 14027 of May 7, 2021 (Establishment of the Climate Change Support Office).
- Executive Order 14029 of May 14, 2021 (Revocation of Certain Presidential Actions and Technical Amendment).
- Executive Order 14030 of May 20, 2021 (Climate-Related Financial Risk).
- Executive Order 14031 of May 28, 2021 (Advancing Equity, Justice, and Opportunity for Asian Americans, Native Hawaiians, and Pacific Islanders).
- Executive Order 14035 of June 25, 2021 (Diversity, Equity, Inclusion, and Accessibility in the Federal Workforce).
- Executive Order 14037 of August 5, 2021 (Strengthening American Leadership in Clean Cars and Trucks).

- Executive Order 14044 of September 13, 2021 (Amending Executive Order 14007).
- Executive Order 14045 of September 13, 2021 (White House Initiative on Advancing Educational Equity, Excellence, and Economic Opportunity for Hispanics).
- Executive Order 14049 of October 11, 2021 (White House Initiative on Advancing Educational Equity, Excellence, and Economic Opportunity for Native Americans and Strengthening Tribal Colleges and Universities).
- Executive Order 14050 of October 19, 2021 (White House Initiative on Advancing Educational Equity, Excellence, and Economic Opportunity for Black Americans).
- Executive Order 14052 of November 15, 2021
   (Implementation of the Infrastructure Investment and Jobs Act).
- Executive Order 14055 of November 18, 2021
   (Nondisplacement of Qualified Workers Under Service Contracts).
- Executive Order 14057 of December 8, 2021 (Catalyzing Clean Energy Industries and Jobs Through Federal Sustainability).
- Executive Order 14060 of December 15, 2021 (Establishing the United States Council on Transnational Organized Crime).

- Executive Order 14069 of March 15, 2022 (Advancing Economy, Efficiency, and Effectiveness in Federal Contracting by Promoting Pay Equity and Transparency).
- Executive Order 14070 of April 5, 2022 (Continuing To Strengthen Americans' Access to Affordable, Quality Health Coverage).
- Executive Order 14074 of May 25, 2022 (Advancing Effective, Accountable Policing and Criminal Justice Practices To Enhance Public Trust and Public Safety).
- Executive Order 14075 of June 15, 2022 (Advancing Equality for Lesbian, Gay, Bisexual, Transgender, Queer, and Intersex Individuals).
- Executive Order 14082 of September 12, 2022
   (Implementation of the Energy and Infrastructure
   Provisions of the Inflation Reduction Act of 2022).
- Executive Order 14084 of September 30, 2022 (Promoting the Arts, the Humanities, and Museum and Library Services).
- Executive Order 14087 of October 14, 2022 (Lowering Prescription Drug Costs for Americans).
- Executive Order 14089 of December 13, 2022 (Establishing the President's Advisory Council on African Diaspora Engagement in the United States).
- Executive Order 14091 of February 16, 2023 (Further

- Advancing Racial Equity and Support for Underserved Communities Through the Federal Government).
- The Presidential Memorandum of March 13, 2023
   (Withdrawal of Certain Areas off the United States Arctic Coast of the Outer Continental Shelf from Oil or Gas Leasing).
- Executive Order 14094 of April 6, 2023 (Modernizing Regulatory Review).
- Executive Order 14096 of April 21, 2023 (Revitalizing Our Nation's Commitment to Environmental Justice for All).
- Executive Order 14099 of May 9, 2023 (Moving Beyond COVID-19 Vaccination Requirements for Federal Workers).
- Executive Order 14110 of October 30, 2023 (Safe, Secure, and Trustworthy Development and Use of Artificial Intelligence).
- Executive Order 14115 of February 1, 2024 (Imposing Certain Sanctions on Persons Undermining Peace, Security, and Stability in the West Bank).
- Executive Order 14124 of July 17, 2024 (White House Initiative on Advancing Educational Equity, Excellence, and Economic Opportunity Through Hispanic-Serving Institutions).
- Executive Order 14134 of January 3, 2025 (Providing an Order of Succession Within the Department of

- Agriculture).
- Executive Order 14135 of January 3, 2025 (Providing an Order of Succession Within the Department of Homeland Security).
- Executive Order 14136 of January 3, 2025 (Providing an Order of Succession Within the Department of Justice).
- Executive Order 14137 of January 3, 2025 (Providing an Order of Succession Within the Department of the Treasury).
- Executive Order 14138 of January 3, 2025 (Providing an Order of Succession Within the Office of Management and Budget).
- Executive Order 14139 of January 3, 2025 (Providing an Order of Succession Within the Office of the National Cyber Director).
- The Presidential Memorandum of January 3, 2025
   (Designation of Officials of the Council on Environmental Quality to Act as Chairman).
- The Presidential Memorandum of January 3, 2025 (Designation of Officials of the Office of Personnel Management to Act as Director).
- The Presidential Memorandum of January 3, 2025
   (Designation of Officials of the Office of Science and Technology Policy to Act as Director).

- The Presidential Memorandum of January 3, 2025
   (Designation of Officials of the United States Agency for Global Media to Act as Chief Executive Officer).
- The Presidential Memorandum of January 3, 2025
   (Designation of Officials of the United States Agency for International Development to Act as Administrator).
- The Presidential Memorandum of January 3, 2025
   (Designation of Officials of the United States International Development Finance Corporation to Act as Chief Executive Officer).
- The Presidential Memorandum of January 6, 2025
   (Withdrawal of Certain Areas of the United States Outer Continental Shelf from Oil or Natural Gas Leasing).
- The Presidential Memorandum of January 6, 2025
   (Withdrawal of Certain Areas of the United States Outer Continental Shelf from Oil or Natural Gas Leasing).
- The Presidential Memorandum of January 14, 2025
   (Certification of Rescission of Cuba's Designation as a State Sponsor of Terrorism).
- The Presidential Memorandum of January 14, 2025 (Revocation of National Security Presidential Memorandum 5).
- Executive Order 14143 of January 16, 2025 (Providing for the Appointment of Alumni of AmeriCorps to the

Competitive Service).

- Sec. 3. Implementation. (a) To effectuate the revocations described in section 2 of this order, the heads of each agency shall take immediate steps to end Federal implementation of unlawful and radical DEI ideology.
- (b)\_ The Director of the Domestic Policy Council (DPC) and the Director of the National Economic Council (NEC) shall review all Federal Government actions taken pursuant to the orders, memoranda, and proclamations listed in section 2 of this order and take necessary steps to rescind, replace, or amend such actions as appropriate. Within 45 days of the date of this order, the Director of the DPC and the Director of the NEC shall submit to the President an additional list of orders, memoranda, and proclamations issued by the prior administration that should be rescinded, as well as a list of replacement orders, memoranda, or proclamations, to increase American prosperity.
- (c) The National Security Advisor (NSA) shall immediately begin a complete and thorough review of all National Security Memoranda (NSMs) issued from January 20, 2021, through January 20, 2025, for harm to national security, domestic resilience, and American values. No later than <u>45 days</u> from the date of this order, the NSA shall recommend to the President NSMs for rescission.

- Sec. 4. General Provisions. (a) Nothing in this order shall be construed to impair or otherwise affect:
- (i) the authority granted by law to an executive department or agency, or the head thereof; or
- (ii) the functions of the Director of the Office of Management and Budget relating to budgetary, administrative, or legislative proposals.
- (b) This order shall be implemented consistent with applicable law and subject to the availability of appropriations.
- (c) This order is not intended to, and does not, create any right or benefit, substantive or procedural, enforceable at law or in equity by any party against the United States, its departments, agencies, or entities, its officers, employees, or agents, or any other person.

THE WHITE HOUSE.

January 20, 2025.

News

Administration

Issues

Contact

Visit

### THE WHITE HOUSE

1600 Pennsylvania Ave NW Washington, DC 20500







### WH.GOV

Copyright

Privacy



### UNITED STATES DEPARTMENT OF EDUCATION OFFICE FOR CIVIL RIGHTS

### THE ACTING ASSISTANT SECRETARY

February 14, 2025

### Dear Colleague:

Discrimination on the basis of race, color, or national origin is illegal and morally reprehensible. Accordingly, I write to clarify and reaffirm the nondiscrimination obligations of schools and other entities that receive federal financial assistance from the United States Department of Education (Department). This letter explains and reiterates existing legal requirements under Title VI of the Civil Rights Act of 1964, the Equal Protection Clause of the United States Constitution, and other relevant authorities.

In recent years, American educational institutions have discriminated against students on the basis of race, including white and Asian students, many of whom come from disadvantaged backgrounds and low-income families. These institutions' embrace of pervasive and repugnant race-based preferences and other forms of racial discrimination have emanated throughout every facet of academia. For example, colleges, universities, and K-12 schools have routinely used race as a factor in admissions, financial aid, hiring, training, and other institutional programming. In a shameful echo of a darker period in this country's history, many American schools and universities even encourage segregation by race at graduation ceremonies and in dormitories and other facilities.

<sup>&</sup>lt;sup>1</sup> Throughout this letter, "school" is used generally to refer to preschool, elementary, secondary, and postsecondary educational institutions that receive federal financial assistance from the Department.

<sup>&</sup>lt;sup>2</sup> Title VI provides that: "No person in the United States shall, on the ground of race, color, or national origin, be excluded from participation in, be denied the benefits of, or be subjected to discrimination under any program or activity receiving Federal financial assistance." 42 U.S.C. § 2000d, *et seq.*; 34 C.F.R. § 100, *et seq.* 

This document provides significant guidance under the Office of Management and Budget's Final Bulletin for Agency Good Guidance Practices, 72 Fed. Reg. 3432 (Jan. 25, 2007). This guidance does not have the force and effect of law and does not bind the public or create new legal standards. This document is designed to provide clarity to the public regarding existing legal requirements under Title VI, the Equal Protection Clause, and other federal civil rights and constitutional law principles. If you are interested in commenting on this guidance, please email your comment to OCR@ed.gov or write to the following address: Office for Civil Rights, U.S. Department of Education, 400 Maryland Avenue, S.W., Washington, D.C. 20202. For further information about the Department's guidance processes, please visit the Department's webpage here.

Educational institutions have toxically indoctrinated students with the false premise that the United States is built upon "systemic and structural racism" and advanced discriminatory policies and practices. Proponents of these discriminatory practices have attempted to further justify them—particularly during the last four years—under the banner of "diversity, equity, and inclusion" ("DEI"), smuggling racial stereotypes and explicit race-consciousness into everyday training, programming, and discipline.

But under any banner, discrimination on the basis of race, color, or national origin is, has been, and will continue to be illegal.

The Supreme Court's 2023 decision in *Students for Fair Admissions v. Harvard*<sup>4</sup> (*SFFA*), which clarified that the use of racial preferences in college admissions is unlawful, sets forth a framework for evaluating the use of race by state actors and entities covered by Title VI. The Court explained that "[c]lassifying and assigning students based on their race" is lawful only if it satisfies "strict scrutiny," which means that any use of race must be narrowly tailored—that is, "necessary"—to achieve a compelling interest. To date, the Supreme Court has recognized only two interests as compelling in the context of race-based action: (1) "remediating specific, identified instances of past discrimination that violated the Constitution or a statute"; and (2) "avoiding imminent and serious risks to human safety in prisons, such as a race riot." Nebulous concepts like racial balancing and diversity are not compelling interests. As the Court explained in *SFFA*, "an individual's race may never be used against him" and "may not operate as a stereotype" in governmental decision-making.<sup>7</sup>

Although *SFFA* addressed admissions decisions, the Supreme Court's holding applies more broadly. At its core, the test is simple: If an educational institution treats a person of one race differently than it treats another person because of that person's race, the educational institution violates the law. Federal law thus prohibits covered entities from using race in decisions pertaining to admissions, hiring, promotion, compensation, financial aid, scholarships, prizes, administrative support, discipline, housing, graduation ceremonies, and all other aspects of student, academic, and campus life. Put simply, educational institutions may neither separate or segregate students based on race, nor distribute benefits or burdens based on race.

Although some programs may appear neutral on their face, a closer look reveals that they are, in fact, motivated by racial considerations. And race-based decision-making, no matter the form, remains impermissible. For example, a school may not use students' personal essays, writing samples, participation in extracurriculars, or other cues as a

<sup>&</sup>lt;sup>4</sup> Students for Fair Admissions, Inc. v. President & Fellows of Harvard Coll., 600 U.S. 181 (2023).

<sup>&</sup>lt;sup>5</sup> *Id.* at 207.

 $<sup>^6</sup>$  Ibid.

<sup>&</sup>lt;sup>7</sup> *Id.* at 218.

<sup>&</sup>lt;sup>8</sup> Village of Arlington Heights v. Metro. Hous. Dev. Corp., 429 U.S. 252, 265 (1977).

means of determining or predicting a student's race and favoring or disfavoring such students.

Relying on non-racial information as a proxy for race, and making decisions based on that information, violates the law. That is true whether the proxies are used to grant preferences on an individual basis or a systematic one. It would, for instance, be unlawful for an educational institution to eliminate standardized testing to achieve a desired racial balance or to increase racial diversity.

Other programs discriminate in less direct, but equally insidious, ways. DEI programs, for example, frequently preference certain racial groups and teach students that certain racial groups bear unique moral burdens that others do not. Such programs stigmatize students who belong to particular racial groups based on crude racial stereotypes. Consequently, they deny students the ability to participate fully in the life of a school.

The Department will no longer tolerate the overt and covert racial discrimination that has become widespread in this Nation's educational institutions. The law is clear: treating students differently on the basis of race to achieve nebulous goals such as diversity, racial balancing, social justice, or equity is illegal under controlling Supreme Court precedent.

All students are entitled to a school environment free from discrimination. The Department is committed to ensuring those principles are a reality.

This letter provides notice of the Department's existing interpretation of federal law. Additional legal guidance will follow in due course. The Department will vigorously enforce the law on equal terms as to all preschool, elementary, secondary, and postsecondary educational institutions, as well as state educational agencies, that receive financial assistance.

The Department intends to take appropriate measures to assess compliance with the applicable statutes and regulations based on the understanding embodied in this letter beginning no later than 14 days from today's date, including antidiscrimination requirements that are a condition of receiving federal funding.

All educational institutions are advised to: (1) ensure that their policies and actions comply with existing civil rights law; (2) cease all efforts to circumvent prohibitions on the use of race by relying on proxies or other indirect means to accomplish such ends; and (3) cease all reliance on third-party contractors, clearinghouses, or aggregators that are being used by institutions in an effort to circumvent prohibited uses of race.

<sup>&</sup>lt;sup>9</sup> Students for Fair Admissions, 600 U.S. at 230 ("[U]niversities may not simply establish through application essays or other means the regime we hold unlawful today.").

Institutions that fail to comply with federal civil rights law may, consistent with applicable law, face potential loss of federal funding.

Anyone who believes that a covered entity has unlawfully discriminated may file a complaint with OCR. Information about filing a complaint with OCR, including a link to the online complaint form, is available <a href="here">here</a>.

Thank you in advance for your commitment to providing our Nation's students with an educational environment that is free of race, color, or national origin discrimination.

Sincerely,

/s/ Craig Trainor Acting Assistant Secretary for Civil Rights United States Department of Education



PRESIDENTIAL ACTIONS

# DEFENDING WOMEN FROM GENDER IDEOLOGY EXTREMISM AND RESTORING BIOLOGICAL TRUTH TO THE FEDERAL GOVERNMENT

**EXECUTIVE ORDER** 

By the authority vested in me as President by the Constitution and the laws of the United States of America, including section 7301 of title 5, United States Code, it is hereby ordered:

Section 1. Purpose. Across the country, ideologues who deny the biological reality of sex have increasingly used legal and other socially coercive means to permit men to self-identify as women and gain access to intimate single-sex spaces and activities designed for women, from women's domestic abuse shelters to women's workplace showers. This is wrong. Efforts to eradicate the biological reality of sex fundamentally attack women by depriving them of their dignity, safety, and well-being. The erasure of sex in language and policy has a corrosive impact not just on women but on the validity of the entire American system. Basing Federal policy on truth is critical to scientific inquiry, public safety, morale, and trust in government itself.

This unhealthy road is paved by an ongoing and purposeful attack against the ordinary and longstanding use and understanding of biological and scientific terms, replacing the

immutable biological reality of sex with an internal, fluid, and subjective sense of self unmoored from biological facts. Invalidating the true and biological category of "woman" improperly transforms laws and policies designed to protect sexbased opportunities into laws and policies that undermine them, replacing longstanding, cherished legal rights and values with an identity-based, inchoate social concept.

Accordingly, my Administration will defend women's rights and protect freedom of conscience by using clear and accurate language and policies that recognize women are biologically female, and men are biologically male.

- Sec. 2. Policy and Definitions. It is the policy of the United States to recognize two sexes, male and female. These sexes are not changeable and are grounded in fundamental and incontrovertible reality. Under my direction, the Executive Branch will enforce all sex-protective laws to promote this reality, and the following definitions shall govern all Executive interpretation of and application of Federal law and administration policy:
- (a) "Sex" shall refer to an individual's immutable biological classification as either male or female. "Sex" is not a synonym for and does not include the concept of "gender identity."
- (b) "Women" or "woman" and "girls" or "girl" shall mean adult and

juvenile human females, respectively.

- (c) "Men" or "man" and "boys" or "boy" shall mean adult and juvenile human males, respectively.
- (d) "Female" means a person belonging, at conception, to the sex that produces the large reproductive cell.
- (e) "Male" means a person belonging, at conception, to the sex that produces the small reproductive cell.
- (f) "Gender ideology" replaces the biological category of sex with an ever-shifting concept of self-assessed gender identity, permitting the false claim that males can identify as and thus become women and vice versa, and requiring all institutions of society to regard this false claim as true. Gender ideology includes the idea that there is a vast spectrum of genders that are disconnected from one's sex. Gender ideology is internally inconsistent, in that it diminishes sex as an identifiable or useful category but nevertheless maintains that it is possible for a person to be born in the wrong sexed body.
- (g) "Gender identity" reflects a fully internal and subjective sense of self, disconnected from biological reality and sex and existing on an infinite continuum, that does not provide a meaningful basis for identification and cannot be recognized as a replacement for sex.

- Sec. 3. Recognizing Women Are Biologically Distinct From Men.
- (a) Within 30 days of the date of this order, the Secretary of Health and Human Services shall provide to the U.S. Government, external partners, and the public clear guidance expanding on the sex-based definitions set forth in this order.
- (b) Each agency and all Federal employees shall enforce laws governing sex-based rights, protections, opportunities, and accommodations to protect men and women as biologically distinct sexes. Each agency should therefore give the terms "sex", "male", "female", "men", "women", "boys" and "girls" the meanings set forth in section 2 of this order when interpreting or applying statutes, regulations, or guidance and in all other official agency business, documents, and communications.
- (c) When administering or enforcing sex-based distinctions, every agency and all Federal employees acting in an official capacity on behalf of their agency shall use the term "sex" and not "gender" in all applicable Federal policies and documents.
- (d) The Secretaries of State and Homeland Security, and the Director of the Office of Personnel Management, shall implement changes to require that government-issued identification documents, including passports, visas, and Global Entry cards, accurately reflect the holder's sex, as defined under section 2 of this order; and the Director of the Office of Personnel Management shall ensure that applicable personnel records

- accurately report Federal employees' sex, as defined by section 2 of this order.
- (e) Agencies shall remove all statements, policies, regulations, forms, communications, or other internal and external messages that promote or otherwise inculcate gender ideology, and shall cease issuing such statements, policies, regulations, forms, communications or other messages. Agency forms that require an individual's sex shall list male or female, and shall not request gender identity. Agencies shall take all necessary steps, as permitted by law, to end the Federal funding of gender ideology.
- (f) The prior Administration argued that the Supreme Court's decision in *Bostock v. Clayton County* (2020), which addressed Title VII of the Civil Rights Act of 1964, requires gender identity-based access to single-sex spaces under, for example, Title IX of the Educational Amendments Act. This position is legally untenable and has harmed women. The Attorney General shall therefore immediately issue guidance to agencies to correct the misapplication of the Supreme Court's decision in *Bostock v. Clayton County* (2020) to sex-based distinctions in agency activities. In addition, the Attorney General shall issue guidance and assist agencies in protecting sex-based distinctions, which are explicitly permitted under Constitutional and statutory precedent.
- (g) Federal funds shall not be used to promote gender ideology.

Each agency shall assess grant conditions and grantee preferences and ensure grant funds do not promote gender ideology.

- Sec. 4. Privacy in Intimate Spaces. (a) The Attorney General and Secretary of Homeland Security shall ensure that males are not detained in women's prisons or housed in women's detention centers, including through amendment, as necessary, of Part 115.41 of title 28, Code of Federal Regulations and interpretation guidance regarding the Americans with Disabilities Act.
- (b) The Secretary of Housing and Urban Development shall prepare and submit for notice and comment rulemaking a policy to rescind the final rule entitled "Equal Access in Accordance with an Individual's Gender Identity in Community Planning and Development Programs" of September 21, 2016, 81 FR 64763, and shall submit for public comment a policy protecting women seeking single-sex rape shelters.
- (c) The Attorney General shall ensure that the Bureau of Prisons revises its policies concerning medical care to be consistent with this order, and shall ensure that no Federal funds are expended for any medical procedure, treatment, or drug for the purpose of conforming an inmate's appearance to that of the opposite sex.
- (d) Agencies shall effectuate this policy by taking appropriate action to ensure that intimate spaces designated for women,

girls, or females (or for men, boys, or males) are designated by sex and not identity.

- Sec. 5. Protecting Rights. The Attorney General shall issue guidance to ensure the freedom to express the binary nature of sex and the right to single-sex spaces in workplaces and federally funded entities covered by the Civil Rights Act of 1964. In accordance with that guidance, the Attorney General, the Secretary of Labor, the General Counsel and Chair of the Equal Employment Opportunity Commission, and each other agency head with enforcement responsibilities under the Civil Rights Act shall prioritize investigations and litigation to enforce the rights and freedoms identified.
- Sec. 6. Bill Text. Within 30 days of the date of this order, the Assistant to the President for Legislative Affairs shall present to the President proposed bill text to codify the definitions in this order.
- Sec. 7. Agency Implementation and Reporting. (a) Within 120 days of the date of this order, each agency head shall submit an update on implementation of this order to the President, through the Director of the Office of Management and Budget. That update shall address:
- (i) changes to agency documents, including regulations, guidance, forms, and communications, made to comply with this

order; and

- (ii) agency-imposed requirements on federally funded entities, including contractors, to achieve the policy of this order.
- (b) The requirements of this order supersede conflicting provisions in any previous Executive Orders or Presidential Memoranda, including but not limited to Executive Orders 13988 of January 20, 2021, 14004 of January 25, 2021, 14020 and 14021 of March 8, 2021, and 14075 of June 15, 2022. These Executive Orders are hereby rescinded, and the White House Gender Policy Council established by Executive Order 14020 is dissolved.
- (c) Each agency head shall promptly rescind all guidance documents inconsistent with the requirements of this order or the Attorney General's guidance issued pursuant to this order, or rescind such parts of such documents that are inconsistent in such manner. Such documents include, but are not limited to:
- (i) "The White House Toolkit on Transgender Equality";
- (ii) the Department of Education's guidance documents including:
- (A) "2024 Title IX Regulations: Pointers for Implementation" (July 2024);
- (B) "U.S. Department of Education Toolkit: Creating Inclusive and

- Nondiscriminatory School Environments for LGBTQI+ Students";
- (C) "U.S. Department of Education Supporting LGBTQI+ Youth and Families in School" (June 21, 2023);
- (D) "Departamento de Educación de EE.UU. Apoyar a los jóvenes y familias LGBTQI+ en la escuela" (June 21, 2023);
- (E) "Supporting Intersex Students: A Resource for Students, Families, and Educators" (October 2021);
- (F) "Supporting Transgender Youth in School" (June 2021);
- (G) "Letter to Educators on Title IX's 49th Anniversary" (June 23, 2021);
- (H) "Confronting Anti-LGBTQI+ Harassment in Schools: A Resource for Students and Families" (June 2021);
- (I) "Enforcement of Title IX of the Education Amendments of 1972 With Respect to Discrimination Based on Sexual Orientation and Gender Identity in Light of Bostock v. Clayton County" (June 22, 2021);
- (J) "Education in a Pandemic: The Disparate Impacts of COVID-19 on America's Students" (June 9, 2021); and
- (K) "Back-to-School Message for Transgender Students from

- the U.S. Depts of Justice, Education, and HHS" (Aug. 17, 2021);
- (iii) the Attorney General's Memorandum of March 26, 2021 entitled "Application of *Bostock v. Clayton County* to Title IX of the Education Amendments of 1972"; and
- (iv) the Equal Employment Opportunity Commission's "Enforcement Guidance on Harassment in the Workplace" (April 29, 2024).
- Sec. 8. General Provisions. (a) Nothing in this order shall be construed to impair or otherwise affect:
- (i) the authority granted by law to an executive department or agency, or the head thereof; or
- (ii) the functions of the Director of the Office of Management and Budget relating to budgetary, administrative, or legislative proposals.
- (b) This order shall be implemented consistent with applicable law and subject to the availability of appropriations.
- (c) This order is not intended to, and does not, create any right or benefit, substantive or procedural, enforceable at law or in equity by any party against the United States, its departments, agencies, or entities, its officers, employees, or agents, or any other person.

(d) If any provision of this order, or the application of any provision to any person or circumstance, is held to be invalid, the remainder of this order and the application of its provisions to any other persons or circumstances shall not be affected thereby.

THE WHITE HOUSE,

January 20, 2025.

News

Administration

Issues

Contact

Visit

### THE WHITE HOUSE

1600 Pennsylvania Ave NW Washington, DC 20500



## THE WHITE HOUSE

WH.GOV

Copyright

Privacy

Style Guide



PRESIDENTIAL ACTIONS

## KEEPING MEN OUT OF WOMEN'S SPORTS

**EXECUTIVE ORDER** 

February 5, 2025

By the authority vested in me as President by the Constitution and the laws of the United States of America, and to protect opportunities for women and girls to compete in safe and fair sports, it is hereby ordered:

Section 1. Policy and Purpose. In recent years, many educational

institutions and athletic associations have allowed men to compete in women's sports. This is demeaning, unfair, and dangerous to women and girls, and denies women and girls the equal opportunity to participate and excel in competitive sports.

Moreover, under Title IX of the Education Amendments Act of 1972 (Title IX), educational institutions receiving Federal funds cannot deny women an equal opportunity to participate in sports. As some Federal courts have recognized, "ignoring fundamental biological truths between the two sexes deprives women and girls of meaningful access to educational facilities." *Tennessee v. Cardona*, 24-cv-00072 at 73 (E.D. Ky. 2024). *See also Kansas v. U.S. Dept. of Education*, 24-cv-04041 at 23 (D. Kan. 2024) (highlighting "Congress' goals of protecting biological women in education").

Therefore, it is the policy of the United States to rescind all funds from educational programs that deprive women and girls of fair athletic opportunities, which results in the endangerment, humiliation, and silencing of women and girls and deprives them of privacy. It shall also be the policy of the United States to oppose male competitive participation in women's sports more broadly, as a matter of safety, fairness, dignity, and truth.

Sec. 2. <u>Definitions.</u> The definitions in Executive Order <u>14168</u> of January 20, 2025 (Defending Women from Gender Ideology Extremism and Restoring Biological Truth to the Federal

Government), shall apply to this order.

- <u>Sec.3. Preserving Women's Sports in Education.</u> (a) In furtherance of the purposes of Title IX, the Secretary of Education shall promptly:
- (i) in coordination with the Attorney General, continue to comply with the vacatur of the rule entitled "Nondiscrimination on the Basis of Sex in Education Programs or Activities Receiving Federal Financial Assistance" of April 29, 2024, 89 FR 33474, see *Tennessee v. Cardona*, 24-cv-00072 at 13-15 (E.D. Ky. 2025), and take other appropriate action to ensure this regulation does not have effect;
- (ii) take all appropriate action to affirmatively protect all-female athletic opportunities and all-female locker rooms and thereby provide the equal opportunity guaranteed by Title IX of the Education Amendments Act of 1972, including enforcement actions described in subsection (iii); to bring regulations and policy guidance into line with the Congress' existing demand for "equal athletic opportunity for members of both sexes" by clearly specifying and clarifying that women's sports are reserved for women; and the resolution of pending litigation consistent with this policy; and
- (iii) prioritize Title IX enforcement actions against educational institutions (including athletic associations composed of or

- governed by such institutions) that deny female students an equal opportunity to participate in sports and athletic events by requiring them, in the women's category, to compete with or against or to appear unclothed before males.
- (b) All executive departments and agencies (agencies) shall review grants to educational programs and, where appropriate, rescind funding to programs that fail to comply with the policy established in this order.
- (c) The Department of Justice shall provide all necessary resources, in accordance with law, to relevant agencies to ensure expeditious enforcement of the policy established in this order.
- Sec. 4. Preserving Fairness and Safety in Women's Sports. Many sport-specific governing bodies have no official position or requirements regarding trans-identifying athletes. Others allow men to compete in women's categories if these men reduce the testosterone in their bodies below certain levels or provide documentation of "sincerely held" gender identity. These policies are unfair to female athletes and do not protect female safety. To address these concerns, it is hereby ordered:
- (a) The Assistant to the President for Domestic Policy shall, within 60 days of the date of this order:
- (i) convene representatives of major athletic organizations and

governing bodies, and female athletes harmed by such policies, to promote policies that are fair and safe, in the best interests of female athletes, and consistent with the requirements of Title IX, as applicable; and

- (ii) convene State Attorneys General to identify best practices in defining and enforcing equal opportunities for women to participate in sports and educate them about stories of women and girls who have been harmed by male participation in women's sports.
- (b) The Secretary of State, including through the <u>Bureau of Educational and Cultural Affairs'</u> Sports Diplomacy Division and the Representative of the United States of America to the United Nations, shall:
- (i) rescind support for and participation in people-to-people sports exchanges or other sports programs within which the relevant female sports category is based on identity and not sex; and
- (ii) promote, including at the United Nations, international rules and norms governing sports competition to protect a sex-based female sports category, and, at the discretion of the Secretary of State, convene international athletic organizations and governing bodies, and female athletes harmed by policies that allow male participation in women's sports, to promote sporting policies that

- are fair, safe, and in furtherance of the best interests of female athletes.
- (c) The Secretary of State and the Secretary of Homeland Security shall review and adjust, as needed, policies permitting admission to the United States of males seeking to participate in women's sports, and shall issue guidance with an objective of preventing such entry to the extent permitted by law, including pursuant to section 212(a)(6)(C)(i) of the Immigration and Nationality Act (8 U.S.C. 1182(a)(6)(C)(i)).
- (d) The Secretary of State shall use all appropriate and available measures to see that the International Olympic Committee amends the standards governing Olympic sporting events to promote fairness, safety, and the best interests of female athletes by ensuring that eligibility for participation in women's sporting events is determined according to sex and not gender identity or testosterone reduction.
- <u>Sec. 5. General Provisions</u>. (a) Nothing in this order shall be construed to impair or otherwise affect:
- (i) the authority granted by law to an executive department or agency, or the head thereof; or
- (ii) the functions of the Director of the Office of Management and Budget relating to budgetary, administrative, or legislative

proposals.

- (b) This order shall be implemented consistent with applicable law and subject to the availability of appropriations.
- (c) This order is not intended to, and does not, create any right or benefit, substantive or procedural, enforceable at law or in equity by any party against the United States, its departments, agencies, or entities, its officers, employees, or agents, or any other person.
- (d) If any provision of this order, or the application of any provision to any person or circumstance, is held to be invalid, the remainder of this order and the application of its provisions to any other persons or circumstances shall not be affected thereby.

THE WHITE HOUSE,

February 5, 2025.

News

Issues

Contact

Visit

### THE WHITE HOUSE

1600 Pennsylvania Ave NW Washington, DC 20500







WH.GOV

Copyright

Privacy

Style Guide



PRESIDENTIAL ACTIONS

# PROTECTING THE UNITED STATES FROM FOREIGN TERRORISTS AND OTHER NATIONAL SECURITY AND PUBLIC SAFETY THREATS

**EXECUTIVE ORDER** 

### PROTECTING THE UNITED STATES FROM FOREIGN TERRORISTS AND OTHER

### NATIONAL SECURITY AND PUBLIC SAFETY THREATS

By the authority vested in me as President by the Constitution and the laws of the United States of America, including the Immigration and Nationality Act (INA), 8 U.S.C. 1101 *et seq.*, and section 301 of title 3, United States Code, it is hereby ordered:

Section 1. Policy and Purpose. (a) It is the policy of the United States to protect its citizens from aliens who intend to commit terrorist attacks, threaten our national security, espouse hateful ideology, or otherwise exploit the immigration laws for malevolent purposes.

(b) To protect Americans, the United States must be vigilant during the visa-issuance process to ensure that those aliens approved for admission into the United States do not intend to harm Americans or our national interests. More importantly, the United States must identify them before their admission or entry

into the United States. And the United States must ensure that admitted aliens and aliens otherwise already present in the United States do not bear hostile attitudes toward its citizens, culture, government, institutions, or founding principles, and do not advocate for, aid, or support designated foreign terrorists and other threats to our national security.

- Sec. 2. Enhanced Vetting and Screening Across Agencies.
- (a) The Secretary of State, in coordination with the Attorney General, the Secretary of Homeland Security, and the Director of National Intelligence, shall promptly:
- (i) identify all resources that may be used to ensure that all aliens seeking admission to the United States, or who are already in the United States, are vetted and screened to the maximum degree possible;
- (ii) determine the information needed from any country to adjudicate any visa, admission, or other benefit under the INA for one of its nationals, and to ascertain whether the individual seeking the benefit is who the individual claims to be and that the individual is not a security or public-safety threat;
- (iii) re-establish a uniform baseline for screening and vetting standards and procedures, consistent with the uniform baseline that existed on January 19, 2021, that will be used for any alien seeking a visa or immigration benefit of any kind; and

- (iv) vet and screen to the maximum degree possible all aliens who intend to be admitted, enter, or are already inside the United States, particularly those aliens coming from regions or nations with identified security risks.
- (b) Within 60 days of the date of this order, the Secretary of State, the Attorney General, the Secretary of Homeland Security, and the Director of National Intelligence shall jointly submit to the President, through the Assistant to the President for Homeland Security, a report:
- (i) identifying countries throughout the world for which vetting and screening information is so deficient as to warrant a partial or full suspension on the admission of nationals from those countries pursuant to section 212(f) of the INA (8 U.S.C. 1182(f)); and
- (ii) identifying how many nationals from those countries have entered or have been admitted into the United States on or since January 20, 2021, and any other information the Secretaries and Attorney General deem relevant to the actions or activities of such nationals since their admission or entry to the United States.
- (c) Whenever information is identified that would support the exclusion or removal of any alien described in subsection 2(b),

the Secretary of Homeland Security shall take immediate steps to exclude or remove that alien unless she determines that doing so would inhibit a significant pending investigation or prosecution of the alien for a serious criminal offense or would be contrary to the national security interests of the United States.

- Sec. 3. Additional Measures to Protect the Nation. As soon as possible, but no later than 30 days from the date of this order, the Secretary of State, in coordination with the Attorney General, the Secretary of Homeland Security, and the Director of National Intelligence, shall also:
- (a) Evaluate and adjust all existing regulations, policies, procedures, and provisions of the Foreign Service Manual, or guidance of any kind pertaining to each of the grounds of inadmissibility listed in sections 212(a)(2)-(3) of the INA (8 U.S.C. 1182(a)(2)-(3)), to ensure the continued safety and security of the American people and our constitutional republic;
- (b) Ensure that sufficient safeguards are in place to prevent any refugee or stateless individual from being admitted to the United States without undergoing stringent identification verification beyond that required of any other alien seeking admission or entry to the United States;
- (c) Evaluate all visa programs to ensure that they are not used by foreign nation-states or other hostile actors to harm the security,

- economic, political, cultural, or other national interests of the United States;
- (d) Recommend any actions necessary to protect the American people from the actions of foreign nationals who have undermined or seek to undermine the fundamental constitutional rights of the American people, including, but not limited to, our Citizens' rights to freedom of speech and the free exercise of religion protected by the First Amendment, who preach or call for sectarian violence, the overthrow or replacement of the culture on which our constitutional Republic stands, or who provide aid, advocacy, or support for foreign terrorists;
- (e) Ensure the devotion of adequate resources to identify and take appropriate action for offenses described in 8 U.S.C. 1451;
- (f) Evaluate the adequacy of programs designed to ensure the proper assimilation of lawful immigrants into the United States, and recommend any additional measures to be taken that promote a unified American identity and attachment to the Constitution, laws, and founding principles of the United States; and
- (g) Recommend any additional actions to protect the American people and our constitutional republic from foreign threats.
- Sec. 4. General Provisions. (a) Nothing in this order shall be

construed to impair or otherwise affect:

- (i) the authority granted by law to an executive department or agency, or the head thereof; or
- (ii) the functions of the Director of the Office of Management and Budget relating to budgetary, administrative, or legislative proposals.
- (b) This order shall be implemented consistent with applicable law and subject to the availability of appropriations.
- (c) This order is not intended to, and does not, create any right or benefit, substantive or procedural, enforceable at law or in equity by any party against the United States, its departments, agencies, or entities, its officers, employees, or agents, or any other person.

THE WHITE HOUSE,

January 20 2025.

Administration

Issues

Contact

Visit

# THE WHITE HOUSE

1600 Pennsylvania Ave NW Washington, DC 20500







Copyright

Privacy

#### **Senate Finance Committee Decision Document** Senator Bettencourt, Workgroup Chair on Article III - Higher Education Members: Senators Campbell and Zaffirini

Decisions as of February 17 @ 8:00am	LBB Manager: Lann Bolding													
		Outstanding Items	for Consideration	1	Tentative Workgroup Decisions									
Article III - Higher Education Total, Article III - Higher Education Items Not Included in Bill as Introduced		luded in SB 1 ennial Total All Funds		ed Items iennial Total All Funds		pted ennial Total All Funds		cle XI ennial Total All Funds						
	Dountaiou	7111101103	Dealealea	7.11 1 011 43	Dealearea	7.11 01143	Dealealea	711101103						
Higher Education Employees Group Insurance (30M)														
Total, Outstanding Items / Tentative Decisions	\$ -	\$ -	\$ -	\$ -	\$ -	\$ -	\$ -	\$ -						
Total, Full-time Equivalents / Tentative Decisions	0.0	0.0	0.0	0.0	0.0	0.0	0.0	0.0						
Higher Education Coordinating Board (781)														
Total, Outstanding Items / Tentative Decisions	\$ 368,421,352	\$ 368,421,352	\$ -	\$ -	\$ -	- \$	\$ -	\$ -						
Total, Full-time Equivalents / Tentative Decisions	0.0	0.0	0.0	0.0	0.0	0.0	0.0	0.0						
Available University Fund (799)														
Total, Outstanding Items / Tentative Decisions	\$ -	\$ -	\$ -	\$ -	\$ -	\$ -	\$ -	\$ -						
Total, Full-time Equivalents / Tentative Decisions	0.0	0.0	0.0	0.0	0.0	0.0	0.0	0.0						
Higher Education Fund (780)														
Total, Outstanding Items / Tentative Decisions	\$ 787,500,000	\$ 787,500,000	\$ -	\$ -	\$ -	\$ -	\$ -	\$ -						
Total, Full-time Equivalents / Tentative Decisions	0.0	0.0	0.0	0.0	0.0	0.0	0.0	0.0						
Available Texas University Fund (793)														
Total, Outstanding Items / Tentative Decisions	\$ -	\$ 92,637,986	\$ -	\$ -	\$ -	\$ -	\$ -	\$ -						
Total, Full-time Equivalents / Tentative Decisions	0.0	0.0	0.0	0.0	0.0	0.0	0.0	0.0						
Support for Military and Veterans Exemptions (794)														
Total, Outstanding Items / Tentative Decisions	\$ -	\$ -	\$ -	\$ -	\$ -	\$ -	\$ -	\$ -						
Total, Full-time Equivalents / Tentative Decisions	0.0	0.0	0.0	0.0	0.0	0.0	0.0	0.0						
General Academic Institutions, System Offices, Lamar State														
Colleges, and Texas State Technical Colleges														
Total, Outstanding Items / Tentative Decisions	\$3,039,442,664	\$3,039,442,664	\$ -	\$ -	\$ -	\$ -	\$ -	\$ -						

		Outstanding Items	for Consideration			Tentative Work	orkgroup Decisions					
Article III - Higher Education	Items Not Inc	luded in SB 1	Pende	d Items	Ado	pted	Arti	le XI				
Total, Article III - Higher Education	2026-27 Bi	<u>ennial Total</u>	2026-27 Bi	<u>ennial Total</u>		<u>ennial Total</u>	2026-27 Bi	<u>ennial Total</u>				
Items Not Included in Bill as Introduced	GR & GR-		GR & GR-		GR & GR-		GR & GR-					
	Dedicated	All Funds	Dedicated	All Funds	Dedicated	All Funds	Dedicated	All Funds				
Total, Full-time Equivalents / Tentative Decisions	4,154.1	4,222.7	0.0	0.0	0.0	0.0	0.0	0.0				
Health-Related Institutions												
Total, Outstanding Items / Tentative Decisions	\$1,075,514,255	\$1,075,217,255		\$ -	\$ -	\$ -	\$ -	\$ -				
Total, Full-time Equivalents / Tentative Decisions	589.4	610.4	0.0	0.0	0.0	0.0	0.0	0.0				
Public Community and Junior Colleges (704)												
Total, Outstanding Items / Tentative Decisions	\$ 96,241,858	\$ 96,241,858	· ·	\$ -	\$ -	\$ -	\$ -	\$ -				
Total, Full-time Equivalents / Tentative Decisions	0.0	0.0	0.0	0.0	0.0	0.0	0.0	0.0				
Texas A&M AgriLife Research (556)												
Total, Outstanding Items / Tentative Decisions	\$ 26,000,000	\$ 26,000,000		\$ -	\$ -	\$ -	\$ -	\$ -				
Total, Full-time Equivalents / Tentative Decisions	60.0	60.0	0.0	0.0	0.0	0.0	0.0	0.0				
Texas A&M AgriLife Extension Service (555)												
Total, Outstanding Items / Tentative Decisions	\$ 22,200,000	\$ 22,200,000	\$ -	\$ -	\$ -	\$ -	\$ -	\$ -				
Total, Full-time Equivalents / Tentative Decisions	97.0	97.0	0.0	0.0	0.0	0.0	0.0	0.0				
Texas A&M Engineering Experiment Station (712)												
Total, Outstanding Items / Tentative Decisions	\$ 130,000,000	\$ 130,000,000	\$ -	\$ -	\$ -	\$ -	\$ -	\$ -				
Total, Full-time Equivalents / Tentative Decisions	10.0	10.0	0.0	0.0	0.0	0.0	0.0	0.0				
Texas A&M Transportation Institute (727)												
Total, Outstanding Items / Tentative Decisions	\$ 16,000,000			\$ -	\$ -	\$ -	\$ -	\$ -				
Total, Full-time Equivalents / Tentative Decisions	29.0	29.0	0.0	0.0	0.0	0.0	0.0	0.0				
Texas A&M Engineering Extension Service (716)												
Total, Outstanding Items / Tentative Decisions	\$ 34,000,000	\$ 34,000,000		\$ -	\$ -	\$ -	\$ -	\$ -				
Total, Full-time Equivalents / Tentative Decisions	24.0	24.0	0.0	0.0	0.0	0.0	0.0	0.0				
Texas A&M Forest Service (576)												
Total, Outstanding Items / Tentative Decisions	\$ 443,050,000		\$ -	\$ -	\$ -	\$ -	\$ -	\$ -				
Total, Full-time Equivalents / Tentative Decisions	130.0	130.0	0.0	0.0	0.0	0.0	0.0	0.0				

		Outstanding Items	for Consideration	Tentative Work	Workgroup Decisions					
Article III - Higher Education	Items Not Inc	luded in SB 1	Pende	d Items	Ado	pted	Artic	le XI		
Total, Article III - Higher Education	2026-27 Bi	ennial Total	2026-27 Bi	<u>ennial Total</u>	2026-27 Bi	<u>ennial Total</u>	2026-27 Biennial Total			
Items Not Included in Bill as Introduced	GR & GR-		GR & GR-		GR & GR-		GR & GR-			
	Dedicated	All Funds	Dedicated	All Funds	Dedicated	All Funds	Dedicated	All Funds		
Texas A&M Veterinary Medical Diagnostic Laboratory (557)	4 0070000	<b>*</b> • • • • • • • • • • • • • • • • • • •	•		<b>A</b>					
Total, Outstanding Items / Tentative Decisions	\$ 3,272,000	•		\$ -	\$ -	\$ -	\$ -	\$ -		
Total, Full-time Equivalents / Tentative Decisions	3.0	3.0	0.0	0.0	0.0	0.0	0.0	0.0		
Texas Division of Emergency Management (575)										
Total, Outstanding Items / Tentative Decisions	\$ 346,200,000	\$ 346,200,000	\$ -	\$ -	\$ -	\$ -	\$ -	\$ -		
Total, Full-time Equivalents / Tentative Decisions	64.0	64.0	0.0	0.0	0.0	0.0	0.0	0.0		
Special Provisions Relating Only to Components of TSTC										
Total, Outstanding Items / Tentative Decisions	\$ -	\$ -	\$ -	\$ -	\$ -	\$ -	\$ -	\$ -		
Total, Full-time Equivalents / Tentative Decisions	0.0	0.0	0.0	0.0	0.0	0.0	0.0	0.0		
Special Provisions Relating Only to State Agencies of Higher										
Education										
Total, Outstanding Items / Tentative Decisions	\$ -	\$ -	\$ -	\$ -	\$ -	\$ -	\$ -	\$ -		
Total, Full-time Equivalents / Tentative Decisions	0.0	0.0	0.0	0.0	0.0	0.0	0.0	0.0		
Total, Outstanding Items / Tentative Decisions	\$6,387,842,129	\$ 6,480,183,115	\$ -	\$ -	\$ -	\$ -	\$ -	\$ -		
NO-COST ADJUSTMENTS										
NO-COST ADJOSTMENTS										
1 Higher Education Coordinating Board (781)	\$ 140,000	\$ 140,000	\$ -	\$ -	\$ -	\$ -	\$ -	\$ -		
2 Higher Education Coordinating Board (781)	\$ 4,000,000	\$ 4,000,000	\$ -	\$ -	\$ -	\$ -	\$ -	\$ -		
3 Sam Houston State University (753)	\$ (479,000)		\$ -	\$ -	\$ -	\$ -	\$ -	\$ -		
4 Sam Houston State University (753)	\$ 1,317,000									
5 Midwestern State University (735)	\$ -	\$ 1,000	\$ -	\$ -	\$ -	\$ -	\$ -	\$ -		
6 Texas A&M Forest Service (576)	\$ 2,044,444	\$ 2,044,444	\$ -	\$ -	\$ -	\$ -	\$ -	\$ -		
Total, NO COST ADJUSTMENTS	\$ 7,022,444	\$ 7,023,444	\$ -	\$ -	\$ -	\$ -	\$ -	\$ -		
Total GR & GR-Ded Adopted Items less Cost-out Adjustments	\$6,380,819,685	\$6,473,159,671	\$ -	\$ -	\$ -	\$ -	\$ -	\$ -		

	Outstanding Items for Consideration Tentative Workgroup Decisions									
Article III - Higher Education	Items Not Inc	luded in SB 1	Pended	Items	Ado	pted	Artic	e XI		
Total, Article III - Higher Education	2026-27 Bie	2026-27 Bie	7 Biennial Total							
Items Not Included in Bill as Introduced	GR & GR-		GR & GR-		GR & GR-		GR & GR-			
	Dedicated	All Funds	Dedicated	All Funds	Dedicated	All Funds	Dedicated	All Funds		
	FY 2026	FY 2027	FY 2026	FY 2027	FY 2026	FY 2027	FY 2026	FY 2027		
Total, Full-time Equivalents / Tentative Decisions	5160.5	5250.1	0.0	0.0	0.0	0.0	0.0	0.0		

## LBB Analyst: Andrew Overmyer

	C	Outstanding Items fo	r Consideration			Tentative Work	group Decisions		
Article III - Higher Education	Items Not Inc	luded in SB 1	Pende	d Items	Ado	pted	Artic	le XI	
Higher Education Employee Group Insurance (30M)	2026-27 Bi	ennial Total	2026-27 Bi	<u>ennial Total</u>	2026-27 Bi	<u>ennial Total</u>	2026-27 Biennial Total		
Items Not Included in Bill as Introduced	GR & GR-		GR & GR-		GR & GR-		GR & GR-		
	Dedicated	All Funds	Dedicated	All Funds	Dedicated	All Funds	Dedicated	All Funds	
Agency Requests:									
1. The Texas A&M University, University of Texas, Texas State University, Texas Tech University, Texas Woman's University, and University of Houston System Administrations request modification to Article IX, Section 6.08, Benefits Paid Proportional by Method of Finance, to specify a time requirement of 180 days by which the Comptroller of Public Accounts review an institution's report demonstrating benefits proportionality.									
Workgroup Revisions and Additions:									
1. None.									
Total, Outstanding Items / Tentative Decisions	\$ -	\$ -	\$ -	\$ -	\$ -	\$ -	\$ -	\$ -	
	FY 2026	FY 2027	FY 2026	FY 2027	FY 2026	FY 2027	FY 2026	FY 2027	
Total, Full-time Equivalents / Tentative Decisions			0.0	0.0	0.0	0.0	0.0	0.0	

	Outstanding Items for Consideration							kgroup Decisions		
Article III - Higher Education		Items Not Incl	uded	in SB 1	Pende	d Items	Ado	pted	Artic	le XI
Higher Education Coordinating Board (781)		2026-27 Bie	nnial	<u>Total</u>	2026-27 Bi	<u>ennial Total</u>	2026-27 Bi	<u>ennial Total</u>	2026-27 Bio	ennial Total
Items Not Included in Bill as Introduced	(	GR & GR-			GR & GR-		GR & GR-		GR & GR-	
	ı	Dedicated		All Funds	Dedicated	All Funds	Dedicated	All Funds	Dedicated	All Funds
Cost-Out Adjustments:										
1. Under Property Code, Section 72.1016(e), the Comptroller shall transfer five percent of money collected from stored valued cards presumed to be abandoned to TEXAS Grants.  Based on information provided by the Comptroller's Office, \$140,000 will be transferred to the program. Rider #24 (III-75), appropriates these funds to the Higher Education Coordinating Board.  Cost Neutral	\$	140,000	\$	140,000						
2. The Comptroller's Office provided information that the appropriation to Strategy A.1.4, Computer Science Pipeline, is increased by \$2,000,000 in fiscal year 2026 and \$2,000,000 in fiscal year 2027. Under Rider 51, Computer Science Pipeline, this funding is contingent on the Higher Education Coordinating Board demonstrating to the Comptroller's Office that the Computer Science Pipeline Initiative has raised at least \$2,000,000 in gifts and donations in fiscal year 2026 and fiscal year 2027. This amount will be reduced if the Comptroller issues a finding of fact that gifts and donations did not reach these levels.	\$	4,000,000	\$	4,000,000						
Cost Neutral										

	C	Outstanding Items for	Consideration			Tentative Work	kgroup Decisions		
Article III - Higher Education	Items Not Inc	cluded in SB 1	Pende	d Items	Ado	pted	Article XI 2026-27 Biennial Total		
Higher Education Coordinating Board (781)	2026-27 Bi	ennial Total	2026-27 Bi	ennial Total	2026-27 Bi	ennial Total			
Items Not Included in Bill as Introduced	GR & GR-		GR & GR-		GR & GR-		GR & GR-		
	Dedicated	All Funds	Dedicated	All Funds	Dedicated	All Funds	Dedicated	All Funds	
Technical Adjustments:									
1. Texas Child Mental Health Care Consortium. Includes									
additional rider language that requires the Texas Child Mental									
Health Care Consortium to utilize Texas Child Access Through									
Telemedicine (TCHATT) to identify and assess behavioral health									
needs and provide access to mental health services, with a focus									
on the behavioral health needs of at-risk children and									
adolescents. The rider also requires TCMHCC to explore									
opportunities for third-party reimbursement for any other									
necessary services delivered beyond four TCHATT sessions or to								1	
address any broader needs, including through Medicaid, CHIP,								1	
a private health plan, and school-based reimbursement.									

		0	utst	anding Items for	Consideration	Tentative Workgroup Decisions					
Article III - Higher Education		Items Not Inc	lude	ed in SB 1	Pende	d Items	Ado	pted	Article XI 2026-27 Biennial Total		
Higher Education Coordinating Board (781)		2026-27 Bie	nni	al Total	2026-27 Bi	<u>ennial Total</u>	2026-27 Bi	ennial Total			
Items Not Included in Bill as Introduced		GR & GR-			GR & GR-		GR & GR-		GR & GR-		
		Dedicated		All Funds	Dedicated	All Funds	Dedicated	All Funds	Dedicated	All Funds	
Agency Requests:											
1. Student Financial Aid. The exceptional item includes additional	\$	364,281,352	\$	364,281,352							
funding for six financial aid programs: 1) TEXAS Grants, 2)											
Tuition Equalization Grants (TEG), 3) TEOG-Community College,											
4) TEOG State and Technical Colleges, 5) Texas Leadership											
Scholar's Program and 6) Texas Armed Services Scholarship											
Program. The additional funding would support 70% of eligible											
students through the TEXAS Grant, TEG, and TEOG Programs											
(\$286.2 million); guarantee a TEXAS Grant/TEOG award for											
eligible students in the top 25% (\$25.6 million); treat TEOG as											
Texas Grant renewals (\$27.4 million); and allow TEOG awards											
for students seeking bachelor's degrees at 2-year institutions											
(\$3.4 million). The funding would maintain the current Texas											
Leadership Scholars Program cohort size of 300 (\$14.2 million)											
and expand the program to recruit more doctoral students to											
Texas public institutions (\$13.8 million). The funding would											
increase the maximum awards for the Texas Armed Services											
Scholarship Program to \$30,000 (\$6.1 million). The TEOG											
change to allow students seeking bachelor's degrees at 2-year											
institutions and increasing the maximum award for the Texas											
Armed Services Scholarship Program would require statutory											
changes. The \$27.4 million increase for TEOG transfer students											
would replace funding in Strategy B.1.11, Texas Transfer											
Grant Program in fiscal year 2027 (\$12.4 million).											
Ordin Program in fiscal year 2027 (\$12.4 million).											
	1		<u> </u>								
2. FAST Program. The agency has requested to modify Rider #57	·										
to include additional language regarding transfer amounts											
from TEA and change reporting deadlines to TEA and the LBB.											

## LBB Analyst: Greg Owens

	0	utst	anding Items for	Consideration		Tentative Workgroup Decisions						
Article III - Higher Education	Items Not Inc	lude	ed in SB 1	Pende	d Items	Add	pted	Arti	cle XI			
Higher Education Coordinating Board (781)	2026-27 Bie	enni	ial Total	2026-27 Bi	iennial Total	2026-27 B	ennial Total	2026-27 Bi	ennial Total			
Items Not Included in Bill as Introduced	GR & GR-			GR & GR-		GR & GR-		GR & GR-				
	Dedicated		All Funds	Dedicated	All Funds	Dedicated	All Funds	Dedicated	All Funds			
Workgroup Revisions and Additions:							1		1			
1. None.												
Total, Outstanding Items / Tentative Decisions	\$ 368,421,352	\$	368,421,352	\$ -	\$ -	\$ -	\$ -	\$ -	\$ -			
	FY 2026		FY 2027	FY 2026	FY 2027	FY 2026	FY 2027	FY 2026	FY 2027			
Total, Full-time Equivalents / Tentative Decisions	0.0		0.0	0.0	0.0	0.0	0.0	0.0	0.0			
	·		·									

	0	utstanding Items fo	r Consideration			group Decisions				
Article III - Higher Education	Items Not Inc	luded in SB 1	Pende	d Items	Ado	pted	Artic	le XI		
Available University Fund (799)	2026-27 Bie	ennial Total	2026-27 Bi	ennial Total	<u>2026-27 Bi</u>	ennial Total	2026-27 Biennial Total			
Items Not Included in Bill as Introduced	GR & GR-		GR & GR-		GR & GR-		GR & GR-			
	Dedicated	All Funds	Dedicated	All Funds	Dedicated	All Funds	Dedicated	All Funds		
Agency Requests:		1		<u> </u>				<u> </u>		
1. None.										
Workgroup Revisions and Additions:										
1. None.										
Total, Outstanding Items / Tentative Decisions	\$ 	\$ .	\$ -	\$ -	\$ -	\$ -	\$ -	\$ -		
		<b>Y</b>	<u> </u>	<u> </u>			<b>Y</b>			
	FY 2026	FY 2027	FY 2026	FY 2027	FY 2026	FY 2027	FY 2026	FY 2027		
Total, Full-time Equivalents / Tentative Decisions	0.0	0.0	0.0	0.0	0.0	0.0	0.0	0.0		

	Outstanding Items for Consideration Tentative Work							group	Decisions						
Article III - Higher Education		Items Not Inc	lud	ed in SB 1	Pende	ed	Items		Add	ptec	d	Article XI			
Higher Education Fund (780)		2026-27 Bie	nn	<u>ial Total</u>	2026-27 B	2026-27 Biennial Total			2026-27 Biennial Total				2026-27 Biennial Total		
Items Not Included in Bill as Introduced		GR & GR-			GR & GR-			GR &	GR-			G	R & GR-		
		Dedicated		All Funds	Dedicated		All Funds	Dedic	ated		All Funds	D	edicated	A	All Funds
Agency Requests:			Ι			Т				1					
1. THECB recommends increasing annual HEF appropriations from \$393,750,000 to \$787,500,000 per fiscal year, for a total of \$1,575,000,000 for the 2026-27 biennium. THECB's recommendations were made with full participation of eligible institutions.		787,500,000	\$	787,500,000											
Workgroup Revisions and Additions:															
1. None.															
Total, Outstanding Items / Tentative Decisions	\$	787,500,000	\$	787,500,000	\$ -	\$	\$ -	\$	-	\$	-	\$	-	\$	-
		FY 2026		FY 2027	FY 2026		FY 2027	FY 20	26		FY 2027	F	Y 2026	ı	FY 2027
Total, Full-time Equivalents / Tentative Decisions		0.0		0.0	0.0		0.0		0.0		0.0		0.0		0.0

	Outstanding Items for Consideration Tenta							Tentative Workgroup Decisions		
				Pende	d Items	Ado	pted	Artic	cle XI	
	2026-27 Bie	enn	<u>nial Total</u>	2026-27 Bi	<u>ennial Total</u>	2026-27 Bi	ennial Total	2026-27 Bi	ennial Total	
	GR & GR-			GR & GR-		GR & GR-		GR & GR-		
	Dedicated		All Funds	Dedicated	All Funds	Dedicated	All Funds	Dedicated	All Funds	
		Ι								
\$	-	\$	92,637,986							
\$	-	\$	92,637,986	\$ -	\$ -	\$ -	\$ -	\$ -	\$ -	
	FY 2026		FY 2027	FY 2026	FY 2027	FY 2026	FY 2027	FY 2026	FY 2027	
	0.0		0.0	0.0	0.0	0.0	0.0	0.0	0.0	
		2026-27 Bio GR & GR- Dedicated \$ - FY 2026	\$ - \$ FY 2026	2026-27 Biennial Total   GR & GR-   Dedicated   All Funds	2026-27 Biennial Total   2026-27 Biennial Total   GR & GR & GR & GR & Dedicated	2026-27 Biennial Total   2026-27 Biennial Total   GR & GR-	2026-27 Biennial Total   2026-27 Biennial Total   GR & GR-	2026-27 Biennial Total   GR & GR-	2026-27 Biennial Total   2026-27 Biennial Total   GR & GR-   Dedicated   All Funds   GR & GR-   Dedicated   GR & GR-   GR & GR & GR-   GR & GR & GR & GR & GR   GR & GR & GR	

	0	Tentative Work	kgroup Decisions						
Article III - Higher Education	Items Not Inc	luded in SB 1	Pende	d Items	Ado	pted	Artic	le XI	
Support for Military and Veterans Exemptions (794)	2026-27 Bie	ennial Total	2026-27 Bi	ennial Total	2026-27 Bi	ennial Total	2026-27 Biennial Total		
Items Not Included in Bill as Introduced	GR & GR-		GR & GR-		GR & GR-		GR & GR-		
	Dedicated	All Funds	Dedicated	All Funds	Dedicated	All Funds	Dedicated	All Funds	
Agency Requests:									
1. None.									
Workgroup Revisions and Additions:									
1. None.									
Total, Outstanding Items / Tentative Decisions	\$ -	\$ -	\$ -	\$ -	\$ -	\$ -	\$ -	\$ -	
	FY 2026	FY 2027	FY 2026	FY 2027	FY 2026	FY 2027	FY 2026	FY 2027	
Total, Full-time Equivalents / Tentative Decisions	0.0	0.0	0.0	0.0	0.0	0.0	0.0	0.0	

		0	utsta	nding Items for (	Consideration			Tentative Work	orkgroup Decisions		
Article III - Higher Education		Items Not Inc	luded	in SB 1	Pende	d Items	Ado	pted	Article XI		
General Academic Institutions		2026-27 Bi	<u>ennia</u>	l Total	2026-27 Bio	<u>ennial Total</u>	2026-27 Bi	<u>ennial Total</u>	2026-27 Biennial Total		
Items Not Included in Bill as Introduced	G	R & GR-			GR & GR-		GR & GR-		GR & GR-		
	D	edicated		All Funds	Dedicated	All Funds	Dedicated	All Funds	Dedicated	All Funds	
Cost-Out Adjustments:						T		T			
1. Adjust the appropriation for the Criminal Justice Correctional											
Management Institute of Texas Account No. 5083 at Sam											
Houston State University from \$3,363,697 to \$3,131,000 in											
fiscal year 2026, and from \$1,701,303 to \$1,455,000 in fiscal											
year 2027 to match the Comptroller's Biennial Revenue											
Estimate. Modify Rider 2, Criminal Justice Correctional											
Management Institute of Texas Fund (Page III-184) to conform											
with the appropriations change and update the rider's											
unexpended balance amount from \$1,662,394 to \$1,676,000											
to match the Comptroller's Revenue Estimate.											
COST NEUTRAL	\$	(479,000)	\$	(479,000)							
2. Adjust the appropriation for the Law Enforcement Management											
Institute Account No. 581 at Sam Houston State University from											
\$3,599,743 to \$2,517,000 in fiscal year 2026, and from											
\$2,798,257 to \$2,517,000 in fiscal year 2027 to match the											
Comptroller's Biennial Revenue Estimate. Modify Rider 3, Law											
Enforcement Management Institute of Texas Fund (III-184) to											
conform with the appropriations change and update the rider's											
unexpended balance amount from \$0 to \$3,681,000 to match											
the Comptroller's Revenue Estimate.											
COST NEUTRAL	\$	1,317,000	\$	1,317,000							
3. Adjust the appropriation for the Special Mineral Account No.		<u> </u>									
412 at Midwestern State University from \$7,000 to \$8,000 in											
fiscal year 2027 to match the Comptroller's Biennial Revenue											
Estimate.											
COST NEUTRAL											
	\$	1,000	\$	1,000							

	C	Outstanding Items for	Consideration		Tentative Workgroup Decisions				
Article III - Higher Education	Items Not Inc	luded in SB 1	Pende	d Items	Ado	pted	Article XI		
General Academic Institutions	2026-27 Bi	ennial Total	2026-27 Biennial Total		2026-27 Bi	<u>ennial Total</u>	2026-27 Biennial Total		
Items Not Included in Bill as Introduced	GR & GR-		GR & GR-		GR & GR-		GR & GR-		
	Dedicated	All Funds	Dedicated	All Funds	Dedicated	All Funds	Dedicated	All Funds	
Technical Adjustments:		T		1		<u> </u>			
TSTC East Williamson County Performance Measures. Add performance measure information to TSTC East Williamson County to align with other TSTC bill patterns.	\$ -	\$ -							
2. The University of Texas at El Paso Performance Measures. Updating State Licensure Pass Rate Of Pharmacy Graduates target from 0% to 90%.	\$ -	\$ -							
Formula Funding Decisions:									
General Academic Institutions Instruction and Operations     (I&O) Formula:									
Senate Bill 1 includes \$4.8 billion in All Funds for 2026-27 (\$3.5 billion in General Revenue and \$1.3 billion General Revenue-Dedicated), and provides for an annual rate of \$60.67, which maintains 2024-25 General Revenue.									
2. Lamar State Colleges I&O Formula:									
Senate Bill 1 includes \$84.8 million in General Revenue for 2026-27 and provides for an annual rate of \$8.16 per contact hour, which maintains the 2024-25 rate. This results in an increase of \$11.7 million in General Revenue from the 2024-25 biennium.									
a. Lamar State Colleges request to update the I&O formula rate from \$8.16 to \$9.16.	\$ 10,391,222	\$ 10,391,222							

	0	utstanding Items for	Consideration						
Article III - Higher Education	Items Not Inc	luded in SB 1	Pende	d Items	Ado	pted	Article XI		
General Academic Institutions	2026-27 Bi	ennial Total	2026-27 Bi	ennial Total	2026-27 Bi	ennial Total	2026-27 Biennial Total		
Items Not Included in Bill as Introduced	GR & GR-		GR & GR-		GR & GR-		GR & GR-		
	Dedicated	All Funds	Dedicated	All Funds	Dedicated	All Funds	Dedicated	All Funds	
3. Texas State Technical Colleges I&O Formula:									
Senate Bill 1 includes \$190.2 million in General Revenue for 2026-27, which maintains the returned value funding from the 2024-25 biennium. Additionally, the returned value methodology is adjusted to use a new base wage that changes the comparison of TSTC student wages from the minimum wage to the mean wage for high school graduates in Texas with no postsecondary education attainment. This results in a returned value match rate of 46.4%.  Note: TSTC System has requested an increase in the funding rate to 56.1% to adjust for the new funding methodology. This would fund the TSTC formula at \$230.1 million, which represents an increase of \$39.9 million in General Revenue.									
4. General Academic Institutions, Lamar State Colleges, and Texas State Technical Colleges Infrastructure Formula:  Senate Bill 1 includes \$938.7 million in All Funds for 2026-27 (\$692.5 million in General Revenue and \$246.2 million in General Revenue-Dedicated), and provides an annual rate of \$5.94, maintaining the 2024-25 General Revenue funding.  5. Performance Based Funding for Comprehensive Regional Universities (CRU):									
Senate Bill 1 includes \$71.5 million in General Revenue for 2026-27, which maintains 2024-25 funding and a rate of \$1,921 per at risk student.									

C	Outstanding Items for	Consideration	Tentative Workgroup Decisions					
Items Not Inc	cluded in SB 1	Pende	d Items	Ado	pted	Article XI		
2026-27 B	iennial Total	2026-27 Bi	ennial Total	2026-27 Bio	ennial Total	2026-27 Biennial Total		
GR & GR-		GR & GR-		GR & GR-		GR & GR-		
Dedicated	All Funds	Dedicated	All Funds	Dedicated	All Funds	Dedicated	All Funds	
	1							
	Items Not Ind <u>2026-27 B</u> GR & GR-	Items Not Included in SB 1  2026-27 Biennial Total  GR & GR-	2026-27 Biennial Total         2026-27 Bi           GR & GR-         GR & GR-	Items Not Included in SB 1 Pended Items  2026-27 Biennial Total GR & GR- GR & GR-	Items Not Included in SB 1   Pended Items   Ado	Items Not Included in SB 1     Pended Items     Adopted       2026-27 Biennial Total     2026-27 Biennial Total     2026-27 Biennial Total       GR & GR-     GR & GR-     GR & GR-	Items Not Included in SB 1         Pended Items         Adopted         Artic           2026-27 Biennial Total         GR & GR-         GR &	

	0	utsto	anding Items for	Consideration			Tentative Work	rkgroup Decisions	
Article III - Higher Education	Items Not Inc	lude	d in SB 1	Pende	d Items	Ado	pted	Article XI	
General Academic Institutions	2026-27 Bio	<u>enni</u>	<u>al Total</u>	2026-27 Bio	<u>ennial Total</u>	2026-27 Biennial Total		2026-27 Biennial Total	
Items Not Included in Bill as Introduced	GR & GR-			GR & GR-		GR & GR-		GR & GR-	
	Dedicated		All Funds	Dedicated	All Funds	Dedicated	All Funds	Dedicated	All Funds
Agency Requests:		Ι			<u> </u>		<u> </u>		
Note: FTE requests included below are based on the updated									
exceptional item requests submitted by each institution to the									
LBB. In SB 1 as Introduced, the FTE cap for each institution was									
set at FY 2025 budgeted levels adjusted by 1.0 FTE for every									
\$100,000 increase/decrease of formula funding and non-									
formula support item appropriated from General Revenue									
included in SB 1 compared to the 2024-25 biennium. For the									
Lamar State Colleges and Texas State Technical Colleges, this									
adjustment was for every \$90,000 change.									
The University of Texas System Administration									
1. Laredo Center Activity Expansion (0.0 FTEs)	\$ 1,408,000	\$	1,408,000						
2. CCAP - Laredo Education and Research Center (0.0 FTEs)	\$ 8,720,000	\$	8,720,000						
HE Special Provisions, Section 14, Off-Campus Instruction.									
UT System is requesting to add language that exempts taught									
by faculty members at the MITC in Laredo, operated by UT									
System, from the half-time requirements for faculty members as									
required by the rider.									
HE Special Provisions, Section 56, Emerging Research									
Universities Research Funding. UT System is requesting to add									
language to reflect institutions eligible for the National									
Research Support Fund do not participate directly in the									
Available University Fund (AUF) but rather receive support in the form of Permanent University Fund Bond Proceeds repaid									
from the AUF.									
Article IX, Section 6.08(c), Benefits Paid Proportional by									
Method of Finance. UT System requests that language									
surrounding the local funds adjustment for benefits be clarified									
so as to include the Available University Fund.									
·									

		0	utsto	ınding Items for (	Consideration		Tentative Workgroup Decisions				
Article III - Higher Education		Items Not Incl	ude	d in SB 1	Pende	d Items	Ado	pted	Article XI		
General Academic Institutions		2026-27 Bie	nni	al Total	2026-27 Bi	ennial Total	2026-27 Bi	ennial Total	2026-27 Biennial Total		
Items Not Included in Bill as Introduced		GR & GR-			GR & GR-		GR & GR-		GR & GR-		
		Dedicated		All Funds	Dedicated	All Funds	Dedicated	All Funds	Dedicated	All Funds	
The University of Texas at Arlington											
1. Institutional Enhancement Restoration (0.0 FTEs)	\$	2,393,962	\$	2,393,962							
2. UTA West (50.0 FTEs)	\$	60,000,000	\$	60,000,000							
3. Institute of Biomanufacturing and Precisions Medicine for North											
Texas (IMPRINT) (80.0 FTEs)	\$	16,000,000	\$	16,000,000							
4. Artificial Intelligence for Research and Innovation in Science and											
Engineering (10.0 FTEs)	\$	20,000,000	\$	20,000,000							
5. North Texas Water Institute (10.0 FTEs)	\$		\$	16,000,000							
6. CCAP - Fine Arts Building Renovation (0.0 FTEs)	\$		\$	20,210,000							
7. CCAP - UTA West - Building A (0.0 FTEs)	\$	<u>`</u>	\$	22,230,000							
The University of Texas at Austin	_	22,200,000	_	22,200,000							
1. Institutional Enhancement Restoration (266.2 FTEs)	\$	38,024,456	\$	38,024,456							
2. Texas Momentum Beyond the Year of AI (27.0 FTEs)	\$		\$	160,000,000							
3. CCAP - Materials Sciences Laboratory Space (0.0 FTEs)	\$		\$	24,410,000							
4. CCAP - TIE Microelectronics & Engineering Research Center				, ,							
Cleanroom Expansion (0.0 FTEs)	\$	26,160,000	\$	26,160,000							
Revision: Rider 11, TexNet Seismic Monitoring. UT Austin											
requests unexpended balance authority within the biennium.											
The University of Texas at Dallas											
1. Fentanyl Detection Initiative (14.0 FTEs)	\$	12,000,000	\$	12,000,000							
2. Callier Mobile Audiology Clinic (3.0 FTEs)	\$	1,900,000	\$	1,900,000							
3. Center for Advanced Pain Studies (14.0 FTEs)	\$	12,000,000	\$	12,000,000							
4. Re-Engage UTD (2.0 FTEs)	\$	4,000,000	\$	4,000,000							
5. PTSD Innovations (8.0 FTEs)	\$	6,000,000	\$	6,000,000							
6. CCAP - Science, Technology, and Utility Facilities (0.0 FTEs)	\$	26,160,000	\$	26,160,000							
The University of Texas at El Paso											
1. Institutional Enhancement Restoration (98.1 FTEs)	\$		\$	4,288,940							
2. CCAP - Student Success Building (0.0 FTEs)	\$	17,440,000		17,440,000							
3. Mining Engineering Program (0.0 FTEs)	\$	20,000,000	\$	20,000,000							
The University of Texas Rio Grande Valley	l		<u> </u>								
1. Institutional Enhancement Restoration (79.5 FTEs)	\$	16,154,462	\$	16,154,462							

		0	utst	anding Items for	Consideration					
Article III - Higher Education		Items Not Incl	ude	ed in SB 1	Pende	d Items	Ado	pted	Article XI	
General Academic Institutions		2026-27 Bie	enni	al Total	2026-27 Bi	ennial Total	2026-27 Bi	ennial Total	2026-27 Biennial Total	
Items Not Included in Bill as Introduced		GR & GR-			GR & GR-		GR & GR-		GR & GR-	
		Dedicated		All Funds	Dedicated	All Funds	Dedicated	All Funds	Dedicated	All Funds
2. School of Optometry (22.0 FTEs)	\$	10,000,000	\$	10,000,000						
3. Institutional Enhancement (50.9 FTEs)	\$	6,900,000	\$	6,900,000						
4. Border Economic and Enterprise Development (2.0 FTEs)	\$	340,000	\$	340,000						
5. Starr County Upper Level Center (3.5 FTEs)	\$	290,000	\$	290,000						
6. CCAP - Health Professions Workforce Building (0.0 FTEs)	\$	26,160,000	\$	26,160,000						
The University of Texas Permian Basin										
1. Institutional Enhancement Restoration (0.0 FTEs)	\$	8,058,602	\$	8,058,602						
2. CCAP - Permian Basin Health Initiative Building (0.0 FTEs)	\$	26,160,000	\$	26,160,000						
3. Workforce Education Center (4.0 FTEs)	\$	2,675,000	\$	2,675,000						
The University of Texas at San Antonio										
1. Institutional Enhancement Restoration (18.0 FTEs)	\$	3,577,676	\$	3,577,676						
2. College of Artificial Intelligence, Computing, Cyber and Data										
Sciences (19.0 FTEs)	\$	32,000,000	\$	32,000,000						
3. San Antonio Life Sciences Institute (16.0 FTEs)	\$		\$	14,000,000						
4. CCAP - Interdisciplinary Research Complex (0.0 FTEs)	\$	26,160,000	\$	26,160,000						
The University of Texas at Tyler										
1. Institutional Enhancement Restoration (54.1 FTEs)	\$	6,505,684	\$	6,505,684						
2. East Texas Teacher Training Initiative (13.0 FTEs)	\$	4,800,000	\$	4,800,000						
3. CCAP - Core Academic Facilities and Deferred Maintenance										
(0.0 FTEs)	\$	23,980,000	\$	23,980,000						
Stephen F. Austin State University										
1. Institutional Enhancement Restoration (43.0 FTEs)	\$	6,057,588	\$	6,057,588						
2. CCAP - Campus Capital Renewal and Modernization (0.0 FTEs)	\$	26,160,000	\$	26,160,000						
3. Engineering Technology (11.0 FTEs)	\$	8,000,000	\$	8,000,000						
4. Entrepreneurship Expansion and Workforce Innovation (40.0	\$	10,500,000	\$	10,500,000						
5. Nursing Workforce Initiative (19.0 FTEs)	\$	8,500,000	\$	8,500,000						
Texas A&M University System Administration		· ·								
1. Energy Proving Ground (12.0 FTEs)	\$	200,000,000	\$	200,000,000						
2. Easterwood Airport Runway (0.0 FTEs)	\$	46,796,140	\$	46,796,140						
3. Ballistic, Aero-Optics, & Materials Range Phase II Infrastructure		-		-						
(0.0 FTEs)	\$	31,300,000	\$	31,300,000						
<u> </u>	Ψ	31,000,000	Ψ	31,000,000					1	

	0	utsta	ınding Items for	Consideration			group Decisions	Decisions	
Article III - Higher Education	Items Not Incl	ude	d in SB 1	Pende	d Items	Ado	pted	Article XI	
General Academic Institutions	2026-27 Bie	ennic	al Total	2026-27 Bi	ennial Total	2026-27 Bi	ennial Total	2026-27 Biennial Total	
Items Not Included in Bill as Introduced	GR & GR-			GR & GR-		GR & GR-		GR & GR-	
	Dedicated		All Funds	Dedicated	All Funds	Dedicated	All Funds	Dedicated	All Funds
4. CCAP - Workforce Development Center - Fort Worth Debt Service (0.0 FTEs)	\$ 13,949,530	\$	13,949,530						
Quantum and Artificial Intelligence Chip Fabrication. TAMU									
System requests UB authority for the quantum and AI chip fabrication funding authorized in SB 30 to complete and operate the program. Item is under consideration for supplemental bill.									
HE Special Provisions, Section 4, Transfer Provisions. TAMU System requests to adjust language to allow for increased collaborations between TAMU System and the A&M System Agencies by allowing expanded transfer of funding authority.									
Texas A&M University									
1. Restore Institutional Enhancement (196.7 FTEs)	\$ 52,250,000	\$	52,250,000						
2. Meeting the State's Demand for a Texas A&M University STEM Degree (130.0 FTEs)	\$ 45,000,000	\$	45,000,000						
3. CCAP - Debt Service on Capital Needs Request for TAMU	· ·		• •						
Educational & Academic Classroom Hall (TEACH) (0.0 FTEs)	\$ 22,563,364	\$	22,563,364						
Texas A&M University at Galveston	· · ·								
1. Maritime Academy Workforce Development (40.0 FTEs)	\$ 16,000,000	\$	16,000,000						
2. Restore Institutional Enhancement (0.0 FTEs)	\$ 2,991,112	\$	2,991,112						
3. CCAP - Debt Service for Immersive and Simulation Learning									
Environment Building (0.0 FTEs)	\$ 13,077,684	\$	13,077,684						
Maritime Infrastructure Project Unexpended Balances. TAMU		<b>T</b>							
Galveston requests UB authority for the dock infrastructure									
project authorized in the 87th and 88th Legislative									
Supplemental bills to complete construction of the project. <b>Item</b>									
is under consideration for supplemental bill.									
Prairie View A&M University				·					
1. Restore Institutional Enhancement (105.0 FTEs)	\$	\$	14,037,884						
2. Strengthening the Research Enterprise (40.0 FTEs)	\$ 10,000,000	\$	10,000,000						

	0	utst	anding Items for	Consideration		Tentative Workgroup Decisions				
Article III - Higher Education	Items Not Incl	ude	ed in SB 1	Pende	d Items	Ado	pted	Article XI		
General Academic Institutions	2026-27 Bie	enni	ial Total	2026-27 Bio	ennial Total	2026-27 Bi	ennial Total	2026-27 Biennial Total		
Items Not Included in Bill as Introduced	GR & GR-			GR & GR-		GR & GR-		GR & GR-	_	
	Dedicated		All Funds	Dedicated	All Funds	Dedicated	All Funds	Dedicated	All Funds	
3. Public and Allied Health (24.0 FTEs)	\$ 5,000,000	\$	5,000,000							
4. Juvenile Crime Prevention Center Expansion (2.5 FTEs)	\$ 1,000,000	\$	1,000,000							
5. CCAP - School of Public and Allied Health Complex Debt Service (0.0 FTEs)	\$ 22,667,986	\$	22,667,986							
Juvenile Crime Prevention Center. PVAMU requests additional										
GR-D authority to support the Texas Center for the Study and Prevention of Juvenile Crime and Delinquency.										
Tarleton State University										
1. College of Osteopathic Medicine (71.0 FTEs)	\$ 25,000,000	\$	25,000,000							
2. Restore Institutional Enhancement (0.0 FTEs)	\$ 3,628,408	\$	3,628,408							
3. CCAP - Agriculture and Natural Resources Building Debt Service (0.0 FTEs)	\$ 17,436,912	\$	17,436,912							
4. CCAP - STEM Debt Service (0.0 FTEs)	\$ 17,436,912		17,436,912							
Texas A&M University - Central Texas										
1. Military Talent Pipeline (12.0 FTEs)	\$ 4,500,000	\$	4,500,000							
2. Restore Institutional Enhancement (6.0 FTEs)	\$ 1,406,096	\$	1,406,096							
3. CCAP - Student Success Building Debt Service (0.0 FTEs)	\$ 11,333,994	\$	11,333,994							
Texas A&M University - Corpus Christi										
1. Restore Institutional Enhancement (113.8 FTEs)	\$ 10,162,654	\$	10,162,654							
2. Addressing Critical Statewide Challenges in Nursing and										
Mental (0.0 FTEs)	\$ 8,000,000	\$	8,000,000							
3. Texas Resilience and Innovation for Ports (16.0 FTEs)	\$ 5,000,000	\$	5,000,000							
4. CCAP - Student Success & Classroom Space (0.0 FTEs)	\$ 11,333,994	\$	11,333,994							
Texas A&M University - Kingsville										
1. Restore Institutional Enhancement (79.5 FTEs)	\$ 20,022,148	\$	20,022,148							
2. Rural Nursing & Health Professions Programs (17.0 FTEs)	\$ 10,000,000	\$	10,000,000							
3. CCAP - Debt Service for Science, Technology, & Engineering										
Building (0.0 FTEs)	\$ 15,693,222	\$	15,693,222							
Texas A&M University - San Antonio										
1. Restore Institutional Enhancement (28.5 FTEs)	\$ 6,019,276	\$	6,019,276							

		0	utste	anding Items for	Consideration		Tentative Workgroup Decisions				
Article III - Higher Education		Items Not Incl	ude	d in SB 1	Pende	d Items	Ado	pted	Article XI		
General Academic Institutions		2026-27 Bie	<u>enni</u>	al Total	2026-27 Bio	<u>ennial Total</u>	2026-27 Bi	ennial Total	2026-27 Biennial Total		
Items Not Included in Bill as Introduced		GR & GR-			GR & GR-		GR & GR-		GR & GR-		
		Dedicated		All Funds	Dedicated	All Funds	Dedicated	All Funds	Dedicated	All Funds	
2. Future-Proofing the Talent Pipeline for a Greater South Texas											
(27.0 FTEs)	\$	10,000,000	\$	10,000,000							
3. CCAP - Engineering Building Debt Service (0.0 FTEs)	\$	11,333,994	\$	11,333,994							
Texas A&M International University											
1. Restore Institutional Enhancement (59.0 FTEs)	\$	8,055,608	\$	8,055,608							
2. Civil Engineering and Computer Science: Addressing Texas'											
Transportation Infrastructure (11.0 FTEs)	\$	6,000,000	\$	6,000,000							
3. CCAP - Nursing Research Simulation and Education (NURSE		· · ·		, ,							
Center) (0.0 FTEs)	\$	16,347,106	\$	16,347,106							
West Texas A&M University	Ψ	10,047,100	Ψ	10,047,100							
1. Behavioral Health Workforce Initiative (39.0 FTEs)	\$	8,000,000	\$	8,000,000							
2. Restore Institutional Enhancement (30.0 FTEs)	\$	4,406,636	\$	4,406,636							
3. CCAP - Debt Service for Multi-disciplinary Research Building		• •									
(0.0 FTEs)	\$	12,554,578	\$	12,554,578							
4. West Texas Water Resilience Center (18.0 FTEs)	\$	4,000,000	\$	4,000,000							
East Texas A&M University	Ť	.,,		.,,							
1. Competency-Based Education Expansion to Build a Strong											
Texas Workforce (20.0 FTEs)	\$	5,000,000	\$	5,000,000							
2. Restore Institutional Enhancement (27.0 FTEs)	\$	• •	\$	3,242,326							
3. CCAP - Agricultural Multipurpose Education & Training Center -	Ψ	3,242,320	Ψ	3,242,320							
Phase II & Ted and Donna Lyon Center for Gamebird Research											
Phase II (0.0 FTEs)											
	\$	13,775,162	\$	13 <i>,775</i> ,162							
Texas A&M University - Texarkana											
1. Restore Institutional Enhancement (50.7 FTEs)	\$	8,892,192		8,892,192							
2. East Texas Rural Healthcare Initiative (27.0 FTEs)	\$	5,996,368	\$	5,996,368							
3. CCAP - Nursing and Health Professions Building Debt Service											
(0.0 FTEs)	\$	13,949,530	\$	13,949,530							
University of Houston System Administration					_						
1. Katy Academic Expansion (20.0 FTEs)	\$	8,000,000		8,000,000							
2. CCAP - Katy Academic Expansion #2 (0.0 FTEs)	\$	28,770,904	\$	28,770,904							

	0	utst	anding Items for	Consideration			Tentative Work	kgroup Decisions	
Article III - Higher Education	Items Not Incl	ude	ed in SB 1	Pende	d Items	Ado	pted	Article XI	
General Academic Institutions	2026-27 Bie	nni	al Total	2026-27 Bi	ennial Total	2026-27 Bi	ennial Total	2026-27 Biennial Total	
Items Not Included in Bill as Introduced	GR & GR-			GR & GR-		GR & GR-		GR & GR-	
	Dedicated		All Funds	Dedicated	All Funds	Dedicated	All Funds	Dedicated	All Funds
Rider Revision: Teacher Preparation Program. UH System									
requests additional language to be added to the rider to									
reflect the program expansion to include additional									
participating school districts in the area.									
University of Houston									
1. Restoration of Institutional Enhancement (0.0 FTEs)	\$ 49,995,288	\$	49,995,288						
2. Doctor of Optometry (O.D.) HRI Funding Request (187.8 FTEs)	\$ 75,147,494	\$	75,147,494						
3. Perioperative Nursing Center of Excellence, Training, and									
Education (0.0 FTEs)	\$ 15,000,000	\$	15,000,000						
4. CCAP - Doctor of Optometry Building (0.0 FTEs)	\$ 	\$	30,514,596						
5. CCAP - Sugar Land Nursing Building and Utility Plant (0.0 FTEs)	\$ 20,924,294	\$	20,924,294						
6. Small Business Development Center (CBDC) (21.0 FTEs)	\$ 2,312,126	\$	2,312,126						
University of Houston - Clear Lake									
1. Restoration of Institutional Enhancement (0.0 FTEs)	\$ , ,	\$	9,580,926						
2. CCAP - STEM and Classroom Building Phase II (0.0 FTEs)	\$ 23,741,716	\$	23,741,716						
3. Center for Autism and Developmental Disabilities (9.0 FTEs)	\$ 1,000,000	\$	1,000,000						
University of Houston - Downtown									
1. Restoration of Institutional Enhancement (19.0 FTEs)	\$ 3,050,528	\$	3,050,528						
2. Center for Crime, Urban Research, and Education (4.0 FTEs)	\$ 2,519,000	\$	2,519,000						
3. CCAP - Police and Emergency Operations Center (0.0 FTEs)	\$ 1 <i>7,</i> 785,650	\$	17,785,650						
University of Houston - Victoria									
1. Restoration of Institutional Enhancement (0.0 FTEs)	\$ 5,034,072	\$	5,034,072						
2. Sustainability Funding (6.0 FTEs)	\$ 22,741,649	\$	22,741,649						
3. Small Business Development Center (CBDC) (0.0 FTEs)	\$ 609,248	\$	609,248						
4. CCAP - Classroom & Office Updates, Aviation Academic									
Building, and Land Acquisitions (0.0 FTEs)	\$ 61,700,000	\$	61,700,000						

	Outstanding Items for Consideration						Tentative Workgroup Decisions					
Article III - Higher Education	Items Not Included in SB 1			Pended	litems	Ado	pted	Article XI				
General Academic Institutions	2026-27 Biennial Total			2026-27 Bio	ennial Total	2026-27 Bi	ennial Total	2026-27 Biennial Total				
Items Not Included in Bill as Introduced		GR & GR-			GR & GR-		GR & GR-		GR & GR-			
		Dedicated		All Funds	Dedicated	All Funds	Dedicated	All Funds	Dedicated	All Funds		
University of North Texas System Administration												
1. Better Together (2.0 FTEs)	\$	5,000,000	\$	5,000,000								
University of North Texas												
1. Texas Talent Pipeline (100.0 FTEs)	\$	50,000,000	\$	50,000,000								
2. Center for Integrated Intelligent Mobility Systems (14.0 FTEs)	\$	10,000,000	\$	10,000,000								
3. Institutional Enhancement (0.0 FTEs)	\$	3,756,654	\$	3,756,654								
4. CCAP - Renovation Modernization (0.0 FTEs)	\$	42,720,600	\$	42,720,600								
5. CCAP - Project-Based Learning and Technology Building (0.0												
FTEs)	\$	15,693,400	\$	15,693,400								
University of North Texas at Dallas												
1. Classroom to Career (29.0 FTEs)	\$	10,000,000	\$	10,000,000								
2. Future Focused Credentials (7.0 FTEs)	\$	2,500,000	\$	2,500,000								
3. Institutional Enhancement (0.0 FTEs)	\$	666,512	\$	666,512								
4. CCAP - Business Building (0.0 FTEs)	\$	21,796,200	\$	21,796,200								
Texas Southern University												
1. CCAP - Critical Electrical Systems: Health and Safety (0.0 FTEs)	\$	1,008,298	\$	1,008,298								
2. CCAP - Campus-Wide MEP Systems Upgrade Health & Safety												
(0.0 FTEs)	\$	3,076,933	\$	3,076,933								
3. Tiger Fleet Modernization (0.0 FTEs)	\$	666,512		666,512								
4. CCAP - Thurgood Marshall School of Law Edifice Reformation		•		•								
(0.0 FTEs)	\$	7,806,713	\$	7,806,713								
5. Tiger Success Unlimited ("TSU") Texas Educator Excellence (50.0	,	. /	т.	. /								
FTEs)	<b>*</b>	/ / / / 000	÷	( ( ) ( ) ( ) ( )								
•	\$	6,644,000	Þ	6,644,000								
6. Al-Driven Excellence: Transforming Student Success from												
Recruitment to Graduation (13.0 FTEs)	\$	6,567,780	\$	6,567,780								
7. TSU Center for Nursing Education, Research, and Maternal-												
Infant Health (ONLINE) (21.0 FTEs)	\$	5,717,844	\$	5,717,844								
8. PharmD Satellite Campuses (6.0 FTEs)	\$	9,074,100		9,074,100								
9. CCAP - Active Learning Environments (0.0 FTEs)	\$	1,235,978	\$	1,235,978								

	Outstanding Items for Consideration						Tentative Workgroup Decisions					
Article III - Higher Education	Items Not Included in SB 1			Pende	d Items	Ado	pted	Article XI				
General Academic Institutions		2026-27 Bie	nnie	al Total	2026-27 Bio	ennial Total	2026-27 Bi	ennial Total	2026-27 Biennial Total			
Items Not Included in Bill as Introduced		GR & GR-			GR & GR-		GR & GR-		GR & GR-			
		Dedicated		All Funds	Dedicated	All Funds	Dedicated	All Funds	Dedicated	All Funds		
10. Aerospace Engineering (Drone/Rocket) (19.0 FTEs)	\$	3,161,100	\$	3,161,100								
11. CCAP - Aerospace Engineering Institute Complex (0.0 FTEs)	\$	4,683,704	\$	4,683,704								
12. CCAP - Aerospace Engineering Complex Furniture, Furnishings,												
and Equipment (FFE) (0.0 FTEs)	\$	46,882	\$	46,882								
13. CCAP - Research Drone Netting Facility (0.0 FTEs)	\$	130,103		130,103								
14. Tiger Online Learning Expansion (19.0 FTEs)	\$	4,350,000	\$	4,350,000								
Texas Tech University System Administration												
1. General Revenue Growth and Inflation Adjustment for System												
Office Operations (33.9 FTEs)	\$	5,136,800	\$	5,136,800								
2. CCAP - One Health Innovation Building (0.0 FTEs)	\$	21,796,140	\$	21,796,140								
Texas Tech University												
1. Restoration of Institutional Enhancement (91.6 FTEs)	\$	50,004,890	\$	50,004,890								
2. Institute for One Health Innovation (20.0 FTEs)	\$	20,000,000	\$	20,000,000								
3. Strategic Enrollment (30.0 FTEs)	\$	5,000,000	\$	5,000,000								
4. West Texas Ag and Urban Water Sustainability Initiative (30.0												
FTEs)	\$	6,000,000	\$	6,000,000								
5. Small Business Development Center (CBDC) (8.0 FTEs)	\$	1,026,090	\$	1,026,090								
6. CCAP - Six Different Colleges, Schools, and Departments (0.0												
FTEs)	\$	12,205,838	\$	12,205,838								
Revision: Rider 3, Veterinary Medicine. Texas Tech University												
requests to update the rider to reflect allowable uses of funds												
appropriated in Strategy C.1.2., Veterinary Medicine, to												
reflect the progress in successfully initiating programmatic												
delivery and focusing on completing final stages necessary for												
accreditation.												
Angelo State University												
1. Restoration of Institutional Enhancement (59.6 FTEs)	\$	11,343,946	\$	11,343,946								
2. Center of Excellence for Artificial Intelligence (18.0 FTEs)	\$	14,140,000	\$	14,140,000								
3. Student Achievement and Support 2.0 (17.0 FTEs)	\$	<u> </u>	\$	6,770,000								
4. CCAP - Innovation HUB (0.0 FTEs)	\$	8,788,204	\$	8,788,204								
Midwestern State University												
1. Restoration of Institutional Enhancement (30.0 FTEs)	\$	3,452,906	\$	3,452,906								

	Outstanding Items for Consideration						Tentative Workgroup Decisions					
Article III - Higher Education	Items Not Included in SB 1			Pende	d Items	Ado	pted	Article XI				
General Academic Institutions		2026-27 Biennial Total		al Total	2026-27 Bio	ennial Total	2026-27 Bi	ennial Total	2026-27 Biennial Total			
Items Not Included in Bill as Introduced		GR & GR-			GR & GR-		GR & GR-		GR & GR-			
		Dedicated		All Funds	Dedicated	All Funds	Dedicated	All Funds	Dedicated	All Funds		
2. Student Success and Military Education Support Center (25.0	\$	5,679,678	\$	5,679,678								
3. CCAP - Infrastructure Upgrades, Code Compliance Measures,												
and Repairs Across Multiple Campus Buildings (0.0 FTEs)	\$	11,769,916	\$	11,769,916								
4. Small Business Development Center (CBDC) (0.0 FTEs)	\$	112,028		112,028								
Texas Woman's University System	+	/	_	/								
1. No Requests.												
Texas Woman's University												
1. Restoration of Institutional Enhancement (60.0 FTEs)	\$	9,415,410	\$	9,415,410								
2. FAA Center for Excellence (7.5 FTEs)	\$		\$	2,000,000								
3. Institutional Transformation Additional Funding (19.0 FTEs)	\$	3,000,000	\$	3,000,000								
4. Frontiers "Bridge" Program for Foster Youth Entering Higher												
Education Additional Funding (17.0 FTEs)	\$	3,200,000	\$	3,200,000								
5. Center for Research on Women's Health Additional Funding												
(5.0 FTEs)	\$	919,764		919,764								
6. Center for Rural Health (0.0 FTEs)	\$	• •	\$	4,850,000								
7. CCAP - Business Building (0.0 FTEs)	\$	11,979,625	\$	11,979,625								
Texas State University System Administration	1											
1. Texas State University System Tuition Promise Plan (0.0 FTEs)	\$	30,000,000	\$	30,000,000								
Lamar University												
1. Restoration of Institutional Enhancement (130.0 FTEs)	\$		\$	25,820,568								
2. Nurses & Allied Health Programs (31.0 FTEs)	\$		\$	15,000,000								
3. Entrepreneurship, Innovation, & Economic Development (25.0	\$		\$	10,000,000								
4. Nursing & Allied Health Renovation (0.0 FTEs)	\$	-,,	\$	20,000,000								
5. Mary & John Gray Library Renovation (0.0 FTEs)	\$	22,600,000	\$	22,600,000								
6. CCAP - Campus Modernization & Renovation (0.0 FTEs)	\$	12,210,000	\$	12,210,000								
Sam Houston State University		10,000,000	4	10,000,000								
1. SHSU - Polytechnic College Workforce Development (46.0	\$	, ,	\$	10,000,000								
2. SHSU School of Nursing Expansion (42.5 FTEs)	\$	<u> </u>	\$	24,000,000					-			
3. Institutional Enhancement Restoration (25.0 FTEs)	Þ	3,329,220	\$	3,329,220					-			
4. Center for Intelligence and Crime Analysis (CICA) and Cyber	,	F 000 000		5 000 000								
Forensics and Intelligence Center (CFIC) (17.0 FTEs)	\$	5,000,000	\$	5,000,000								
5. CCAP - Science and Engineering Technology Complex (0.0	\$	16,000,000	\$	16,000,000								

	Outstanding Items for Consideration						Tentative Workgroup Decisions					
Article III - Higher Education	Items Not Included in SB 1 2026-27 Biennial Total			d in SB 1	Pende	d Items	Ado	pted	Article XI			
General Academic Institutions				2026-27 Bi	<u>ennial Total</u>	<u>2026-27 Bi</u>	<u>ennial Total</u>	2026-27 Biennial Total				
Items Not Included in Bill as Introduced		GR & GR-			GR & GR-		GR & GR-		GR & GR-			
		Dedicated		All Funds	Dedicated	All Funds	Dedicated	All Funds	Dedicated	All Funds		
Texas State University												
1. Texas State University Equity Funding (282.0 FTEs)	\$	50,000,000	\$	50,000,000								
2. Round Rock Higher Education (21.0 FTEs)	\$	5,000,000	\$	5,000,000								
3. Institutional Enhancement Restoration (20.4 FTEs)	\$	2,635,034	\$	2,635,034								
4. Student Success Center (13.0 FTEs)	\$	4,000,000	\$	4,000,000								
5. STEM Pedestrian Overpass (0.0 FTEs)	\$	3,000,000	\$	3,000,000								
6. Texas School Safety Center (6.0 FTEs) Senate Bill 1 includes \$1.4 million for this item.	\$	1,439,400	\$	1,439,400								
7. ALERRT Center (0.4 FTEs) Senate Bill 1 includes \$1.4 million												
for this item and remaining funding is assumed in the supplemental.	\$	26,360,000	\$	26,360,000								
8. CCAP - New Chemistry Building on San Marcos Campus and new Multi-purpose Building on the Round Rock Campus (0.0 FTEs)	\$	29,650,000	\$	29,650,000								
Sul Ross State University	Ψ	27,030,000	Ψ	27,030,000								
1. Institutional Enhancement Restoration (95.0 FTEs)	\$	6,965,782	\$	6,965,782								
2. Borderlands Research Institute (20.0 FTEs) <b>Senate Bill 1</b>	Ψ	0,703,702	Ψ	0,703,702								
includes \$8.0 million for this item.	\$	8,000,000	\$	8,000,000								
3. Academic Program Development (59.0 FTEs)	\$		\$	10,000,000								
4. West Texas Water Research Center (6.0 FTEs)	\$		\$	2,000,000								
5. CCAP - Agriculture, Life, and Physical Sciences Expansion (0.0 FTEs)	\$		\$	12,210,000								
Sul Ross State University Rio Grande College												
1. Institutional Enhancement Restoration (24.0 FTEs)	\$	3,210,766	\$	3,210,766								
2. Academic Program Development Support (59.0 FTEs)	\$	10,000,000	\$	10,000,000								
3. CCAP - Academic Building (0.0 FTEs)	\$	12,210,000	\$	12,210,000								
Lamar Institute of Technology												
1. Technical Program Support (6.0 FTEs)	\$		\$	1,500,000								
2. Public Service and Safety Center (0.0 FTEs)	\$		\$	10,000,000								
3. CCAP - Student Success and Academic Center (0.0 FTEs)	\$	8,597,172	\$	8,597,172								
Lamar State College - Orange												

	Outstanding Items for Consideration						Tentative Workgroup Decisions					
Article III - Higher Education	Items Not Included in SB 1			Pende	ed Items	Add	ppted	Article XI				
General Academic Institutions		2026-27 Bio	enn	<u>ial Total</u>	2026-27 B	<u>iennial Total</u>	2026-27 B	iennial Total	2026-27 Biennial Total			
Items Not Included in Bill as Introduced		GR & GR-			GR & GR-		GR & GR-		GR & GR-	_		
		Dedicated		All Funds	Dedicated	All Funds	Dedicated	All Funds	Dedicated	All Funds		
1. Industrial Training Academy Building (0.0 FTEs)	\$	10,000,000	\$	10,000,000								
2. Technical Program Support (3.0 FTEs)	\$	1,500,000	\$	1,500,000								
3. CCAP - Technical Arts Training Center (0.0 FTEs)	\$	8,597,172	\$	8,597,172								
Lamar State College - Port Arthur												
1. Technical Program Expansion (3.0 FTEs)	\$	1,500,000	\$	1,500,000								
2. Technical Program Building (0.0 FTEs)	\$	13,000,000	\$	13,000,000								
3. Madison Monroe Educational Building (0.0 FTEs)	\$		\$	13,000,000								
4. CCAP - Academic Building (0.0 FTEs)	\$	8,597,172	\$	8,597,172								
Texas State Technical College System Administration												
1. Startup-Funding Comal/Guadalupe County (32.0 FTEs)	\$		\$	19,387,928								
2. Startup-Funding Denton County (3.0 FTEs)	\$	·	\$	900,000								
3. CCAP - New Campus Comal/Guadalupe County (0.0 FTEs)	\$		\$	26,266,650								
4. CCAP - New Campus Denton County (0.0 FTEs)	\$	26,266,650	\$	26,266,650								
5. Statewide CDL Program Expansion (1.0 FTE)	\$	7,693,260	\$	7,693,260								
Texas State Technical College - Harlingen												
1. CDL Program Expansion (7.0 FTEs)	\$	11,545,390	\$	11,545,390								
Texas State Technical College - West Texas												
1. CDL Program Expansion (6.0 FTEs)	\$	12,083,390	\$	12,083,390								
Texas State Technical College - Marshall												
1. CDL Program Expansion (5.0 FTEs)	\$	11,772,090	\$	11,772,090								
Texas State Technical College - Waco												
1. CDL Program Expansion (8.0 FTEs)	\$	12,847,574	\$	12,847,574								
Texas State Technical College - North Texas												
1. CCAP - North Texas Expansion - Buildings (0.0 FTEs)	\$	26,266,650	\$	26,266,650								
2. CDL Program Expansion (4.0 FTEs)	\$	10,131,422	\$	10,131,422								
Texas State Technical College - Fort Bend												
1. CDL Program Expansion (5.0 FTEs)	\$	10,561,927	\$	10,561,927								
Texas State Technical College - East Williamson County												
1. Institutional Enhancement Restoration (4.0 FTEs)	\$	750,000	\$	<i>75</i> 0,000								
Workgroup Revisions and Additions:												
1 None.												
										_		
Total, Outstanding Items / Tentative Decisions	\$	3,039,442,664	\$	3,039,442,664	\$ -	\$ -	\$ -	\$ -	-	\$ -		

## LBB Analyst: Colin Brock

	0	utstanding Items for	Consideration		Tentative Workgroup Decisions					
Article III - Higher Education	Items Not Inc	luded in SB 1	Pende	d Items	Ado	pted	Arti	cle XI		
General Academic Institutions	2026-27 Bio	ennial Total	<u>2026-27 Bi</u>	ennial Total	2026-27 Bi	<u>ennial Total</u>	2026-27 B	ennial Total		
Items Not Included in Bill as Introduced	GR & GR-		GR & GR-		GR & GR-		GR & GR-			
	Dedicated	All Funds	Dedicated	All Funds	Dedicated	All Funds	Dedicated	All Funds		
	FY 2026	FY 2027	FY 2026	FY 2027	FY 2026	FY 2027	FY 2026	FY 2027		
Total, Full-time Equivalents / Tentative Decisions	4,154.1	4,222.7	-	-	-	-	-	-		

	C	Outstanding Items for	r Consideration			Tentative Work	group Decisions	
Article III - Higher Education	Items Not Inc	cluded in SB 1	Pende	d Items	Ado	pted	Article XI	
Health-Related Institutions	2026-27 Bi	ennial Total	2026-27 Bi	ennial Total	2026-27 Bi	ennial Total	2026-27 Biennial Total	
Items Not Included in Bill as Introduced	GR & GR-		GR & GR-		GR & GR-		GR & GR-	
	Dedicated	All Funds	Dedicated	All Funds	Dedicated	All Funds	Dedicated	All Funds
Formula Funding:								
Instruction and Operations Support (I&O) Formula:	\$ -	\$ -						
Senate Bill 1 includes \$1,556.5 million in All Funds for the 2026-27 biennium (General Revenue: \$1,451.0 million; General Revenue-Dedicated: \$105.4 million), and provides for a rate of \$9,689 per weighted full-time student equivalent (FTSE). I&O formula maintains rate								
from 2024-25 biennium and represents an increase of \$107.5 million in General Revenue.								
a. Public HRI 1&O Formula funding includes \$1,360.1 million in General Revenue Funds, which is an increase of \$93.3 million.	\$ -	\$ -						
b. Undergraduate Medical Education funding for Baylor College of Medicine includes \$91.0 million, which is an increase of \$14.3 million for the 2026-27 biennium, appropriated through the Texas Higher Education Coordinating Board's bill pattern.	\$ -	- \$						
2. Infrastructure Support Formula:  Senate Bill 1 includes \$328.3 million in All Funds for the 2026-27 biennium (General Revenue: \$303.8 million; General Revenue-Dedicated: \$24.5 million), and provides for a rate of \$6.14 per predicted square foot. Infrastructure formula maintains rate from 2024-25 biennium and represents an increase of \$9.6 million in General	\$	- \$						
Revenue. 3. Graduate Medical Education (GME) Formula.	\$ -	. \$ -						
Senate Bill 1 includes \$122.3 million in General Revenue for the 2026-27 biennium, and provides a rate of \$5,970 per medical resident in an accredited residency program. GME Formula maintains the rate from the 2024-25 biennium and represents an increase of \$6.1 million across public HRIs and BCOM.								

	(	Outstanding Items for	Consideration					
Article III - Higher Education	Items Not In	cluded in SB 1	Pende	d Items	Ado	pted	Article XI	
Health-Related Institutions	2026-27 B	<u>ennial Total</u>	2026-27 Bi	iennial Total	2026-27 Bi	ennial Total	2026-27 Bi	ennial Total
Items Not Included in Bill as Introduced	GR & GR-		GR & GR-		GR & GR-		GR & GR-	
	Dedicated	All Funds	Dedicated	All Funds	Dedicated	All Funds	Dedicated	All Funds
		T .				1		1
a. Public HRI GME Formula funding includes \$98.3 million in General	\$	- \$						
Revenue for the 2026-27 biennium, and provides a rate of \$5,970								
per medical resident in an accredited residency program.								
b. An additional \$24.0 million is provided through the GME Formula to	\$	- \$						
Baylor College Medicine within the Higher Education Coordinating								
Board's bill pattern.								
4. Research Enhancement Formula.	\$	- \$						
Senate Bill 1 includes \$111.4 million in General Revenue for the 2026-								
27 biennium, and provides for base funding \$1.4 million per year plus								
1.17 percent of the institution's research expenditures. Research								
Enhancement Formula maintains rates from the 2024-25 biennium and								
represents and increase of \$6.3 million.								
5. Clinical Operations Mission Specific Formulas - Cancer Center	\$	\$ -						
Operations Formula (UT MD Anderson Cancer Center), Chest Disease	Ť	,						
Center Operations Formula (UTHSC Tyler), Health Systems Operations								
Formula (UTMB), and Border Health Operations Formula (TTUHSC El								
Paso):								
Senate Bill 1 includes \$756.4 million in All Funds for the four Clinical								
Operations Mission Specific Formulas, which is an increase of \$25.1								
million for the 2026-27 biennium.								
a. Sam Houston State University College of Osteopathic Medicine	\$ 35,000,000	\$ 35,000,000						
requests the creation of a Clinical Operations Mission Specific								
Formula that would provide \$150 per patient visit to the institution's								
Physician's Clinic and visits conducted by residents placed through								
the institution's residency consortium.								

	0	utstanding Items for	Consideration					
Article III - Higher Education	Items Not Inc	luded in SB 1	Pende	d Items	Ado	pted	Artic	le XI
Health-Related Institutions	2026-27 Bie	ennial Total	2026-27 Bi	iennial Total	2026-27 Bi	<u>ennial Total</u>	2026-27 Bi	ennial Total
Items Not Included in Bill as Introduced	GR & GR-		GR & GR-		GR & GR-		GR & GR-	
	Dedicated	All Funds	Dedicated	All Funds	Dedicated	All Funds	Dedicated	All Funds
b. The University of Texas at Austin Dell Medical School requests the creation of a hybrid mission specific formula that combines both clinical operations and performance based research operations. At the requested rates, the formula would provide for \$29.4 million via the clinical operations component and \$7.8 million via the research component.	\$ 37,200,000	\$ 37,200,000						
Performance Based Research Operations Mission Specific Formulas (UTSW, UTHSC Houston, UTHSC San Antonio, TAMUHSC, UNTHSC, and TTUHSC):  Senate Bill 1 includes \$391.1 million, which represents and increase of \$63.1 million in General Revenue for the 2026-27 biennium. Formulas maintain formula methodologies and adjust rates from the previous biennium to align with research expenditure performance.	\$ -	\$ -						
a. TTUHSC request modifications be made to their PBRO formula to allow for the inclusion of federal and private public service expenditures in the formula calculation alongside research expenditures. The request also includes the reallocation of \$15.3 million in non-formula support and an additional appropriation of \$18.0 million in General Revenue to increase the formula's base.	\$ 20,692,645	\$ 20,692,645						
Other Budget Recommendations								
Dental Clinical Education:  Senate Bill 1 contains \$24.0 million in General Revenue for Dental Clinical Education at four HRIs. The bill also includes Special Provisions, Section 27.19, which exhibits the legislature's intent to distribute funding for the operation of dental clinics through a formula in future biennia and provides a formula methodology.	\$ -	\$ -						

Outstanding Items for				Consideration					
li	tems Not Incl	uded i	n SB 1	Pended	d Items	Ado	pted	Artic	le XI
	2026-27 Bie	nnial '	<u>Total</u>	2026-27 Bie	ennial Total	2026-27 Bio	ennial Total	2026-27 Bid	ennial Total
GR	8 & GR-			GR & GR-		GR & GR-		GR & GR-	
De	dicated		All Funds	Dedicated	All Funds	Dedicated	All Funds	Dedicated	All Funds
\$	18,000,000	\$	18,000,000						
\$	26,160,000	\$	26,160,000						
\$	6,000,000	\$	6,000,000						
\$	5,000,000	\$	5,000,000						
\$	26,160,000	\$	26,160,000						
\$	21,000,000	\$	21,000,000						
\$	9,000,000	\$	9,000,000						
\$	20,000,000	\$	20,000,000						
\$	17,440,000	\$	17,440,000						
\$	20,000,000	\$	20,000,000						
	26,160,000	\$	26,160,000						
			18,735,964						
	· · ·								
\$	5,000,000	\$	5,000,000						
	\$ \$ \$ \$ \$ \$ \$ \$ \$ \$ \$ \$ \$ \$ \$ \$ \$ \$ \$	Items Not Incled			Items Not Included in SB 1   2026-27 Biennial Total   GR & GR- Dedicated   All Funds   GR & GR- Dedicated   All Funds   Dedicated	New Not Included in SB 1   2026-27 Biennial Total   GR & GR - Dedicated   All Funds   GR & GR - Dedicated   All Funds   All Funds	Items Not Included in SB 1	Note	Items Not Included in SB 1   2026-27 Biennial Total GR & GR- Dedicated   All Funds   2026-27 Biennial Total GR & GR- Dedicated   All Funds   GR & GR- Dedicated   All Funds   All Funds   GR & GR- Dedicated   All Funds   All Funds   All Funds   GR & GR- Dedicated   All Funds   All Funds   All Funds   GR & GR- Dedicated   All Funds   All Funds   GR & GR & GR- Dedicated   All Funds   GR & GR & GR- Dedicated   All Funds   All Funds   GR & GR

		Outstan	ding Items for	Consideration					
Article III - Higher Education	Items Not In	cluded	in SB 1	Pende	d Items	Ado	pted	Article XI	
Health-Related Institutions	2026-27 B	ennial	<u>Total</u>	2026-27 Bi	<u>ennial Total</u>	2026-27 Bio	ennial Total	2026-27 Biennial Total	
Items Not Included in Bill as Introduced	GR & GR-			GR & GR-		GR & GR-		GR & GR-	
	Dedicated		All Funds	Dedicated	All Funds	Dedicated	All Funds	Dedicated	All Funds
					1				
2. Cancer Immunology Center (17.1 FTEs)	\$ 5,000,000		5,000,000						
3. Capital Construction Assistance Project - Limb Preservation Center	\$ 4,010,000	\$	4,010,000						
University of Texas M.D. Anderson Cancer Center									
1. Cell Therapy Institute (0.0 FTEs)	\$ 30,000,000	\$	30,000,000						
2. Capital Construction Assistance Project - Biosciences Research Facility	\$ 17,440,000	\$	17,440,000						
University of Texas Health Science Center at Tyler									
1. Comprehensive Clinical Rehabilitation Sciences Initiative (0.0 FTEs)	\$ 4,500,000	\$	4,500,000						
Capital Construction Assistance Project - Facility Renovation &									
Z. Modernization	\$ 12,210,000	\$	12,210,000						
Texas A&M University System Health Science Center									
1. Texas A&M Health Rural Engagement Program Expansion (72.0 FTEs)	\$ 25,000,000	\$	25,000,000						
2. Capital Construction Assistance Project - Health Professions Building	\$ 11,333,994		11,333,994						
3. Capital Construction Assistance Project - Interdisciplinary Research	\$ 26,155,368	\$	26,155,368						
Modify Rider Article IX, Sec. 17.26 Research Facilities: TAMUHSC									
requests modifications be made to this rider to provide the institution									
with authority to carry forward unexpended balances into 2026-27,									
which is estimated to be \$0 by the institution.									
New Rider for a Feasibility Study of Insurance Acceptance at Dental									
Clinics: The requested rider would grant the institution the authority to									
conduct a study on the feasibility of accepting insurance at its dental clinics and to report the study's findings to the legislature by November									
2026.									
University of North Texas Health Science Center									
1. Operation Enduring Brain Health (23.0 FTEs)	\$ 20,000,000	\$	20,000,000						
2. Advancing Innovative Technologies (25.0 FTEs)	\$ 12,000,000		12,000,000						
3. Capital Construction Assistance Project - Academic & Research Building	\$ 26,155,400	-	26,155,400						
Texas Tech University Health Sciences Center									
1. Rural Cancer Center Collaborative (42.0 FTEs)	\$ 50,000,000	\$	50,000,000						
Capital Construction Assistance Project - Construction & Renovation	•								
2. Projects	\$ 15,693,222	\$	15,396,222						

		Ot	utstan	nding Items for	Consideration		Tentative Workgroup Decisions			
Article III - Higher Education	Items	Not Incl	uded	in SB 1	Pende	d Items	Ado	pted	Artic	le XI
Health-Related Institutions	<u>2026</u>	5-27 Bie	nnial	<u>Total</u>	2026-27 Bi	<u>ennial Total</u>	2026-27 Bi	<u>ennial Total</u>	2026-27 Bi	<u>ennial Total</u>
Items Not Included in Bill as Introduced	GR & G	R-			GR & GR-		GR & GR-		GR & GR-	
	Dedicate	ed		All Funds	Dedicated	All Funds	Dedicated	All Funds	Dedicated	All Funds
Modify Rider Spec. Provisions, Section 27.17, Mission Specific						<u> </u>				
Support - Performance Based Research Operations Formula: TTUHSC										
request modifications be made to the rider to allow for the inclusion of										
federal and private public service expenditures in the formula										
calculation alongside research expenditures.										
Texas Tech University Health Science Center El Paso										
1. Capital Construction Assistance Project - Oral Health Care Center	\$ 28.24	47,798	\$	28,247,798						
2. Comprehensive Cancer Center	-	00,000		65,000,000						
3. Clinic Building		00,000		60,000,000						
University of Houston College of Medicine										
1. College of Medicine (101.3 FTEs)	\$ 30,00	00,000	\$	30,000,000						
2. Doctor of Optometry HRI Formula Funding Request (187.8 FTEs)	\$ 75,14	47,494	\$	75,147,494						
3. Capital Construction Assistance Project - Hospital Training Facility	\$ 34,9	10,000	\$	34,910,000						
University of Texas Dell Medical School										
1. Texas HealthTech Immersive Learning Laboratory (10.0 FTEs)	\$ 40,00	00,000	\$	40,000,000						
Capital Construction Assistance Project - Collaborative Pharmacological										
Z. Facility	\$ 26,16	50,000	\$	26,160,000						
Modify Rider Spec. Provisions, Section 13, Limitation of Nonresident										
Enrollment in Certain State-supported Professional Schools: UT Dell										
Medical school request the addition of an additional subsection to this										
rider that would provide the institution the ability to admit up to 25										
competitively recruited nonresident medical students in each class for										
programs leading to a MD or PhD degree.										

	0	utstanding Items for	Consideration		Tentative Workgroup Decisions			
Article III - Higher Education	Items Not Inc	uded in SB 1	Pende	d Items	Ado	pted	Artic	le XI
Health-Related Institutions	2026-27 Bie	nnial Total	2026-27 Bi	<u>ennial Total</u>	2026-27 Bi	<u>ennial Total</u>	2026-27 Bi	<u>ennial Total</u>
Items Not Included in Bill as Introduced	GR & GR-		GR & GR-		GR & GR-		GR & GR-	
	Dedicated	All Funds	Dedicated	All Funds	Dedicated	All Funds	Dedicated	All Funds
New Rider for Mission Specific Support - The University of Texas								
Academic Medical Center: The proposed rider would create a mission								
specific formula that would provide additional funding to UT Dell								
Medical School through applying a per patient reimbursement rate to								
the number of patients served at a UT Health Austin clinic and a state								
match on research expenditures.								
Sam Houston State University College of Osteopathic Medicine								
1. Institutional Enhancement (85.0 FTEs)	\$ 35,000,000	\$ 35,000,000						
2. Capital Construction Assistance Project - Interprofessional Education	\$ 11,200,000							
New Rider for Mission Specific Support - Sam Houston Regional								
Education Consortium: The proposed rider would create a mission								
specific formula that would provide additional funding to SHSU-COM								
through applying a per patient rate to the number of patients served at								
the institution's Physician's Clinic and by residents placed through the								
Sam Houston Regional Education Consortium.								
Texas Higher Education Coordinating Board								
1. Texas Child Mental Health Care Consortium	\$ 98,802,370	\$ 98,802,370						
Workgroup Revisions and Additions:								
1. None.								
Total, Outstanding Items / Tentative Decisions	\$ 1,075,514,255	\$ 1,075,217,255	\$ -	\$ -	\$ -	\$ -	\$ -	\$ -
Total Coloration of Total Coloration	1,0,0,0,0	7 ./0. 0/2 /200	T	T	T	T	T	т
	FY 2026	FY 2027	FY 2026	FY 2027	FY 2026	FY 2027	FY 2026	FY 2027
Total, Full-time Equivalents / Tentative Decisions	589.4	610.4	0.0	0.0	0.0	0.0	0.0	0.0
					]	j		

		Outsta	nding Items for	Consideration					
Article III - Higher Education	Items Not I	nclude	d in SB 1	Pende	d Items	Ado	pted	Article XI	
Public Community/Junior Colleges (704)	<u>2026-27</u>	Biennia	ıl Total	2026-27 Bi	<u>ennial Total</u>	2026-27 Bi	<u>ennial Total</u>	2026-27 Biennial Total	
Items Not Included in Bill as Introduced	GR & GR-			GR & GR-		GR & GR-		GR & GR-	
	Dedicated		All Funds	Dedicated	All Funds	Dedicated	All Funds	Dedicated	All Funds
Technical Adjustments:									
1. Update Riders 18, 19, and 27 to align strategy references.									
Formula Funding:									
1. Base Tier Formula.									
Senate Bill 1 maintains fiscal year 2025 formula rates and totals \$119.5 million in General Revenue.									
2. Performance Tier Formula.									
Senate Bill 1 maintains fiscal year 2025 formula rates and totals \$2,307.2 million in General Revenue.									
Agency Requests:									
Angelina College - Texas Community College Consortium service expansion	\$ 1,125,00	0 \$	1,125,000						
Dallas County Community College - Small Business Development Center service expansion	\$ 1,053,91	4 \$	1,053,914						
3. Dallas County Community College - STARLINK	\$ 287,66	4 \$	287,664						
Hill College - Heritage Museum and Genealogy Center restoration to 2009-10 funding	\$ 100,00	0 \$	100,000						
5. Houston Community College - construction of facility for multiple allied health and skilled trade programs	\$ 57,600,00	0 \$	57,600,000						
6. Howard College - faculty pay, equipment for dental technician and welding programs, deferred maintenance	\$ 665,28	0 \$	665,280						
7. Laredo Community College - equipment for development programs in plumbing technology, powerline technicians, court reporting, and forensic and investigative technologies	\$ 1,720,00	0 \$	1,720,000						

			0	utstan	nding Items for	Consideration		Tentative Workgroup Decisions			
Article III - Higher Educati	ion	ltem	s Not Incl	luded	in SB 1	Pende	d Items	Ado	pted	Artic	le XI
Public Community/Junior		<u>20</u>	26-27 Bie	<u>ennial</u>	Total	2026-27 Bi	<u>ennial Total</u>	2026-27 Bio	<u>ennial Total</u>	<u>2026-27 Bi</u>	ennial Total
Items Not Included in Bill	as Introduced	GR &	GR-			GR & GR-		GR & GR-		GR & GR-	
		Dedico	ated		All Funds	Dedicated	All Funds	Dedicated	All Funds	Dedicated	All Funds
		<b>*</b>	-00.000	T &	4.500.000		T				
8. San Jacinto College -	equipment for cybersecurity program	\$ 4,5	500,000	\$	4,500,000						
9. Temple Junior College advanced manufactur	e - equipment for semiconductor and ing programs	\$ 8,2	200,000	\$	8,200,000						
10. Tyler Junior College - program campus	expansion of workforce/technology	\$ 7,2	200,000	\$	7,200,000						
11. Tyler Junior College - safety and security	funding to address deficiencies in campus	\$ 8,0	000,000	\$	8,000,000						
12. Tyler Junior College - nursing/allied health p	construction and launch of facility for programs	\$ 3,5	500,000	\$	3,500,000						
-	or College - funding for facility renovation o nursing/allied health programs	\$ 2,2	290,000	\$	2,290,000						
Workgroup Revisions and	d Additions:										
1. None.											
Total, Outstanding Items	/ Tentative Decisions	\$ 96,	241,858	\$	96,241,858	\$ -	\$ -	\$ -	\$ -	\$ -	\$ -
		EV 00	201		FV 0007	FV 000/	FY 2007	FV 000/	EV 2027	FV 000/	EV 2007
Table Bulletine For 1 1	I. / T. d. P B. d. L.	FY 20			FY 2027	FY 2026	FY 2027	FY 2026	FY 2027	FY 2026	FY 2027
Total, Full-time Equivalen	ts / Ientative Decisions		0.0		0.0	0.0	0.0	0.0	0.0	0.0	0.0
				I							

		Outstanding Items for	Consideration			Tentative Work	group Decisions	
Article III - Higher Education	Items Not In	cluded in SB 1	Pende	d Items	Ado	pted	Arti	cle XI
Texas A&M AgriLife Research (556)	2026-27 B	<u>iennial Total</u>	2026-27 Bi	<u>ennial Total</u>	<u>2026-27 Bi</u>	<u>ennial Total</u>	2026-27 Biennial Total	
Items Not Included in Bill as Introduced	GR & GR-		GR & GR-		GR & GR-		GR & GR-	
	Dedicated	All Funds	Dedicated	All Funds	Dedicated	All Funds	Dedicated	All Funds
		_						
Agency Requests:								
1. Intelligent Agricultural Systems. Funding would be used to	\$ 26,000,00	0 \$ 26,000,000						
purchase advanced data analytics equipment to analyze								
remote sensing data from crop and livestock settings in real								
time.								
2. Amend Rider #8, Capital Expenditures for Increasing								
Research Capability, to update language to allow for the use								
of the funds on either minor construction updates or purchasing								
specialized equipment as needs may vary each biennium.								
Workgroup Revisions and Additions:								
1. None.								
Total, Outstanding Items / Tentative Decisions	\$ 26,000,000	26,000,000	\$ -	\$ -	\$ -	\$ -	\$ -	\$ -
	FY 2026	FY 2027	FY 2026	FY 2027	FY 2026	FY 2027	FY 2026	FY 2027
Total, Full-time Equivalents / Tentative Decisions	60.0	60.0	0.0	0.0	0.0	0.0	0.0	0.0

	Outstanding Items fo				Consideration			Tentative Work	group Decisions		
Article III - Higher Education		Items Not Incl	uded	d in SB 1	Pende	d Items	Ado	pted	Artic	le XI	
Texas A&M AgriLife Extension Service (555)		2026-27 Bie	nnia	al Total	2026-27 Bi	<u>ennial Total</u>	2026-27 Bi	<u>ennial Total</u>	2026-27 Biennial Total		
Items Not Included in Bill as Introduced		GR & GR-			GR & GR-		GR & GR-		GR & GR-		
		Dedicated		All Funds	Dedicated	All Funds	Dedicated	All Funds	Dedicated	All Funds	
Agency Requests:											
1. Keeping Texas Prepared - Extension Network. Funding would enhance the Disaster Assessment and Recovery unit's communication and programming with other disaster response entities; fill vacancies within the County Extension Agent network, including subject matter experts in the agency's agricultural and health programming; and establish the agency as the statewide repository for mapping development trends and landowner demographic data.	\$	19,700,000	\$	19,700,000							
2. Rural Student Success Initiative. Funding would sustain the current roster of Rural Student Success Initiative (RSSI) school districts and allow RSSI to bring an additional 25 rural school districts into its current network, for a total of 60 rural district participants by FY 2027.	\$	2,500,000	\$	2,500,000							
Workgroup Revisions and Additions:											
1. None.											
Total, Outstanding Items / Tentative Decisions	\$	22,200,000	\$	22,200,000	\$ -	\$ -	\$ -	\$ -	\$ -	\$ -	
		FY 2026		FY 2027	FY 2026	FY 2027	FY 2026	FY 2027	FY 2026	FY 2027	
Total, Full-time Equivalents / Tentative Decisions		97.0		97.0	0.0	0.0	0.0	0.0	0.0	0.0	

	0	utst	tanding Items for	Consideration		Tentative Workgroup Decisions				
Article III - Higher Education	Items Not Inc	lud	ed in SB 1	Pende	d Items	Ado	pted	Artic	le XI	
Texas A&M Engineering Experiment Station (712)	2026-27 Bie	nn	ial Total	<u>2026-27 Bi</u>	ennial Total	2026-27 Bi	ennial Total	2026-27 Bi	ennial Total	
Items Not Included in Bill as Introduced	GR & GR-			GR & GR-		GR & GR-		GR & GR-		
	Dedicated		All Funds	Dedicated	All Funds	Dedicated	All Funds	Dedicated	All Funds	
Agency Requests:										
Texas IGNITE: Innovative Growth in Next-gen Al Technology     Ecosystems. Funding would establish artificial intelligence initiatives to enhance computational materials science, autonomous robotics, healthcare, energy, other cyber-physical systems, and workforce development.	\$ 130,000,000	\$	130,000,000							
Workgroup Revisions and Additions:										
1. None.										
Total, Outstanding Items / Tentative Decisions	\$ 130,000,000	\$	130,000,000	\$ -	\$ -	\$ -	\$ -	\$ -	\$ -	
	FY 2026		FY 2027	FY 2026	FY 2027	FY 2026	FY 2027	FY 2026	FY 2027	
Total, Full-time Equivalents / Tentative Decisions	10.0		10.0	0.0	0.0	0.0	0.0	0.0	0.0	

	0	utst	tanding Items for	Consideration	Tentative Workgroup Decisions					
Article III - Higher Education	Items Not Incl	lud	ed in SB 1	Pende	d Items	Ado	pted	Artic	le XI	
Texas A&M Transportation Institute (727)	2026-27 Biennial Total			2026-27 Bi	ennial Total	2026-27 Bi	<u>ennial Total</u>	2026-27 Biennial Total		
Items Not Included in Bill as Introduced	GR & GR-			GR & GR-		GR & GR-		GR & GR-		
	Dedicated		All Funds	Dedicated	All Funds	Dedicated	All Funds	Dedicated	All Funds	
Agency Requests:		l								
Bolstering Research Capabilities to Solve Real-World     Transportation Challenges. Funding would support recruitment and retention efforts for agency staff, including research engineers and scientists; provide opportunities for student engagement from Texas universities; and purchase specialized instrumentation and equipment.	\$ 16,000,000	\$	16,000,000							
Workgroup Revisions and Additions:										
1. None.										
Total, Outstanding Items / Tentative Decisions	\$ 16,000,000	\$	16,000,000	\$ -	\$ -	\$ -	\$ -	\$ -	\$ -	
	FY 2026		FY 2027	FY 2026	FY 2027	FY 2026	FY 2027	FY 2026	FY 2027	
Total, Full-time Equivalents / Tentative Decisions	29.0		29.0	0.0	0.0	0.0	0.0	0.0	0.0	

	0	utstanding Items for	Consideration		Tentative Workgroup Decisions					
Article III - Higher Education	Items Not Inc	luded in SB 1	Pende	d Items	Ado	pted	Article XI			
Texas A&M Engineering Extension Service (716)	2026-27 Bio	ennial Total	<u>2026-27 Bi</u>	<u>ennial Total</u>	2026-27 Bi	ennial Total	2026-27 Biennial Total			
Items Not Included in Bill as Introduced	GR & GR-		GR & GR-		GR & GR-		GR & GR-			
	Dedicated	All Funds	Dedicated	All Funds	Dedicated	All Funds	Dedicated	All Funds		
		,		,						
Agency Requests:										
1. Advanced Workforce Training. Funding would expand the scope of the Rio Grande Valley Advanced Manufacturing Innovation Hub into the broader Rio Grande Valley area, as well as to Corpus Christi and the Coastal Bend Region at the newly established Texas A&M Coastal Bend Occupational Advanced Skills Training program.	\$ 8,000,000	\$ 8,000,000								
2. Keeping Texas Prepared: Statewide Preparedness and Cyber Readiness. Funding would support the state's emergency preparedness by creating a statewide emergency preparedness exercise program and expanding cyber readiness training.	\$ 9,000,000	\$ 9,000,000								
3. Disaster City® Training Props. Funding would support revitalization of various training props and modules at Disaster City.	\$ 17,000,000	\$ 17,000,000								
Workgroup Revisions and Additions:										
1. None.										
Total, Outstanding Items / Tentative Decisions	\$ 34,000,000	\$ 34,000,000	\$ -	\$ -	\$ -	\$ -	\$ -	\$ -		
	FY 2026	FY 2027	FY 2026	FY 2027	FY 2026	FY 2027	FY 2026	FY 2027		
Total, Full-time Equivalents / Tentative Decisions	24.0	24.0	0.0	0.0	0.0	0.0	0.0	0.0		

	0	utstanding Items for	Consideration	Tentative Workgroup Decisions					
Article III - Higher Education	Items Not Inc	luded in SB 1	Pende	d Items	Add	pted	Arti	cle XI	
Texas A&M Forest Service (576)	2026-27 Bio	ennial Total	<u>2026-27 Bi</u>	ennial Total	2026-27 B	<u>iennial Total</u>	2026-27 Biennial Total		
Items Not Included in Bill as Introduced	GR & GR-		GR & GR-		GR & GR-		GR & GR-		
	Dedicated	All Funds	Dedicated	All Funds	Dedicated	All Funds	Dedicated	All Funds	
Cost-Out Adjustments:									
Adjust the appropriation for the Rural Volunteer Fire     Department Insurance Account 5066 from \$2,266,139 to     \$3,288,361 in fiscal year 2026 and from \$2,266,139 to     \$3,288,361 in fiscal year 2027 to match the Comptroller's     Biennial Revenue Estimate.  Cost Neutral	\$ 2,044,444	\$ 2,044,444							
Agency Requests:									
1. Keeping Texas Prepared: State Firefighting Capacity. Funding would allow the agency to add 40 fire/emergency response positions; increase salaries to improve recruitment and retention efforts; address increased costs for vehicle and heavy equipment replacements; and address increased operating costs.	\$ 29,950,000	\$ 29,950,000							
2. VFD Grants. Funding would be used to meet the annual level of grant requests from the Rural Volunteer Fire Department Assistance Program. Senate Bill 1 includes \$192.3 million for unfunded requests of the program.	\$ 44,000,000	\$ 44,000,000							
3. Wildfire Suppression Aircraft. Funding would allow the agency to purchase aircraft and contract additional aviation resources annually to meet state needs. Senate Bill 1 includes intent for supplemental appropriation for \$194.0 million for the purchase of such aircraft.	\$ 369,100,000	\$ 369,100,000							
Workgroup Revisions and Additions:									
1. None.									
Total, Outstanding Items / Tentative Decisions	\$ 443,050,000	\$ 443,050,000	\$ -	\$ -	\$ -	\$ -	\$ -	\$ -	

#### LBB Analyst: Chloe Powers

	O	utstanding Items for	Consideration	Tentative Workgroup Decisions					
Article III - Higher Education	Items Not Incl	uded in SB 1	Pende	d Items	Ado	pted	Article XI		
Texas A&M Forest Service (576)	2026-27 Bie	nnial Total	2026-27 Bi	<u>ennial Total</u>	2026-27 Bid	ennial Total	2026-27 Bie	ennial Total	
Items Not Included in Bill as Introduced	GR & GR-		GR & GR-		GR & GR-		GR & GR-		
	Dedicated	All Funds	Dedicated	All Funds	Dedicated	All Funds	Dedicated	All Funds	
	FY 2026	FY 2027	FY 2026	FY 2027	FY 2026	FY 2027	FY 2026	FY 2027	
Total, Full-time Equivalents / Tentative Decisions	130.0	130.0	0.0	0.0	0.0	0.0	0.0	0.0	

		Oi	utst	anding Items for	Consideration	Tentative Workgroup Decisions				
Article III - Higher Education		Items Not Incl	ude	ed in SB 1	Pende	d Items	Ado	pted	Article XI	
Texas A&M Veterinary Medical Diagnostic Laboratory (557)		2026-27 Bie	nni	ial Total	2026-27 Biennial Total		2026-27 Bio	ennial Total	2026-27 Biennial Total	
Items Not Included in Bill as Introduced		GR & GR-			GR & GR-		GR & GR-		GR & GR-	
		Dedicated		All Funds	Dedicated	All Funds	Dedicated	All Funds	Dedicated	All Funds
A noney Boursets						Τ				
Agency Requests:  1. Keeping Texas Prepared: Diagnostic Workforce for Disease	¢	3,272,000	\$	3,272,000						
Surveillance. Funding would increase staff salaries to improve	Ι Ψ	3,27 2,000	۳	3,27 2,000						
recruitment and retention efforts and would modernize the										
agency's molecular diagnostic capabilities by hiring additional										
personnel and deploying advanced technologies.										
Workgroup Revisions and Additions:										
1. None.										
Table Outstanding Name / Tableting Parising	•	2 272 000	\$	2 272 000	*	<b>.</b>	*	*	¢	<b>*</b>
Total, Outstanding Items / Tentative Decisions	7	3,272,000	7	3,272,000	<b>-</b>	<b>-</b>	<b>&gt;</b> -	<b>&gt;</b> -	-	<b>-</b>
		FY 2026		FY 2027	FY 2026	FY 2027	FY 2026	FY 2027	FY 2026	FY 2027
Total, Full-time Equivalents / Tentative Decisions		3.0		3.0	0.0	0.0	0.0	0.0	0.0	0.0

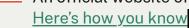
\$	Items Not Incl 2026-27 Bie GR & GR- Dedicated				d Items <u>ennial Total</u>		pted ennial Total		ile XI
\$	GR & GR-	ennio			ennial Total	2026-27 Bi	ennial Total	2026-27 Ri	ennial Total
\$			All Funds	GR & GR-				2026-27 Biennial Total	
\$	Dedicated		All Funds		GR & GR-			GR & GR-	
\$				Dedicated	All Funds	Dedicated	All Funds	Dedicated	All Funds
\$									
Ť	315,000,000	\$	315,000,000						
\$	17,000,000	\$	17,000,000						
\$	14,200,000	\$	14,200,000						
\$	346,200,000	\$	346,200,000	\$ -	\$ -	\$ -	\$ -	\$ -	\$ -
	\$	\$ 17,000,000 \$ 14,200,000	\$ 17,000,000 \$ \$ 14,200,000 \$	\$ 17,000,000 \$ 17,000,000 \$ 14,200,000 \$ 14,200,000					

#### LBB Analyst: Chloe Powers

	0	utstanding Items for	Consideration	Tentative Workgroup Decisions					
Article III - Higher Education	Items Not Incl	uded in SB 1	Pende	d Items	Ado	pted	Article XI		
Texas Division of Emergency Management (575)	2026-27 Bie	nnial Total	2026-27 Bi	ennial Total	2026-27 Bie	ennial Total	2026-27 Bio	ennial Total	
Items Not Included in Bill as Introduced	GR & GR-		GR & GR-		GR & GR-		GR & GR-		
	Dedicated	All Funds	Dedicated	All Funds	Dedicated	All Funds	Dedicated	All Funds	
	FY 2026	FY 2027	FY 2026	FY 2027	FY 2026	FY 2027	FY 2026	FY 2027	
Total, Full-time Equivalents / Tentative Decisions	64.0	64.0	0.0	0.0	0.0	0.0	0.0	0.0	

	Outstanding Items for Consideration							Tentative Workgroup Decisions				
Article III - Higher Education	Items Not Inc	lude	ed in SB 1		Pended	d Items		Ado	pted	Article XI		
Special Provisions Relating Only to Components of TSTC	2026-27 Bie	ennic	<u>al Total</u>		2026-27 Biennial Total			2026-27 Bi	<u>ennial Total</u>	2026-27 Biennial Total		
Items Not Included in Bill as Introduced	GR & GR-				GR & GR-			GR & GR-		GR & GR-		
	Dedicated		All Funds		Dedicated	All Funds		Dedicated	All Funds	Dedicated	All Funds	
Technical Adjustments:												
Modifying TSTC Special Provisions Rider 10(a) to update fiscal years applied to credit hour completion.												
Agency Requests:												
1. None.												
Workgroup Revisions and Additions:												
1. None.												
Total, Outstanding Items / Tentative Decisions	\$ -	\$		-	\$ -	\$	-	\$ -	\$ -	\$ -	\$ -	
	FY 2026		FY 2027		FY 2026	FY 2027		FY 2026	FY 2027	FY 2026	FY 2027	
Total, Full-time Equivalents / Tentative Decisions	0.0		0	0.0	0.0	C	0.0	0.0	0.0	0.0	0.0	

	0	utstanding Items for	Consideration		Tentative Workgroup Decisions					
Article Number and Name	Items Not Inc	luded in SB 1	Pende	d Items	Ado	pted	Article XI 2026-27 Biennial Total			
Special Provisions Relating Only to State Agencies of Higher	2026-27 Bi	<u>ennial Total</u>	2026-27 Bi	ennial Total	<u>2026-27 Bi</u>	<u>ennial Total</u>				
Education	GR & GR-		GR & GR-		GR & GR-		GR & GR-			
Items Not Included in Bill as Introduced	Dedicated	All Funds	Dedicated	All Funds	Dedicated	All Funds	Dedicated	All Funds		
Technical Adjustments:										
1. Update Sections 27.14 and 27.18 to align strategy references.										
Agency Requests:										
1. None.										
Workgroup Revisions and Additions:										
1. None.										
Total, Outstanding Items / Tentative Decisions	\$ -	\$ -	\$ -	\$ -	\$ -	\$ -	\$ -	\$ -		
	FY 2026	FY 2027	FY 2026	FY 2027	FY 2026	FY 2027	FY 2026	FY 2027		
Total, Full-time Equivalents / Tentative Decisions	0.0	0.0	0.0	0.0	0.0	0.0	0.0	0.0		





#### This site is a work in progress, with new features and updates based on your feedback.

Search for grants here. To use more advanced features or to apply, go to Grants.gov.

Home Search FY 25 DOD HBCU/MI Equipment/Instrumentation:...

#### FY 25 DOD HBCU/MI **Equipment/Instrumentation**

Agency: Dept of the Army -- Materiel Command

Assistance Listings: 12.630 -- Basic, Applied, and Advanced Research in Science and Engineering

Last Updated: February 21, 2025

#### **Funding opportunity**

#### **Summary**

The DoD is soliciting applications for the acquisition of equipment/instrumentation under the Fiscal Year 2025 Research and Education Program for HBCUs/MIs. The Research and Education Program is designed to enhance the research capabilities of HBCUs and MIs and to strengthen their STEM education programs. The purpose of the funding under this FOA is to (1) support the acquisition of equipment/instrumentation to augment existing capabilities or to develop new capabilities in research areas of interest to DoD, and (2) attract students to pursue studies leading to STEM careers. Although funding provided under this FOA cannot be used for student support, in order to further DoD's objective of attracting students to pursue studies leading to STEM careers, applicants must address the impact of the requested equipment/instrumentation on student participation in research

#### Eligibility

#### Eligible applicants

Other

#### Additional information

As provided in 10 U.S.C. § 4144, eligibility for this competition is open only to "covered educational institutions," which are defined as:a. institutions of higher education eligible for assistance under Title III or Title V of the Higher Education Act of 1965 (20 U.S.C. 1051 et seq.); orb. accredited post-secondary minority institutions. Eligible applicants include community colleges or other two-year degree granting institutions meeting the definition of a "covered educational institution."

#### **Grantor contact information**

#### **Description**

William A Creech Contracting Officer Phone 9195494387

#### **Email**

William Creech

william.a.creech3.civ@army.mil

#### **Documents**

#### Link to additional information

Closing: April 28, 2025

#### **Application process**

This site is a work in progress. Go to www.grants.gov to apply, track application status, and subscribe to updates.

View on Grants.gov



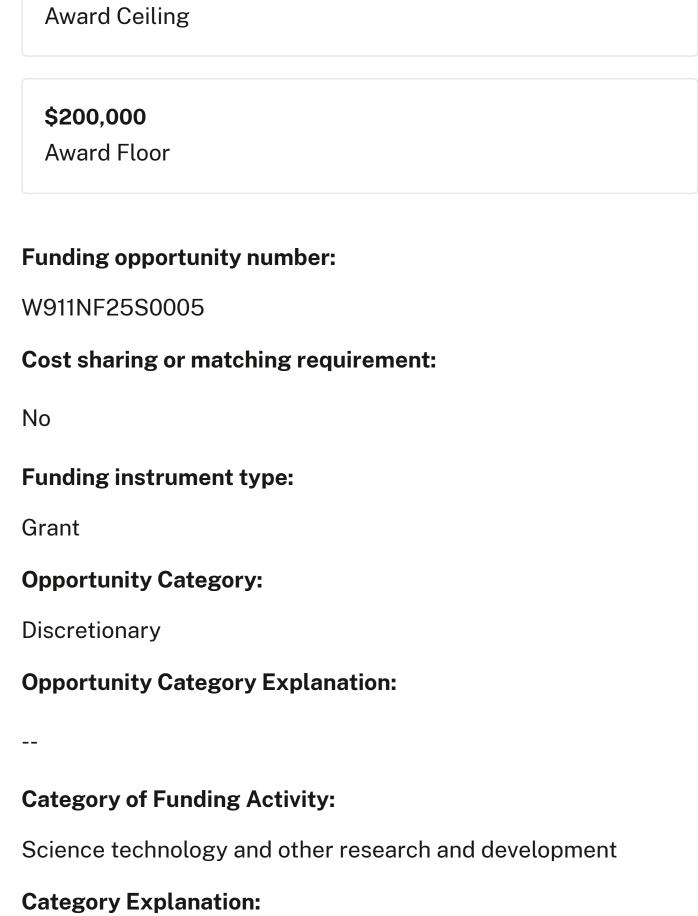
#### **Award**

**\$--**

**Program Funding** 

**Expected awards** 

\$1,000,000



#### **History**

**Version:** 

2

#### Posted date:

February 21, 2025

#### **Archive date:**

May 28, 2025

#### Return to top















#### **Grants.gov Program Management Office**

1-800-518-4726 support@grants.gov

HHS.gov

An official website of the <u>U.S. Department of Health and Human</u> <u>Services</u>

**About HHS** 

**Accessibility support** 

FOIA requests

EEO/No Fear Act

Office of the Inspector General

Performance reports

Privacy Policy

Looking for U.S. government information and services? Visit

USA.gov



PRESIDENTIAL ACTIONS

## ADDITIONAL MEASURES TO COMBAT ANTI-SEMITISM

**EXECUTIVE ORDER** 

January 29, 2025

By the authority vested in me as President by the Constitution and the laws of the United States of America, it is hereby ordered: <u>Section 1. Purpose.</u> My Administration has fought and will continue to fight anti-Semitism in the United States and around the world. On December 11, 2019, I issued Executive Order 13899, my first Executive Order on Combating Anti-Semitism, finding that students, in particular, faced anti-Semitic harassment in schools and on university and college campuses. Executive Order 13899 provided interpretive assistance on the enforcement of the Nation's civil rights laws to ensure that they would protect American Jews to the same extent to which all other American citizens are protected. The prior administration effectively nullified Executive Order 13899 by failing to give the terms of the order full force and effect throughout the Government. This order reaffirms Executive Order 13899 and directs additional measures to advance the policy thereof in the wake of the Hamas terrorist attacks of October 7, 2023, against the people of Israel. These attacks unleashed an unprecedented wave of vile anti-Semitic discrimination, vandalism, and violence against our citizens, especially in our schools and on our campuses. Jewish students have faced an unrelenting barrage of discrimination; denial of access to campus common areas and facilities, including libraries and classrooms; and intimidation, harassment, and physical threats and assault. A joint report by the House Committees on Education and the Workforce, Energy and Commerce, Judiciary, Oversight and Accountability, Veterans' Affairs, and Ways and Means calls the Federal Government's failure to fight anti-Semitism and protect Jewish

students "astounding." This failure is unacceptable and ends today.

Sec. 2. Policy. It shall be the policy of the United States to combat anti-Semitism vigorously, using all available and appropriate legal tools, to prosecute, remove, or otherwise hold to account the perpetrators of unlawful anti-Semitic harassment and violence.

Sec. 3. Additional Measures to Combat Campus Anti-Semitism. (a) Within 60 days of the date of this order, the head of each executive department or agency (agency) shall submit a report to the President, through the Assistant to the President for Domestic Policy, identifying all civil and criminal authorities or actions within the jurisdiction of that agency, beyond those already implemented under Executive Order 13899, that might be used to curb or combat anti-Semitism, and containing an inventory and analysis of all pending administrative complaints, as of the date of the report, against or involving institutions of higher education alleging civil-rights violations related to or arising from post-October 7, 2023, campus anti-Semitism. (b) The report submitted by the Attorney General under this section shall additionally include an inventory and an analysis of all court cases, as of the date of the report, against or involving institutions of higher education alleging civil-rights violations related to or arising from post-October 7, 2023, campus anti-Semitism and indicate whether the Attorney General intends to

- or has taken any action with respect to such matters, including filing statements of interest or intervention.
- (c) The Attorney General is encouraged to employ appropriate civil-rights enforcement authorities, such as 18 U.S.C. 241, to combat anti-Semitism.
- (d) The report submitted by the Secretary of Education under this section shall additionally include an inventory and an analysis of all Title VI complaints and administrative actions, including in K-12 education, related to anti-Semitism pending or resolved after October 7, 2023 within the Department's Office for Civil Rights.
- (e) In addition to identifying relevant authorities to curb or combat anti-Semitism generally required by this section, the Secretary of State, the Secretary of Education, and the Secretary of Homeland Security, in consultation with each other, shall include in their reports recommendations for familiarizing institutions of higher education with the grounds for inadmissibility under 8 U.S.C. 1182(a)(3) so that such institutions may monitor for and report activities by alien students and staff relevant to those grounds and for ensuring that such reports about aliens lead, as appropriate and consistent with applicable law, to investigations and, if warranted, actions to remove such aliens.
- <u>Sec. 4. General Provisions.</u> (a) Nothing in this order shall be construed to impair or otherwise affect

- (i) the authority granted by law to an executive department or agency, or the head thereof; or
- (ii) the functions of the Director of the Office of Management and Budget relating to budgetary, administrative, or legislative proposals.
- (b) This order shall be implemented consistent with applicable law and subject to the availability of appropriations.
- (c) This order is not intended to, and does not, create any right or benefit, substantive or procedural, enforceable at law or in equity by any party against the United States, its departments, agencies, or entities, its officers, employees, or agents, or any other person.

News

Administration

Issues

Contact

Visit

#### THE WHITE HOUSE

1600 Pennsylvania Ave NW Washington, DC 20500





WH.GOV

Copyright

Privacy



PRESIDENTIAL ACTIONS

# ENDING RADICAL AND WASTEFUL GOVERNMENT DEI PROGRAMS AND PREFERENCING

**EXECUTIVE ORDER** 

January 20, 2025

By the authority vested in me as President by the Constitution and the laws of the United States of America, it is hereby ordered:

Section 1. Purpose and Policy. The Biden Administration forced illegal and immoral discrimination programs, going by the name "diversity, equity, and inclusion" (DEI), into virtually all aspects of the Federal Government, in areas ranging from airline safety to the military. This was a concerted effort stemming from President Biden's first day in office, when he issued Executive Order 13985, "Advancing Racial Equity and Support for Underserved Communities Through the Federal Government."

Pursuant to Executive Order 13985 and follow-on orders, nearly every Federal agency and entity submitted "Equity Action Plans" to detail the ways that they have furthered DEIs infiltration of the Federal Government. The public release of these plans demonstrated immense public waste and shameful discrimination. That ends today. Americans deserve a government committed to serving every person with equal dignity and respect, and to expending precious taxpayer resources only on making America great.

Sec. 2. Implementation. (a) The Director of the Office of Management and Budget (OMB), assisted by the Attorney General and the Director of the Office of Personnel Management (OPM), shall coordinate the termination of all discriminatory

programs, including illegal DEI and "diversity, equity, inclusion, and accessibility" (DEIA) mandates, policies, programs, preferences, and activities in the Federal Government, under whatever name they appear. To carry out this directive, the Director of OPM, with the assistance of the Attorney General as requested, shall review and revise, as appropriate, all existing Federal employment practices, union contracts, and training policies or programs to comply with this order. Federal employment practices, including Federal employee performance reviews, shall reward individual initiative, skills, performance, and hard work and shall not under any circumstances consider DEI or DEIA factors, goals, policies, mandates, or requirements.

- (b) Each agency, department, or commission head, in consultation with the Attorney General, the Director of OMB, and the Director of OPM, as appropriate, shall take the following actions within sixty days of this order:
- (i) terminate, to the maximum extent allowed by law, all DEI, DEIA, and "environmental justice" offices and positions (including but not limited to "Chief Diversity Officer" positions); all "equity action plans," "equity" actions, initiatives, or programs, "equity-related" grants or contracts; and all DEI or DEIA performance requirements for employees, contractors, or grantees.
- (ii) provide the Director of the OMB with a list of all:

- (A) agency or department DEI, DEIA, or "environmental justice" positions, committees, programs, services, activities, budgets, and expenditures in existence on November 4, 2024, and an assessment of whether these positions, committees, programs, services, activities, budgets, and expenditures have been misleadingly relabeled in an attempt to preserve their pre-November 4, 2024 function;
- (B) Federal contractors who have provided DEI training or DEI training materials to agency or department employees; and
- (C) Federal grantees who received Federal funding to provide or advance DEI, DEIA, or "environmental justice" programs, services, or activities since January 20, 2021.
- (iii) direct the deputy agency or department head to:
- (A) assess the operational impact (e.g., the number of new DEI hires) and cost of the prior administration's DEI, DEIA, and "environmental justice" programs and policies; and
- (B) recommend actions, such as Congressional notifications under 28 U.S.C. 530D, to align agency or department programs, activities, policies, regulations, guidance, employment practices, enforcement activities, contracts (including set-asides), grants, consent orders, and litigating positions with the policy of equal dignity and respect identified in section 1 of this order. The

- agency or department head and the Director of OMB shall jointly ensure that the deputy agency or department head has the authority and resources needed to carry out this directive.
- (c) To inform and advise the President, so that he may formulate appropriate and effective civil-rights policies for the Executive Branch, the Assistant to the President for Domestic Policy shall convene a monthly meeting attended by the Director of OMB, the Director of OPM, and each deputy agency or department head to:
- (i) hear reports on the prevalence and the economic and social costs of DEI, DEIA, and "environmental justice" in agency or department programs, activities, policies, regulations, guidance, employment practices, enforcement activities, contracts (including set-asides), grants, consent orders, and litigating positions;
- (ii) discuss any barriers to measures to comply with this order; and
- (iii) monitor and track agency and department progress and identify potential areas for additional Presidential or legislative action to advance the policy of equal dignity and respect.
- Sec. 3. Severability. If any provision of this order, or the application of any provision to any person or circumstance, is

held to be invalid, the remainder of this order and the application of its provisions to any other persons or circumstances shall not be affected.

- Sec. 4. General Provisions. (a) Nothing in this order shall be construed to impair or otherwise affect:
- (i) the authority granted by law to an executive department or agency, or the head thereof; or
- (ii) the functions of the Director of the Office of Management and Budget relating to budgetary, administrative, or legislative proposals.
- (b) This order shall be implemented consistent with applicable law and subject to the availability of appropriations.
- (c) This order is not intended to, and does not, create any right or benefit, substantive or procedural, enforceable at law or in equity by any party against the United States, its departments, agencies, or entities, its officers, employees, or agents, or any other person.

THE WHITE HOUSE,

January 20, 2025.

News

Administration

Issues

Contact

Visit

#### THE WHITE HOUSE

1600 Pennsylvania Ave NW Washington, DC 20500







### THE WHITE HOUSE

#### WH.GOV

Copyright

Privacy