## NOVEMBER 2023 BOARD UPDATE



### SFE CURRENT ENROLLMENT 334 ATTENDANCE RATE 95.25

Date Run: 11-1-2023 12:07 PM		А	verage Daily Atte	endance			Program ID	: SAT2300
Cnty-Dist: 117-903 Campus: 101 Track: ALL		08	Sanford Fritch 3-15-2023 To 11- Sch Year: 2	-01-2023			Page:	3 of 3
A Number of Days Taught Campus-Tracks:	101-01 (54), 101-02 (	54)						
	EE	РК	KG	1	2	3	4	5
	( <u>1997)</u>	<u></u>	Station and the second se	· <del>· · · · · · · · · · · · · · · · · · </del>		:		
B Tot Days Membership - All Students	108.00	1299.00	2315.00	2310.00	2437.00	2665.00	2343.00	3270.00
C Tot Days Absent - All Students	18.00	72.00	98.00	160.00	99.00	101.00	105.00	142.00
D Tot Days Present - All Students (B-C)	90.00	1227.00	2217.00	2150.00	2338.00	2564.00	2238.00	3128.00
E Ineligible Days Present	0.00	741.00	0.00	0.00	0.00	0.00	0.00	0.00
F Tot Eligible Days Present (D-E)	90.00	486.00	2217.00	2150.00	2338.00	2564.00	2238.00	3128.00
G Refined ADA (F/A)	1.67	9.00	41.06	39.81	43.30	47.48	41.44	57.93
H Percent Attendance (%)	83.33	94.46	95.77	93.07	95.94	96.21	95.52	95.66
	6	7	8	9	10	11	12	Total
B Tot Days Membership - All Students	.00	.00	.00	.00	.00	.00	.00	16747.00
C Tot Days Absent - All Students	.00	.00	.00	.00	.00	.00	.00	795.00
D Tot Days Present - All Students (B-C)	.00	.00	.00	.00	.00	.00	.00	15952.00
E Ineligible Days Present	.00	.00	.00	.00	.00	.00	.00	741.00
F Tot Eligible Days Present (D-E)	.00	.00	.00	.00	.00	.00	.00	15211.00
G Refined ADA (F/A)	.00	.00	.00	.00	.00	.00	.00	281.69
H Percent Attendance (%)	.00	.00	.00	.00	.00	.00	.00	95.25

Date Run: 11-1-2023 12:07 PM		A	verage Daily Atte	endance			Program ID	: SAT2300
Cnty-Dist: 117-903 Campus: 101 Track: ALL		08	Sanford Fritch 15-2023 To 11- Sch Year: 2	-01-2023			Page:	3 of 3
A Number of Days Taught Campus-Tracks	: 101-01 (54), 101-02 (	54)						
	EE	РК	KG	1	2	3	4	5
		<u> (1997) - 1977) -</u> 1	: <del></del> :			۵. ا	r <del>issa sense sense</del> t	
B Tot Days Membership - All Students	108.00	1299.00	2315.00	2310.00	2437.00	2665.00	2343.00	3270.00
C Tot Days Absent - All Students	18.00	72.00	98.00	160.00	99.00	101.00	105.00	142.00
D Tot Days Present - All Students (B-C)	90.00	1227.00	2217.00	2150.00	2338.00	2564.00	2238.00	3128.00
E Ineligible Days Present	0.00	741.00	0.00	0.00	0.00	0.00	0.00	0.00
F Tot Eligible Days Present (D-E)	90.00	486.00	2217.00	2150.00	2338.00	2564.00	2238.00	3128.00
G Refined ADA (F/A)	1.67	9.00	41.06	39.81	43.30	47.48	41.44	57.93
H Percent Attendance (%)	83.33	94.46	95.77	93.07	95.94	96.21	95.52	95.66
	6	7	8	9	10	11	12	Total
B Tot Days Membership - All Students	.00	.00	.00	.00	.00	.00	.00	16747.00
C Tot Days Absent - All Students	.00	.00	.00	.00	.00	.00	.00	795.00
D Tot Days Present - All Students (B-C)	.00	.00	.00	.00	.00	.00	.00	15952.00
E Ineligible Days Present	.00	.00	.00	.00	.00	.00	.00	741.00
F Tot Eligible Days Present (D-E)	.00	.00	.00	.00	.00	.00	.00	15211.00
G Refined ADA (F/A)	.00	.00	.00	.00	.00	.00	.00	281.69
H Percent Attendance (%)	.00	.00	.00	.00	.00	.00	.00	95.25



# Happenings

• OCTOBER 23-27	NC
<b>RED RIBBON WEEK</b>	•
• OCTOBER 23	NC
WRITING UIL @ SFE	•
• OCTOBER 26	NC
SOCIAL STUDIES NIGHT @6:00 P.M.	•
• OCTOBER 27	NC
<b>KINDER PUMPKIN CARVING @1:15</b>	•
• OCTOBER 31	NC
<b>COSTUME PARADE @ 8:30</b>	•

OVEMBER 9 • 3RD GRADE VETERAN'S PROGRAM @ 6:00



- **OVEMBER 10**
- ABC BREAKFAST FOR KINDER IN LIBRARY @8:00 A.M.
- **OVEMBER 14**
- STAFF THANKSGIVING FEAST
- **OVEMBER 15**
- THANKSGIVING FEAST PREK, KINDER, 3RD, 4TH
- **OVEMBER 16**
- THANKSGIVING FEAST 1ST, 2ND, 5TH
- HOLD IN PLACE DRILL @ 2:00
- **NOVEMBER 17** 
  - UIL @ FPC

### **1st Grade Math**

sing Standard: 70			sion: 000 Date: 10/26/2023	
		rage Score: 69		
		Tage Score. 09		
Passing S	Standard			
Passed	Criteria	Students	Percent	
Yes	>= 70%	9	60%	
No	< 70%	6	40%	
nancing standa	I I I			
bassing standa	u is 70%			
TAAR P	erformance	e Standard	s 🔰 🔍	
Standard	Criteria	Students	Percent	
Aasters	>= 90%	0	0%	
Meets	>= 80% < 90%	3	20%	
Approaches	>= 70% < 80%	6	40%	
Below	< 70%	6	40%	
			CeV .	
STAAR perform	ance standards are	defined in the test		
			e Standards	
Cumulativ Standard	/e STAAR	Performan	e Standards	
Standard Masters	/e STAAR	Performan Students	e Standards	
Cumulativ	/e STAAR Criteria >= 90%	Performan Students 0	Percent	

### **1st Grade Reading**

#### **TEKScore Performance Summary** for SANFORD-FRITCH EL

English Language Arts Grade: 01 Language: English Version: 002 Date: 11/1/2023 Standard: 70% Description: Reading - 2nd 6 weeks

: 41 Passed: 28 (68%) Average Score: 79

#### ssing Standard

Passed	Criteria	Students	Percent
es	>= 70%	28	<mark>68%</mark>
o	< 70%	13	32%

sing standard is 70%

### AAR Performance Standards

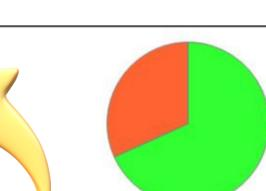
Standard	Criteria	Students	Percent
asters	>= 85%	21	51%
eets	>= 74% < 85%	7	17%
pproaches	>= 50% < 74%	13	32%
elow	< 50%	0	0%

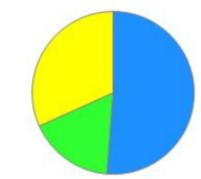
AR performance standards are defined in the test key

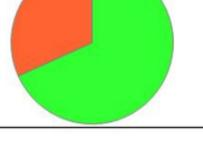
#### mulative STAAR Performance Standards

Standard	Criteria	Students	Percent
asters	>= 85%	21	<mark>51%</mark>
eets	>= 74%	28	68%
pproaches	>= 50%	41	100%
elow	< 50%	0	0%

AR performance standards are defined in the test key









EN.01.002.E

