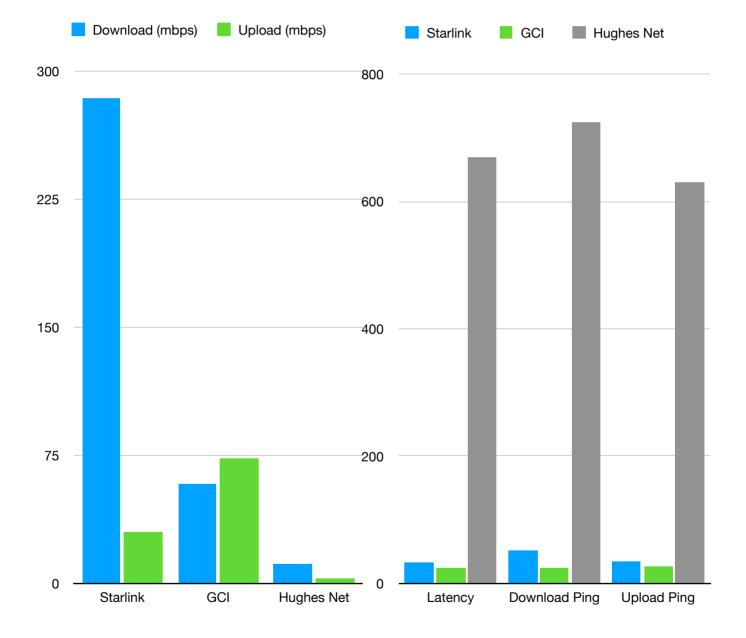
SpeedStarlinkGCIHughes NetDownload (mbps)28458111Upload (mbps)307333

Latency

	Starlink	GCI	Hughes Net
Latency	33	23	670
Download Ping	51	23	724
Upload Ping	34	27	630



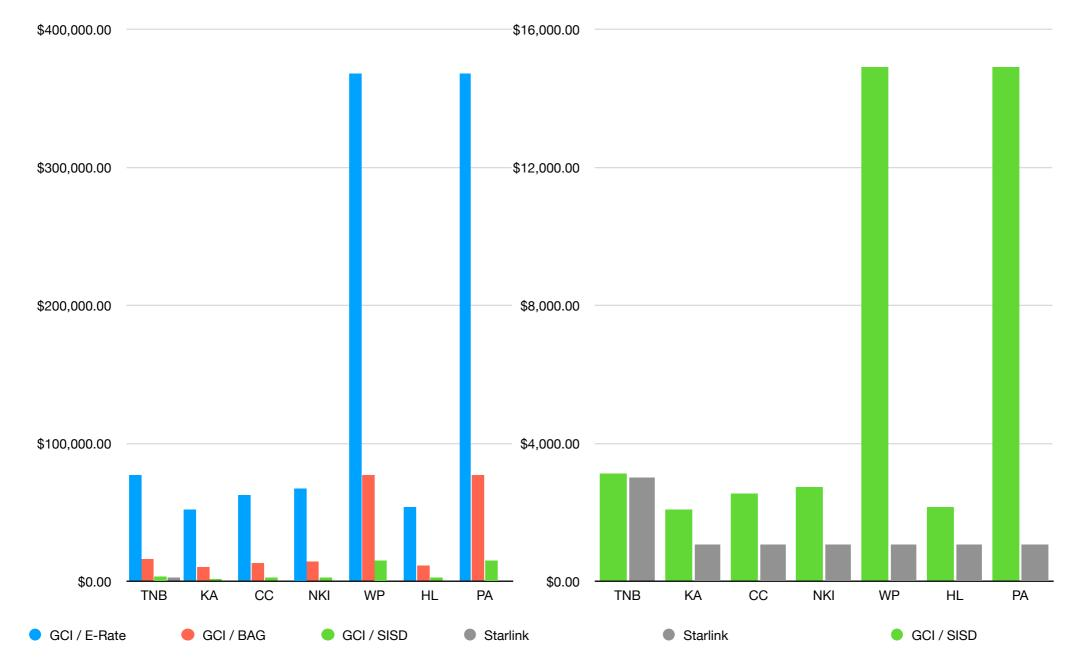
This year only /	Cannot be done next year
------------------	--------------------------

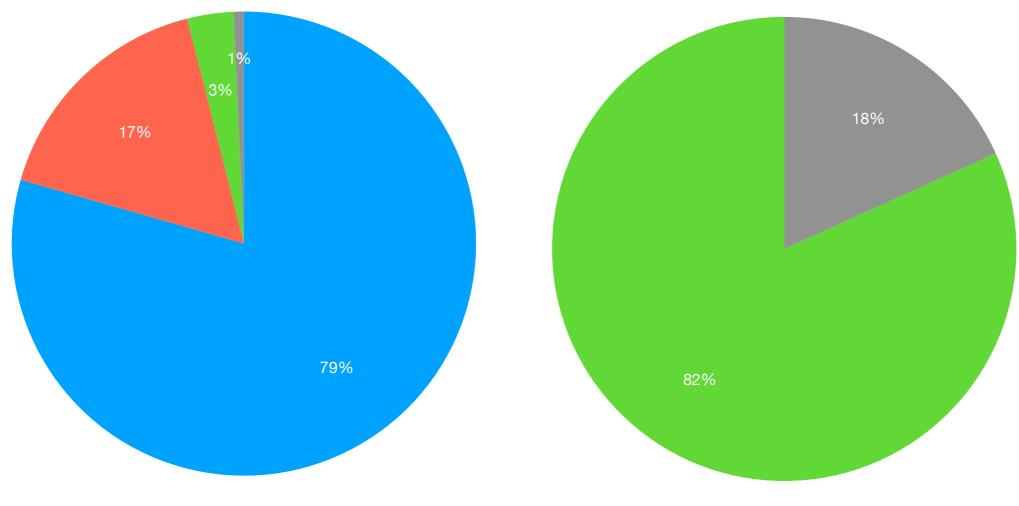
	GCI / Total	GCI / E-Rate	GCI / BAG	GCI / SISD	Starlink
TNB	\$96,272.46	\$77,017.97	\$16,131.69	\$3,122.80	\$3,000.00
KA	\$64,585.07	\$51,668.06	\$10,822.06	\$2,094.95	\$1,080.00
CC	\$78,632.59	\$62,906.07	\$13,175.91	\$2,550.61	\$1,080.00
NKI	\$84,246.45	\$67,397.16	\$14,116.58	\$2,732.71	\$1,080.00
WP	\$459,667.23	\$367,733.23	\$77,023.76	\$14,910.24	\$1,080.00
HL	\$66,838.35	\$53,470.68	\$11,199.63	\$2,168.04	\$1,080.00
PA	\$459,667.23	\$367,733.23	\$77,023.76	\$14,910.24	\$1,080.00
Total	\$1,309,909.38	\$1,047,926.40	\$219,493.39	\$42,489.59	\$9,480.00

GCI / E-Rate GCI / BAG GCI / SISD Starlink

GCI / SISD

Starlink





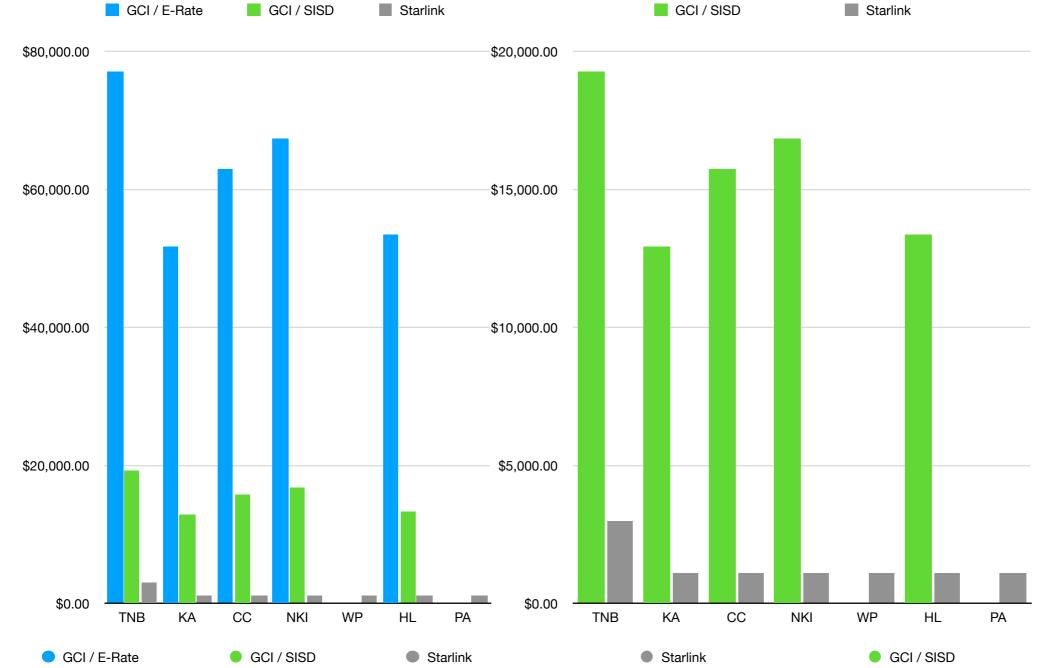
1

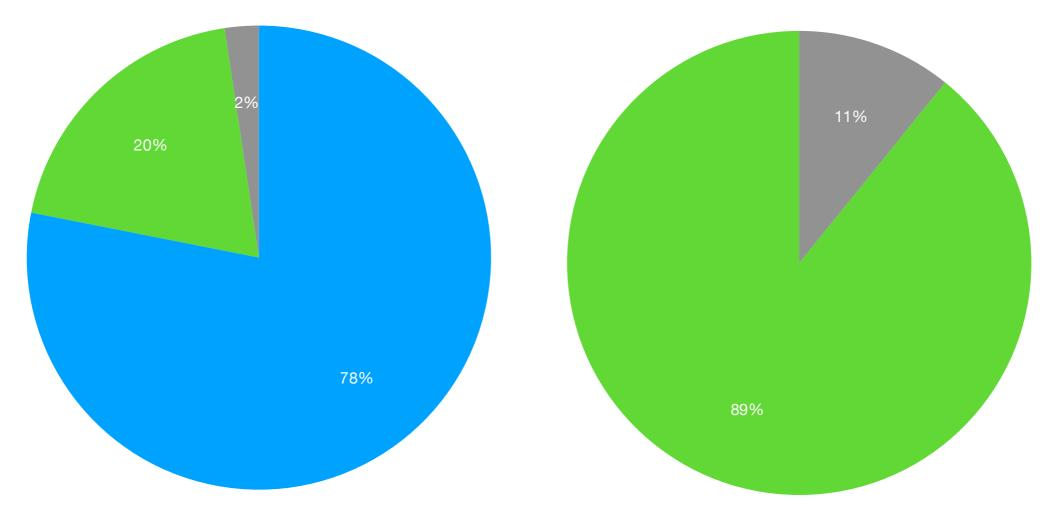
E-Rate for Non-Microwave sites

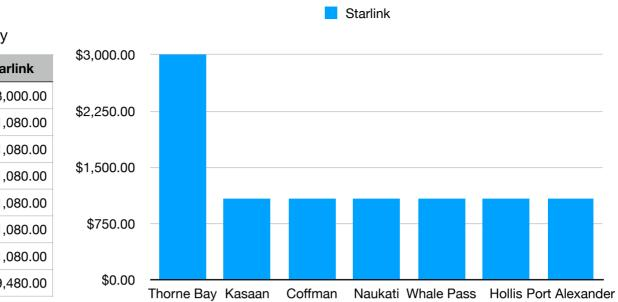
	GCI / Total	GCI / E-Rate	GCI / BAG	GCI / SISD	Starlink
TNB	\$96,272.46	\$77,017.97	\$0.00	\$19,254.49	\$3,000.00
KA	\$64,585.07	\$51,668.06	\$0.00	\$12,917.01	\$1,080.00
CC	\$78,632.59	\$62,906.07	\$0.00	\$15,726.52	\$1,080.00
NKI	\$84,246.45	\$67,397.16	\$0.00	\$16,849.29	\$1,080.00
WP	\$0.00	\$0.00	\$0.00	\$0.00	\$1,080.00
HL	\$66,838.35	\$53,470.68	\$0.00	\$13,367.67	\$1,080.00
PA	\$0.00	\$0.00	\$0.00	\$0.00	\$1,080.00
Total	\$390,574.92	\$312,459.94	\$0.00	\$78,114.98	\$9,480.00



GCI / SISD Starlink GCI / SISD







Starlink Only

	Starlink
Thorne Bay	\$3,000.00
Kasaan	\$1,080.00
Coffman	\$1,080.00
Naukati	\$1,080.00
Whale Pass	\$1,080.00
Hollis	\$1,080.00
Port Alexander	\$1,080.00
Total	\$9,480.00