

## Greenbush Middle River Public School District

Truth-in-Taxation for School Taxes
Payable in **2022**School Board Agenda item
7:30 pm ~ December 20, 2021
Greenbush Middle River
School Library




# Schedule of Events in Approval of School District's 2021 (Payable 2022) Tax Levy

September 8: MDE prepared and distributed first draft of levy limit report setting maximum authorized levy











## Truth in Taxation: School Board Agenda Item



- School District is required to present information on:
  - the budget for the current school year...
  - The proposed property tax levy, including:
- \* The increase/decrease over the previous year;
- \* Specific purpose(s) and reason(s) for which taxes are being increased /decreased.
- Allow for public comment(s)



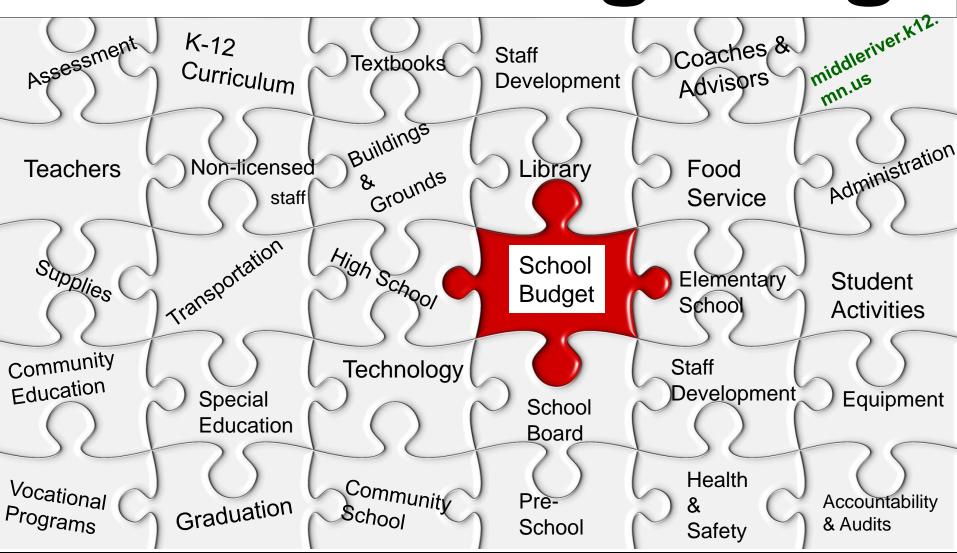
### 2021 – 2022 Budget

 All School District's budgets are divided into separate funds, as required by law.
 For the GMR School District, Six (6) funds:

- 2. Food Service Fund ...... 02 fund
- 3. Community Service Fund...... 04 fund
- 4. Building Construction Fund (Capital) .. 06 fund
- 5. Debt Service Fund ...... 07 fund
- 6. Trust & Agency Fund ...... 09 fund



## School Budgeting





#### GREENBUSH MIDDLE RIVER SCHOOL DISTRICT NO. 2683

#### 2021 - 2022 REVISED BUDGET

(\$219,325)

#### REVENUE

FUND 01 - General	\$3,976,902
FUND 02 - Food Service	182,550
FUND 04 - Community Ed	62,703
FUND 07 - Debt Service	66,400
FUND 08 - Scholarships	1,300
FUND 21 - Student Activity	151,850
TOTAL DEVENUE ALL SUNDS	\$4.441.70E
TOTAL REVENUE ALL FUNDS	\$4,441,705
EXPENDITURE	
FUND 01 - General	\$4,236,923
FUND 02 - Food Service	182,202
FUND 04 - Community Ed	27,580
FUND 07 - Debt Service	61,275
FUND 08 - Scholarships	1,300
FUND 21 - Student Activity	151,750
TOTAL EXPENDITURE ALL FUNDS	\$4,661,030

Based on 223 enrollment 8/2/2021 Special School Board Meeting

DIFFERENCE



2021 – 2022 GMR estimated School Budget

The 2021-2022 Budget reflects a Fall 2015 voter approved operating referendum;

The 2021-2022 Budget reflects State authorization of the school board to levy up to \$724 per pupil unit [LOR]

The 2021-2022 Budget reflects a Fall 2005 voter approved Bond Referendum for building (HVAC) improvements;

The 2021-2022 Budget reflects a 2016 refinancing of the Fall 2005 voter approved Bond for building (HVAC) improvements;

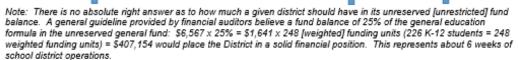
The 2021-2022 Budget reflects a deficit reduction plan that included closure of the Middle River School site effective with the 2018-2019 school year.

The 2021-2022 Budget reflects a deficit reduction plan approved by the school board in March 2021. Estimated reductions of \$451,000 were implemented effective July 1, 2021.

The 2021-2022 Budget reflects: an decrease of 17 students from the previous year and an increase of 2% in the State basic general education formula. The 2021-2022 school budget needs to reflect salary and benefits of year #1 of a two year Agreement between licensed teachers and Year #2 of a two year Agreement between non-licensed employees (the two largest employee groups) as well as other employee groups.

#### GREENBUSH MIDDLE RIVER SCHOOL DISTRICT

	State Aid General	Percent funding	Greenbush Middle	Unreserved	
School Year	Education Formula	increase over	River School District	[unassigned]	
	Allowance	previous year FALL enrollment		General	
				Fund Balance (final	
				audit)	
1996-97	\$3,505				
1997-98	\$3,581				
1998-99	\$3,530				
1999-00	\$3,740				
2000-01	\$3,964		464	\$370,564	
2001-02	\$4,068		455	\$522,520	
2002-03	\$4,601		462	\$610,675	
2003-04	\$4,601	0%	459	\$737,831	
2004-05	\$4,601	0%	473	\$999,976	
2005-06	\$4,783	4%	474	\$1,456,633	
2006-07	\$4,974	4%	477	\$1,673,426	
2007-2008	\$5,074	2%	480	\$1,930,121	
2008-2009	\$5,124 + 51" = \$5,175	1% + 1%" = 2%	470	\$2,032,994	
2009-2010	\$5,124	0%	452	\$2,035,316	
2010-2011	\$5,124	0%	436	\$1,962,475	
2011-2012	\$5,174	1%	419	\$1,869,037	
2012-2013	\$5,224	1%	444	\$1,832,245	
2013-2014	\$5,302	1.5%	426	\$1,660,869	
	. ,				
2044 2045	05 004 (: do-	1.5% +.5% 423		04 045 007	
2014-2015	\$5,831 (increase due	1.5% +.5%	423	\$1,645,227	
2014-2015	to changes in pupil	1.0% +.0%	423	\$1,040,227	
2014-2015		1.0% +.0%	423	\$1,040,227	
2014-2015	to changes in pupil weights)				
2014-2015	to changes in pupil weights) 2013-2014	2014-2015	2015-2016	2021-2022	
2014-2015	to changes in pupil weights)  2013-2014  Grade Funding	<u>2014-2015</u> Grade Funding		2021-2022 Grade Funding	
	to changes in pupil weights) 2013-2014	2014-2015	2015-2016 Grade Funding Weight	2021-2022	
Per pupil	to changes in pupil weights)  2013-2014  Grade Funding Weight	<u>2014-2015</u> Grade Funding	2015-2016 Grade Funding Weight K-61.0	2021-2022 Grade Funding Weight	
Per pupil [weighted]	to changes in pupil weights)  2013-2014  Grade Funding Weight  Grade K	2014-2015 Grade Funding Weight	Grade Funding Weight  K-61.0 Grade K to 6 190	2021-2022 Grade Funding	
Per pupil [weighted] funding.	to changes in pupil weights)  2013-2014 Grade Funding Weight Grade K	2014-2015 Grade Funding Weight K-61.0	2015-2016 Grade Funding Weight K-61.0	2021-2022 Grade Funding Weight  K-61.0 Grade K to 6 115	
Per pupil [weighted] funding. Historical	to changes in pupil weights)  2013-2014 Grade Funding Weight Grade K	2014-2015 Grade Funding Weight K-6	2015-2016 Grade Funding Weight  K-61.0 Grade K to 6 190 (Elem. Funding Units)	2021-2022 Grade Funding Weight  K-61.0 Grade K to 6 115	
Per pupil [weighted] funding.	to changes in pupil weights)  2013-2014 Grade Funding Weight Grade K	2014-2015 Grade Funding Weight  K-81.0 Grade K to 6 201 (Elem. Funding Units) 7-121.2	2015-2016 Grade Funding Weight  K-6	Grade Funding Weight  K-81.0 Grade K to 6 115 (Elem. Funding Units)	
Per pupil [weighted] funding. Historical	to changes in pupil weights)  2013-2014 Grade Funding Weight Grade K	2014-2015 Grade Funding Weight  K-81.0 Grade K to 6 201 (Elem. Funding Units) 7-121.2 Grade 7-12266	2015-2016 Grade Funding Weight  K-61.0 Grade K to 6 190 (Elem. Funding Units)  7-121.2 Grade 7-12252	2021-2022 Grade Funding Weight  K-81.0 Grade K to 6 115 (Elem. Funding Units)	
Per pupil [weighted] funding. Historical	to changes in pupil weights)  2013-2014 Grade Funding Weight Grade K	2014-2015 Grade Funding Weight  K-6	2015-2016 Grade Funding Weight  K-6	2021-2022 Grade Funding Weight  K-6	
Per pupil [weighted] funding. Historical	to changes in pupil weights)  2013-2014 Grade Funding Weight Grade K	2014-2015 Grade Funding Weight  K-6	2015-2016 Grade Funding Weight  K-61.0 Grade K to 6 190 (Elem. Funding Units)  7-121.2 Grade 7-12 252 (H.5. Funding Units)	2021-2022 Grade Funding Weight  K-6	
Per pupil [weighted] funding. Historical	to changes in pupil weights)  2013-2014 Grade Funding Weight Grade K	2014-2015 Grade Funding Weight  K-6	2015-2016 Grade Funding Weight  K-6	2021-2022 Grade Funding Weight  K-81.0 Grade K to 6 115 (Elem. Funding Units)  7-1212 Grade 7-12133 (H.5. Funding Units) K-1215 + 133 = 248	
Per pupil [weighted] funding. Historical Perspective	to changes in pupil weights)  2013-2014 Grade Funding Weight Grade K	2014-2015 Grade Funding Weight  K-81.0 Grade K to 6 201 (Elem. Funding Units) 7-121.2 Grade 7-12266 (H.5. Funding Units) K-12201 + 266 = 467 (Total) Funding Units)	2015-2016 Grade Funding Weight  K-6	2021-2022 Grade Funding Weight  K-81.0 Grade K to 6 115 (Elem. Funding Units)  7-121.2 Grade 7-12133 (H.5. Funding Units) K-12115 + 133 = 248 (Total) Funding Units)	
Per pupil [weighted] funding. Historical	to changes in pupil weights)  2013-2014 Grade Funding Weight Grade K	2014-2015 Grade Funding Weight  K-6	2015-2016 Grade Funding Weight  K-6	2021-2022 Grade Funding Weight  K-81.0 Grade K to 6 115 (Elem. Funding Units)  7-1212 Grade 7-12133 (H.5. Funding Units) K-1215 + 133 = 248	
Per pupil [weighted] funding. Historical Perspective	to changes in pupil weights)  2013-2014 Grade Funding Weight Grade K	2014-2015 Grade Funding Weight  K-81.0 Grade K to 6 201 (Elem. Funding Units) 7-121.2 Grade 7-12266 (H.S. Funding Units) K-12201 + 266 = 467 (Total) Funding Units) +\$117 or 2% +\$119 or 2%	2015-2016 Grade Funding Weight  K-6	2021-2022 Grade Funding Weight  K-81.0 Grade K to 6 115 (Elem. Funding Units)  7-1212 Grade 7-12133 (H.5. Funding Units) K-12115 + 133 = 248 (Total) Funding Units) \$1,576,546 \$1,186,984	
Per pupil [weighted] funding. Historical Perspective 2015-2016 2018-2017 2017-2018	to changes in pupil weights)  2013-2014 Grade Funding Weight Grade K	2014-2015 Grade Funding Weight  K-81.0 Grade K to 6 201 (Elem. Funding Units) 7-1226 (H.S. Funding Units) K-12201 + 266 = 467 (Total) Funding Units) +\$117 or 2% +\$119 or 2% +\$121 or 2%	2015-2016 Grade Funding Weight  K-6	2021-2022 Grade Funding Weight  K-81.0 Grade K to 6 115 (Elem. Funding Units)  7-12 1.2 Grade 7-12 133 (H.5. Funding Units) K-12115 + 133 = 248 (Total) Funding Units) \$1,576,548 \$1,186,984 \$705,373	
Per pupil [weighted] funding. Historical Perspective 2015-2016 2016-2017 2017-2018 2018-2019	to changes in pupil weights)  2013-2014 Grade Funding Weight Grade K	2014-2015 Grade Funding Weight  K-81.0 Grade K to 6 201 (Elem. Funding Units) 7-1226 (H.5. Funding Units) K-12201 + 266 = 467 (Total) Funding Units)  +\$117 or 2% +\$119 or 2% +\$121 or 2% +\$121 or 2%	2015-2016 Grade Funding Weight  K-6	2021-2022 Grade Funding Weight  K-81.0 Grade K to 6 115 (Elem. Funding Units)  7-1212 Grade 7-12133 (H.5. Funding Units) K-12115 + 133 = 248 (Total) Funding Units) \$1,576,546 \$1,186,984	
Per pupil [weighted] funding. Historical Perspective 2015-2016 2018-2017 2017-2018	to changes in pupil weights)  2013-2014 Grade Funding Weight Grade K	2014-2015 Grade Funding Weight  K-81.0 Grade K to 6 201 (Elem. Funding Units) 7-1226 (H.S. Funding Units) K-12201 + 266 = 467 (Total) Funding Units) +\$117 or 2% +\$119 or 2% +\$121 or 2%	2015-2016 Grade Funding Weight  K-6	2021-2022 Grade Funding Weight  K-8	
Per pupil [weighted] funding. Historical Perspective 2015-2016 2016-2017 2017-2018 2018-2019 2020-2021	to changes in pupil weights)  2013-2014 Grade Funding Weight Grade K	2014-2015 Grade Funding Weight  K-8	2015-2016 Grade Funding Weight  K-6	2021-2022 Grade Funding Weight  K-8	
Per pupil [weighted] funding. Historical Perspective 2015-2018 2018-2017 2017-2018 2018-2019 2019-2020	to changes in pupil weights)  2013-2014 Grade Funding Weight Grade K	2014-2015 Grade Funding Weight  K-81.0 Grade K to 6 201 (Elem. Funding Units)  7-12 1.2 Grade 7-12 266 (H.5. Funding Units) K-12201 + 266 = 467 (Total) Funding Units)  +\$117 or 2% +\$119 or 2% +\$121 or 2% +\$124 or 2% +\$126 or 2%	2015-2016 Grade Funding Weight  K-6	2021-2022 Grade Funding Weight  K-8	



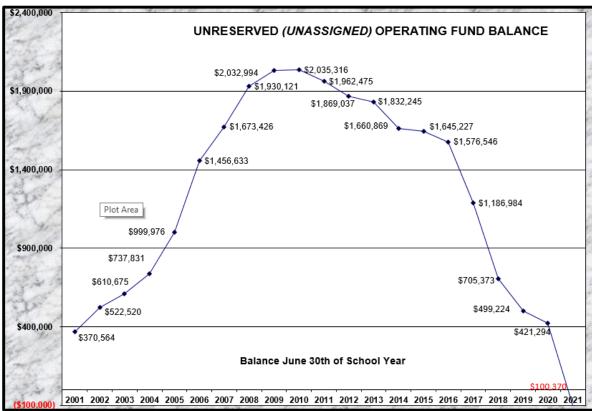
Information Source: Minnesota Association of School Business Officials & District Financial Auditor



June 30th of Budget Year	General Fund Balance [unrestricted or unassigned]	Percent Change over Previous Year	K -12 Enrollment
2001	\$370,564		464
2002	\$522,520	41%	455
2003	\$610,675	17%	462
2004	\$737,831	21%	459
2005	\$999,976	36%	473
2006	\$1,456,633	46%	474
2007	\$1,673,426	15%	477
2008	\$1,930,121	15%	480
2009	\$2,032,994	5%	470
2010	\$2,035,316	0%	452
2011	\$1,962,475	-4%	436
2012	\$1,869,037	-5%	419
2013	\$1,832,245	-2%	444
2014	\$1,660,869	-9%	426
2015	\$1,645,227	-1%	423
2016	\$1,576,546	-4%	400
2017	\$1,186,984	-25%	387
2018	\$705,373	-41%	323
2019	\$499,224	-29%	279
2020	\$421,294	-16%	271
2021	(\$100,730)	-124%	243

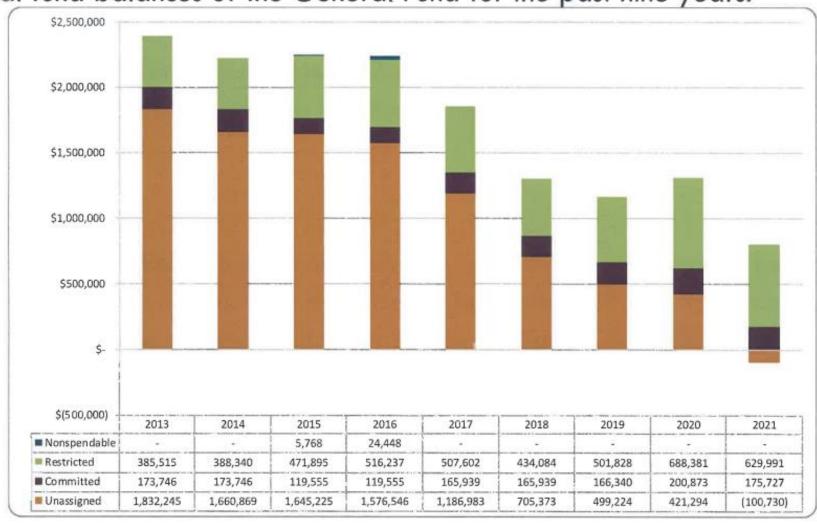
Source: School District Financial Audit statements



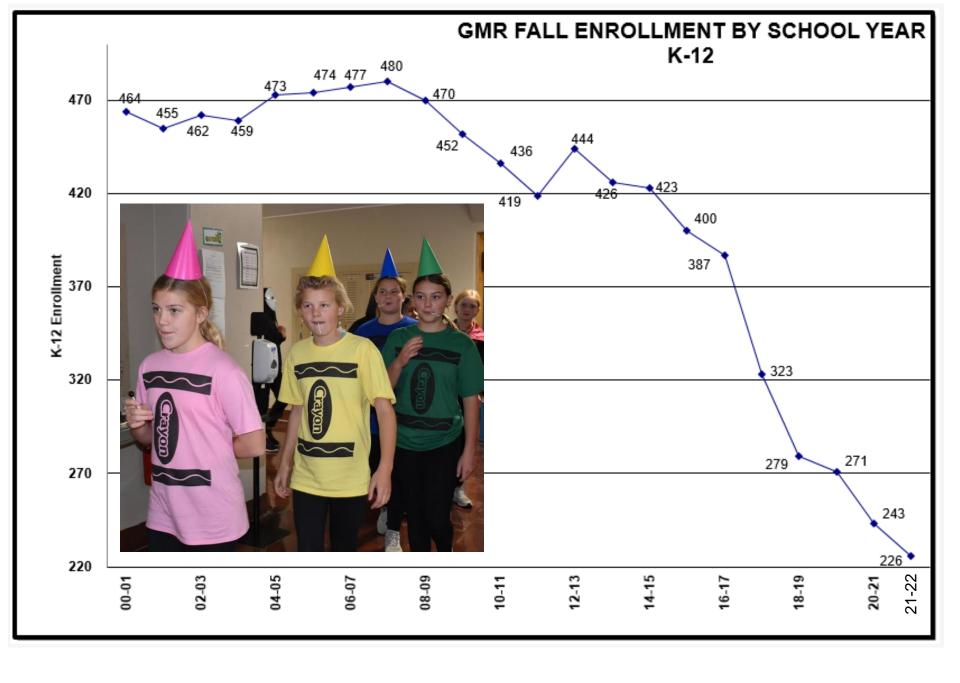


#### **TOTAL FUND BALANCES**

Total fund balances of the General Fund for the past nine years:



Source: 2020-2021 Financial Audit



## **B.** Property Tax Background

- Every owner of taxable property pays property taxes to the various "taxing jurisdictions" (county, city, township, school district, etc.) in which the property is located.
- Each taxing jurisdiction sets its own levy, often based on limits in state law. County Auditor sends out bills, collects taxes from property owners, and distributes funds back to the taxing jurisdictions.



### **B. Property Tax Background**

School District Property Taxes

> Each school district (depending on size) may levy taxes in

nearly 30 different categories

"Levy Limits" (maximum levy amounts) for all categories are set either by:

State Law, or voter approval

The Minnesota Dept. of Ed.
 (MDE) calculates detailed
 levy limits for each district



## C. Proposed Levy Payable in 2022



Schedule of events in approval of the Greenbush Middle River School District's 2021 Payable 2022 tax levy are:

- Early Sept. Dept. of Education prepared and distributed first draft of levy limit worksheets
- > Sept. 2021 School Board approved "MAXIMUM" proposed levy amounts.
- November 2, 2021 Special School Election: GMR School District Voters approved two ballot questions by:
  - (#1) renewal of expiring referendum of \$506.05 [948 YES 350 NO];
  - (#2) approval of an additional \$700 per pupil operating referendum

[904 YES 397 NO];.

- Mid-November Roseau, Marshall County and Kittson County sent out "Proposed Property Tax Statements"
- December 20 School Board Agenda item on Proposed levy and thereafter certify final Payable 2022 school tax levy amounts

#### **Proposed Levy Payable in 2022**

## Greenbush Middle River Public Schools (page 30 of 39 of Levy Limitation Report) Comparison of Proposed Tax Levy Payable in 2022 to Actual Levy Payable in 2021

FUND Levy Category	Actual Levy	Proposed Levy	Change	Percent
General Fund	Payable in 2021	Payable in 2022		Change
Voter Approved Referendum  Board Approved Referendum				
Equity				
Operating Capital				
Health & Safety (Long Term	\$361,699.16	\$496,718.73	\$135,019.57	37.33%
Facilities Maintenance [LTFM]				
Other Levies (eg: Safe Schools, Career & Technical Ed. Levy)				
Total, General Fund				
Community Service Fund				
Basic Community Education				
Early Childhood Family Education	\$32,179.58	\$30,424.56	-(\$1,755.02)	-5.45%
Other Levies (eg: School Readiness) Total Community Service Fund				
Total Community Convice Fund				
Debt Service Fund				
Voter Approved Debt Service	\$42,132.03	\$43,096.66	\$964.63	2.29%
Total, Debt Service Fund				
Total Levy, All Funds	\$436,010.37	\$570,239.95	\$134,229.18	30.79%

## FACTORS AFFECTING PROPOSED TAXES FOR GMR School District

Total tax levy in 2022 is *increasing* \$134,229.18

### Affecting all levies:

- Changes in total property valuation increased (or decreased) in the district (ie: Tax base)
- Change in individual property valuation
- Due to changes in enrollment
- Due to changes in state aid formula (aid calculations)
   eg: Long Term Facilities Maintenance
- Voter Approved Special School Operating Referendum Election on Nov. 2, 2021
- Refunding of previously issued Bonds in 2016 thereby reducing debt service levy



### C. Explanation of Levy Changes

- Category: Debt Service Levy
- Total levy in this category increased by \$964.63 or 2.29% from Payable 2021
- Use of Funds: Principal and Interest payments on the District's building bonds approved by voters in 2005
- Reason for increase: Property Valuations increased over the previous year, therefore more of a local effort (rather than state aid) is expected to service the debt.
- In 2005 the Greenbush Middle River District refinanced its voter-approved School Construction bonds used for mechanical Heating, Ventilation, Air Conditioning (HVAC) improvements.
  - required to levy @ 105% of debt service payment amounts to cover delinquencies in tax collections. Since delinquencies are generally less than 5%, most districts gradually build up fund balances in debt service funds. Formulas in state law determine adjustments to tax levy for debt excess balances.

### **Explanation of Levy Changes**

- Category: General
- Total levy in this category increased by \$135,019.57 or 37.33% from Payable 2021
- Source of Funds:
  - Nov. 2 voter-approved renewal of 2005 referendum
  - Nov. 2 voter-approved \$700 per pupil referendum
  - state equalization aid
- Use of Funds: General Operating Expenses
- Reason for increase:
  - Each year, initial levies are based on estimates of enrollment, values and expenditures for future years.
- In later years, estimates are up-dated and levies are retroactively adjusted.



### **Explanation of Levy Changes**

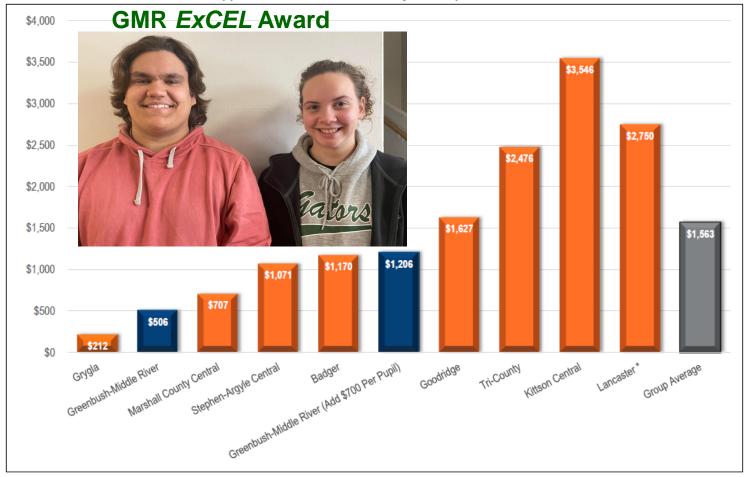
#### Category: Community Education

- ➤Total levy in this category decreased by \$1,755.02 or -5.45% from Payable 2021
- ➤ Source of Funds:
- ➤ Use of Funds: Community Education Programming
  - Early Childhood Family Education
  - After school Student and Adult enrichment classes
- Reason for decrease:
  Declining student enrollment trend



#### Greenbush - Middle River School District

Voter Approved Referendum Authority Per Pupil Unit FY 2021-22

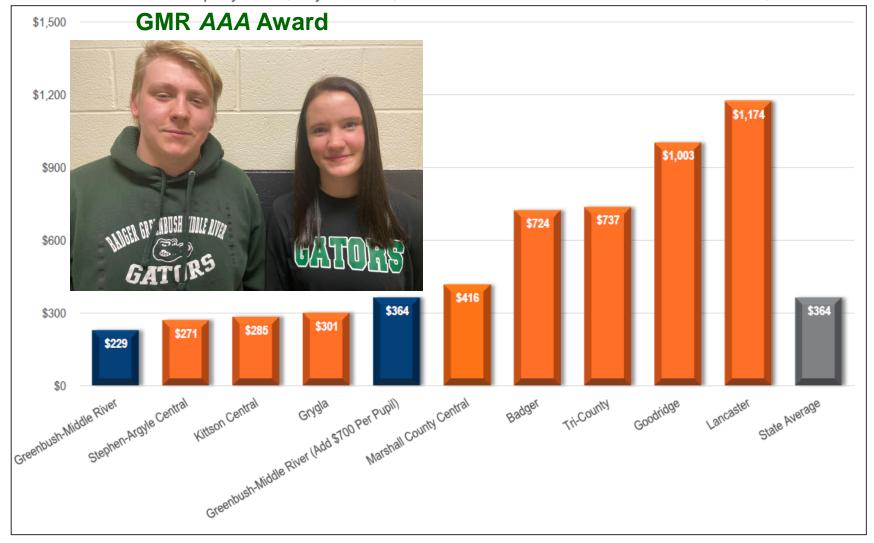


<sup>\*</sup> Authorities with voter approved annual inflationary adjustment Source: MDE Operating Referendum Phaseout July 2021



#### Greenbush - Middle River School District

Total School Property Taxes, Payable 2021, on a Home with an Estimated Market Value of \$100,000



Source: Pay 2021 School Tax Report



#### **FACTORS IMPACTING TAX CHANGE(S)**

#### **REMINDER:**

The percent increase for school taxes payable in 2022 does NOT mean everyone's taxes will go up that percentage amount. School taxes are based on various local factors and State tax classifications.

- Local Factors
- -Inflationary pressure on real estate market
- -Property improvements not previously taxed
- -Change in property assessment value
- -Change in property classification (eg: farm to residential)
- Voter-approved levy(ies)



## D. PUBLIC COMMENT(S) ON 2021 Payable 2022 School Tax Levy?

