School Improvement Plan Update Benjamin Middle School

• 2024/2025

Goal 1

To improve student achievement by looking at multiple quantitative and qualitative data points to measure the academic growth of our students and to promote continuous development of our schools

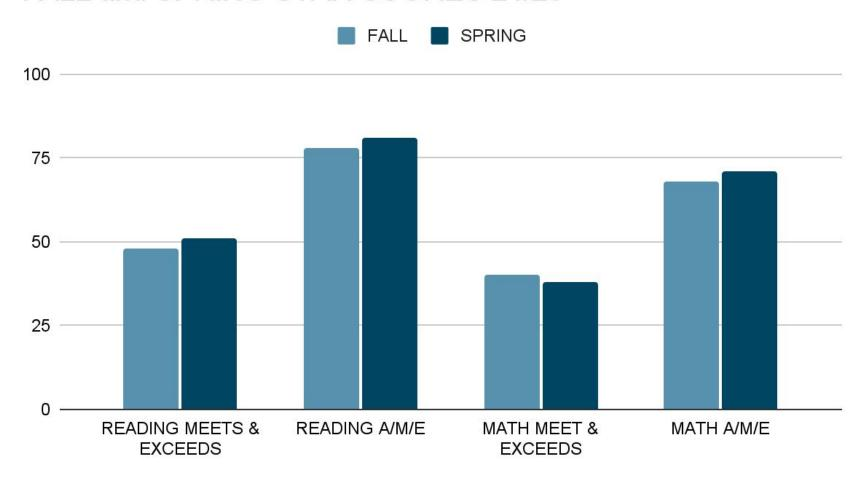
IAR & STAR

- To improve IAR and STAR scores overall by 3% in Reading and Math
- IAR Reading Met/Exceed (23/24)61% (87%)
- IAR Math Met/Exceed
 (23/24 45% (76%)

- using score reports to aim extra assistance
- Make sure students know scores
- Talk with students individually about scores/effort
- Not just low
- Practice tests /progress m

IAR Information Not Available Yet

FALL and SPRING STAR SCORES 24/25

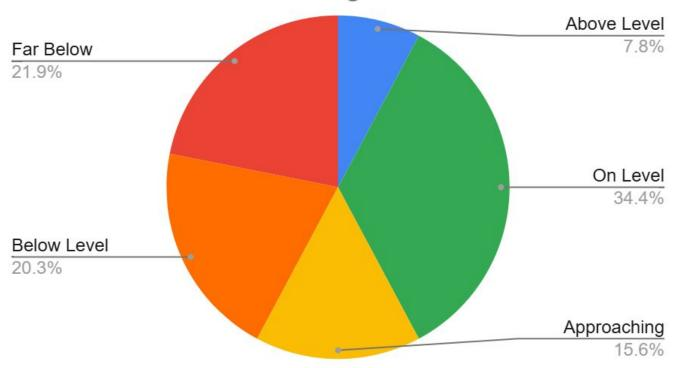


IAR SGP/HMH SGM

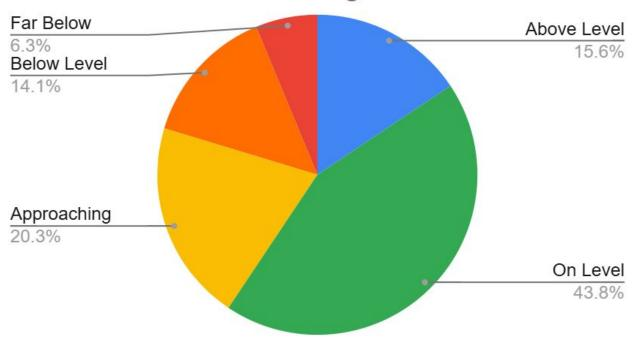
- To improve IAR SGP for EL and IEP students
- To improve SGM by 3%

- using individual IAR scores
- Talk with students about effort/using tools/taking time
- Telling students Fall and Winter SGM

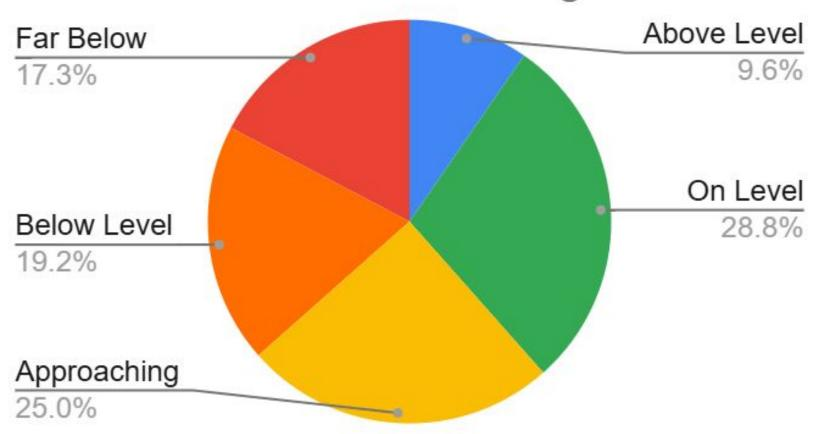
5th Grade BOY Percentage



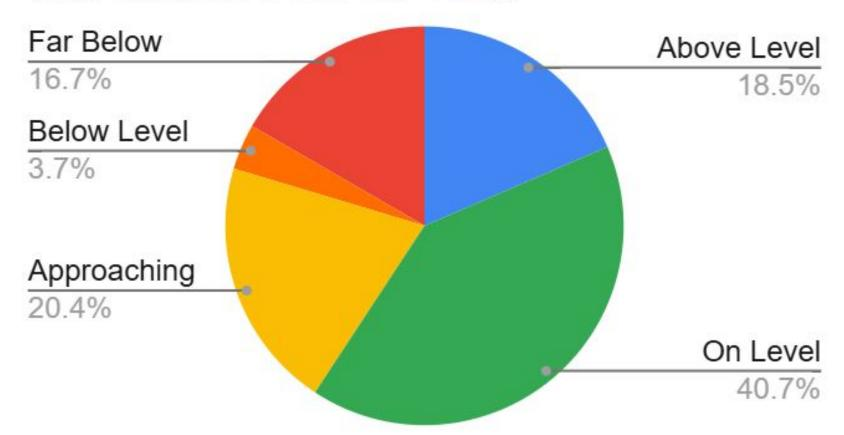
5th Grade EOY Percentage



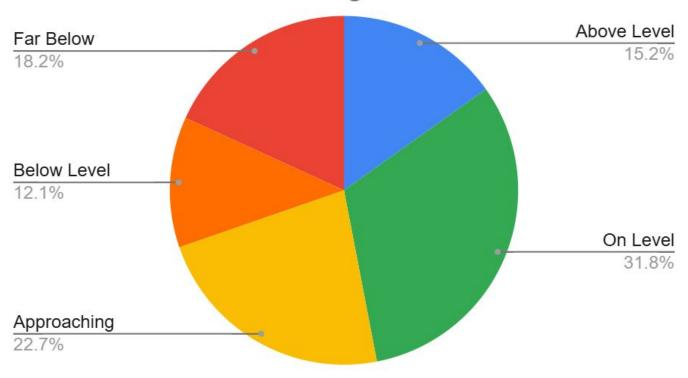
6th Grade BOY Percentage



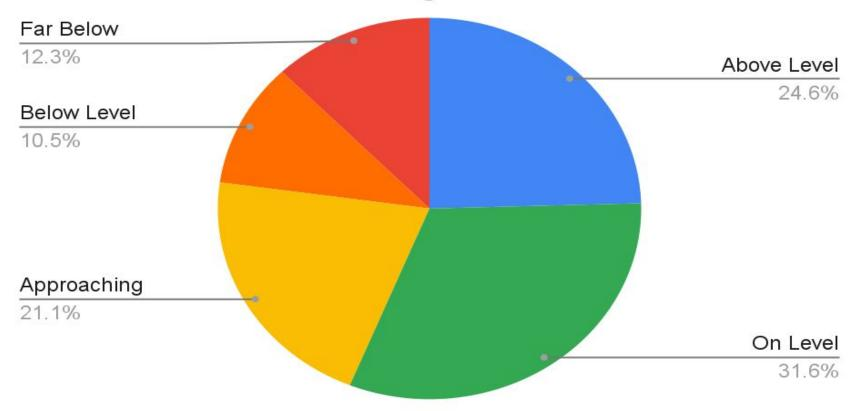
6th Grade End of Year



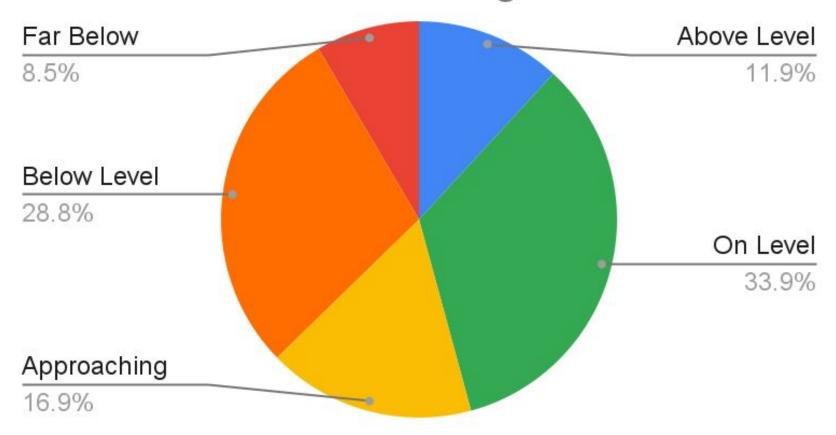
7th Grade BOY Percentage



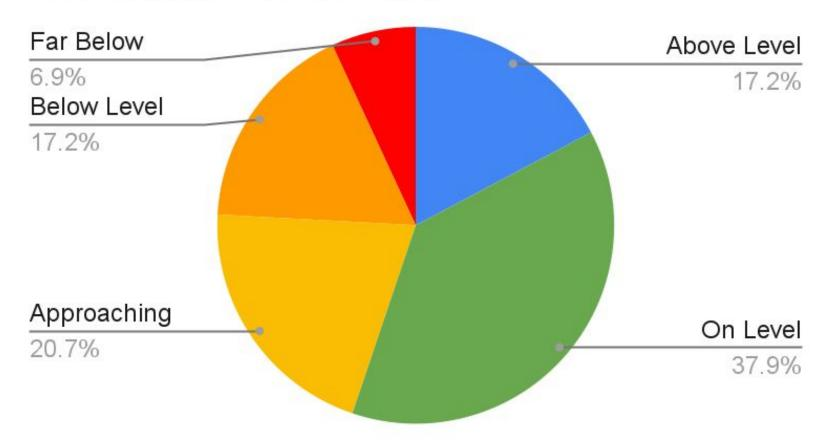
7th Grade EOY Percentage



8th Grade BOY Percentage



8th Grade End of Year



ISA & Student Growth

- To improve BMS 5th and 8th grade science scores on the ISA by 3%. (69%/81%)
- That all teachers on evaluation cycle showed at least 76% of their students achieving their student growth goal.

- ISA now under PAN
- Greg Webinar
- Practice test?
- Teacher- student growth plans
- Mid-point check

ISA Information Not Available Yet

100% of teachers reached their student growth goals.

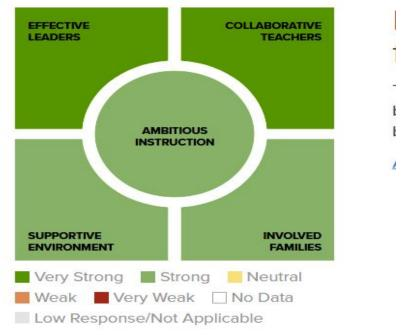
5Essentials Survey

- In the five areas measured by the 5 Essentials Survey Benjamin Middle School will improve from Strong to Very Strong in 2 of the 5 Areas.
- Achieved Very Strong In Effective Leaders and Collaborative Teachers

- Review last years data with staff
- Pinpoint areas of growth
- "Created Observation Day"
- Compliment students for last years
- Read question carefully

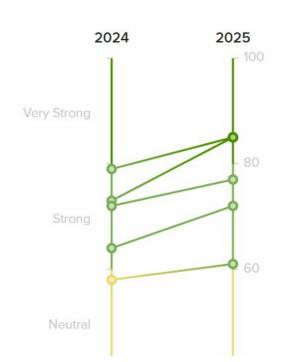
5 Essentials Survey Data Benjamin Middle

School



5 Essentials Survey Data Benjamin Middle School

How has performance changed since the last survey?



The 5Essentials	Change 🗜	Performance
Collaborative Teachers	+ 12	85 Very Strong
Supportive Environment	+ 8	72 Strong
Effective Leaders	+ 6	85 Very Strong
Involved Families	+ 5	77 Strong
Ambitious Instruction	+3	61 Strong

Goal 2

To analyze data that will help improve the social emotional well being and safety of our students and staff.

Relationship Data

interactions with hard to reach/underserved students. All students will be reviewed by staff and will list 5 categories of knowledge of students. Teachers will increase interaction with Identified students. Psychologists and Social Worker will also compile "Trusted adult" data and share with staff.

- Know your student staff meeting w/instructional coach
- Grade level follow up
- Todd/Nicole Trusted adult data shared
- Staff follow up on TA
- Instructional Coach follow up

Fish

Positive behavior will increase: Positive student behavior will be recognized with Fish slips, which in turn will be rewarded at the Fish Store. Increased participation by 7th and 8th grade teachers will increase buy-in from 7th and 8th grade students.

- Specials presentation
- Color coded slips
- Better prizes (guitar)
- Remind staff to pass out with specific praise
- Ice cream treat-PTA
- Save slips turned in

Fish Philosophy

Included interactive Fish discussion in my student presentation with all grade levels first week of school.

2024 2025

Moved to color coded Fish Slips

5th -424 Data TBD

Talked with teachers at staff learning meetings and grade level team meetings about increased recognition

7th -343

6th -219

8th -412

Secured better prizes (guitar)

PTA Ice Cream Partnership

Giving Back

 Community service and fundraising will be tracked and promoted for the 2024-2025 school year.

- NJHS/Student Council
- Concentrate on both service and fundraising
- Community Partnerships

Giving Back Data NJHS

2025 NJHS Statistics

Students in NJHS

73

Letters to Veterans

Service Hours (in school & outside of school)

597 hours

District events that received volunteer help

13 events

Money Raised

\$2,221.94

Board Games for Children's' Hospitals Collected

124 games

Total Raised for 2024-25

\$2,221.94



\$ 964.83



\$ 161.80



\$ 543.95



\$ 144.00



\$ 55.75



\$ 288.61

O1 American Cancer Society \$ 739.91

Mercy Home Chicago \$1,498.03

Feed My Starving Children \$68.81 Save the Children \$68.50

1 Thank you for your donations!

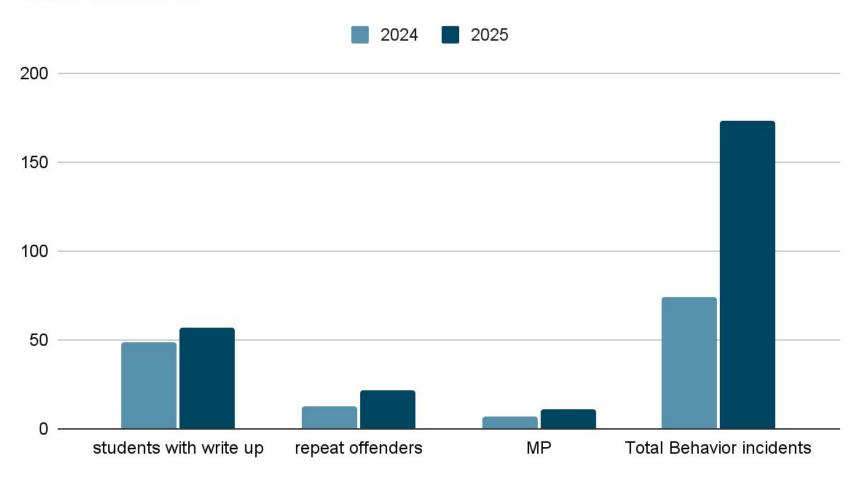
Behavior

 Student behavior incidents will decrease in the 2024-2025 school year.

> Student write-up data will be tracked and through behavioral support the amount of repeat offenders and modified programs will be reduced.

- Principal Talk PE
- Relationship Building
- Tracking write-ups
- Working with teams
- Todd/Nicole Root Causes
- WIABS
- BIM

BMS Behavior



Attendance

Attendance-student attendance will improve. Student attendance will be tracked and absences will be met with increased interventions/communication at earlier stages to reduce the amount of absences overall and reduce the amount of students with over 10 absences for the school year.

- Ms. Colburn and I weekly tracking
- Increased communication
- 3 levels of letters
- ROE Services
- Wellness Checks
- Doctors Notes
- Continued Research
- Tardy baseline data

Attendance Summary

120 letters were sent out.

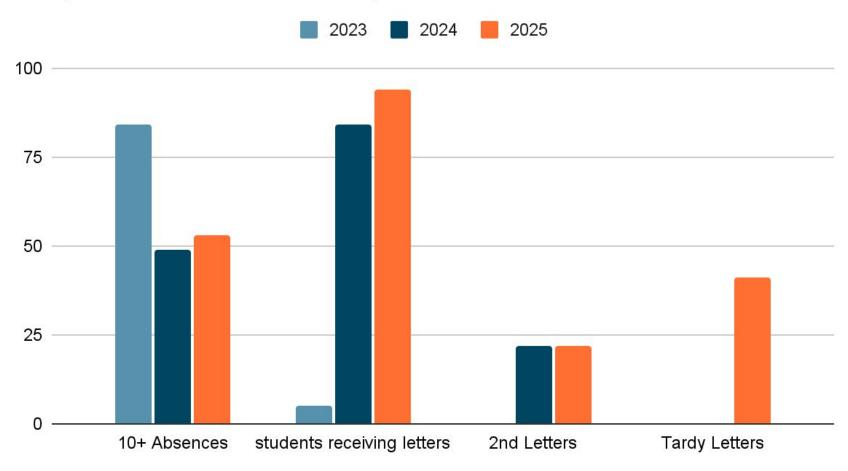
Twenty-two second letters were sent to families after they had missed an additional five days of attendance. The first of the "second letters" was sent on December 6th, 2024. A third letter was sent once the student had missed an additional five days for a total of fifteen or more school days. An additional four "third letters" were sent.

During the 2024-2025 school year, 53 students had missed 10 or more school days. During the 2023-2024 school year, 49 students had missed 10 or more school days. In comparison, the 2022-23 school year ended with 84 students missing 10 or more school days. These numbers represent 42% lower student absenteeism this school year with the current interventions then then previous year without invention.

Tardy Summary

In regards to tardies, in total, 41 letters were sent out. Seven second letters were sent to families after they had been late an additional five days. The first of the "second letters" was sent on October 29, 2025. A third letter was sent once the student had missed an additional five days for a total of fifteen or more school days. An additional four "third letters" were sent.

Benjamin Absence Summary



Safety

 School Safety will remain a top priority. The Reunification Plan will be updated and solidified.

- ALICE Refresher
- Continued discussion with Police/First Responders
- Common Language
- Met with G. John Morris (Wheaton Bible Facility)
- Brought Staff to Church
- Assigned Reunification Roles