
(3 day week) Primary Primary Intermediate Jr High Intermediate Jr High Intermediate Week of: Intermediate 1/13/25 - 1/17/25 La Primary Intermediate Jr High Intermediate Jr High Intermediate Jr High Intermediate Jr High Intermediate Intermediate Intermediate Intermediate Inte	.ast Week 603 564 265 201 168 1801 .ast Week 422 398 176 125 75 1196 .ast Week 1060	Breakfas This Week 422 398 176 125 75 1196 Breakfas This Week 1060 1160 3239 3275 Breakfas This Week 160 3203 3275 Breakfas This Week	Participation Rate 72.26% 32.84% 14.77% 15.82% 4.83% 28.10% 78.35% 72.35% 38.35% 16.91% 16.66% 5.86% 30.03% 74.25% 72.35% 73.35% 74.35% 72.35% 74.35% 74.35% 74.35% 74.35% 74.35% 74.35% 74.35% 74.35% 74.35% 74.35% 74.35% 74.35% 75% 75% 75% 75% 75% 75% 75% 75% 75% 7	Last Week 577 1253 919 577 1019 4345 Last Week 373 819 643 379 751 2965	Lunch This Week 373 819 643 779 751 2965 Lunch This Week 999 1972 1608 890 1972 1608 890 1812 7281 7281	Participation Rate 63.87% 67.57% 53.94% 47.97% 48.39% 56.35% 76.35%	Last Week 726 399 421 97 85 1728 1728 Last Week 507 344 344 344 93 62 1350	Dinner This Week 507 344 344 93 62 1350 Dinner This Week 1247 806 226 216 309 216 161 3322 Dinner	Participation Rate 86.82 27.56 28.86 11.77 4.12 31.83 9 Participation Rate 85.12 26.64 29.98 10.94 4.23 31.38	
1/7/25 - 1/10/25 (3 day week)LaPrimaryElementaryIntermediateJr HighHigh SchoolTotalWeek of:1/13/25 - 1/17/25LaPrimaryElementaryIntermediateJr HighHigh SchoolUtermediateJr HighLaTotalPrimaryLaPrimaryLaPrimaryLaPrimaryLaJr HighLaJrighLaPrimaryElementaryIntermediateJr HighHigh School	603 564 201 168 1801 .ast Week 422 398 176 125 75 1196	This Week 422 398 176 125 75 1196 Breakfas This Week 1060 1160 503 329 223 3275 Breakfas	Participation Rate 72.26% 32.84% 14.77% 15.82% 4.83% 28.10% 78.35% 72.35% 38.35% 16.91% 16.66% 5.86% 30.03% 74.25% 72.35% 73.35% 74.35% 72.35% 74.35% 74.35% 74.35% 74.35% 74.35% 74.35% 74.35% 74.35% 74.35% 74.35% 74.35% 74.35% 75% 75% 75% 75% 75% 75% 75% 75% 75% 7	577 1253 919 577 1019 4345 Last Week 373 819 643 379 751 2965	This Week 373 819 643 779 751 2965 Lunch This Week 999 1972 1608 890 1812 7281	Rate 63.87% 67.57% 53.94% 47.97% 48.39% 56.35% Participation Rate 68.19% 65.19% 54.05% 45.06% 47.62% 56.02%	726 399 421 97 85 1728 Last Week 507 344 93 62	This Week 507 344 344 93 62 1350 Dinner This Week 1247 806 892 216 161 3322	Rate 86.82 27.56 28.86 11.77 4.12 31.83 Participation Rate 85.12 26.64 29.98 10.94	
(3 day week)LaPrimaryIElementaryIIntermediateIJr HighIHigh SchoolIWeek of:I1/13/25 - 1/17/25LaPrimaryIElementaryIIntermediateIJr HighIHigh SchoolIUweek of:IJr HighIHigh SchoolI1/22/25 - 1/24/25LaPrimaryIElementaryIJr HighIJriday week)LaPrimaryIElementaryIIntermediateIJr HighIHigh SchoolIHigh SchoolIHigh SchoolI	603 564 201 168 1801 .ast Week 422 398 176 125 75 1196	422 398 76 125 75 1196 Breakfas This Week 1060 1160 503 329 223 3275 Breakfas	Rate 72.26% 32.84% 14.77% 15.82% 4.83% 28.10% t Participation Rate 72.35% 38.35% 16.91% 16.66% 5.86% 30.03% t Participation Factor 72.35% 38.35% 16.91% 16.66% 5.86% 30.03% t Participation	577 1253 919 577 1019 4345 Last Week 373 819 643 379 751 2965	373 819 643 379 751 2965 Lunch This Week 999 1972 1608 890 1812 7281	Rate 63.87% 67.57% 53.94% 47.97% 48.39% 56.35% Participation Rate 68.19% 65.19% 54.05% 45.06% 47.62% 56.02%	726 399 421 97 85 1728 Last Week 507 344 93 62	507 344 344 93 62 1350 Dinner This Week 1247 806 892 216 3822	Rate 86.82 27.56 28.86 11.77 4.12 31.83 Participation Rate 85.12 26.64 29.96 10.94	
Elementary Intermediate Jr High High School Total Week of: 1/13/25 - 1/17/25 La Primary Elementary Intermediate Jr High High School 1/13/25 - 1/17/25 La Primary Elementary Intermediate Jr High High School Yeek of: 1/22/25 - 1/24/25 (3 day week) Primary Elementary Intermediate Jr High High School	564 265 201 168 1801 .ast Week 422 398 176 125 75 1196 .ast Week	398 176 125 75 1196 Breakfas This Week 1060 1160 503 329 223 3275 Breakfas	32.84% 14.77% 15.82% 4.83% 28.10% t Participation Rate 72.35% 38.35% 16.91% 16.66% 5.86% 30.03% t Participation	1253 919 577 1019 4345 Last Week 373 819 643 379 751 2965	819 643 379 751 2965 Lunch This Week 999 1972 1808 890 1812 7281	67.57% 53.94% 47.97% 48.39% 56.35% Participation Rate 68.19% 65.19% 54.05% 45.06% 47.62% 56.02%	399 421 97 85 1728 Last Week 507 344 344 93 62	344 344 93 62 1350 Dinner This Week 1247 806 892 216 161 3322	27.5 28.8 11.7 4.1 31.8 Participatic Rate 85.1 26.6 29.9 10.9 4.2	
Intermediate Jr High Chool High School High School High Chool High Chool High Chool High School High School High School High School High Chool	265 201 168 1801 .ast Week 422 398 176 125 75 1196 .ast Week	176 125 75 1196 Breakfas This Week 1060 1160 503 329 223 3275 Breakfas	14.77% 15.82% 4.83% 28.10% t Participation Rate 72.35% 38.35% 16.91% 16.66% 5.86% 30.03% t Participation	919 577 1019 4345 Last Week 373 819 643 379 751 2965	643 379 751 2965 Lunch This Week 999 1972 1608 890 1812 7281	53.94% 47.97% 48.39% 56.35% Participation Rate 68.19% 65.19% 54.05% 45.06% 47.62% 56.02%	421 97 85 1728 Last Week 507 344 344 93 62	344 93 62 1350 Dinner This Week 1247 806 892 216 161 3322	28.8 11.7 4.1 31.8 Participatie Rate 85.1 26.6 29.9 10.9 4.2	
Jr High I High School I Total I Veek of: I III III III III IIII IIII IIII II	201 168 1801 .ast Week 422 398 176 125 75 1196 .ast Week	125 75 1196 Breakfas This Week 1060 1160 503 329 223 3275 Breakfas	15.82% 4.83% 28.10% t Participation Rate 72.35% 38.35% 16.91% 16.66% 5.86% 30.03% t Participation	577 1019 4345 Last Week 373 819 643 379 751 2965	379 751 2965 Lunch This Week 999 1972 1608 890 1812 7281	47.97% 48.39% 56.35% Participation Rate 68.19% 65.19% 54.05% 45.06% 47.62% 56.02%	97 85 1728 Last Week 507 344 344 93 62	93 62 1350 Dinner This Week 1247 806 892 216 161 3322	11.7 4.1 31.8 Participatie Rate 85.1 26.6 29.9 10.9 4.2	
High School Total Total Total Week of: 1/13/25 - 1/17/25 La Primary Elementary Intermediate Jr High Total High School Total Week of: 1/22/25 - 1/24/25 (3 day week) Primary La Primary La Jr High Jr High School Jr Jr High High School	168 1801 .ast Week 422 398 176 125 75 1196 .ast Week	75 1196 Breakfas This Week 1060 1160 503 329 223 3275 Breakfas	4.83% 28.10% t Participation Rate 72.35% 38.35% 16.91% 16.66% 5.86% 30.03% t Participation	1019 4345 Last Week 373 819 643 379 751 2965	751 2965 Lunch This Week 999 1972 1608 890 1812 7281 7281	48.39% 56.35% Participation Rate 68.19% 65.19% 54.05% 45.06% 47.62% 56.02%	85 1728 Last Week 507 344 344 93 62	62 1350 Dinner This Week 1247 806 892 216 161 3322	4.1 31.8 Participati Rate 85.1 26.6 29.9 10.9 4.2	
Total Week of: 1/13/25 - 1/17/25 La Primary Elementary Intermediate Jr High High School 1/22/25 - 1/24/25 (3 day week) Primary Elementary Intermediate Jr High High School Primary Elementary Intermediate Jr High High School	1801 .ast Week 422 398 176 125 75 1196 .ast Week	1196 Breakfas This Week 1060 1160 503 329 223 3275 Breakfas	28.10% t Participation Rate 72.35% 38.35% 16.91% 16.66% 5.86% 30.03% t Participation	4345 Last Week 373 819 643 379 751 2965	2965 Lunch This Week 999 1972 1608 890 1812 7281 7281 Lunch	56.35% Participation Rate 68.19% 65.19% 54.05% 45.06% 47.62% 56.02%	1728 Last Week 507 344 344 93 62	1350 Dinner This Week 1247 806 892 216 161 3322	31.8 Participati Rate 85.1 26.6 29.9 10.9 4.2	
Week of: Image: Constraint of the second s	ast Week 422 398 176 125 75 1196 .ast Week	Breakfas This Week 1060 1160 503 329 223 3275 Breakfas	t Participation Rate 72.35% 38.35% 16.91% 16.66% 5.86% 30.03% t Participation	Last Week 373 819 643 379 751 2965	Lunch This Week 999 1972 1608 890 1812 7281 Lunch	Participation Rate 68.19% 65.19% 54.05% 45.06% 47.62% 56.02%	Last Week 507 344 344 93 62	Dinner This Week 1247 806 892 216 161 3322	Participati Rate 85.1 26.6 29.9 10.9 4.2	
1/13/25 - 1/17/25LaPrimaryIElementaryIIntermediateIJr HighIHigh SchoolITotalIWeek of:I1/22/25 - 1/24/25 (3 day week)LaPrimaryElementaryIntermediateIJr HighIHigh SchoolI	422 398 176 125 75 1196 .ast Week	This Week 1060 1160 503 329 223 3275 Breakfas	Participation Rate 72.35% 38.35% 16.91% 16.66% 5.86% 30.03% t Participation	373 819 643 379 751 2965	This Week 999 1972 1608 890 1812 7281 Lunch	Rate 68.19% 65.19% 54.05% 45.06% 47.62% 56.02%	507 344 344 93 62	This Week 1247 806 892 216 161 3322	Rate 85.1 26.6 29.9 10.9 4.2	
Primary Image: Constraint of the second se	422 398 176 125 75 1196 .ast Week	1060 1160 503 329 223 3275 Breakfas	Rate 72.35% 38.35% 16.91% 5.86% 30.03% t Participation	373 819 643 379 751 2965	999 1972 1608 890 1812 7281 Lunch	Rate 68.19% 65.19% 54.05% 45.06% 47.62% 56.02%	507 344 344 93 62	1247 806 892 216 161 3322	Rate 85.1 26.6 29.9 10.9 4.2	
Elementary Intermediate Jr High High School Total Week of: 1/22/25 - 1/24/25 (3 day week) Primary Elementary Intermediate Jr High High School	398 176 125 75 1196 .ast Week	1160 503 329 223 3275 Breakfas	38.35% 16.91% 16.66% 5.86% 30.03% t Participation	819 643 379 751 2965	1972 1608 890 1812 7281 Lunch	65.19% 54.05% 45.06% 47.62% 56.02%	344 344 93 62	806 892 216 161 3322	26.6 29.9 10.9 4.2	
Intermediate Jr High Chool Might School Migh	176 125 75 1196 .ast Week	503 329 223 3275 Breakfas	16.91% 16.66% 5.86% 30.03% t Participation	643 379 751 2965	1608 890 1812 7281 Lunch	54.05% 45.06% 47.62% 56.02%	344 93 62	892 216 161 3322	29.9 10.9 4.2	
Jr High Internet inte	125 75 1196 .ast Week	329 223 3275 Breakfas	16.66% 5.86% 30.03% t Participation	379 751 2965	890 1812 7281 Lunch	45.06% 47.62% 56.02%	93 62	216 161 3322	10.9 4.2	
High School Total Week of: 1/22/25 - 1/24/25 (3 day week) La Primary Elementary Intermediate Jr High High School	75 1196 .ast Week	223 3275 Breakfas	5.86% 30.03% t Participation	751 2965	1812 7281 Lunch	47.62% 56.02%	62	161 3322	4.2	
Total Veek of: 1/22/25 - 1/24/25 (3 day week) La Primary Elementary Intermediate Jr High High School	1196 .ast Week	3275 Breakfas	30.03% t Participation	2965	7281 Lunch	56.02%	-	3322		
Week of: 1/22/25 - 1/24/25 (3 day week) Primary Elementary Intermediate Jr High High School	.ast Week	Breakfas	t Participation		Lunch		1350		31.3	
1/22/25 - 1/24/25 La 9rimary Elementary Intermediate Jr High High School Intermediate			Participation			Destisies		Dinner		
1/22/25 - 1/24/25 La 9rimary Elementary Intermediate Jr High High School Intermediate			Participation			Deutleinsting				
(3 day week) La Primary Elementary Intermediate Jr High High School Intermediate		This Week		1					Participati	
Elementary Intermediate Jr High High School	1060		Rate	Last Week	This Week	Rate	Last Week	This Week	Rate	
Intermediate Jr High High School		568	64.62%	999	578	65.76%	1247	710	80.7	
Jr High High School	1160	702	38.68%	1972	1218	67.11%	806	455	25.0	
High School	503	270	15.10%	1608	939	52.52%	892	481	26.9	
-	329	179	15.07%	890	560	47.14%	216	128	10.7	
Total	223	136	5.99%	1812	1047	46.10%	161	99	4.3	
	3275	1855	27.89%	7281	4342	55.73%	3322	1873	29.5	
Week of:		Breakfas	t		Lunch			Dinner		
1/27/25 - 1/31/25 La	ast Week	This Week	Participation Rate	Last Week	This Week	Participation Rate	Last Week	This Week	Participati Rate	
Primary	568	993	67.78%	578	952	64.98%	710	1189	81.1	
Elementary	702	1192	39.21%	1218	1979	65.10%	455	746	24.5	
Intermediate	270	521	17.48%	939	1556	52.21%	481	878	29.4	
Jr High	179	343	17.37%	560	913	46.23%	128	189	9.5	
High School	136	229	6.03%	1047	1768	46.59%	99	159	4.1	
Total	1855	3278	29.57%	4342	7168	55.02%	1873	3161	29.7	
Grand Totals:		9604	28.90%		21756	55.78%		9706	30.0	



CHILD NUTRITION SERVICES

PSFE



MEGAN HENDRICKS

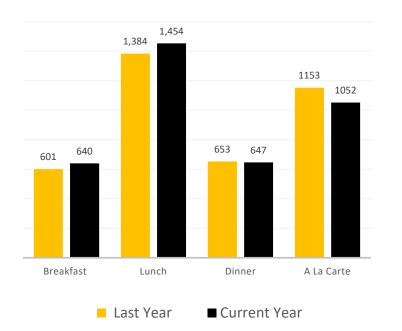
General Manager, SFE Cell: (979) 299-4323 Email: megan.hendricks@sfellc.org





Matt Haas

District Manger, SFE Office: (210) 379-7650 Email: matthew.haas@sfellc.org Year Over Year Meal Participation Growth



FINANCES

January continued an increase in participation for Breakfast, and Lunch. In January, we served on average over **40 more Breakfast,70 more lunches per day in** meals.

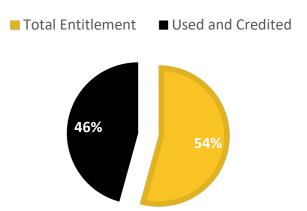
New menu items have been introduced this month such as baked bone in chicken and mesquite chicken thighs based on student and teacher feedback.

COMMODITIES

Gatesville ISD receives over \$107,055 in state funding for commodity foods that must be allocated and utilized as part of the cafeteria menus . All funds received in the district in commodities foods is credited back to the district budget by SFE monthly.

This past month,\$11011.58 has been received, utilized and credited back to the foodservice budget.

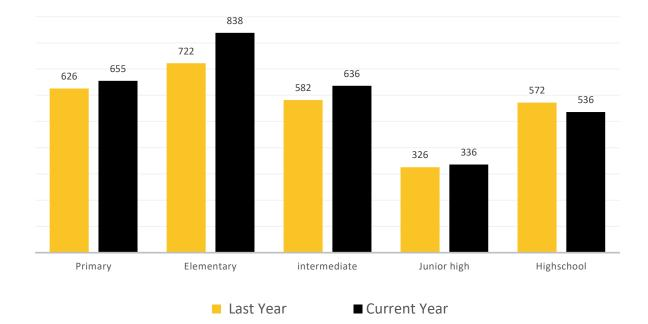
USDA COMMODITIES UTILIZATION



Megan.hendricks@sfellc.org

PARTICIPATION

Currently, our highest participation campus is Elementary at **69.8%** of the students participating in our lunch program. This is Partially due to this campus going CEP. I also would like to highlight the **3% increase** In daily participation at Intermediate!



Overall Campus Participation

979-299-4323

ً⊘

Future Events

February 28th we will be holding a roving chef at the Primary with students to create a fun Valentine Teddy bear treat. We Also have multiple Roving Chefs planned throughout the next few months such as; Lemonade roving chef, Saint Patrick's day cookies, homemade Guacamole and an Earth Day class. Stay tuned for pictures to come!







STAFF HIGHLIGHT

Primary had a blast with the 100th DAY of school. They dressed up with wigs, canes, and compression socks. The kids and staff all got a kick out of their fun attire.



I would also like to take this opportunity to recognize Brandi Smith. Since she has taken over as manager at the Elementary she has truly excelled. Participation and moral are up. She goes above and beyond and truly cares about the students.

