Final Commissioning Report

School District 23 - Mount Prospect, IL



Table of Contents

E Cube | 1017.2 - Dist 23 Schools Phase 2



Final Commissioning Report	1
Table of Contents	2
Executive Summary	3
Design Reviews	
Cx Status Report1	3
Construction Issues1	Ę
Field Observations2	4
Checklists	2
Tests	1
Startup Reports	Ę
TAB Report8	7
BAS Trend Reports	3
Contractor Warranty Letter	7
Commissioning Warranty Review	ć



Executive Summary



1017.2 Cx Rpt Summary 2020 1008.pdf | Page 1 of 4

Prospect Heights School District 23 Sullivan and Ross Elementary Schools



Commissioning Report Summary

10/14/2020

Overview

This Final Commissioning Report includes documentation developed and collected as part of the commissioning process led by E Cube, Inc. for the **Anne Sullivan and Betsy Ross Elementary School HVAC Retrofit** projects in Prospect Heights, IL. Commissioning services were provided in the interest of helping ensure that systems in the scope of work operate in accordance with the design intent.

Completed commissioning documentation is included in this report package and constitutes a record of the independent quality assurance program executed by E Cube and the project commissioning team.

Commissioning Team

The commissioning process was a comprehensive effort led by E Cube, Inc. and supported by the following team members:

Owner Prospect Heights School District 23

Architect of Record ARCON Associates, Inc.
 Engineer of Record AMSCO Engineering

Building Automation Contractor Honeywell Controls, Inc.
 Test, Adjust & Balance Contractor Superior Test & Balance, Inc.

Systems Scope of Work

The scope of work included the following systems. This scope does not constitute an exhaustive effort to review all installed equipment / systems and spaces served.

Total for Sullivan and Ross Schools:

Description	Total Quantity	Sampling Rate	Quantity Commissioned
Vertical Cabinet Heat Pumps (Bard)	32	25%	8
Vertical & Horizontal Heat Pumps	N/A	N/A	N/A
Rooftop Units	N/A	N/A	N/A
Exhaust Fans	N/A	N/A	N/A



1400 Wewatta Street, Suite 310, Denver, CO 80202 1016 W. Jackson Blvd. Suite 845, Chicago, IL 60607

© 2020



1017.2 Cx Rpt Summary 2020 1008.pdf | Page 2 of 4

District 23 – Sullivan and Ross Schools 1017.2 Final Commissioning Report October 8, 2020

Documentation / Reporting

E Cube utilized CxAlloy web-based software to document various steps of the commissioning process and to collect and organize test reports, startup reports, balancing reports and other relevant documentation provided by the installing contractors. All commissioning documentation developed for this project can be found on CxAlloy using the following link:

https://tq.cxalloy.com/project/14986

The CxAlloy site for this project will now be "archived". In this mode, all documentation will still be available for viewing and downloading, but modifications to the content will not be possible. We recommend CxAlloy content be referenced as the facility is operated and any future issues are addressed, as this site contains valuable information pertaining to the construction phase commissioning process.

Process

The commissioning process was a comprehensive, multi-phase effort led by E Cube, Inc. and supported by the Commissioning Team. As part of the commissioning process for this project, the following key tasks were completed:

Commissioning Meetings / Status Reporting

At the beginning of the project, a pre-construction Commissioning Kickoff meeting was held to discuss and plan for the Commissioning process. Due to the brief schedule of this project, commissioning discussions discussion were managed directly with team members on site or via phone and email. E Cube provided regular commissioning status updates to the team using *CxAlloy*.

The final Cx Status Report can be found in this package.

Submittals

Submittals for equipment in the commissioning scope of work were reviewed. This helped identify deviations from design requirements, missing information or coordination issues.

Pre-Functional Checklists

Pre-Functional Procedures / Checklists were developed and completed by E Cube. These checklists helped ensure equipment installation matched the design intent and manufacturers' requirements. They also serve as a record of equipment installation procedures and issues. E Cube spot-checked installation in the field as part of this work.

Based on this, the equipment in the scope of work appears to be installed per the design intent, except where noted and unresolved on the Cx Issues Log (described below).

Completed Pre-Functional checklists can be found in this report.

Contractor Testing, Startup and Reporting

Contractor procedures and reports for and equipment / component testing, equipment startup, and test, adjust & balance were reviewed by E Cube. Some on-site witnessing of these procedures was also completed. This helped ensure integrity of system components, proper energizing and initial operation, proper integration to the building automation system and proper balancing and calibration.



1017.2 Cx Rpt Summary 2020 1008.pdf | Page 3 of 4

District 23 – Sullivan and Ross Schools 1017.2 Final Commissioning Report October 8, 2020

This project included existing unit ventilators heat pumps retrofitted with hot gas reheat coils, refrigerant piping, valves, and related controls. The installing contractor (Emcor) leak tested the associated piping and performed startup of the new equipment. They also provided a letter stating all equipment had been installed and is operating per the manufacturer – this letter served as the startup report for each unit. BAS point to point testing was completed by the BAS contractor (Honeywell) prior to the main equipment being energized. E Cube witnessed a portion of these startups and point to point testing activities.

Completed contractor testing, startup and balancing reports (as submitted by the contractors) can be found in this report.

Functional Testing / Checklists

Functional Test Checklists were developed by E Cube per the design documents. The checklists were completed in the field with the assistance of trade contractors. These tests verified and documented system performance and BAS sequences of operation.

During testing systems were operating under automatic control, but the facility was not occupied with students. Only some staff were on site. Therefore, a full occupant load was not available at the time of testing.

During testing, there were issues noted with control points, sequences, and mechanical equipment but when completed, the testing was successful, and the equipment and controls appeared to be operating per the design intent. Functional testing included system operation in heating, cooling and dehumidification modes. Testing for demand ventilation and CO2 monitoring was also completed.

E Cube recommends closely monitoring space temperatures and relative humidity levels to help ensure proper system performance. It would also be important to confirm proper condenser water system performance (temperature, flowrate, etc.), especially since that base-building system was not in the scope of work of this project.

Completed functional test checklists can be found in this report.

Warranty Phase Review

E Cube still needs to complete a Warranty Phase Review as part of the scope of work for this project. This is to occur 10 months after turnover (i.e. June 2021). We will communicate with the Owner to schedule this at that time. This review will include a general discussion with facility operations staff to discuss overall performance of the system and document any issues discovered during that time. The responsible parties would then address those issues prior to the end of the warranty period.

A blank warranty review checklist is included in this report for information. This will be completed at the warranty phase review.

Field Observations and Issues

During the Commissioning process for this project, several deficiencies were noted by E Cube. Examples include installation concerns, control points that did not function or report properly, controls sequence issues, etc. These issues were documented in a Commissioning Issues Log on *CxAlloy*. The responsible parties responded to these issues as they were reported.

To date and to the best of our knowledge, all reported issues been corrected except for a few that are related to BAS trend reports, BAS point display and dehumidification performance. Those are



1017.2 Cx Rpt Summary 2020 1008.pdf | Page 4 of 4

District 23 – Sullivan and Ross Schools 1017.2 Final Commissioning Report October 8, 2020

summarized below. Full details can be found in the Commissioning Issues Log.

- While the newly installed equipment, components appear to meet the design requirements, some spaces are still having difficulty maintaining proper space humidity. Based on field testing, it appears there may be an issue with incorrect or insufficient condenser water temperature from the facilities' main condenser water plant (which was not in the scope of work of this project). As stated above, the cooling load in the facility during testing was lower than normal, which may have some connection to the observed condenser water temperatures. We recommend District 23 staff review the operation of the plant to ensure proper condenser water flowrate and temperature to the unit ventilators.
- The TAB contractor also noted some issues related to low condenser water flow and low minimum outdoor airflow in a couple locations as well as a couple of damper actuators that were not functioning properly. To the best of our knowledge, these were corrected prior to occupancy.
- To date, the BAS contractor has submitted trend data for the design sequence, as currently
 programmed and installed. However, due to the issues observed with proper space humidity and
 temperature control, an alternate controls sequence was proposed whereby the system would
 control for space temperature rather than relative humidity. This was an experimental sequence
 (outside of the design requirements). Our understanding is the system was not left programmed this
 way. Further, E Cube has not received any trends for this experimental sequence, but it may be
 worth investigating if temperature / humidity control issues persist.

The final Commissioning Issues Log for this project can be found in this Final Commissioning Report.

Future Operations

The Commissioning Process has aimed to ensure proper operation of systems in the scope of work at the point of facility turnover to the Owner. The long-term success of this facility depends in part by proactive and regular monitoring of systems performance, and especially within the first few seasons of operation.

We recommend that the Facility Operations staff continue to evaluate the operation of the facility by setting up and using diagnostic trend reports on the building automation system as well as conducting a review on the local control panels and diagnostic histories for the MEP equipment. In this way, they can continue to monitor issues, but also identify opportunities for optimization and/or fine-tuning of set points related to this system's operation.

If any of these key trends indicate trouble areas, further trends can be set up to help trouble shoot those areas. For instance, if a particular space is out of range on space temperature, the user can set up trends for that space's condenser water and hot gas operation, damper positions, etc. This process of spotchecking trend logs can help ensure a properly operating facility over time and is highly recommended.

If desired, E Cube can provide post-occupancy monitoring-based commissioning services to implement automated notification (fault detection diagnostics) of systems, which is very effective in improving systems efficiency and reducing operation costs.

Thank You

We would like to acknowledge the support provided by the project team including staff from School District 23, Arcon Associates, Amsco Engineering, Emcor, and Honeywell in helping achieve a successful commissioning process. We look forward to working with this team on more projects in the near future.

1017.2 Cx Rpt Summary 2020 1008.docx





Design Reviews

1 Review



No. 1

E Cube | 1017.2 - Dist 23 Schools Phase 2



Design Review,

E Cube, Inc. 2020 0113

Author Jim Radzienda

Date Reviewed 1/13/2020

Submittal Dwgs. for Bid Set 12-06-2020

Type Design Documents

Issues 20

DR-1-1 FOR INFORMATION ONLY LOW

This design review on Cx Alloy will show all comments as issues, but the intent is they are comments

Assigned To Amsco Engineering Created By Jim Radzienda Identified On 1/13/2020 4:25 PM

DR-1-2 FOR INFORMATION ONLY HIGH

On the controls drawing detail for the Bard units shows a hot gas reheat temperature sensor. It looks like it is not in the correct position on the drawing if it is to measure air temperature. Recommend verifying the layout of the coils and sensors is correct. Based on the previous project at Eisenhower, it would have been a valuable feature to have a duct temp sensor between the 2 coils as well as the final DAT sensor that is visible from the BAS. This allows monitoring of equipment and verifying individual coil performance and operation.

Assigned To Amsco Engineering
Discipline Controls
Drawing M4.0
Created By Jim Radzienda
Identified On 1/13/2020 4:51 PM

DR-1-3 FOR INFORMATION ONLY MODERATE

The control drawing indicates digital input points for the compressor, and is noted as required. From the previous project at Ike, we believe the compressor status was not monitored at the BAS but rather only monitored at the internal control board. It would be beneficial if compressor status is available at the BAS for monitoring, troubleshooting, and trending.

Assigned To Amsco Engineering
Discipline Controls
Drawing M4.0
Created By Jim Radzienda
Identified On 1/13/2020 4:54 PM

DR-1-4 FOR INFORMATION ONLY MODERATE

Recommend adding glycol circulation pump status to the BAS for monitoring, troubleshooting, and trending.

Assigned To Amsco Engineering
Discipline Controls
Drawing M4.0
Created By Jim Radzienda
Identified On 1/13/2020 5:06 PM



DR-1-5 FOR INFORMATION ONLY MODERATE

Consider adding an alarm to the condensate pan to monitor high water level in the event of condensate drain blockage. Monitor at the BAS.

Assigned To Amsco Engineering
Discipline Controls
Created By Jim Radzienda
Identified On 1/13/2020 5:09 PM

DR-1-6 FOR INFORMATION ONLY LOW

Consider adding the Bard internal control boards to the Honeywell communication network. This is for monitoring of internal operation of the equipment if possible.

Assigned To Amsco Engineering
Discipline Controls
Drawing M4.0
Created By Jim Radzienda
Identified On 1/13/2020 5:11 PM

DR-1-7 FOR INFORMATION ONLY MODERATE

Note 11 indicates a UPS be installed on the main control panel to provide 30 minutes of power. Does this apply to all panels required so monitoring of all heat pumps is possible? Or is this requirement intended to keep the BAS from having to reboot if there is a minor power outage. If so we agree this is a good feature, the main question is does this apply to all panels if there is more than 1 in the building.

Assigned To Amsco Engineering
Discipline Controls
Drawing M4.0
Created By Jim Radzienda
Identified On 1/13/2020 5:17 PM

DR-1-8 FOR INFORMATION ONLY MODERATE

Note 6 refers to an outdoor air temperature sensor and it is not noted in the analog point list for the heat pump. Please clarify this is just 1 sensor that is used throughout the building? Possibly existing and being replaced with a new device?

Assigned To Amsco Engineering
Discipline Controls
Drawing M4.0
Created By Jim Radzienda
Identified On 1/13/2020 5:21 PM

DR-1-9 FOR INFORMATION ONLY MODERATE

The sequence describes the units controlling for discharge air temperature. However we learned during functional testing Cx on the lke project the units do not control for DAT they control for space temperature.

Assigned To Amsco Engineering
Discipline Controls
Drawing M4.0
Created By Jim Radzienda
Identified On 1/14/2020 7:28 AM

DR-1-10 FOR INFORMATION ONLY HIGH

For the summer mode when units are most frequently sequenced to the unoccupied mode, it may be a good idea to control space temperatures for unoccupied temperature, as well as for unoccupied humidity setpoints. This would help keep the geo field active properly for operation during the heating season. This would also maintain temperature and humidity levels in the unoccupied mode during hot weather so when the rooms go occupied it doesn't take so long for the room to recover.

Assigned To Amsco Engineering
Discipline Controls
Drawing M4.0
Created By Jim Radzienda
Identified On 1/14/2020 7:30 AM

Design Reviews | Printed on 10/15/2020



DR-1-11 FOR INFORMATION ONLY HIGH

Overall it would be beneficial to coordinate and update the sequence of operation on the drawings with the actual sequence the existing units control to. This comment is due to issues noted our test scripts for the lke project..

Assigned To Amsco Engineering
Discipline Controls
Drawing M4.0
Created By Jim Radzienda
Identified On 1/14/2020 7:36 AM

DR-1-12 FOR INFORMATION ONLY HIGH

On the previous project at Eisenhower, the design review noted several items related to outdoor air flow and building pressure. Knowing it will be difficult for the test and balance contractor to accurately measure outdoor air flow due to the layout of the units. It might be a good idea to install a building static pressure sensor for monitoring only. The concern is if the building is negative compared to outdoors, then infiltration will affect building temperature and humidity levels.

Assigned To Amsco Engineering
Discipline Test & Balance
Created By Jim Radzienda
Identified On 1/20/2020 10:36 AM

DR-1-13 FOR INFORMATION ONLY HIGH

Recommend adding equipment schedules for existing exhaust fans for use by the test and balance contractor for overall building air balancing. Additionally it would be good to add the exhaust fans to the scope of work. It appears all systems in the building are part of the balancer's scope but still a good idea to include the "existing" exhaust fans.

Assigned To Amsco Engineering
Discipline Test & Balance
Created By Jim Radzienda
Identified On 1/20/2020 10:39 AM

DR-1-14 FOR INFORMATION ONLY HIGH

Recommend the geothermal system be added to the TAB scope of work. Include flow and temperature.

Assigned To Amsco Engineering
Discipline Test & Balance
Created By Jim Radzienda
Identified On 1/20/2020 10:48 AM

DR-1-15 FOR INFORMATION ONLY HIGH

The sequence of operation indicate the summer/winter mode is set by the BAS. Based on CX testing at the lke project we believe this is not the case. Recommend updating the sequence to reflect how the equipment actually is intended to operate.

Assigned To Amsco Engineering
Discipline Controls
Created By Jim Radzienda
Identified On 1/20/2020 10:50 AM

DR-1-16 FOR INFORMATION ONLY MODERATE

we recommend adding to the sequence that BAS alarms, as selected by the owner, are sent via email

Assigned To Amsco Engineering
Discipline Controls
Created By Jim Radzienda
Identified On 1/20/2020 10:59 AM

DR-1-17 FOR INFORMATION ONLY HIGH

We recommend the BAS submittal indicate any and all updates to the sequence be included in the submittal. Equipment that is controlled within the BARD units so be indicated as such within the sequence. This is to prevent any mysteries from appearing in the final sequence and in equipment operation.

Assigned To Amsco Engineering
Discipline Controls
Created By Jim Radzienda
Identified On 1/20/2020 11:08 AM

DR-1-18 FOR INFORMATION ONLY HIGH

Recommend the BAS submittal drawings include all devices even if they are controlled by the BARD internal controller. These devices should be indicated as "controlled internally" or similar.

Assigned To Amsco Engineering
Discipline Controls
Created By Jim Radzienda
Identified On 1/20/2020 11:18 AM

DR-1-19 FOR INFORMATION ONLY HIGH

Recommend the specs require the BAS to provide point to point test reports for new devices. The reports should be submitted to the EOR and CxA for review. The same requirement for point trend reports.

Assigned To Amsco Engineering
Discipline Controls
Created By Jim Radzienda
Identified On 1/20/2020 11:23 AM

DR-1-20 FOR INFORMATION ONLY MODERATE

We recommend the construction team notify E Cube in advance of startup activities so we can be part of and witness a portion. This is typically a valuable exercise to confirm operation of the equipment when under internal and BAS control.

Assigned To Amsco Engineering
Discipline Mechanical - Airside
Created By Jim Radzienda
Identified On 1/20/2020 11:42 AM

Cx Status Report



10172_-_Dist_23_Schools_Phase_2-Cx Alloy Status 2020 1008.pdf | Page 1 of 1

DASHBOARD ecube,inc. Overview E Cube | 1017.2 - Dist 23 Schools Phase 2 Checklists 9 Tests 2 Equipment 34 Design Issues 20 88.88% Construction Issues 20 Checklist Lines 285 Test Lines 86 Tasks 0 Design Issues 20 Tests 2 Status Count Percentage Status Count Percentage Open 0% Not Started 0 0% 0 In Progress Ready for E Cube Review 0 0% 0 0% Overdue 0 0% Completed 2 100% 0 Failed Wish List 0% 0 0% Closed 0 0% Test Lines 86 For Information Only 20 100% Answer Count Percentage Construction Issues 20 Yes 85 98.83% Status Count Percentage No 1.16% 1 Open 3 15% ■ N/A 0% Ready for E Cube Review 0 0% Equipment 34 Overdue 0 0% Status Count Percentage Wish List 0 0% Not Installed 0 0% Closed 17 85% On Site 0 0% For Information Only 0 0% Installed 34 100% Checklists 9 Deleted From Project Scope 0 0% Future Equipment (NIC) 0 0%

Status	Count	Percentage	
Not Started	1	11.11%	
In Progress	0	0%	
Finished	8	88.88%	

Checklist Lines 285

Answer	Count	Percentage	
■ Yes	224	78.59%	
■ No	0	0%	
■ N/A	32	11.22%	
■ No Answer	29	10.17%	

Tasks 0

Status	Count	Percentage	
Not Done	0	0%	
Done	0	0%	

Dashboard | Printed on 10/08/2020 | Page 1 of 1



Construction Issues

20 Issues sorted by date identified



FO-1-1 CLOSED LOW

In class room 153 verify the occupancy sensor turns unit on and off as it continued to operate when no one was in the room maybe work in progress

Assigned To Honeywell Asset 🐫 HP-153 **Discipline Controls Created By Chuck Cusack** Identified On 7/31/2020 9:05 AM

Verified

Chuck Cusack on 08/17/2020 at 07:50 AM Commissioning Authority, E Cube, Inc.

FO-1-2 CLOSED LOW

In Class room 130 tstat is hanging by its wires please repair

Assigned To Honeywell Asset 🕏 HP-130 **Discipline Controls** Created By Chuck Cusack Identified On 7/31/2020 9:07 AM

Verified

Chuck Cusack on 08/17/2020 at 07:50 AM Commissioning Authority, E Cube, Inc.



IMG_0483.jpg

FO-1-3 CLOSED LOW

In class room 148 occupancy sensor did not bring on unit please verify that unit is operational. Maybe a work in progress

Assigned To Honeywell
Asset CR 148
Discipline Controls
Created By Chuck Cusack
Identified On 7/31/2020 9:09 AM

verified operational

Chuck Cusack on 08/14/2020 at 08:09 AM Commissioning Authority, E Cube, Inc.

TST-3-1 CLOSED MODERATE

Please confirm that the damper motors are correctly opening and closing to

the correct position

Rm 114 BAS 70% open Act 50%

Rm 113 BAS 75% open Act 95%

Rm 111 BAS 75% Act 50%

Rm 110 BAS 30% Act 5%

Rm 109 BAS 20% Act 0%

Rm 300 BAS 10% Act 0%

Rm 101 BAS 25% Act 5%

Rm 104 BAS 20% Act 5%

Rm 103 BAS 25% Act 60%

Rm 105 BAS 25% Act 0%

Rm 108 BAS 30% Act 5%

Verified

Chuck Cusack on 08/17/2020 at 03:41 PM Commissioning Authority, E Cube, Inc.

TST-3-2 CLOSED MODERATE

Rm 101 No humidity sensor currently installed

Assigned To Controls Contractor
Asset Ross GSHPs
Discipline Controls
Created By Chuck Cusack
Identified On 8/12/2020 4:25 PM

Room 101 trends are attached herewith.


Satnam Singh on 08/20/2020 at 07:20 PM Controls Contractor, Honeywell

Will close when trends are provided to ensure sensor is operating properly

Chuck Cusack on 08/19/2020 at 08:15 AM Commissioning Authority, E Cube, Inc.

Sensor is replaced and working.

Satnam Singh on 08/18/2020 at 07:46 AM Controls Contractor, Honeywell



TST-3-3 CLOSED MODERATE

Rm 102 Actuator for OAD did not operate when told to please confirm actuator is receiving proper signal

Assigned To Honeywell

Asset Ross GSHPs

Discipline Controls

Created By Chuck Cusack

Identified On 8/12/2020 4:26 PM

Verified actuator operates correctly

Chuck Cusack on 08/14/2020 at 08:08 AM Commissioning Authority, E Cube, Inc.

TST-3-4 CLOSED MODERATE

Rm 104 OAD actuator is very loud when operated

Assigned To EMCOR

Asset | | | Ross GSHPs

Discipline Controls

Created By Chuck Cusack

Identified On 8/12/2020 4:27 PM

Changing status to for info only based on discussions with Ted from Emcor actuator operates correctly

Chuck Cusack on 08/19/2020 at 08:14 AM Commissioning Authority, E Cube, Inc.

Actuator was checked for normal operation and was working as demanded. Actuator linkage was lubricated to assist with noise issue

Kameron Koehlhoeffer on 08/18/2020 at 03:39 PM Mechanical Contractor, EMCOR

Honeywell has not provided the OAD actuators. Mechanical contractor to address this.

Satnam Singh on 08/18/2020 at 07:49 AM Controls Contractor, Honeywell

Construction Issues | Printed on 10/15/2020



TST-3-5 CLOSED MODERATE

All rooms CO2 monitors are reading between 700 and 900 PPM. Range units where set to was found to be set at 2v-10v instead of 0v-10v. Currently a WIP will verify when work is completed

Assigned To Honeywell

Asset Ross GSHPs

Discipline Controls

Created By Chuck Cusack

Identified On 8/12/2020 4:29 PM

Verified that the scaling was corrected

Chuck Cusack on 08/14/2020 at 08:06 AM Commissioning Authority, E Cube, Inc.

TST-3-6 CLOSED HIGH

Graphics and trend logs are incomplete at this time

Verified

Chuck Cusack on 08/17/2020 at 07:50 AM Commissioning Authority, E Cube, Inc.

TST-4-1 CLOSED HIGH

Graphics and trends are currently incomplete

Verified

Chuck Cusack on 08/17/2020 at 08:26 PM Commissioning Authority, E Cube, Inc.

Verified

Chuck Cusack on 08/17/2020 at 07:49 AM Commissioning Authority, E Cube, Inc.

TST-3-7 CLOSED HIGH

Room 112 did not go into dehum mode in the unocc sequence

Assigned To Honeywell

Asset Ross GSHPs

Discipline Controls

Created By Chuck Cusack

Identified On 8/14/2020 9:09 AM

Verified unit had points overrode not allowing it to go into dehum

Chuck Cusack on 08/17/2020 at 03:42 PM Commissioning Authority, E Cube, Inc.





TST-4-2 CLOSED HIGH

Rooms 152,150,138,154,148 were found to be tripped on the freeze stats please verify that the units operating correctly as they seem to do this when they are operated in dehum mode for long periods of time

Assigned To Honeywell
Asset Sullivan GSHPs
Discipline Controls
Created By Chuck Cusack
Identified On 8/14/2020 9:12 AM

Verified all where online all weekend

Chuck Cusack on 08/17/2020 at 03:48 PM Commissioning Authority, E Cube, Inc.

TST-4-3 CLOSED HIGH

room 138 has a bad damper actuator it is currently on order

After speaking with Ted from Emcor and he confirmed actuator is operating correctly

Chuck Cusack on 08/19/2020 at 08:13 AM Commissioning Authority, E Cube, Inc.

Damper actuator replaced and tested 8/21/2020

Kameron Koehlhoeffer on 08/17/2020 at 03:50 PM Mechanical Contractor, EMCOR

Went to check actuator operation and found it was now closing all the way except when it was told to open it continued trying to drive past 100% please confirm proper operation

Chuck Cusack on 08/17/2020 at 03:46 PM Commissioning Authority, E Cube, Inc.

TST-4-4 CLOSED HIGH

please verify that all temp and humidity sensors are reading properly (all rooms)

Verified operation via trend logs

Chuck Cusack on 08/17/2020 at 03:49 PM Commissioning Authority, E Cube, Inc.

TST-3-8 CLOSED HIGH

please confirm all temp and humidity sensors are reading and operating correctly (all rooms)

Assigned To Honeywell

Asset | | | | Ross GSHPs

Discipline Controls

Created By Chuck Cusack

Identified On 8/14/2020 9:15 AM

This was verified by Honeywell on 8/15

Chuck Cusack on 08/17/2020 at 07:47 AM Commissioning Authority, E Cube, Inc.

Construction Issues | Printed on 10/15/2020



TST-3-9 OPEN HIGH



Class room 108 did not operate correctly in dehumid mode (Emcor is currently working on resolution)

Assigned To EMCOR Asset III Ross GSHPs **Discipline** Mechanical Created By Chuck Cusack Identified On 8/17/2020 3:37 PM

Team also noted there may be some temperature control issues on the base-building condenser water, as supply temperatures were noted to be lower than expected. Recommend Dist 23 investigate this system.

Mandeep Singh on 10/15/2020 at 03:46 PM E Cube. Inc.

After reviewing the trend report for this room (Ross 108) it appears the hot gas reheat is not able to reach temperature of over 100F during dehumidification mode. Chuck noted when on site that over 100F was typical in other rooms. This is effecting dehum mode. Also please confirm that the OA damper is opening to the correct position as commanded by the BAS. There is concern it does not open to the correct position.

Changing assignment to EMCOR. Note that the controls appear to be operating properly and it appears this is a mechanical issue. Jim Radzienda on 09/03/2020 at 02:21 PM Commissioning Authority, E Cube, Inc.

Satnam, thank you for uploading the trend report. We relocated the report in the files section under "BAS Trends".

Jim Radzienda on 09/03/2020 at 12:36 PM Commissioning Authority, E Cube, Inc.

Trend for 108 is attached herewith.

Satnam Singh on 09/03/2020 at 09:01 AM Controls Contractor, Honeywell

Changing status back to "open" until trend reports are provided as requested. We need trend reports from Honeywell to confirm operation. Honeywell please send trend reports as soon as you can so we can close.

Jim Radzienda on 09/02/2020 at 08:18 AM Commissioning Authority, E Cube, Inc.

Changing status to for info only based on discussions with Ted from Emcor will need to review trend logs to ensure problem is fixed

Chuck Cusack on 08/19/2020 at 08:12 AM Commissioning Authority, E Cube, Inc.

Adjust supply register to direct air from blowing on t-stat. Air blowing direct on t-stat was causing wide temp/humid swings. and also eliminated 'heat delay' after re-heat mode to help maintain temp set point. Unit operating normally and space temp is satisfied Kameron Koehlhoeffer on 08/18/2020 at 03:39 PM

Mechanical Contractor, EMCOR



TST-3-10 CLOSED HIGH

Class room 114 seems to get frozen between modes not allowing unit to switch between heating and dehumid modes assigning to Honeywell and would suggest working with Emcor to ensure problems are corrected Assigned To Honeywell
Asset Ross GSHPs
Discipline Controls
Created By Chuck Cusack
Identified On 8/17/2020 3:38 PM

E Cube review the trends related to this issue. The controls appear to be operating properly and maintaining temp and humidity setpoints.

Jim Radzienda on 09/03/2020 at 02:18 PM Commissioning Authority, E Cube, Inc.

Satnam, thank you for uploading the trend report. We relocated the report in the files section under "BAS Trends".

Jim Radzienda on 09/03/2020 at 12:36 PM Commissioning Authority, E Cube, Inc.

Trend attached for the unit.

Satnam Singh on 09/03/2020 at 08:58 AM Controls Contractor, Honeywell

Changing status back to "open" until trend reports are provided as requested. We need trend reports from Honeywell to confirm operation. Honeywell please send trend reports as soon as you can so we can close.

Jim Radzienda on 09/02/2020 at 08:17 AM Commissioning Authority, E Cube, Inc.

Changing status to for info only based on discussions with Ted from Emcor will need to review trend logs to ensure problem is fixed

Chuck Cusack on 08/19/2020 at 08:12 AM Commissioning Authority, E Cube, Inc.

Worked with Emcor to check the unit functioning. Changed the response for heating PID to react faster in heating mode. Currently the room is maintaining the room conditions per setpoint.

Satnam Singh on 08/18/2020 at 11:57 PM Controls Contractor, Honeywell

TST-3-11 CLOSED MODERATE

Class room 109 and 107 missing fan failure points Honeywell WIP

Assigned To Honeywell

Asset | | | | | | Ross GSHPs

Discipline Controls

Created By Chuck Cusack

Identified On 8/17/2020 3:45 PM

Changing to closed based on graphic screen shots

Chuck Cusack on 08/19/2020 at 08:11 AM Commissioning Authority, E Cube, Inc.

FO-3-1 OPEN HIGH

Honeywell, please provide trend reports for all heat pumps for Ross and Sullivan. Trend reports should be typical of what has been sent for Ross 108 and Ross 114 with the exception, please include OAT and OAH on the trend report. Please send trend report to E Cube for review or upload direct to the files section on Cx Alloy to the mailbox "00 Cx in-box". Also when you send a report please note occ/unocc RH% setpoint or include within the trend if space is available. Setpoints should be 55%/58% per Brian.

Assigned To Honeywell
Discipline Controls
Created By Jim Radzienda
Identified On 9/3/2020 2:28 PM

Construction Issues | Printed on 10/15/2020



FO-3-2 OPEN HIGH

Honeywell, please provide a screenshot for each of the Ross & Sullivan heatpump graphics for E Cube review. Per discussion with Brian, the graphics are to be the same as for Eisenhower school. These can be emailed direct to E Cube, or they can be uploaded to Cx Alloy files section mailbox "00 Cx in-box".

Assigned To Honeywell
Discipline Controls
Created By Jim Radzienda
Identified On 9/3/2020 2:30 PM

Field Observations

3 Field Observations



No. 1

E Cube | 1017.2 - Dist 23 Schools Phase 2



Site visit

Author Chuck Cusack
Present Chuck E3

Date Observed 7/31/2020
Weather 70 sunny
Location Sullivan school
Type Prefunctional Observations

Comments 16

Class rm 154

#1 Chuck Cusack on 07/31/2020 at 08:28 AM







IMG_0457.jpg

IMG_0486.jpg

Unit was operating not on occ sensor

#2 Chuck Cusack on 07/31/2020 at 08:28 AM





IMG_0459.jpg

....-_-------

Class rm 150

#3 Chuck Cusack on 07/31/2020 at 08:28 AM







IMG_0461.jpg

#4 Chuck Cusack on 07/31/2020 at 08:28 AM





IMG_0462.jpg

IMG_0463.jpg

Class rm 148

Check occ sensor as unit didn't come on when tripped

#5 Chuck Cusack on 07/31/2020 at 08:28 AM





#6 Chuck Cusack on 07/31/2020 at 08:28 AM



Class rm 145

#7 Chuck Cusack on 07/31/2020 at 08:28 AM





#8 Chuck Cusack on 07/31/2020 at 08:28 AM





Class rm 121

#9 Chuck Cusack on 07/31/2020 at 08:28 AM





Field Observations | Printed on 10/15/2020

#10 Chuck Cusack on 07/31/2020 at 08:28 AM





Class rm 136

#11 Chuck Cusack on 07/31/2020 at 08:28 AM





Field Observations | Printed on 10/15/2020

#12 Chuck Cusack on 07/31/2020 at 08:28 AM






IMG_0479.jpg

Class rm 132

#13 Chuck Cusack on 07/31/2020 at 08:28 AM







IMG_0481.jpg

Tstat wires are showing

#14 Chuck Cusack on 07/31/2020 at 08:28 AM





Class rm 152

#15 Chuck Cusack on 07/31/2020 at 08:28 AM



#16 Chuck Cusack on 07/31/2020 at 08:28 AM



FIELD OBSERVATION

No. 2

E Cube | 1017.2 - Dist 23 Schools Phase 2



Site visit

Author Chuck Cusack
Present Chuck E3, bruno emcor

Date Observed 8/7/2020

Location Site
Type Prefunctional Observations

Comments 8




Class room 100

#1 Chuck Cusack on 08/07/2020 at 09:57 AM



IMG_0496.jpg



IMG_0498.jpg



IMG_0497.jpg



IMG_0499.jpg

Class room 109

#2 Chuck Cusack on 08/07/2020 at 09:57 AM



IMG_0501.jpg



IMG_0503.jpg



IMG_0502.jpg



IMG_0504.jpg

Class room 116

#3 Chuck Cusack on 08/07/2020 at 09:57 AM







IMG_0505.jpg

IMG_0506.jpg

IMG_0507.jpg

Teachers lounge 300

#4 Chuck Cusack on 08/07/2020 at 09:57 AM



IMG_0508.jpg



IMG_0510.jpg

IMG_0511.jpg



ON252-BRANALCS
DIA2118684
BARD MFG CO INC. BRYAN ONIO

Field Observations | Printed on 10/15/2020

Class rm 153

#5 Chuck Cusack on 08/07/2020 at 09:57 AM





IMG_0513.jpg

Class rm 138

#6 Chuck Cusack on 08/07/2020 at 09:57 AM







IMG_0516.jpg

Class rm 132

#7 Chuck Cusack on 08/07/2020 at 09:57 AM







IMG_0518.jpg

IMG_0519.jpg

Class rm 121

#8 Chuck Cusack on 08/07/2020 at 09:57 AM







Field Observations | Printed on 10/15/2020

FIELD OBSERVATION

No. 3

E Cube | 1017.2 - Dist 23 Schools Phase 2



Trend review and issues report during review of project closeout.

Author Jim Radzienda
Present Chuck Cusack & Jim
Radzienda

Date Observed 9/3/2020
Type Testing Observations



Checklists

9 Checklists sorted by name



CHECKLIST

#9 2020 HVAC Retrofits - Cx Warranty Review



E Cube | 1017.2 - Dist 23 Schools Phase 2

VΟ		IΑ	NK.	TEC	

0% Yes | 0% No | 0% N/A

Type Warranty Review Asset 11 2020 HVAC Retrofits

Lines 35

DESCRIPTION

This Cx warranty review checklist is intended to be reviewed by the owner or facilities engineer. E Cube, Inc. will review with

owner via a phone call or site visit based on the owner's needs. The schedule to complete this checklist is June 2021. **BUILDING OPERATING CONDITIONS:** OAT: 3 OAH: 4 % of occupancy (number of people during occupied mode): 5 Weather/Season: **GENERAL** 6 In general are the classroom heat pumps operating properly? 7 Are there any rooms or areas with hot or cold complaints? 8 Are space temperature levels being maintained at setpoint during occupied and unoccupied modes? 9 Are space humidity levels being maintained at setpoint during occupied and unoccupied modes? 10 Do the occupancy sensors in classrooms operate properly? 11 Equipment shuts down during unoccupied modes if not needed for temperature or humidity control? 12 Is building comfortable at all times? 13 Any particular times of high/low temperatures? **CX ALLOY ISSUES** Have any issues noted during construction reoccurred since project completion?

15 Are there any new issues with heat pumps?

CONTROLS

- Is control system functioning as expected? 16
- 17 Do the controls and graphics workstation operate properly?
- 18 Are trends being collected and reviewed??
- Are BAS alarms at an acceptable level? No excessive or annoying alarms? 19
- 20 Have there been any sequence changes?

Checklists | Printed on 10/15/2020



21 Does equipment respond properly to setpoint changes? 22 Is building CO2 level monitoring working ok? 23 If alarm emails or texts are programmed, do they function properly? 24 Is remote access to BAS functional? **MECHANICAL** Have any issues been noted with the new reheat coils or refrigeration equipment 25 26 Are the OA dampers operating properly 27 Have any alarms been noted within the classroom heat pumps 28 Does the geothermal field, pumps, etc. operate properly? 29 Any leaks, air, water, glycol, condenstate?

#1 HP-100 - HGBP Reheat



Coil

E Cube | 1017.2 - Dist 23 Schools Phase 2





87% Yes | 0% No | 12% N/A

Type Pre-Functional Asset 🐫 HP-100

Lines 38

Н	BP R	EHEAT COIL
J	1	Manufacturer
		Bard
J	2	Model Number
		QWS32BOZWX4LC4
J	3	Serial Number
		D143116662
STOF	RAGE	/ HANDLING
J	4	Unit covered during storage, protected from debris
J	5	Openings covered until installation
GENI	ERAL	INSTALLATION
J	6	Coil located per manufacturer & design
J	7	Coil size and ratings per coordination
J	8	Installed in unit/duct per manufacturer
J	9	Access doors installed upstream for maintenance if applicable
J	10	Unit cleaned and new air filters installed in unit after modifications complete
N/A	11	Firestopping complete on wall, floor, or roof penetrations where applicable
PIPIN	IG AN	D ACCESSORIES
1	12	Piping per dwgs and spec (to coils, drains, valves, etc.)
J	13	All piping devices accessible, adequate clearance for maintenance
J	14	Piping supported independent of unit and coils
J	15	Piping system purged with nitrogen during brazing or silver soldering
J	16	Pipe ends cleaned inside & out, and reemed before assembly
%	17	Control valve / solenoid installed per manufacturer
1	18	Pipe insulation installed where applicable
J	19	Any damaged pipe insulation has been repaired
Check	ilists P	Printed on 10/15/2020



#2 HP-109 - HGBP Reheat



Coil

E Cube | 1017.2 - Dist 23 Schools Phase 2



Type Pre-Functional Asset \$\precep\$ HP-109

Lines 38

Н	BP R	EHEAT COIL
J	1	Manufacturer
		Bard
J	2	Model Number
		QW3S2-BOZWX4LC4
J	3	Serial Number
		D143116665
STOF	RAGE	/ HANDLING
J	4	Unit covered during storage, protected from debris
J	5	Openings covered until installation
GENI	ERAL	INSTALLATION
J	6	Coil located per manufacturer & design
J	7	Coil size and ratings per coordination
J	8	Installed in unit/duct per manufacturer
J	9	Access doors installed upstream for maintenance if applicable
J	10	Unit cleaned and new air filters installed in unit after modifications complete
N/A	11	Firestopping complete on wall, floor, or roof penetrations where applicable
PIPIN	IG AN	D ACCESSORIES
J	12	Piping per dwgs and spec (to coils, drains, valves, etc.)
J	13	All piping devices accessible, adequate clearance for maintenance
J	14	Piping supported independent of unit and coils
J	15	Piping system purged with nitrogen during brazing or silver soldering
J	16	Pipe ends cleaned inside & out, and reemed before assembly
%	17	Control valve / solenoid installed per manufacturer
J	18	Pipe insulation installed where applicable
J	19	Any damaged pipe insulation has been repaired
Check	lists P	Printed on 10/15/2020



#3 HP-116 - HGBP Reheat



Coil

E Cube | 1017.2 - Dist 23 Schools Phase 2





87% Yes | 0% No | 12% N/A

Type Pre-Functional Asset ♀ HP-116

Lines 38

НС	HGBP REHEAT COIL						
J	1	Manufacturer					
		Bard					
J	2	Model Number					
		QW3S2-BOZWX4LC4					
J	3	Serial Number					
		D143116653					
STOR	RAGE	/ HANDLING					
J	4	Unit covered during storage, protected from debris					
J	5	Openings covered until installation					
GENI	ERAL	INSTALLATION					
J	6	Coil located per manufacturer & design					
J	7	Coil size and ratings per coordination					
J	8	Installed in unit/duct per manufacturer					
J	9	Access doors installed upstream for maintenance if applicable					
J	10	Unit cleaned and new air filters installed in unit after modifications complete					
N ∕A	11	Firestopping complete on wall, floor, or roof penetrations where applicable					
PIPIN	IG AN	D ACCESSORIES					
J	12	Piping per dwgs and spec (to coils, drains, valves, etc.)					
J	13	All piping devices accessible, adequate clearance for maintenance					
J	14	Piping supported independent of unit and coils					
J	15	Piping system purged with nitrogen during brazing or silver soldering					
J	16	Pipe ends cleaned inside & out, and reemed before assembly					
½	17	Control valve / solenoid installed per manufacturer					
J	18	Pipe insulation installed where applicable					
J	19	Any damaged pipe insulation has been repaired					
05		Finted on 10/15/2020					





#5 HP-121 - HGBP Reheat



Coil

E Cube | 1017.2 - Dist 23 Schools Phase 2





87% Yes | 0% No | 12% N/A

Type Pre-Functional Asset ♀ HP-121

Lines 38

НС	HGBP REHEAT COIL						
J	1	Manufacturer					
		Bard					
J	2	Model Number					
		QW32B02WX4LC4					
J	3	Serial Number					
		D143116681					
STOR	RAGE	/ HANDLING					
J	4	Unit covered during storage, protected from debris					
J	5	Openings covered until installation					
GENI	ERAL	INSTALLATION					
J	6	Coil located per manufacturer & design					
J	7	Coil size and ratings per coordination					
J	8	Installed in unit/duct per manufacturer					
J	9	Access doors installed upstream for maintenance if applicable					
J	10	Unit cleaned and new air filters installed in unit after modifications complete					
N ∕A	11	Firestopping complete on wall, floor, or roof penetrations where applicable					
PIPIN	IG AN	D ACCESSORIES					
J	12	Piping per dwgs and spec (to coils, drains, valves, etc.)					
J	13	All piping devices accessible, adequate clearance for maintenance					
J	14	Piping supported independent of unit and coils					
J	15	Piping system purged with nitrogen during brazing or silver soldering					
J	16	Pipe ends cleaned inside & out, and reemed before assembly					
½	17	Control valve / solenoid installed per manufacturer					
J	18	Pipe insulation installed where applicable					
J	19	Any damaged pipe insulation has been repaired					
05		Drinted on 40/45/2020					





#6 HP-132 - HGBP Reheat



Coil

E Cube | 1017.2 - Dist 23 Schools Phase 2



87% Yes | 0% No | 12% N/A

Type Pre-Functional Asset ♀ HP-132

Lines 38

HG	HGBP REHEAT COIL						
J	1	Manufacturer					
		Bard					
J	2	Model Number					
		QW32B02WX4LC4					
J	3	Serial Number					
		D143116678					
STOR	AGE	/ HANDLING					
J	4	Unit covered during storage, protected from debris					
J	5	Openings covered until installation					
GENE	RAL	INSTALLATION					
J	6	Coil located per manufacturer & design					
J	7	Coil size and ratings per coordination					
J	8	Installed in unit/duct per manufacturer					
J	9	Access doors installed upstream for maintenance if applicable					
J	10	Unit cleaned and new air filters installed in unit after modifications complete					
%	11	Firestopping complete on wall, floor, or roof penetrations where applicable					
PIPIN	G ANI	D ACCESSORIES					
J	12	Piping per dwgs and spec (to coils, drains, valves, etc.)					
J	13	All piping devices accessible, adequate clearance for maintenance					
J	14	Piping supported independent of unit and coils					
J	15	Piping system purged with nitrogen during brazing or silver soldering					
J	16	Pipe ends cleaned inside & out, and reemed before assembly					
N ∕A	17	Control valve / solenoid installed per manufacturer					
1	18	Pipe insulation installed where applicable					
J	19	Any damaged pipe insulation has been repaired					
Check	ists P	Printed on 10/15/2020					



#7 HP-138 - HGBP Reheat



Coil

E Cube | 1017.2 - Dist 23 Schools Phase 2

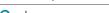


87% Yes | 0% No | 12% N/A

Type Pre-Functional Asset 🤼 HP-138

Lines 38

HG	HGBP REHEAT COIL						
J	1	Manufacturer					
		Bard					
J	2	Model Number					
		QW32B02WX4LC4					
J	3	Serial Number					
		D143116683					
STOR	AGE	/ HANDLING					
J	4	Unit covered during storage, protected from debris					
J	5	Openings covered until installation					
GENE	RAL	INSTALLATION					
J	6	Coil located per manufacturer & design					
J	7	Coil size and ratings per coordination					
J	8	Installed in unit/duct per manufacturer					
J	9	Access doors installed upstream for maintenance if applicable					
J	10	Unit cleaned and new air filters installed in unit after modifications complete					
%	11	Firestopping complete on wall, floor, or roof penetrations where applicable					
PIPIN	G ANI	D ACCESSORIES					
J	12	Piping per dwgs and spec (to coils, drains, valves, etc.)					
J	13	All piping devices accessible, adequate clearance for maintenance					
J	14	Piping supported independent of unit and coils					
J	15	Piping system purged with nitrogen during brazing or silver soldering					
J	16	Pipe ends cleaned inside & out, and reemed before assembly					
N /A	17	Control valve / solenoid installed per manufacturer					
J	18	Pipe insulation installed where applicable					
J	19	Any damaged pipe insulation has been repaired					
Checkl	ists P	Printed on 10/15/2020					





#8 HP-153 - HGBP Reheat



Coil

E Cube | 1017.2 - Dist 23 Schools Phase 2





87% Yes | 0% No | 12% N/A

Type Pre-Functional Asset 🤼 HP-153

Lines 38

HGBP REHEAT COIL							
J	1	Manufacturer					
		Bard					
J	2	Model Number					
		QW32B02WX4LC4					
J	3	Serial Number					
		D143116669					
STOR	AGE	/ HANDLING					
J	4	Unit covered during storage, protected from debris					
J	5	Openings covered until installation					
GENE	RAL	INSTALLATION					
J	6	Coil located per manufacturer & design					
J	7	Coil size and ratings per coordination					
J	8	Installed in unit/duct per manufacturer					
J	9	Access doors installed upstream for maintenance if applicable					
J	10	Unit cleaned and new air filters installed in unit after modifications complete					
½	11	Firestopping complete on wall, floor, or roof penetrations where applicable					
PIPIN	G ANI	D ACCESSORIES					
J	12	Piping per dwgs and spec (to coils, drains, valves, etc.)					
J	13	All piping devices accessible, adequate clearance for maintenance					
J	14	Piping supported independent of unit and coils					
J	15	Piping system purged with nitrogen during brazing or silver soldering					
J	16	Pipe ends cleaned inside & out, and reemed before assembly					
½	17	Control valve / solenoid installed per manufacturer					
J	18	Pipe insulation installed where applicable					
J	19	Any damaged pipe insulation has been repaired					

Checklists | Printed on 10/15/2020



#4 HP-300 - HGBP Reheat



Coil

E Cube | 1017.2 - Dist 23 Schools Phase 2





87% Yes | 0% No | 12% N/A

Type Pre-Functional Asset ♥ HP-300

Lines 38

НС	BP R	EHEAT COIL
J	1	Manufacturer
		Bard
J	2	Model Number
		QW2S2-BOZWX4LC4
1	3	Serial Number
		D143116684
STOF	RAGE	/ HANDLING
J	4	Unit covered during storage, protected from debris
J	5	Openings covered until installation
GENI	ERAL	INSTALLATION
J	6	Coil located per manufacturer & design
J	7	Coil size and ratings per coordination
J	8	Installed in unit/duct per manufacturer
J	9	Access doors installed upstream for maintenance if applicable
J	10	Unit cleaned and new air filters installed in unit after modifications complete
N/A	11	Firestopping complete on wall, floor, or roof penetrations where applicable
PIPIN	IG AN	D ACCESSORIES
J	12	Piping per dwgs and spec (to coils, drains, valves, etc.)
J	13	All piping devices accessible, adequate clearance for maintenance
J	14	Piping supported independent of unit and coils
J	15	Piping system purged with nitrogen during brazing or silver soldering
J	16	Pipe ends cleaned inside & out, and reemed before assembly
%	17	Control valve / solenoid installed per manufacturer
J	18	Pipe insulation installed where applicable
J	19	Any damaged pipe insulation has been repaired
Check	lists P	Printed on 10/15/2020



Tests


2 Tests sorted by **name**



#3 Ross GSHPs - Heat Pump Functional Test



E Cube | 1017.2 - Dist 23 Schools Phase 2



Attempts

Attempt	No. 1 COMPLETED	Status set by Chuck Cusack on 8/17/2020
DESCRIPT	TION	
BARD UN	T VENTILATOR W/HGBP RHC	
USER INT	ERFACE VERIFICATION	
YES 1	Point mapping complete and live data displayed on graphic 1 Issue: TST-3-6	
YES 2	Outdoor air temperature and humidity displayed on main graphic	
YES 3	Graphic layout is per owner requirements	
YES 4	Background graphic of heat pump matches equipment configuration	
YES 5	Links to related graphics operational	
YES 6	Trends setup and recording data	
YES 7	Global setpoint on graphic are adjustable	
COOLING	MODE - DEHUMIDIFICATION MODE OFF - FUNCTIONAL GROUP	TEST
YES 8	Command all heat pumps to occupied mode	
YES 9	Note Cooling Set point Please see attached spreadsheet for reference	
YES 10	Command global setpoint to put all heat pumps in cooling mode	
YES 11	Command global setpoint so dehumidification mode remains off	
YES 12	Heat pumps cycle on and stage compressors on in cooling mode	
YES 13	Discharge air temperature falls below return or space temperature, coolin	g provided
YES 14	Note Discharge Air Temperature Please see attached spreadsheet for reference	
YES 15	Note Return (Room) Air Temperature Please see attached spreadsheet for reference	
YES 16	Hot gas reheat coil not active	
YES 17	Verify reheat piping temperature sensor does not increase temperature	
YES 18	Controls stage to maintain space temperature setpoints	

Tests | Printed on 10/15/2020



NO	19	Note any units that do not function with this sequence
		Class room 108 and 114 see issues
VEO	00	2 Issues: TST-3-10 TST-3-9
YES	20	Collect screenshot of graphics in cooling only mode Honeywell to send screen shots
COOL	ING N	MODE - DEHUMIDIFICATION MODE ON - FUNCTIONAL GROUP TEST
YES	21	Command all heat pumps to occupied mode
YES	22	Note Humidity Set Point
YES	23	Command global setpoint to put all heat pumps in cooling mode
YES	24	Heat pumps cycle on and stage compressors on in cooling mode
YES	25	Discharge air temperature falls below return or space temperature, cooling provided
YES	26	Adjust global setpoint so dehumification mode activates
YES	27	Hot gas reheat coil becomes active, discharge air temperature increases
YES	28	Note Discharge Air Temperature
		Please see attached spreadsheet for reference
YES	29	Note Return (Room) Air Temperature
		Please see attached spreadsheet for reference
YES	30	Verify reheat piping temperature sensor increases temperature
YES	31	Controls stage to maintain space temperature setpoints
YES	32	Note any units that do not function with this sequence
YES	33	Collect screenshot of graphics in cooling / dehumidification mode Honeywell to provide these to us
ALAR	MS A	ND CO2 MODE
YES	34	If space CO2 <= 600 ppm, OAD = 25% open or position based on TAB
YES	35	If space CO2 >= 1000 ppm, OAD = 100% open or position based on TAB
YES	36	Modulate damper linearly when space CO2 > 600 ppm and < 1000 ppm
YES	37	CO2 Alarm shall be generated if CO2 rises above 850 PPM (adj) for 2 min (adj) time delay 1000 PPM
YES	38	If the DAT sensor reaches 40°F, the supply fan shall be disabled
YES	39	If supply fan status <> command, alarm at BAS
YES	40	Note any other alarms that are monitored
		See attached spreadsheets
YES	41	Verify Occ Sensor operation Note time delay (15 min adj)
YES	42	Verify Room Thermostat operation
		Please see attached spreadsheet for reference
YES	43	Note Room Thermostat limits Please see attached spreadsheet for reference

Tests | Printed on 10/15/2020



Issues 11

TST-3-1 CLOSED MODERATE

Please confirm that the damper motors are correctly opening and closing to

the correct position

Rm 114 BAS 70% open Act 50%

Rm 113 BAS 75% open Act 95%

Rm 111 BAS 75% Act 50%

Rm 110 BAS 30% Act 5%

Rm 109 BAS 20% Act 0%

Rm 300 BAS 10% Act 0%

Rm 101 BAS 25% Act 5%

Rm 104 BAS 20% Act 5%

Rm 103 BAS 25% Act 60%

Rm 105 BAS 25% Act 0%

Rm 108 BAS 30% Act 5%

Source Test 3

Ross GSHPs - Heat Pump Functional Test

Identified On 8/12/2020 4:25 PM

Verified

Chuck Cusack on 08/17/2020 at 03:41 PM Commissioning Authority, E Cube, Inc.

TST-3-2 CLOSED MODERATE

Rm 101 No humidity sensor currently installed

Source Test 3

Ross GSHPs - Heat Pump Functional Test

Room 101 trends are attached herewith.


Satnam Singh on 08/20/2020 at 07:20 PM Controls Contractor, Honeywell

Will close when trends are provided to ensure sensor is operating properly

Chuck Cusack on 08/19/2020 at 08:15 AM Commissioning Authority, E Cube, Inc.

Sensor is replaced and working.

Satnam Singh on 08/18/2020 at 07:46 AM Controls Contractor, Honeywell



Room for Hornicity and Temp.3PG



TST-3-3 CLOSED MODERATE

Rm 102 Actuator for OAD did not operate when told to please confirm actuator is receiving proper signal

Source Test 3

Ross GSHPs - Heat Pump Functional Test

Assigned To Honeywell Asset 👭 Ross GSHPs **Discipline Controls** Created By Chuck Cusack Identified On 8/12/2020 4:26 PM

Verified actuator operates correctly

Chuck Cusack on 08/14/2020 at 08:08 AM Commissioning Authority, E Cube, Inc.

TST-3-4 CLOSED MODERATE

Rm 104 OAD actuator is very loud when operated

Source Test 3

Ross GSHPs - Heat Pump Functional Test

Assigned To EMCOR Asset HR Ross GSHPs **Discipline Controls** Created By Chuck Cusack Identified On 8/12/2020 4:27 PM

Changing status to for info only based on discussions with Ted from Emcor actuator operates correctly

Chuck Cusack on 08/19/2020 at 08:14 AM Commissioning Authority, E Cube, Inc.

Actuator was checked for normal operation and was working as demanded. Actuator linkage was lubricated to assist with noise issue

Kameron Koehlhoeffer on 08/18/2020 at 03:39 PM **Mechanical Contractor, EMCOR**

Honeywell has not provided the OAD actuators. Mechanical contractor to address this.

Satnam Singh on 08/18/2020 at 07:49 AM Controls Contractor, Honeywell

TST-3-5 CLOSED MODERATE

All rooms CO2 monitors are reading between 700 and 900 PPM. Range units where set to was found to be set at 2v-10v instead of 0v-10v. Currently a WIP will verify when work is completed

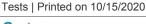
Source Test 3

Ross GSHPs - Heat Pump Functional Test

Assigned To Honeywell Asset | Ross GSHPs **Discipline Controls** Created By Chuck Cusack Identified On 8/12/2020 4:29 PM

Verified that the scaling was corrected

Chuck Cusack on 08/14/2020 at 08:06 AM Commissioning Authority, E Cube, Inc.



TST-3-6 CLOSED HIGH

Graphics and trend logs are incomplete at this time Source Test 3, Attempt 1, Line 1

Point mapping complete and live data displayed on graphic

Assigned To Honeywell Asset HR Ross GSHPs **Discipline Controls** Created By Chuck Cusack Identified On 8/14/2020 8:11 AM

Verified

Chuck Cusack on 08/17/2020 at 07:50 AM Commissioning Authority, E Cube, Inc.

TST-3-7 CLOSED HIGH





Room 112 did not go into dehum mode in the unocc sequence

Source Test 3

Ross GSHPs - Heat Pump Functional Test

Assigned To Honeywell Asset HR Ross GSHPs **Discipline Controls** Created By Chuck Cusack Identified On 8/14/2020 9:09 AM

Verified unit had points overrode not allowing it to go into dehum

Chuck Cusack on 08/17/2020 at 03:42 PM Commissioning Authority, E Cube, Inc.

TST-3-8 CLOSED HIGH





please confirm all temp and humidity sensors are reading and operating correctly (all rooms)

Source Test 3

Ross GSHPs - Heat Pump Functional Test

Assigned To Honeywell Asset ## Ross GSHPs **Discipline Controls** Created By Chuck Cusack Identified On 8/14/2020 9:15 AM

This was verified by Honeywell on 8/15

Chuck Cusack on 08/17/2020 at 07:47 AM Commissioning Authority, E Cube, Inc.



TST-3-9 OPEN HIGH





Class room 108 did not operate correctly in dehumid mode (Emcor is currently working on resolution)

Source Test 3, Attempt 1, Line 19

Note any units that do not function with this sequence

Assigned To EMCOR Asset ## Ross GSHPs **Discipline** Mechanical Created By Chuck Cusack Identified On 8/17/2020 3:37 PM

Team also noted there may be some temperature control issues on the base-building condenser water, as supply temperatures were noted to be lower than expected. Recommend Dist 23 investigate this system.

Mandeep Singh on 10/15/2020 at 03:46 PM E Cube, Inc.

After reviewing the trend report for this room (Ross 108) it appears the hot gas reheat is not able to reach temperature of over 100F during dehumidification mode. Chuck noted when on site that over 100F was typical in other rooms. This is effecting dehum mode. Also please confirm that the OA damper is opening to the correct position as commanded by the BAS. There is concern it does not open to the correct position.

Changing assignment to EMCOR. Note that the controls appear to be operating properly and it appears this is a mechanical issue. Jim Radzienda on 09/03/2020 at 02:21 PM Commissioning Authority, E Cube, Inc.

Satnam, thank you for uploading the trend report. We relocated the report in the files section under "BAS Trends".

Jim Radzienda on 09/03/2020 at 12:36 PM Commissioning Authority, E Cube, Inc.

Trend for 108 is attached herewith.

Satnam Singh on 09/03/2020 at 09:01 AM Controls Contractor, Honeywell

Changing status back to "open" until trend reports are provided as requested. We need trend reports from Honeywell to confirm operation. Honeywell please send trend reports as soon as you can so we can close.

Jim Radzienda on 09/02/2020 at 08:18 AM Commissioning Authority, E Cube, Inc.

Changing status to for info only based on discussions with Ted from Emcor will need to review trend logs to ensure problem is

Chuck Cusack on 08/19/2020 at 08:12 AM Commissioning Authority, E Cube, Inc.

Adjust supply register to direct air from blowing on t-stat. Air blowing direct on t-stat was causing wide temp/humid swings. and also eliminated 'heat delay' after re-heat mode to help maintain temp set point. Unit operating normally and space temp is satisfied Kameron Koehlhoeffer on 08/18/2020 at 03:39 PM

Mechanical Contractor, EMCOR



TST-3-10 CLOSED HIGH

Class room 114 seems to get frozen between modes not allowing unit to switch between heating and dehumid modes assigning to Honeywell and would suggest working with Emcor to ensure problems are corrected **Source** Test 3, Attempt 1, Line 19

Note any units that do not function with this sequence

Assigned To Honeywell

Asset Ross GSHPs

Discipline Controls

Created By Chuck Cusack

Identified On 8/17/2020 3:38 PM

E Cube review the trends related to this issue. The controls appear to be operating properly and maintaining temp and humidity setpoints.

Jim Radzienda on 09/03/2020 at 02:18 PM Commissioning Authority, E Cube, Inc.

Satnam, thank you for uploading the trend report. We relocated the report in the files section under "BAS Trends".

Jim Radzienda on 09/03/2020 at 12:36 PM Commissioning Authority, E Cube, Inc.

Trend attached for the unit.

Satnam Singh on 09/03/2020 at 08:58 AM Controls Contractor, Honeywell

Changing status back to "open" until trend reports are provided as requested. We need trend reports from Honeywell to confirm operation. Honeywell please send trend reports as soon as you can so we can close.

Jim Radzienda on 09/02/2020 at 08:17 AM Commissioning Authority, E Cube, Inc.

Changing status to for info only based on discussions with Ted from Emcor will need to review trend logs to ensure problem is fixed

Chuck Cusack on 08/19/2020 at 08:12 AM Commissioning Authority, E Cube, Inc.

Worked with Emcor to check the unit functioning. Changed the response for heating PID to react faster in heating mode. Currently the room is maintaining the room conditions per setpoint.

Satnam Singh on 08/18/2020 at 11:57 PM Controls Contractor, Honeywell

TST-3-11 CLOSED MODERATE

Class room 109 and 107 missing fan failure points Honeywell WIP **Source** Test 3

Ross GSHPs - Heat Pump Functional Test

Assigned To Honeywell

Asset Ross GSHPs

Discipline Controls

Created By Chuck Cusack

Identified On 8/17/2020 3:45 PM

Changing to closed based on graphic screen shots

Chuck Cusack on 08/19/2020 at 08:11 AM Commissioning Authority, E Cube, Inc.

Files 1

Ross School temps.xlsx 16.9 KB 8/17/2020 3:50 PM



Ross School temps.xlsx | Page 1 of 6

	Coo	ling		Dehum		D	ehum Uno	сс	Min Pc	
Room	RAT	DAT	RAT	DAT	HG Temp	RAT	DAT	OAD %	OAD ACT	
116	62	48	62	58	111	65	58	0	10%	
115	64	44	67	58	106	64	54	0	10%	
114	60	44	60	55	114	58	52	0	10%	
113	63	45	66	60	116	64	55	0	10%	
112	62	45	67	61	100	65	59	0	10%	
111	60	42	64	58	114	61	53	0	8%	
110	61	45	66	61	112	62	57	0	5%	
109	63	46	66	60	116	63	57	0	2%	
107	61	48	66	62	112	60	52	0	10%	
108	60	47	63	55	115	62	57	0	5%	
105	61	47	67	64	119	64	58	0	100%	
106	59	45	60	55	118	60	52	0	90%	
103	62	46	66	60	117	63	55	0	10%	
104	62	47	64	58	120	65	62	0	10%	
102	68	50	66	60	118	69	64	0	0%	
101	65	50	72	64	118	68	62	0	25%	
100	64	48	66	58	111	66	58	0	70%	
300	72	57	68	50	100	68	59	0	2%	

Ross School temps.xlsx | Page 2 of 6

osition						
TAB OAD						
	25%					
	25%					
	25%					
	25%					
	25%					
	25%					
	25%					
	20%					
	20%					
	25%					
	20%					
	25%					
	25%					
	20%					
	20%					
	35%					
	20%					
	5%					


Ross School temps.xlsx | Page 3 of 6

	OCC Heating			CO2 Actual and SP Confirmed				
Room	RAT	DAT	ACT (PPM)	MIN OAD %	SP (PPM)	OAD SP %		
116	78	102	730	10	600	40		
115	81	109	747	25	600	30		
114	78	104	753	20	600	50		
113	87	106	770	10	600	60%		
112	82	112	734	20	600	50		
111	84	112	720	25	600	48		
110	82	105	731	30	600	50		
109	82	108	740	20	600	50		
107	88	112	760	25	600	50		
108	78	107	726	30	600	50		
105	89	115	738	25	600	30		
106	84	112	740	25	600	50		
103	85	111	716	25	600	NA		
104	83	106	722	20	600	48		
102	86	115	728	25	600	NA		
101	84	108	716	25	600	47		
100	83	111	735	25	600	50		
300	85	112	790	10	600	65		

Ross School temps.xlsx | Page 4 of 6

	Tstat operation						
Room	Set Point	Offset +/-	Actual	Humid	Humid SP	Mode	Stat Setting
116	NA	2	NA	NA		NA	NA
115	73	2	73	51	55	Cool	70
114	75	2	64	58	55	Dehum	74
113	72	2	72	50	55	Cool	68
112	72	2	72	63	55	Cool	68
111	. 73	2	70	55	55	Dehum	70
110	72	2	70	52	55	Dehum	70
109	73	2	70	50	55	Dehum	70
107	72	2	68	55	55	Dehum	70
108	76	2	64	56	55	Dehum	82
105	72	2	69	52	55	Dehum	68
106	75	2	66	52	55	Dehum	74
103	72	2	71	56	55	Dehum	60
104	72	2	72	44	55	Cool	70
102	74	2	74	50	55	Deadband	69
101	. 75	2	75	NA	55	NA	NA
100	75	2	72	57	55	Dehum	80
300	73	2	74	51	55	Deadband	70

Stat needs:





Ross School temps.xlsx | Page 6 of 6


			Alarms	-11	2	
	Tempe	rature				
Room	High (120)	Low (40)	CO2 (1000)	Humdity	Fan Fail	
116	Good	Good	Good	Good	Good	
115	Good	Good	Good	Good	Good	
114	Good	Good	Good Good	Good	Good	
113	Good	Good		Good	Good	
112	Good	Good	Good	Good	Good Good Good No point No point	
111	Good	Good	Good Good Good	Good		
110	Good	Good Good		Good		
109	Good			Good Good		
107	Good	Good	Good			
108	Good	Good	Good	Good	Good	
105	Good	Good	Good	Good	Good	
106	Good	Good	Good	Good	Good	
103	Good	Good	Good	Good	Good	
104	Good	Good	Good	Good	Good	
102	Good	Good	Good	Good	Good	
101	Good	Good	Good	Good	Good Good	
100	Good	Good	Good	NA		
300	NA	NA	NA	NA	NA	

Unit was shut off

#4 Sullivan GSHPs - Heat Pump Functional Test



E Cube | 1017.2 - Dist 23 Schools Phase 2



Attempts

Attempt	No. 1 COMPLETED	Status set by Chuck Cusack on 8/17/2020
DESCRIPT	ION	
BARD UNI	T VENTILATOR W/HGBP RHC	
USER INTI	ERFACE VERIFICATION	
YES 1	Point mapping complete and live data displayed on graphic 1 Issue: TST-4-1	
YES 2	Outdoor air temperature and humidity displayed on main graphic	
YES 3	Graphic layout is per owner requirements	
YES 4	Background graphic of heat pump matches equipment configuration	
YES 5	Links to related graphics operational	
YES 6	Trends setup and recording data	
YES 7	Global setpoint on graphic are adjustable	
COOLING	MODE - DEHUMIDIFICATION MODE OFF - FUNCTIONAL GROUP TES	т
YES 8	Command all heat pumps to occupied mode	
YES 9	Note Cooling Set point Please see attached spreadsheet for reference	
YES 10	Command global setpoint to put all heat pumps in cooling mode	
YES 11	Command global setpoint so dehumidification mode remains off	
YES 12	Heat pumps cycle on and stage compressors on in cooling mode	
YES 13	Discharge air temperature falls below return or space temperature, cooling pro	vided
YES 14	Note Discharge Air Temperature Please see attached spreadsheet for reference	
YES 15	Note Return (Room) Air Temperature Please see attached spreadsheet for reference	
YES 16	Hot gas reheat coil not active	
YES 17	Verify reheat piping temperature sensor does not increase temperature	
YES 18	Controls stage to maintain space temperature setpoints	

Tests | Printed on 10/15/2020



YES	19	Note any units that do not function with this sequence
YES	20	Collect screenshot of graphics in cooling only mode Honeywell to provide
COOL	ING N	IODE - DEHUMIDIFICATION MODE ON - FUNCTIONAL GROUP TEST
YES	21	Command all heat pumps to occupied mode
YES	22	Note Humidity Set Point
		Please see attached spreadsheet for reference
YES	23	Command global setpoint to put all heat pumps in cooling mode
YES	24	Heat pumps cycle on and stage compressors on in cooling mode
YES	25	Discharge air temperature falls below return or space temperature, cooling provided
YES	26	Adjust global setpoint so dehumification mode activates
YES	27	Hot gas reheat coil becomes active, discharge air temperature increases
YES	28	Note Discharge Air Temperature
		Please see attached spreadsheet for reference
YES	29	Note Return (Room) Air Temperature
		Please see attached spreadsheet for reference
YES	30	Verify reheat piping temperature sensor increases temperature
YES	31	Controls stage to maintain space temperature setpoints
YES	32	Note any units that do not function with this sequence
YES	33	Collect screenshot of graphics in cooling / dehumidification mode
		Honeywell to provide
ALARI	MS A	ND CO2 MODE
YES	34	If space CO2 <= 600 ppm, OAD = 25% open or position based on TAB
YES	35	If space CO2 >= 1000 ppm, OAD = 100% open or position based on TAB
YES	36	Modulate damper linearly when space CO2 > 600 ppm and < 1000 ppm
YES	37	CO2 Alarm shall be generated if CO2 rises above 850 PPM (adj) for 2 min (adj) time delay 1000 PPM
YES	38	If the DAT sensor reaches 40°F, the supply fan shall be disabled
YES	39	If supply fan status <> command, alarm at BAS
YES	40	Note any other alarms that are monitored
		See attached spreadsheet for reference
YES	41	Verify Occ Sensor operation Note time delay (15 min adj)
YES	42	Verify Room Thermostat operation
		Please see attached spreadsheet for reference
YES	43	Note Room Thermostat limits
		Please see attached spreadsheet for reference

Issues 4

TST-4-1 CLOSED HIGH

Graphics and trends are currently incomplete

Source Test 4, Attempt 1, Line 1

Point mapping complete and live data displayed on graphic

Verified

Chuck Cusack on 08/17/2020 at 08:26 PM Commissioning Authority, E Cube, Inc.

Verified

Chuck Cusack on 08/17/2020 at 07:49 AM Commissioning Authority, E Cube, Inc.

TST-4-2 CLOSED HIGH

Rooms 152,150,138,154,148 were found to be tripped on the freeze stats please verify that the units operating correctly as they seem to do this when they are operated in dehum mode for long periods of time

Source Test 4

Sullivan GSHPs - Heat Pump Functional Test

Verified all where online all weekend

Chuck Cusack on 08/17/2020 at 03:48 PM Commissioning Authority, E Cube, Inc.

TST-4-3 CLOSED HIGH

room 138 has a bad damper actuator it is currently on order

Source Test 4

Sullivan GSHPs - Heat Pump Functional Test

After speaking with Ted from Emcor and he confirmed actuator is operating correctly

Chuck Cusack on 08/19/2020 at 08:13 AM Commissioning Authority, E Cube, Inc.

Damper actuator replaced and tested 8/21/2020

Kameron Koehlhoeffer on 08/17/2020 at 03:50 PM Mechanical Contractor, EMCOR

Went to check actuator operation and found it was now closing all the way except when it was told to open it continued trying to drive past 100% please confirm proper operation

Chuck Cusack on 08/17/2020 at 03:46 PM Commissioning Authority, E Cube, Inc.



TST-4-4 CLOSED HIGH

please verify that all temp and humidity sensors are reading properly (all rooms)

Source Test 4

Sullivan GSHPs - Heat Pump Functional Test

Verified operation via trend logs

Chuck Cusack on 08/17/2020 at 03:49 PM Commissioning Authority, E Cube, Inc.

Files 1

Sullivan School Temps.xlsx

16.2 KB

8/17/2020 3:51 PM




Sullivan School Temps.xlsx | Page 1 of 6

			Т	stat operati	ion			
Room	Set Point	Offset +/-	Actual Mode		Stat setting	Humdity	Hum SP	
154	72	2	71	Deadband	70	50	55	
153	72	2	72	Dehum	70	51	55	
152	73	2	64	Cooling	70	54	55	
151	74	2	76	Cooling	70	50	55	
150	74	2	74	Cooling	70	71	55	
149	74	2	74	Cooling	70	48	55	
148	72	2	73	Cooling	70	53	55	
147	72	2	74	Cooling	70	52	55	
145	72	2	71	Cooling	70	53	55	
119	72	2	73	Cooling	70	54	55	
121	72	2	73	Cooling	70	49	55	
138	72	2	77	CLG/DH	70	55	55	
136	72	2	74	CLG/DH	70	59	55	
134	72	2	75	Cooling	70	50	55	
132	72	2	73	Cooling	70	51	55	
130	73	2	73	CLG/DH	70	56	55	

Sullivan School Temps.xlsx | Page 2 of 6

			CO2 Op	eration			
		Dan	nper		Min Damper		
Room	Actual	Command Actual		Set point	Command	Actual	
154	470	50	50	600	25	10	
153	430	50	40	600	25	10	
152	480	80	75	600	30	5	
151	420	60	60	600	30	20	
150	427	60	75	600	30	20	
149	419	60	60	600	25	30	
148	428	60	80	600	30	30	
147	425	60	45	600	25	51	
145	414	60	50	600	20	10	
119	416	50	40	600	30	5	
121	418	65	50	600	25	20	
138	403	NA	NA	600	NA	NA	
136	424	55	40	600	25	25	
134	416	60	50	600	20	20	
132	437	60	70	600	30	30	
130	408	50	30	600	25	25	

Actuator no operationa







Sullivan School Temps.xlsx | Page 4 of 6

		Dehur	nidification	Mode		
	Air T	emp		Dan	nper	
Room	RAT	DAT	HGT	ACT	CMD	
154	65	56	110	5	25	
153	67	60	114	10	25	
152	59	54	113	5	30	
151	68	61	111	10	30	
150	65	60	113	10	30	
149	66	61	115	5	25	
148	65	60	113	10	30	
147	65	60	113	5	25	
145	66	60	113	5	20	
119	64	59	112	5	25	
121	66	61	114	15	30	
138	67	61	115	5	25	
136	69	65	110	5	25	
134	69	63	122	5	30	
132	67	62	122	5	30	
130	68	62	116	5	25	

Sullivan School Temps.xlsx | Page 5 of 6

		Cooli	ng heating r	nodes		
	Coc	ling		Heating		
Room	RAT	DAT	Damper	RAT	DAT	
154	68	50	5	78	102	
153	67	50	5	80	104	
152	59	47	0	76	100	
151	68	50	20	80	103	
150	63	48	10	80	104	
149	63	48	10	81	105	
148	62	47	10	81	106	
147	65	46	5	81	104	
145	65	47	5	80	98	
119	62	48	5	82	111	
121	62	48	5	85	110	
138	64	48	5	80	97	
136	65	54	10	81	99	
134	66	48	5	85	107	
132	65	50	7	73	111	
130	67	49	5	84	107	

Sullivan School Temps.xlsx | Page 6 of 6

			Alarms	-11	ene
	Tempe	rature			
Room	High (120)	Low (40)	CO2 (1000)	Humidity	Fan Fail Good
154	Good	Good Good Good	Good Good	Good	
153	Good			Good	Good
152	Good		Good	Good	Good Good Good Good Good Good Good
151	Good		Good	Good	
150	Good	Good	Good	Good	
149	Good	Good	Good Good	Good Good Good	
148	Good	Good			
147	Good	Good	Good		
145	Good	Good	Good		
119	Good	Good	Good	Good	Good
121	Good	Good	Good	Good	Good
138	Good	Good	Good	Good	Good
136	Good	Good	Good	Good	Good
134	Good	Good	Good	Good	Good
132	Good	Good	Good	Good	Good
130	Good	Good	Good	Good	Good

Startup Reports



Reheat Install.pdf | Page 1 of 1



EMCOR Services Team Mechanical 431 Lexington Dr. Buffalo Grove, IL 60089 847-229-7600 • Fax: 847.229.7699 www.emcortmi.com

Re-Heat Coil Installation Summary

Date: 9/2/2020

Attention: Brian S. Rominski, CPS Director of Buildings & Grounds

Project: 2020 HVAC Retrofits for Anna Sullivan and Betsy Ross Elementary Schools

Mr. Rominski,

This letter is to inform you and your commissioning personnel of EMCOR's procedure when installing the reheat kits at Anne Sullivan and Betsy Ross middle school. EMCOR Services Team Mechanical, Inc. has completed the upgrade and installation of dehumidification retrofit kits for thirty-four (34) Bard Heat Pumps serving the Betsy Ross and Anne Sullivan classrooms. All materials furnished on this project are in ordinance with the Occupational Safety and Health Act. No products containing asbestos were used during this project.

Installation Guidelines/Procedures:

Recover existing refrigerant from the system and weigh the charge. Once the coil was mounted and piping completed on the Bard units, each unit's refrigerant piping system was pressure tested with nitrogen at 200PSI for 30 minutes. Once this was completed and no leaks verified, the system is then put into a vacuum at 300 microns. EMCOR then charged the units with R410A using "charge-by weight" procedure. Charge by weight means we weigh the refrigerant storage tank while on a scale, and then add refrigerant to the unit until the level of refrigerant matches what is specified on the unit nameplate. EMCOR then powered on units and checked for proper operation in cooling, dehumidification, and heating modes.

Kameron Koehlhoeffer Office: (847)-229-7600 Cell Phone # (224) 477-7193 Email: kkoehlhoeffer@emcor.net

Thank you for this opportunity to be of service.

Sincerely,

Kameron Koehlhoeffer EMCOR Services Team Mechanical

Additional Location: 431 Lexington Drive • Buffalo Grove, IL 60089



TAB Report



Prospect Heights Bard Unit OA & Water.pdf | Page 1 of 40

Superior Test & Balance, Inc.
1320 Chase St STE
Algonquin, IL. 60102 Office (847) 458-8877
NEBB CERT 3438

1320 Chase St STE Algonquin, IL. 60102

Certified Test, Adjust, and **Balance Report**

for

Prospect Heights School District

Address: 700 N Schoenbeck Rd

Prospect Heights, IL 60070

HVAC Contractor: Emcor Team Mechanical

> **ARCON** Architect:

Engineer: AMSCO Engineering

Start Date: 8/5/2020 Finish Date: 8/7/2020





Copyright 2007

Prospect Heights Bard Unit OA & Water

Prospect Heights Bard Unit OA & Water.pdf | Page 2 of 40

Superior Test & Balance, Inc. 1320 Chase St. Ste 1 Office (847) 458-8877 SUPPLEMENTAL Certified 1320 Chase St. Ste 1 Algonquin, IL. 60102 REPORT PROJECT: **Prospect Heights School District** Place text here: HP-300 is low on condenser water GPM. The unit is at the end of a long run. Refrigerant Operations Check out OK. HP-105, HP-119 has a Bad Economizer Actuator - Manual set up Min OA - Honeywell was going to look at Economizers

Copyright 2006

Report by:

Page 2 of 40

Date:_

8/5/2020 to 8/7/2020

Jon Books



Prospect Heights Bard Unit OA & Water.pdf | Page 3 of 40

Superior Test & Balance, Inc 1320 Chase St. Ste 5 Algonquin, IL. 60102 Office (847) 458-881 FAX (847) 458-881			Cer	tified o		IR OUTL	
	Prospect Heights So Class Room 100						
		OUTLE	Г	DESIGN	INITIAL	FINAL	PERCENT OF
AREA SERVED	NO.	TYPE	SIZE	AIRFLOW CFM	AIRFLOW CFM	AIRFLOW CFM	DESIGN
HP-100							
Total Supply	1	Sidewall	-	1150	1145	1145	100%
	-						
Return	1	Sidewall	30"x14"	-735	-1000	-695	95%
	_						
Outside	1	Duct	-	415	145	450	108%
	-						
	┡						
	₩						
	┢						
	\vdash						
						2	
Notes: 20% Min Position for OA Damper							
READINGS BY:	Jon I	Books		TEST DATE:		8/5/20 to 8/7/	20

Page 3 of 40

Prospect Heights Bard Unit OA & Water.pdf | Page 4 of 40

Certified Superior Test & Balance, Inc. AIR OUTLET Office (847) 458-8877 FAX (847) 458-8811 1320 Chase St. Ste 5 Algonquin, IL. 60102 **TEST REPORT** PROJECT: Prospect Heights School District SYSTEM: HP-300 LOCATION: Teacher Lounge Room 300 TEST APPARATUS: Air Flow Hood OUTLET DESIGN INITIAL FINAL PERCENT OF AREA SERVED AIRFLOW AIRFLOW AIRFLOW DESIGN TYPE NO. SIZE CFM CFM CFM HP-300 Total Supply 1 Sidewall 1000 800 1020 102% Return 1 Sidewall 30"x14" -735 -830 -720 98% Outside 1 Duct 100 50 110 110% Notes: 5% Min Position for OA Damper READINGS BY: _____ n Books ____ TEST DATE: ____ 8/5/20 to 8/7/20

Page 4 of 40

Prospect Heights Bard Unit OA & Water.pdf | Page 5 of 40

Certified Superior Test & Balance, Inc. AIR OUTLET Office (847) 458-8877 FAX (847) 458-8811 1320 Chase St. Ste 5 Algonquin, IL. 60102 **TEST REPORT** PROJECT: Prospect Heights School District SYSTEM: HP-101 LOCATION: Class Room 101 TEST APPARATUS: Air Flow Hood OUTLET DESIGN INITIAL FINAL PERCENT OF AREA SERVED AIRFLOW AIRFLOW AIRFLOW DESIGN NO. TYPE SIZE CFM CFM CFM HP-101 Total Supply 1 Sidewall 1400 1480 1480 106% Return 1 Sidewall 48"x14" -870 -1255 -950 109% Outside 1 Duct 530 225 530 100% Notes: 35% Min Position for OA Damper READINGS BY: _____ Jon Books ____ TEST DATE: ____ 8/5/20 to 8/7/20

Page 5 of 40

Prospect Heights Bard Unit OA & Water.pdf | Page 6 of 40

Superior Test & Balance, Inc 1320 Chase St. Ste 5 Algonquin, IL. 60102 Office (847) 458-88 FAX (847) 458-88			Cer	tified o		IR OUTL		
						SYSTEM: HP-102 S: Air Flow Hood		
4854.058458		OUTLE	Т	DESIGN	INITIAL	FINAL	PERCENT OF	
AREA SERVED	NO.	TYPE	SIZE	AIRFLOW CFM	AIRFLOW CFM	AIRFLOW CFM	DESIGN	
HP-102				-2 2				
Total Supply	1	Sidewall	-	1150	1165	1165	101%	
Return	1	Sidewall	30"x14"	-735	-1000	-775	105%	
No. 10070000								
Outside	1	Duct	-	415	145	450	108%	
						-		
	-							
	1							
	\vdash							
	\vdash	7						
Notes: 20% Min Position for OA Damper								
READINGS BY:	Jon I	Books	<u></u>	TEST DATE:		8/5/20 to 8/7/	20	

Page 6 of 40

Prospect Heights Bard Unit OA & Water.pdf | Page 7 of 40

Superior Test & Balance, Inc. 1320 Chase St. Ste 5 Office (847) 458-8877 Algonquin, IL. 60102 FAX (847) 458-8811			Cer	ified o		IR OUTL ST REP	
PROJECT: Pros LOCATION: Class	spect	Heights	School	District			
ADEA GEDVED		OUTLE	г	DESIGN AIRFLOW	INITIAL	FINAL	PERCENT OF
AREA SERVED	NO.	TYPE	SIZE	CFM	AIRFLOW CFM	AIRFLOW CFM	DESIGN
HP-103							
Total Supply	1	Sidewall		1150	1265	1265	110%
Return	1	Sidewall	30"x14"	-735	-1150	-810	110%
22707.758		000000000000000000000000000000000000000					
Outside	1	Sidewall	-	415	115	455	110%
				2			
	\vdash						
	\vdash						
	\vdash						
							-
							× ×
							2 2
Notes: 25% Min Position for C	Notes: 25% Min Position for OA Damper						
READINGS BY:	Jon I	Books	-12	TEST DATE:		8/5/20 to 8/7/	20

Page 7 of 40

Prospect Heights Bard Unit OA & Water.pdf | Page 8 of 40

Certified Superior Test & Balance, Inc. AIR OUTLET Office (847) 458-8877 FAX (847) 458-8811 1320 Chase St. Ste 5 Algonquin, IL. 60102 **TEST REPORT** PROJECT: Prospect Heights School District SYSTEM: HP-104 LOCATION: Class Room 104 TEST APPARATUS: Air Flow Hood OUTLET DESIGN INITIAL FINAL PERCENT OF AREA SERVED AIRFLOW AIRFLOW AIRFLOW DESIGN NO. TYPE SIZE CFM CFM CFM HP-100 Total Supply 1 Sidewall 1150 850 1260 110% Return 1 Sidewall 30"x14" -735 -1000 -810 110% Outside 1 Duct 415 270 450 108% Notes: 20% Min Position for OA Damper READINGS BY: _____ Jon Books ____ TEST DATE: ____ 8/5/20 to 8/7/20

Page 8 of 40

Prospect Heights Bard Unit OA & Water.pdf | Page 9 of 40

Certified Superior Test & Balance, Inc. AIR OUTLET Office (847) 458-8877 FAX (847) 458-8811 1320 Chase St. Ste 5 Algonquin, IL. 60102 **TEST REPORT** PROJECT: Prospect Heights School District SYSTEM: HP-105 LOCATION: Class Room 105 Air Flow Hood TEST APPARATUS: ____ OUTLET DESIGN INITIAL FINAL PERCENT OF AREA SERVED AIRFLOW AIRFLOW AIRFLOW DESIGN NO. **TYPE** SIZE CFM CFM CFM HP-100 Total Supply 1 Sidewall 1150 1230 1230 107% Return 1 Sidewall 30"x14" -735 -970 -850 116% Outside 1 Duct 415 225 400 96% Notes: Bad Economizer Actuator - Manual set up Min OA 20% Min Position for OA Damper READINGS BY: _____ Jon Books _____ TEST DATE: 8/5/20 to 8/7/20

Page 9 of 40

Prospect Heights Bard Unit OA & Water.pdf | Page 10 of 40

Superior Test & Balance, Inc. 1320 Chase St. Ste 5 Office (847) 458-8877 Algonquin, IL. 60102 FAX (847) 458-8811			Cer	tified o		IR OUTL	
PROJECT: Pros LOCATION: Roo					the state of the s		
		OUTLE	Т	DESIGN	INITIAL	FINAL	PERCENT OF
AREA SERVED	NO.	TYPE	SIZE	AIRFLOW CFM	AIRFLOW CFM	AIRFLOW CFM	DESIGN
HP-106				-2 2			
Total Supply	1	Sidewall	-	1150	1260	1260	110%
Return	1	Sidewall	30"x14"	-735	-1115	-810	110%
2000000							
Outside	1	Duct	-	415	145	450	108%
					2		
Notes: 25% Min Position for O	Notes: 25% Min Position for OA Damper						
READINGS BY:	Jon E	Books	<u></u>	TEST DATE:		8/5/20 to 8/7/	20

Page 10 of 40

Prospect Heights Bard Unit OA & Water.pdf | Page 11 of 40

Superior Test & Bal 1320 Chase St. Ste 5 Algonquin, IL. 60102			Ceri	Certified A		IR OUTLET ST REPORT	
PROJECT: Pros LOCATION: Class	pect	Heights	School	District			
AREA SERVED	NO.	OUTLE*	SIZE	DESIGN AIRFLOW CFM	INITIAL AIRFLOW CFM	FINAL AIRFLOW CFM	PERCENT OF DESIGN
HP-107							
Main Supply	1	Sidewall	-	1150	1265	1265	110%
Return	1	Sidewall	30"x14"	-735	-1000	-810	110%
Outside	1	Duct		415	265	455	110%
							<u> </u>
							2
							2
Notes: 20% Min Position for O	A Dam	per					
READINGS BY:	Jon I	Books		TEST DATE:		8/5/20 to 8/7/	20

Page 11 of 40

Prospect Heights Bard Unit OA & Water.pdf | Page 12 of 40

Superior Test & Bal 1320 Chase St. Ste 5 Algonquin, IL. 60102	Balance, Inc. Office (847) 458-8877 FAX (847) 458-8811		Ceri	ified o		AIR OUTLET TEST REPORT		
PROJECT: Pros	pect	Heights :	School	District	SYSTEM: HP-108 ATUS: Air Flow Hood			
AREA SERVED	OUTLET		Г	DESIGN AIRFLOW	INITIAL AIRFLOW	FINAL AIRFLOW	PERCENT OF	
ALLA GLITTED	NO.	TYPE	SIZE	CFM	CFM	CFM	DESIGN	
HP-108					6			
Total Supply	1	Sidewall	-	1150	1175	1175	102%	
Return	1	Sidewall	30"x14"	-735	-900	-725	99%	
Outside	1	Duct		415	175	450	108%	
						7		
Notes: 25% Min Position for O	A Dam	per						
READINGS BY:	Jon E	Books	12	TEST DATE:		8/5/20 to 8/7/	20	

Page 12 of 40

Prospect Heights Bard Unit OA & Water.pdf | Page 13 of 40

Certified Superior Test & Balance, Inc. AIR OUTLET Office (847) 458-8877 FAX (847) 458-8811 1320 Chase St. Ste 5 Algonquin, IL. 60102 **TEST REPORT** PROJECT: Prospect Heights School District SYSTEM: HP-109 LOCATION: Class Room 109 TEST APPARATUS: Air Flow Hood OUTLET DESIGN INITIAL FINAL PERCENT OF AREA SERVED AIRFLOW AIRFLOW AIRFLOW DESIGN NO. TYPE SIZE CFM CFM CFM HP-109 Total Supply 1 Sidewall 1150 1225 1225 107% Return 1 Sidewall 30"x14" -735 -1000 -800 109% Outside 1 Duct 415 225 425 102% Notes: 20% Min Position for OA Damper READINGS BY: _____ Jon Books ____ TEST DATE: ____ 8/5/20 to 8/7/20

Page 13 of 40

Prospect Heights Bard Unit OA & Water.pdf | Page 14 of 40

Superior Test & B	Office (847) 458-8877 FAX (847) 458-8811			rified o	AIR OUTLET TEST REPORT			
1 1 - 1 - 1 - 1 - 1 - 1 - 1 - 1 - 1 - 1					SYSTEM: HP-110 FUS: Air Flow Hood			
AREA SERVED	NO.	OUTLE	SIZE	DESIGN AIRFLOW CFM	INITIAL AIRFLOW CFM	FINAL AIRFLOW CFM	PERCENT OF DESIGN	
HP-110								
Total Supply	1	Sidewall	-	1150	1260	1260	110%	
Return	1	Sidewall	30"x14"	-735	-1010	-805	110%	
	-							
Outside	1	Duct	-	415	250	455	110%	
							-	
	-							
	+							
	-							
							-	
Notes: 25% Min Position for	OA Dam	per						
READINGS BY:	Jon I	Books		TEST DATE:		8/5/20 to 8/7/	20	

Page 14 of 40

Prospect Heights Bard Unit OA & Water.pdf | Page 15 of 40

Superior Test & Bal 1320 Chase St. Ste 5 Algonquin, IL. 60102	Balance, Inc. Office (847) 458-8877 FAX (847) 458-8811		Ceri	ified o	AIR OUTLET TEST REPORT		
PROJECT: Pros LOCATION: Class	pect	Heights :	School	District			
AREA SERVED	OUTLET		Г	DESIGN AIRFLOW	INITIAL AIRFLOW	FINAL AIRFLOW	PERCENT OF
AREA SERVED	NO.	TYPE	SIZE	CFM	CFM	CFM	DESIGN
HP-111					6		
Total Supply	1	Sidewall	-	1150	1240	1240	108%
Return	1	Sidewall	30"x14"	-735	-1000	-785	107%
Outside	1	Duct		415	240	455	110%
					-		
				-			
Notes: 25% Min Position for O	A Dam	per					
READINGS BY:	Jon E	Books	-	TEST DATE:		8/5/20 to 8/7/	20

Page 15 of 40

Prospect Heights Bard Unit OA & Water.pdf | Page 16 of 40

Superior Test & Ba 1320 Chase St. Ste 5 Algonquin, IL. 60102			Ceri	ified o	AIR OUTLET TEST REPORT		
PROJECT: Pros	pect	pect Heights School District Room 108 TEST APPARA					
AREA SERVED	NO.	OUTLE*	SIZE	DESIGN AIRFLOW CFM	INITIAL AIRFLOW CFM	FINAL AIRFLOW CFM	PERCENT OF DESIGN
HP-112							
Total Supply	1	Sidewall	-	1150	1260	1260	110%
Return	1	Sidewall	30"x14"	-735	-1100	-805	110%
Outside	1	Duct		415	-100	455	110%
							100
							-
						2	
Notes: 25% Min Position for O	A Dam	per					
READINGS BY:	Jon I	Books	<u>_</u> _	TEST DATE:		8/5/20 to 8/7/	20

Page 16 of 40

Prospect Heights Bard Unit OA & Water.pdf | Page 17 of 40

Superior Test & Ba 1320 Chase St. Ste 5 Algonquin, IL. 60102			Ceri	Certified T		AIR OUTLET EST REPORT	
PROJECT: Pros LOCATION: Class	pect	Heights	School	District			
AREA SERVED	NO.	OUTLE TYPE	SIZE	DESIGN AIRFLOW CFM	INITIAL AIRFLOW CFM	FINAL AIRFLOW CFM	PERCENT OF DESIGN
HP-113							
Total Supply	1	Sidewall	-	1150	1225	1225	107%
Return	1	Sidewall	30"x14"	-735	-1000	-775	105%
Outside	1	Duct		415	225	-450	-108%
							3
	_						-
				-	-		
							2
Notes: 25% Min Position for C	A Dam	per					
READINGS BY:	Jon I	Books		TEST DATE:		8/5/20 to 8/7/	20

Page 17 of 40

Prospect Heights Bard Unit OA & Water.pdf | Page 18 of 40

Superior Test & Bal 1320 Chase St. Ste 5 Algonquin, IL. 60102	& Balance, Inc. Office (847) 458-8877 FAX (847) 458-8811		Ceri	ified o	AIR OUTLET TEST REPORT		
PROJECT: Pros	pect Heights School District Room 114 TEST APPARA						
AREA SERVED	OUTLET			DESIGN AIRFLOW	INITIAL AIRFLOW	FINAL AIRFLOW	PERCENT OF
	NO.	TYPE	SIZE	CFM	CFM	CFM	DESIGN
HP-114							
Total Supply	1	Sidewall	-	1150	1255	1255	109%
							-
Retum	1	Sidewall	30"x14"	-735	-1165	-810	110%
Outside	1	Duct		415	90	445	107%
				7		7	
Notes: 25% Min Position for O	A Dam	per					
READINGS BY:	Jay M	lorrical	12	TEST DATE:		8/5/20 to 8/7/	20

Page 18 of 40

Prospect Heights Bard Unit OA & Water.pdf | Page 19 of 40

Superior Test & Ba 1320 Chase St. Ste 5 Algonquin, IL. 60102			Ceri	Certified T		NR OUTLET EST REPORT	
PROJECT: Pros LOCATION: Class	pect	Heights	School	District			
AREA SERVED	NO.	OUTLE*	SIZE	DESIGN AIRFLOW CFM	INITIAL AIRFLOW CFM	FINAL AIRFLOW CFM	PERCENT OF DESIGN
HP-115							
Total Supply	1	Sidewall	-	1150	1260	1260	110%
Return	1	Sidewall	30"x14"	-735	-1000	-805	110%
Outside	1	Duct		415	270	455	110%
					<i>2 A</i>		
							100
							-
Notes: 25% Min Position for C	A Dam	per					
READINGS BY:	Jon I	Books		TEST DATE:		8/5/20 to 8/7/	20

Page 19 of 40

Prospect Heights Bard Unit OA & Water.pdf | Page 20 of 40

Superior Test & Bal 1320 Chase St. Ste 5 Algonquin, IL. 60102	Balance, Inc. Office (847) 458-8877 FAX (847) 458-8811		Ceri	ified o	AIR OUTLET TEST REPORT		
					SYSTEM: HP-116 TUS: Air Flow Hood		
4054.050V50	OUTLET		г	DESIGN	INITIAL	FINAL	PERCENT OF
AREA SERVED	NO.	TYPE	SIZE	AIRFLOW CFM	AIRFLOW CFM	AIRFLOW CFM	DESIGN
HP-116							
Total Supply	1	Sidewall	-	1150	1235	1235	107%
Return	1	Sidewall	30"x14"	-735	-1005	-795	108%
Outside	1	Duct		415	240	440	106%
							- 2
							÷
				2			2 2
Notes: 25% Min Position for O.	A Dam	per					
READINGS BY:	Jon E	Books		TEST DATE:		8/5/20 to 8/7/	20

Page 20 of 40

Prospect Heights Bard Unit OA & Water.pdf | Page 21 of 40

Superior Test & Bal 1320 Chase St. Ste 5 Algonquin, IL. 60102	rior Test & Balance, Inc. e St. Ste 5 , IL. 60102 Office (847) 458-8811		Ceri	Certified All TES		R OUTLET ST REPORT	
PROJECT: Pros	pect	pect Heights School District Room 136 TEST APPARA					
AREA SERVED	NO.	OUTLE:	SIZE	DESIGN AIRFLOW CFM	INITIAL AIRFLOW CFM	FINAL AIRFLOW CFM	PERCENT OF DESIGN
HP-136							
Total Supply	1	Sidewall	-	1150	1230	1230	107%
Return	1	Sidewall	30"x14"	-725	-980	-795	110%
78 1. 10. 19.		2 0		8.02		E-100	
Outside Air	1	Duct	-	425	250	435	102%
				-			
					2		<u> </u>
							-
							2
			,				<u> </u>
Notes: 30% Min Position for O	A Dam	per					
READINGS BY:	Jon 8	Books		TEST DATE:		8/5/20 to 8/7/	20

Page 21 of 40

Prospect Heights Bard Unit OA & Water.pdf | Page 22 of 40

Superior Test & B 1320 Chase St. Ste 5 Algonquin, IL. 60102	** **Balance, Inc. Office (847) 458-8877 FAX (847) 458-8811			ified o	AIR OUTLET TEST REPORT				
PROJECT: Pro	ospect	Heights	School	District	SYSTEM: HP-119 Air Flow Hood				
AREA SERVED	NO.	OUTLE	SIZE	DESIGN AIRFLOW CFM	INITIAL AIRFLOW CFM	FINAL AIRFLOW CFM	PERCENT OF DESIGN		
HP-119									
Total Supply	1	Sidewall	-	1150	1230	1230	107%		
Return	1	Sidewall	30"x14"	-725	-980	-795	110%		
Outside Air	1	Duct		425	250	435	102%		
	-								
	-								
	1								
	-								
Notes: 30% Min Position for OA Damper Economizer Actuator not responding to commands. Manually set min position									
READINGS BY:	Jon	Books		TEST DATE:		8/5/20 to 8/7/	20		

Page 22 of 40

Prospect Heights Bard Unit OA & Water.pdf | Page 23 of 40

Superior Test & Bal 1320 Chase St. Ste 5 Algonquin, IL. 60102	rior Test & Balance, Inc. e St. Ste 5 , IL. 60102 Office (847) 458-8877 FAX (847) 458-8811			ertified AIR OUTLET TEST REPORT				
PROJECT: Pros LOCATION: Class	pect	Heights	School	District				
AREA SERVED	NO.	OUTLE:	SIZE	DESIGN AIRFLOW CFM	INITIAL AIRFLOW CFM	FINAL AIRFLOW CFM	PERCENT OF DESIGN	
HP-121								
Total Supply	1	Sidewall	-	1150	1265	1265	110%	
Return	1	Sidewall	30"x14"	-725	-980	-800	110%	
				105		405	4000	
Outside Air	1	Duct	-	425	285	465	109%	
				2	2 A			
							,	
							- X	
Notes: 30% Min Position for OA Damper								
READINGS BY:	Jon I	Books		TEST DATE:		8/5/20 to 8/7/	20	

Page 23 of 40

Prospect Heights Bard Unit OA & Water.pdf | Page 24 of 40

Certified Superior Test & Balance, Inc. AIR OUTLET Office (847) 458-8877 FAX (847) 458-8811 1320 Chase St. Ste 5 Algonquin, IL. 60102 **TEST REPORT** PROJECT: Prospect Heights School District SYSTEM: HP-130 LOCATION: Class Room 130 TEST APPARATUS: Air Flow Hood OUTLET DESIGN INITIAL FINAL PERCENT OF AREA SERVED AIRFLOW AIRFLOW AIRFLOW DESIGN NO. TYPE SIZE CFM CFM CFM HP-130 Total Supply 1 Sidewall 1150 1265 1260 110% Return 1 Sidewall 30"x14" -725 -980 -795 110% Outside Air 1 Duct 425 285 465 109% Notes: 30% Min Position for OA Damper READINGS BY: _____ Jon Books ____ TEST DATE: ____ 8/5/20 to 8/7/20

Page 24 of 40

Prospect Heights Bard Unit OA & Water.pdf | Page 25 of 40

Superior Test & Bal 1320 Chase St. Ste 5 Algonquin, IL. 60102	Fior Test & Balance, Inc. St. Ste 5 IL. 60102 Office (847) 458-8811			Certified AIR OUTLET TEST REPORT				
PROJECT: Pros LOCATION: Class	pect	Heights	School	District				
AREA SERVED	NO.	OUTLE:	SIZE	DESIGN AIRFLOW CFM	INITIAL AIRFLOW CFM	FINAL AIRFLOW CFM	PERCENT OF DESIGN	
HP-132								
Total Supply	1	Sidewall	-	1150	1210	1210	105%	
Return	1	Sidewall	30"x14"	-725	-975	-775	107%	
Outside Air	1	Duct		425	235	435	102%	
							<u> </u>	
							2	
Notes: 30% Min Position for OA Damper								
READINGS BY:	Jon 8	Books		TEST DATE:		8/5/20 to 8/7/	20	

Page 25 of 40

Prospect Heights Bard Unit OA & Water.pdf | Page 26 of 40

Superior Test & Bal 1320 Chase St. Ste 5 Algonquin, IL. 60102	Balance, Inc. Office (847) 458-8877 FAX (847) 458-8811			ified o	AIR OUTLET TEST REPORT			
PROJECT: Pros LOCATION: Class I								
4054.050V50		OUTLET	Г	DESIGN	INITIAL	FINAL	PERCENT OF	
AREA SERVED	NO.	TYPE	SIZE	AIRFLOW CFM	AIRFLOW CFM	AIRFLOW CFM	DESIGN	
HP-134								
Total Supply	1	Sidewall	-	1150	1230	1230	107%	
Return	1	Sidewall	30"x14"	-725	-980	-795	110%	
Outside Air	1	Duct	-	425	250	435	102%	
							2	
							- 10	
							· ·	
							-	
							<u> </u>	
Notes: 30% Min Position for OA Damper								
READINGS BY:	Jon E	Books		TEST DATE:		8/5/20 to 8/7/	20	

Page 26 of 40

Prospect Heights Bard Unit OA & Water.pdf | Page 27 of 40

Superior Test & Bal 1320 Chase St. Ste 5 Algonquin, IL. 60102	Balance, Inc. Office (847) 458-8877 FAX (847) 458-8811			rtified TE		IR OUTLET ST REPORT	
PROJECT: Pros LOCATION: Class	pect	Heights :	School	District			
AREA SERVED		OUTLE	Г	DESIGN AIRFLOW	INITIAL AIRFLOW	FINAL AIRFLOW	PERCENT OF
AREA SERVED	NO.	TYPE	SIZE	CFM	CFM	CFM	DESIGN
HP-136							
Total Supply	1	Sidewall	-	1150	1270	1270	110%
Return	1	Sidewall	30"x14"	-725	-1050	-795	110%
					2		
Outside Air	1	Duct		425	230	465	109%
					-		-
				7			2 7
Notes: 30% Min Position for O	A Dam	per					
READINGS BY:	Jon E	Books		TEST DATE:		8/5/20 to 8/7/	20

Page 27 of 40

Prospect Heights Bard Unit OA & Water.pdf | Page 28 of 40

Superior Test & Ba 1320 Chase St. Ste 5 Algonquin, IL. 60102	ior Test & Balance, Inc. St. Ste 5 IL. 60102 Office (847) 458-8877 FAX (847) 458-8811			AIR OUTLET TEST REPORT				
PROJECT: Pros LOCATION: Class	pect	Heights	School	District				
AREA SERVED	NO.	OUTLE:	T SIZE	DESIGN AIRFLOW CFM	INITIAL AIRFLOW CFM	FINAL AIRFLOW CFM	PERCENT OF DESIGN	
HP-138								
Total Supply	1	Sidewall	-	1150	1270	1265	110%	
Return	1	Sidewall	30"x14"	-725	-980	-800	110%	
2				822	7222		12235	
Outside Air	1	Duct	-	425	290	465	109%	
				-				
	_							
	-						×	
						9		
Notes: 30% Min Position for OA Damper								
READINGS BY:	Jon I	Books		TEST DATE:		8/5/20 to 8/7/	20	

Page 28 of 40

Prospect Heights Bard Unit OA & Water.pdf | Page 29 of 40

Superior Test & Bal 1320 Chase St. Ste 5 Algonquin, IL. 60102	Sk Balance, Inc. Office (847) 458-8877 FAX (847) 458-8811			ified o	AIR OUTLET TEST REPORT			
					rict SYSTEM: HP-145 PARATUS: Air Flow Hood			
		OUTLET	Г	DESIGN	INITIAL	FINAL	PERCENT OF	
AREA SERVED	NO.	TYPE	SIZE	AIRFLOW CFM	AIRFLOW CFM	AIRFLOW CFM	DESIGN	
HP-145								
Total Supply	1	Sidewall	-	1150	1175	1175	102%	
Return	1	Sidewall	30"x14"	-725	-1000	-790	109%	
Outside Air	1	Duct	-	425	175	385	91%	
				,				
		,					<i>i</i>	
Notes: 20% Min Position for OA Damper								
READINGS BY:	Jon 8	Books		TEST DATE:		8/5/20 to 8/7/	20	

Page 29 of 40

Prospect Heights Bard Unit OA & Water.pdf | Page 30 of 40

Superior Test & Bal 1320 Chase St. Ste 5 Algonquin, IL. 60102				ertified AIR OUTLET TEST REPORT				
PROJECT: Pros LOCATION: Class	pect	Heights	School	District				
AREA SERVED	NO.	OUTLE TYPE	SIZE	DESIGN AIRFLOW CFM	INITIAL AIRFLOW CFM	FINAL AIRFLOW CFM	PERCENT OF DESIGN	
HP-147								
Total Supply	1	Sidewall	-	1150	1205	1205	105%	
Return	1	Sidewall	30"x14"	-725	-1080	-795	110%	
Outside Air	1	Duct	-	425	125	435	102%	
							<u> </u>	
							-	
							<i>y</i> 2	
Notes: 30% Min Position for OA Damper								
READINGS BY:	Jon I	Books		TEST DATE:		8/5/20 to 8/7/	20	

Page 30 of 40

Prospect Heights Bard Unit OA & Water.pdf | Page 31 of 40

Superior Test & Bal 1320 Chase St. Ste 5 Algonquin, IL. 60102				Certified AIR OUTLET TEST REPOR			
PROJECT: Pros LOCATION: Class	pect	Heights	School	District			
AREA SERVED	NO.	OUTLE:	SIZE	DESIGN AIRFLOW CFM	INITIAL AIRFLOW CFM	FINAL AIRFLOW CFM	PERCENT OF DESIGN
HP-148							
Total Supply	1	Sidewall	-	1150	1260	1260	110%
Return	1	Sidewall	30"x14"	-725	-1050	-795	110%
2				1020	72729		12235
Outside Air	1	Duct	-	425	210	465	109%
							×
				7		2	
Notes: 30% Min Position for O	A Dam	per					
READINGS BY:	Jon 8	Books		TEST DATE:		8/5/20 to 8/7/	20

Page 31 of 40

Prospect Heights Bard Unit OA & Water.pdf | Page 32 of 40

Superior Test & Bal 1320 Chase St. Ste 5 Algonquin, IL. 60102	ior Test & Balance, Inc. St. Ste 5 IL. 60102 Office (847) 458-8877 FAX (847) 458-8811			Certified AIR OUTLET TEST REPORT				
PROJECT: Pros LOCATION: Class	pect	Heights	School	District				
AREA SERVED	NO.	OUTLE	SIZE	DESIGN AIRFLOW CFM	INITIAL AIRFLOW CFM	FINAL AIRFLOW CFM	PERCENT OF DESIGN	
HP-149								
Total Supply	1	Sidewall	-	1150	1220	1220	106%	
Return	1	Sidewall	30"x14"	-725	-980	-795	110%	
Outside Air	1	Duct	-	425	250	425	100%	
Notes: 25% Min Position for OA Damper								
READINGS BY:	Jon 8	Books		TEST DATE:		8/5/20 to 8/7/	20	

Page 32 of 40

Prospect Heights Bard Unit OA & Water.pdf | Page 33 of 40

Superior Test & Ba 1320 Chase St. Ste 5 Algonquin, IL. 60102	Test & Balance, Inc. e 5 102 Office (847) 458-8877 FAX (847) 458-8811			ified o		AIR OUTLET EST REPORT		
PROJECT: Pros LOCATION: Class	pect	Heights	School	District				
AREA SERVED	NO.	OUTLE:	SIZE	DESIGN AIRFLOW CFM	INITIAL AIRFLOW CFM	FINAL AIRFLOW CFM	PERCENT OF DESIGN	
HP-150								
Total Supply	1	Sidewall	-	1150	1250	1250	109%	
Return	1	Sidewall	30"x14"	-725	-1130	-795	110%	
					<u> </u>			
Outside Air	1	Duct		425	120	455	107%	
							y V	
					·			
Notes: 30% Min Position for OA Damper								
READINGS BY:	Jon I	Books		TEST DATE:		8/5/20 to 8/7/	20	

Page 33 of 40

Prospect Heights Bard Unit OA & Water.pdf | Page 34 of 40

Superior Test & Bal 1320 Chase St. Ste 5 Algonquin, IL. 60102	perior Test & Balance, Inc. Chase St. Ste 5 nquin, IL. 60102 Office (847) 458-8877 FAX (847) 458-8811			ified o	AIR OUTLET TEST REPORT			
PROJECT: Pros LOCATION: Class	pect	Heights	School	District				
AREA SERVED	NO.	OUTLE*	SIZE	DESIGN AIRFLOW CFM	INITIAL AIRFLOW CFM	FINAL AIRFLOW CFM	PERCENT OF DESIGN	
HP-151								
Total Supply	1	Sidewall	-	1150	1230	1230	107%	
Return	1	Sidewall	30"x14"	-725	-980	-795	110%	
Outside	1	Duct		425	250	435	102%	
							<u> </u>	
	2							
					7			
							2	
Notes: 30% Min Position for OA Damper								
READINGS BY:	Jon E	Books		TEST DATE:		8/5/20 to 8/7/	20	

Page 34 of 40

Prospect Heights Bard Unit OA & Water.pdf | Page 35 of 40

Superior Test & B 1320 Chase St. Ste 5 Algonquin, IL. 60102	Office (8	e, Inc. 847) 458-887 17) 458-8811	Cer	ified o		IR OUTL	
PROJECT: Pro							
AREA SERVED	NO.	OUTLE	SIZE	DESIGN AIRFLOW CFM	INITIAL AIRFLOW CFM	FINAL AIRFLOW CFM	PERCENT OF DESIGN
HP-152							
Total Supply	1	Sidewall		1150	1230	1230	107%
Return	1	Sidewall	30"x14"	-725	-980	-795	110%
	+						
Outside	1	Duct		425	250	435	102%
	-						
	-						
Notes: 30% Min Position for	OA Dam	per					
READINGS BY:	Jon I	Books		TEST DATE:		8/5/20 to 8/7/	20

Page 35 of 40

Prospect Heights Bard Unit OA & Water.pdf | Page 36 of 40

Superior Test & Ba 1320 Chase St. Ste 5 Algonquin, IL. 60102	Office (8 FAX (84	e, Inc. 347) 458-887 37) 458-8811	Ceri	ified o		IR OUTL ST REP	
PROJECT: Pros LOCATION: Class	pect	Heights	School	District			
AREA SERVED	NO.	OUTLE:	SIZE	DESIGN AIRFLOW CFM	INITIAL AIRFLOW CFM	FINAL AIRFLOW CFM	PERCENT OF DESIGN
HP-153							
Total Supply	1	Sidewall		1150	1225	1225	107%
							-
Return	1	Sidewall	30"x14"	-725	-975	-795	110%
Outside	1	Duct		425	250	430	101%
							y y
							-
							-
							2 2
Notes: 25% Min Position for O	A Dam	per					
READINGS BY:	Jon I	Books		TEST DATE:		8/5/20 to 8/7/	20

Page 36 of 40

Prospect Heights Bard Unit OA & Water.pdf | Page 37 of 40

Superior Test & Ba 1320 Chase St. Ste 5 Algonquin, IL. 60102	Office (8 FAX (84	e, Inc. 847) 458-8877 87) 458-8811	Ceri	ified o		IR OUTL	
PROJECT: Pros LOCATION: Class	pect	Heights :	School	District			
AREA SERVED		OUTLE	Г	DESIGN AIRFLOW	INITIAL AIRFLOW	FINAL AIRFLOW	PERCENT OF
AREA SERVED	NO.	TYPE	SIZE	CFM	CFM	CFM	DESIGN
HP-154					6		
Total Supply	1	Sidewall	-	1150	1250	1250	109%
Return	1	Sidewall	30"x14"	-725	-1000	-800	110%
Outside Air	1	450	106%				
Notes: 25% Min Position for O	A Dam	per					
READINGS BY:	Jon E	Books		TEST DATE:		8/5/20 to 8/7/	20

Page 37 of 40

Prospect Heights Bard Unit OA & Water.pdf | Page 38 of 40

Superior Test & Balance, Inc. 1320 Chase St. Ste 1 Algonquin, IL. 60102 BALANCE VALVE TEST REPORT

PROJECT:		Prospect Height	s School D	istrict		SYSTEM	: GEO
LOCATION: _			Cla	ssrooms			
SERVICE OR DESIGNATION	SIZE	MANUFACTURER & MODEL	ACTUAL VALVE SETPOINT (DEGREE)	ACTUAL VALVE P.D.	DESIGN GPM	ACTUAL GPM	% OF DESIGN
HP-100	1.00"	*	80%	7.2'	8.00	8.00	100%
HP-300	1.25"	B&G	0	0.5'	8.00	5.80	73%
HP-101	1.25"	*	80%	11.8'	9.00	9.00	100%
HP-102	1.25"	B&G	0	1.1'	8.00	8.60	108%
HP-103	1.00"	*	100%	7.2'	8.00	8.00	100%
HP-104	1.25"	B&G	20	3.7'	8.00	8.70	109%
HP-105	1.00"		100%	9.6	8.00	8.30	104%
HP-106	1.00"	•	100%	7.2'	8.00	8.00	100%
HP-107	1.25"	B&G	38	17.7'	8.00	8.60	108%
HP-108	1.25"	B&G	32	10.0'	8.00	8.60	108%
HP-109	1.25"	B&G	20	8.5'	8.00	8.70	109%
HP-110	1.25"	B&G	20	3.5'	8.00	8.50	106%
HP-111	1.00"	*	8.00	8.00	100%		
HP-112	1.00"	*	100%	9.0'	8.00	8.30	104%
HP-113	1.00"	*	100%	8.3'	8.00	8.00	100%

Notes: * No access to circuit setter. Used Condenser Coil Bundle Pressure Drop for GPM Readings HP_300 is low on GPM. The unit is at the end of a long run. Refrigerant Operations Check out OK

READINGS BY	Jon Books	TEST DATE	8/5/2020 to 8/7/2020
NEADINGS DI	JULI DUUKS	ILOI DAIL	03/2020 10 0/1/2020

Page 38 of 40

Prospect Heights Bard Unit OA & Water.pdf | Page 39 of 40

Superior Test & Balance, Inc. **BALANCE VALVE** Certified o Office (847) 458-8877 TEST REPORT Algonquin, IL. 60102 PROJECT: **Prospect Heights School District** SYSTEM: **GEO** LOCATION: Class Rooms **ACTUAL** SERVICE MANUFACTURER **ACTUAL** VALVE DESIGN **ACTUAL** % OF OR SIZE VALVE SETPOINT **GPM GPM** DESIGN DESIGNATION MODEL P.D. (DEGREE) HP-114 1.00" 100% 9.2' 8.00 8.40 105% HP-115 1.00" 100% 8.3' 8.00 8.30 104% HP-116 1.00" 100% 8.00 8.20 103% 8.2' HP-119 1.00" 108% 100% 10.0' 8.00 8.60 HP-121 1.00" 100% 9.0' 8.00 8.30 104% HP-130 1.00" 100% 8.3' 8.00 8.00 100% HP-132 1.00" 100% 10.4 8.00 8.70 109% HP-134 1.00" 100% 8.00 8.00 100% 8.3' HP-136 1.00" 100% 10.0' 8.00 8.50 106% HP-1368 1.00" 100% 8.3' 8.00 8.00 100% HP-145 1.00" 100% 9.9' 8.00 8.50 106% 1.00" HP-147 100% 10.0' 8.00 8.60 108% HP-148 1.00" 100% 10.0' 8.00 8.60 108% HP-149 1.00" 100% 10.4 8.00 8.70 109% Notes: * No access to circuit setter. Used Condenser Coil Bundle Pressure Drop for GPM Readings

 READINGS BY
 Jon Books
 TEST DATE
 8/5/2020 to 8/7/2020

Page 39 of 40

Prospect Heights Bard Unit OA & Water.pdf | Page 40 of 40

Superior Test & Balance, Inc. **BALANCE VALVE** Certified 2 1320 Chase St. Ste 1 Algonquin, IL. 60102 Office (847) 458-8877 **TEST REPORT** PROJECT: Prospect Heights School District SYSTEM: **GEO** LOCATION: **Class Rooms ACTUAL** SERVICE MANUFACTURER **ACTUAL** VALVE DESIGN **ACTUAL** % OF OR SIZE VALVE SETPOINT **GPM GPM** DESIGN DESIGNATION MODEL P.D. (DEGREE) HP-150 1.00" 100% 10.0' 8.00 8.50 106% HP-151 1.00" 100% 9.7' 8.00 8.40 105% HP-152 1.00" 100% 8.00 8.30 104% 9.8 HP-153 1.00" 100% 10.0' 8.00 8.50 106% HP-154 1.00" 100% 10.2 8.00 8.60 108% Notes: * No access to circuit setter. Used Condenser Coil Bundle Pressure Drop for GPM Readings READINGS BY _______ Jon Books TEST DATE 8/5/2020 to 8/7/2020

Page 40 of 40

BAS Trend Reports



1017.2 Ross HP Trend Rm 108.xlsx | Page 1 of 74

Date	Time	ROS_HP108_OccSnr.PresentValue	ROS_HP108_RmTemp.PresentValue	ROS_HP108_RmHum.PresentValue	ROS_HP108_RmHumSp_Sh.PresentValue	ROS_HP108_EffClgSp.PresentValue	ROS_HP108_EffHtgSp.PresentValue	ROS_HP108_DaTemp.PresentValue	ROS_HP108_FanSts.PresentValue	ROS_HP108_CompStg1En.PresentValue	ROS_HP108_CompStg2En.PresentValue	ROS_HP108_DehumEn.PresentValue	ROS_HP108_HotGasRHTemp.PresentValue
9/3/2020	8:24:00 AM	1	71.21	59.81	60	75.62	71.62	61.73	1	0	0	0.33	80.14
9/3/2020	8:18:00 AM	1	71.38	59.79	60	75.62	71.62	62.59	1	0	0	0.33	80.88
9/3/2020	8:12:00 AM	1	72.22	59.52	60	75.62	71.62	62.76	1	0	0	0.17	79.69
9/3/2020	8:06:00 AM	1	72.22	59.59	60	75.62	71.62	63.12	1	0	0	0.17	78.36
9/3/2020	8:00:00 AM	1	72.22	59.58	60	75.62	71.62	63.99	1	0	0	0.17	79.14
9/3/2020	7:54:00 AM	1	72.22	59.46	60	75.62	71.62	66.05	1	0	0	0.33	76.89
9/3/2020	7:48:00 AM	0.33	72.22	59.71	60	75.62	71.62	71.11	0.33	0	0	0	67.05
9/3/2020	7:42:00 AM	0	72.22	59.79	60	75.62	71.62	71.11	0	0	0	0	67.03
9/3/2020	7:36:00 AM	0	72.22	59.85	60	75.62	71.62	71.11	0	0	0	0	67
9/3/2020	7:30:00 AM	0	72.22	59.93	60	75.62	71.62	71.11	0	0	0	0	67.03
9/3/2020	7:24:00 AM	0	72.22	60	60	75.62	71.62	70.04	0	0	0	0	67
9/3/2020	7:18:00 AM	0	72.22	60.09	60	75.62	71.62	70.04	0	0	0	0	67
9/3/2020	7:12:00 AM	0	72.22	60.3	60	75.62	71.62	70.04	0	0	0	0	67.04
9/3/2020	7:06:00 AM	0	72.22	60.38	60	75.62	71.62	70.04	0	0	0	0	67.11
9/3/2020	7:00:00 AM	0	72.22	60.27	60	75.62	71.62	70.04	0.5	0	0	0	67.19
9/3/2020	6:54:00 AM	0	72.22	59.73	60	75.62	71.62	70.04	1	0	0	0	67.2
9/3/2020	6:48:00 AM	0	72.22	59.83	60	75.62	71.62	70.04	1	0	0	0	67.09
9/3/2020	6:42:00 AM	0.83	72.22	59.39	60	75.62	71.62	70.04	1	0	0	0	66.96
9/3/2020	6:36:00 AM	1	72.22	59.4	60	75.62	71.62	70.4	1	0	0	0	66.75
9/3/2020	6:30:00 AM	0.33	72.22	59.09	60	75.62	71.62	71.98	0.33	0	0	0	66.6
9/3/2020	6:24:00 AM	0	72.22		60	75.62	71.62	72.16	0	0	0	0	66.64
9/3/2020	6:18:00 AM	0	72.53	59.03	60	75.62	71.62	72.23	0	0	0	0	66.65
9/3/2020	6:12:00 AM	0		59.03	60	75.62	71.62	72.23	0	0	0	0	66.69
9/3/2020	6:06:00 AM	0	72.53		60	75.62	71.62	72.23	0	0	0	0	66.7
9/3/2020	6:00:00 AM	0	72.53	58.98	60	75.62	71.62	72.23	0	0	0	0	66.7
9/3/2020	5:54:00 AM	0	72.53		60	75.62		72.23	0	0	0	0	66.73
9/3/2020	5:48:00 AM	0	72.53		60		71.62	72.23	0	0	0	0	66.75
9/3/2020	5:42:00 AM	0	72.53		60		71.62	72.23	0	0	0	0	66.79
9/3/2020	5:36:00 AM	0	72.53		60		71.62	72.23	0	0	0	0	66.8
9/3/2020	5:30:00 AM	0	72.53		60	75.62		72.23	0	0	0	0	66.83
9/3/2020	5:24:00 AM	0	72.53	58.98	60	75.62	71.62	72.23	0	0	0	0	66.87

1017.2 Ross HP Trend Rm 108.xlsx | Page 2 of 74

9/3/2020	5:18:00 AM	0	72.53	58.98	60	75.62	71.62	72.23	0	0	0	0	66.87
9/3/2020	5:12:00 AM	0	72.53	58.97	60	75.62	71.62	72.23	0	0	0	0	66.89
9/3/2020	5:06:00 AM	0	72.53	58.96	60	75.62	71.62	72.23	0	0	0	0	66.92
9/3/2020	5:00:00 AM	0	72.53	58.96	60	75.62	71.62	72.23	0	0	0	0	66.96
9/3/2020	4:54:00 AM	0	72.53	58.94	60	75.62	71.62	72.23	0	0	0	0	66.97
9/3/2020	4:48:00 AM	0	72.53	58.9	60	75.62	71.62	72.23	0	0	0	0	66.99
9/3/2020	4:42:00 AM	0	72.53	58.93	60	75.62	71.62	72.23	0	0	0	0	66.97
9/3/2020	4:36:00 AM	0	72.53	58.95	60	75.62	71.62	72.23	0	0	0	0	66.96
9/3/2020	4:30:00 AM	0	72.53	58.94	60	75.62	71.62	72.23	0	0	0	0	67
9/3/2020	4:24:00 AM	0	72.53	58.93	60	75.62	71.62	72.23	0	0	0	0	66.96
9/3/2020	4:18:00 AM	0	72.53	58.97	60	75.62	71.62	72.23	0	0	0	0	66.97
9/3/2020	4:12:00 AM	0	72.53	59.01	60	75.62	71.62	72.23	0	0	0	0	66.97
9/3/2020	4:06:00 AM	0	72.53	59.02	60	75.62	71.62	72.23	0	0	0	0	66.96
9/3/2020	4:00:00 AM	0	72.53	58.99	60	75.62	71.62	72.23	0	0	0	0	67
9/3/2020	3:54:00 AM	0	72.53	59.04	60	75.62	71.62	72.23	0	0	0	0	66.97
9/3/2020	3:48:00 AM	0	72.53	59.06	60	75.62	71.62	72.23	0	0	0	0	66.99
9/3/2020	3:42:00 AM	0	72.53	59.05	60	75.62	71.62	72.23	0	0	0	0	67.01
9/3/2020	3:36:00 AM	0	72.53	59.02	60	75.62	71.62	72.23	0	0	0	0	67.03
9/3/2020	3:30:00 AM	0	72.53	58.98	60	75.62	71.62	72.23	0	0	0	0	67.01
9/3/2020	3:24:00 AM	0	72.53	58.98	60	75.62	71.62	72.23	0	0	0	0	67.05
9/3/2020	3:18:00 AM	0	72.53	58.99	60	75.62	71.62	72.23	0	0	0	0	67.15
9/3/2020	3:12:00 AM	0	72.53	58.99	60	75.62	71.62	72.23	0	0	0	0	67.12
9/3/2020	3:06:00 AM	0	72.53	58.96	60	75.62	71.62	72.23	0	0	0	0	67.15
9/3/2020	3:00:00 AM	0	72.53	58.96	60	75.62	71.62	72.23	0	0	0	0	67.19
9/3/2020	2:54:00 AM	0	72.53	58.93	60	75.62	71.62	72.23	0	0	0	0	67.24
9/3/2020	2:48:00 AM	0	72.53	58.91	60	75.62	71.62	72.23	0	0	0	0	67.24
9/3/2020	2:42:00 AM	0	72.53	58.87	60	75.62	71.62	72.23	0	0	0	0	67.25
9/3/2020	2:36:00 AM	0	72.53	58.84	60	75.62	71.62	72.23	0	0	0	0	67.35
9/3/2020	2:30:00 AM	0	72.53	58.8	60	75.62	71.62	72.23	0	0	0	0	67.37
9/3/2020	2:24:00 AM	0	72.53	58.78	60	75.62	71.62	72.23	0	0	0	0	67.39
9/3/2020	2:18:00 AM	0	72.53	58.78	60	75.62	71.62	72.23	0	0	0	0	67.45
9/3/2020	2:12:00 AM	0	72.53	58.75	60	75.62	71.62	72.23	0	0	0	0	67.54
9/3/2020	2:06:00 AM	0	72.53	58.72	60	75.62	71.62	72.23	0	0	0	0	67.59
9/3/2020	2:00:00 AM	0	72.53	58.7	60	75.62	71.62	72.23	0	0	0	0	67.59
9/3/2020	1:54:00 AM	0	72.53	58.72	60	75.62	71.62	72.23	0	0	0	0	67.67
9/3/2020	1:48:00 AM	0	72.53	58.75	60	75.62	71.62	72.23	0	0	0	0	67.65
9/3/2020	1:42:00 AM	0	72.53	58.75	60	75.62	71.62	72.23	0	0	0	0	67.67
9/3/2020	1:36:00 AM	0	72.53	58.76	60	75.62	71.62	72.23	0	0	0	0	67.7
9/3/2020	1:30:00 AM	0	72.53	58.78	60	75.62	71.62	72.23	0	0	0	0	67.72
9/3/2020	1:24:00 AM	0	72.53	58.81	60	75.62	71.62	72.23	0	0	0	0	67.7
9/3/2020	1:18:00 AM	0	72.53	58.86	60	75.62	71.62	72.23	0	0	0	0	67.7
9/3/2020	1:12:00 AM	0	72.53	58.94	60	75.62	71.62	72.23	0	0	0	0	67.62
9/3/2020	1:06:00 AM	0	72.53	59.01	60	75.62	71.62	72.23	0	0	0	0	67.61
9/3/2020	1:00:00 AM	0	72.53	59.04	60	75.62	71.62	72.23	0	0	0	0	67.57
9/3/2020	12:54:00 AM	0	72.53	59.02	60	75.62	71.62	72.23	0	0	0	0	67.58
9/3/2020	12:48:00 AM	0	72.53	59.06	60	75.62	71.62	72.23	0	0	0	0	67.58
9/3/2020	12:42:00 AM	0	72.53	59.04	60	75.62	71.62	72.23	0	0	0	0	67.57

1017.2 Ross HP Trend Rm 108.xlsx | Page 3 of 74

9/3/2020	12:36:00 AM	0	72.53	59.07	60	75.62	71.62	72.23	0	0	0	0	67.58
9/3/2020	12:30:00 AM	0	72.53	59.13	60	75.62	71.62	72.23	0	0	0	0	67.63
9/3/2020	12:24:00 AM	0	72.53	59.14	60	75.62	71.62	72.23	0	0	0	0	67.66
9/3/2020	12:18:00 AM	0	72.53	59.08	60	75.62	71.62	72.23	0	0	0	0	67.71
9/3/2020	12:12:00 AM	0	72.53	59.12	60	75.62	71.62	72.23	0	0	0	0	67.72
9/3/2020	12:06:00 AM	0	72.53	59.11	60	75.62	71.62	72.23	0	0	0	0	67.78
9/3/2020	12:00:00 AM	0	72.53	59.1	60	75.62	71.62	72.23	0	0	0	0	67.75
9/2/2020	11:54:00 PM	0	72.53	59	60	75.62	71.62	72.23	0	0	0	0	67.74
9/2/2020	11:48:00 PM	0	72.53	59.1	60	75.62	71.62	72.23	0	0	0	0	67.75
9/2/2020	11:42:00 PM	0	72.53	59.08	60	75.62	71.62	72.23	0	0	0	0	67.79
9/2/2020	11:36:00 PM	0	72.53	59.09	60	75.62	71.62	72.23	0	0	0	0	67.78
9/2/2020	11:30:00 PM	0	72.53	59.08	60	75.62	71.62	72.23	0	0	0	0	67.79
9/2/2020	11:24:00 PM	0	72.53	59.08	60	75.62	71.62	72.23	0	0	0	0	67.81
9/2/2020	11:18:00 PM	0	72.53	59.09	60	75.62	71.62	72.23	0	0	0	0	67.81
9/2/2020	11:12:00 PM	0	72.53	59.11	60	75.62	71.62	72.23	0	0	0	0	67.84
9/2/2020	11:06:00 PM	0	72.53	59.11	60	75.62	71.62	72.23	0	0	0	0	67.79
9/2/2020	11:00:00 PM	0	72.53	59.1	60	75.62	71.62	71.71	0	0	0	0	67.84
9/2/2020	10:54:00 PM	0	72.53	59.07	60	75.62	71.62	71.18	0	0	0	0	67.89
9/2/2020	10:48:00 PM	0	72.53	59.05	60	75.62	71.62	71.18	0	0	0	0	67.94
9/2/2020	10:42:00 PM	0	72.53	59	60	75.62	71.62	71.18	0	0	0	0	68.01
9/2/2020	10:36:00 PM	0	72.53	58.87	60	75.62	71.62	71.18	0	0	0	0	67.96
9/2/2020	10:30:00 PM	0	72.53	58.86	60	75.62	71.62	71.18	0	0	0	0	67.92
9/2/2020	10:24:00 PM	0	72.53	58.85	60	75.62	71.62	71.18	0	0	0	0	67.88
9/2/2020	10:18:00 PM	0	72.53	58.85	60	75.62	71.62	71.18	0	0	0	0	67.93
9/2/2020	10:12:00 PM	0	72.53	58.85	60	75.62	71.62	71.18	0	0	0	0	67.98
9/2/2020	10:06:00 PM	0	72.53	58.89	60	75.62	71.62	71.18	0	0	0	0	67.99
9/2/2020	10:00:00 PM	0	72.53	58.9	60	75.62	71.62	71.18	0	0	0	0	68.07
9/2/2020	9:54:00 PM	0	72.53	58.82	60	75.62	71.62	71.18	0	0	0	0	68.13
9/2/2020	9:48:00 PM	0	72.53	58.81	60	75.62	71.62	71.18	0	0	0	0	68.16
9/2/2020	9:42:00 PM	0	72.53	58.86	60	75.62	71.62	71.18	0	0	0	0	68.09
9/2/2020	9:36:00 PM	0	72.53	58.93	60	75.62	71.62	71.18	0	0	0	0	67.93
9/2/2020	9:30:00 PM	0	72.53	58.94	60	75.62	71.62	71.18	0	0	0	0	67.84
9/2/2020	9:24:00 PM	0	72.53	58.94	60	75.62	71.62	71.18	0	0	0	0	67.87
9/2/2020	9:18:00 PM	0	72.53	58.93	60	75.62	71.62	71.18	0	0	0	0	67.84
9/2/2020	9:12:00 PM	0	71.8	58.93	60	75.62	71.62	70.2	0	0	0	0	67.87
9/2/2020	9:06:00 PM	0	71.8	58.94	60	75.62	71.62	70.2	0	0	0	0	67.89
9/2/2020	9:00:00 PM	0	71.8	58.93	60	75.62	71.62	70.2	0	0	0	0	67.96
9/2/2020	8:54:00 PM	0	71.8	58.92	60	75.62	71.62	70.2	0	0	0	0	67.99
9/2/2020	8:48:00 PM	0	71.8	58.85	60	75.62	71.62	70.2	0	0	0	0	67.9
9/2/2020	8:42:00 PM	0	71.8	58.81	60	75.62	71.62	70.2	0	0	0	0	67.83
9/2/2020	8:36:00 PM	0	71.8	58.79	60	75.62	71.62	70.02	0	0	0	0	67.83
9/2/2020	8:30:00 PM	0	71.8	58.75	60	75.62	71.62	69.12	0	0	0	0	67.81
9/2/2020	8:24:00 PM	0	71.8	58.71	60	75.62	71.62	69.12	0	0	0	0	67.76
9/2/2020	8:18:00 PM	0	71.8	58.69	60	75.62	71.62	69.12	0	0	0	0	67.8
9/2/2020	8:12:00 PM	0	71.8	58.7	60	75.62	71.62	69.12	0	0	0	0	67.87
9/2/2020	8:06:00 PM	0	71.8	58.71	60	75.62	71.62	68.27	0	0	0	0	67.98
9/2/2020	8:00:00 PM	0	71.8	58.71	60	75.62	71.62	68.1	0	0	0	0	68.17

1017.2 Ross HP Trend Rm 108.xlsx | Page 4 of 74

9/2/2020	7:54:00 PM	0	71.8	58.75	60	75.62	71.62	67.93	0	0	0	0	68.47
9/2/2020	7:48:00 PM	0	71.8	58.82	60	75.62	71.62	67.08	0	0	0	0	68.97
9/2/2020	7:42:00 PM	0	71.8	59.01	60	75.62	71.62	66.55	0	0	0	0	69.79
9/2/2020	7:36:00 PM	0	71.8	59.2	60	75.62	71.62	65.67	0	0	0	0	71.13
9/2/2020	7:30:00 PM	0	71.8	59.19	60	75.62	71.62	64.62	0	0	0	0	73.48
9/2/2020	7:24:00 PM	0	71.8	58.8	60	75.62	71.62	63.11	0	0	0	0	77.95
9/2/2020	7:18:00 PM	0	71.8	59.84	60	75.62	71.62	63.11	0.83	0	0	0.17	81.22
9/2/2020	7:12:00 PM	0	71.8	59.71	60	75.62	71.62	64.99	1	0	0	0.33	80.75
9/2/2020	7:06:00 PM	0.33	71.8	60.36	60	75.62	71.62	71.58	1	0.5	0	0.5	81.47
9/2/2020	7:00:00 PM	1	71.8	59.79	60	75.62	71.62	63.19	1	0	0	0.17	81.12
9/2/2020	6:54:00 PM	1	71.8	60.04	60	75.62	71.62	66.49	1	0	0	0.33	81.97
9/2/2020	6:48:00 PM	1	71.8	60.02	60	75.62	71.62	71.05	1	0.67	0	0.33	79.27
9/2/2020	6:42:00 PM	1	71.8	59.83	60	75.62	71.62	64.08	1	0	0	0.5	82.39
9/2/2020	6:36:00 PM	1	71.8	59.91	60	75.62	71.62	66.73	1	0	0	0.33	80.29
9/2/2020	6:30:00 PM	1	71.8	60.16	60	75.62	71.62	69.36	1	0.67	0	0.33	81.79
9/2/2020	6:24:00 PM	1	71.8	59.92	60	75.62	71.62	63.02	1	0	0	0.33	81.55
9/2/2020	6:18:00 PM	1	71.8	59.71	60	75.62	71.62	64.25	1	0	0	0.33	80.55
9/2/2020	6:12:00 PM	1	71.8	61.07	60	75.62	71.62	70.56	1	0.67	0	0.5	83.03
9/2/2020	6:06:00 PM	1	71.8	59.96	60	75.62	71.62	62.42	1	0	0	0.33	85.58
9/2/2020	6:00:00 PM	1	71.8	59.84	60	75.62	71.62	63.28	1	0	0	0.33	86.03
9/2/2020	5:54:00 PM	1	71.8	60.23	60	75.62	71.62	64.17	1	0	0	0.33	83.48
9/2/2020	5:48:00 PM	1	71.8	61.83	60	75.62	71.62	71.45	1	0.5	0	0.67	82.25
9/2/2020	5:42:00 PM	1	71.8	59.94	60	75.62	71.62	63.02	1	0	0	0.5	85.5
9/2/2020	5:36:00 PM	1	71.8	59.9	60	75.62	71.62	63.02	1	0	0	0.33	84.49
9/2/2020	5:30:00 PM	1	71.8	60.02	60	75.62	71.62	63.36	1	0	0	0.33	84.28
9/2/2020	5:24:00 PM	1	71.8	61.72	60	75.62	71.62	71.06	1	0.33	0	0.83	83.74
9/2/2020	5:18:00 PM	1	71.8	60.19	60	75.62	71.62	62.94	1	0.33	0	0.33	84.65
9/2/2020	5:12:00 PM	1	71.8	59.97	60	75.62	71.62	62.94	1	0	0	0.33	86.33
9/2/2020	5:06:00 PM	1	71.8	59.9	60	75.62	71.62	62.94	1	0	0	0.33	85.13
9/2/2020	5:00:00 PM	1	71.8	59.98	60	75.62	71.62	62.94	1	0	0	0.33	85.38
9/2/2020	4:54:00 PM	1	71.8	59.71	60	75.62	71.62	62.94	1	0	0	0.33	86.03
9/2/2020	4:48:00 PM	1	72.64	59.73	60	75.62	71.62	62.94	1	0	0	0.33	85.25
9/2/2020	4:42:00 PM	1	72.81	60.18	60	75.62	71.62	63.11	1	0	0	0.33	87.86
9/2/2020	4:36:00 PM	1	72.81	60.11	60	75.62	71.62	63.96	1	0	0	0.5	86.9
9/2/2020	4:30:00 PM	1	72.81	60.4	60	75.62	71.62	63.96	1	0	0	0.33	86.49
9/2/2020	4:24:00 PM	1	72.81	60.45	60	75.62	71.62	64.81	1	0	0	0.33	84.65
9/2/2020	4:18:00 PM	1	71.8	62.52	60	75.62	71.62	70.14	1	0.5	0	0.67	83.88
9/2/2020	4:12:00 PM	1		62.71	60		71.62	69.69	1	0.17	0		87.66
9/2/2020	4:06:00 PM	1		61.18	60		71.62	66.56	1	0.33	0	0.5	87.47
9/2/2020	4:00:00 PM	1		61.31	60	75.62		68.53	1	0.67	0	0.33	83.02
9/2/2020	3:54:00 PM	1		63.04	60		71.62	69.41	1	0.33	0	0.83	86.18
9/2/2020	3:48:00 PM	1		62.28	60	75.62		68.2	1	0.17	0	0.67	88.05
9/2/2020	3:42:00 PM	1		60.69	60		71.62	65.96	1	0.67	0	0.33	85.54
9/2/2020	3:36:00 PM	1		63.26	60		71.62	68.38	1	0.5	0	0.67	86.3
9/2/2020	3:30:00 PM	1		63.08	60		71.62	68.03	1	0	0	0.83	88.25
9/2/2020	3:24:00 PM	1	71.8	60.6	60		71.62	65.24	1	0.5	0	0.5	87.37
9/2/2020	3:18:00 PM	1	71.8	63.07	60	75.62	71.62	67.37	1	0.5	0	0.5	85.32

1017.2 Ross HP Trend Rm 108.xlsx | Page 5 of 74

9/2/2020	3:12:00 PM	1	71.8		60	75.62	71.62	68.04	1	0.17	0	0.83	87.79
9/2/2020	3:06:00 PM	1	71.8	61.35	60	75.62	71.62	65.05	1	0.33	0	0.5	87.19
9/2/2020	3:00:00 PM	1	71.8	62.32	60	75.62	71.62	67.07	1	0.5	0	0.5	85.44
9/2/2020	2:54:00 PM	1	71.8	64.08	60	75.62	71.62	67.5	1	0.17	0	1	86.4
9/2/2020	2:48:00 PM	1	71.8	60.76	60	75.62	71.62	65.32	1	0.33	0	0.5	86.03
9/2/2020	2:42:00 PM	1	71.8	65.14	60	75.62	71.62	73.96	1	0.67	0.33	0.67	83.38
9/2/2020	2:36:00 PM	1	71.8	62.57	60	75.62	71.62	65.69	1	0.17	0	0.67	89.68
9/2/2020	2:30:00 PM	1	71.8	61.21	60	75.62	71.62	65.14	1	0.5	0	0.5	82.87
9/2/2020	2:24:00 PM	1	71.8	64.56	60	75.62	71.62	67.59	1	0.5	0	0.83	84.34
9/2/2020	2:18:00 PM	1	71.8	61.79	60	75.62	71.62	67.15	1	0.17	0	0.67	88.61
9/2/2020	2:12:00 PM	1	71.8	63.82	60	75.62	71.62	71.79	1	0.83	0.5	0.5	83.89
9/2/2020	2:06:00 PM	1	71.8	64.6	60	75.62	71.62	67.15	1	0	0	0.83	88.76
9/2/2020	2:00:00 PM	1	71.8	60.31	60	75.62	71.62	65.29	1	0.5	0	0.5	85.37
9/2/2020	1:54:00 PM	1	71.8	66.36	60	75.62	71.62	73.74	1	0.5	0.33	0.83	84.47
9/2/2020	1:48:00 PM	1	71.8	61.49	60	75.62	71.62	64.87	1	0.17	0	0.5	90.21
9/2/2020	1:42:00 PM	1	71.8	62.5	60	75.62	71.62	66.42	1	0.5	0	0.5	83.66
9/2/2020	1:36:00 PM	1	71.8	65.52	60	75.62	71.62	67.56	1	0.17	0	1	86.31
9/2/2020	1:30:00 PM	1	71.8	60.3	60	75.62	71.62	65.07	1	0.33	0	0.5	87.25
9/2/2020	1:24:00 PM	1	71.8	66.38	60	75.62	71.62	74.18	1	0.5	0.33	0.83	83
9/2/2020	1:18:00 PM	1	71.8	61.57	60	75.62	71.62	65.49	1	0.17	0	0.67	89.86
9/2/2020	1:12:00 PM	1	71.8	62.26	60	75.62	71.62	65.82	1	0.5	0	0.5	85.38
9/2/2020	1:06:00 PM	1	71.8	65.52	60	75.62	71.62	73.29	1	0.17	0	1	85
9/2/2020	1:00:00 PM	1	71.8	61.36	60	75.62	71.62	64.74	1	0.5	0.33	0.5	86.94
	12:54:00 PM	1	71.8	64.57	60	75.62	71.62	66.59	1	0.5	0	0.67	85.28
	12:48:00 PM	1	71.8	62.3	60	75.62	71.62	65.71	1	0	0	0.83	88.26
	12:42:00 PM	1	71.8	61.54	60	75.62	71.62	65.92	1	0.5	0	0.33	82.84
	12:36:00 PM	1	71.8	66.91	60	75.62	71.62	74.57	1	0.33	0.17	1	83.14
	12:30:00 PM	1	71.8	60.1	60	75.62	71.62	64.08	1	0.33	0.17	0.5	85.92
	12:24:00 PM	1	71.8	66.63	60	75.62	71.62	73.68	1	0.5	0.33	0.83	84.39
	12:18:00 PM	1	71.8	60.84	60	75.62	71.62	63.96	1	0.17	0	0.67	88.91
	12:12:00 PM	1	71.8	63.55	60	75.62	71.62	65.96	1	0.67	0	0.33	81.71
	12:06:00 PM	1	71.99	65.37	60	75.62	71.62	73.18	1	0.17	0	1	82.85
	12:00:00 PM	1	71.99	61.06	60	75.62	71.62	65.32	1	0.5	0.33	0.5	83.21
	11:54:00 AM	1	71.99	66.65	60	75.62	71.62	73.51	1	0.33	0.17	1	84.07
	11:48:00 AM	1	71.99	61.3	60	75.62	71.62	63.95	1	0.33	0.17	0.5	88.4
	11:42:00 AM	1	71.99	62.83	60	75.62	71.62	66.13	1	0.67	0	0.33	84.27
	11:36:00 AM	1	71.47	65.08	60	75.62	71.62	72.72	1	0.17	0	1	86.83
	11:30:00 AM	1		61.77			71.62		1				83.12
	11:24:00 AM	1		66.64	60	75.62		72.27	1	0.33		1	83.37
	11:18:00 AM	1		60.43	60		71.62	64.21	1		0.17	0.5	87.22
	11:12:00 AM			66.69	60		71.62	72.73	1	0.5			80.39
	11:06:00 AM	1		61.84	60		71.62	66.54	1	0.17	0		86.03
	11:00:00 AM	1	70.95		60		71.62	70.55	1	0.67	0.33	0.5	79.12
	10:54:00 AM	1		63.31	60		71.62	68.49	1	0	0		
	10:48:00 AM	1	70.95	62.99	60		71.62	67.62	1	0.83	0.33		80.2
	10:42:00 AM	1	70.95		60		71.62	72.5	1	0.17	0	1	83.64
9/2/2020	10:36:00 AM	1	70.95	61.34	60	75.62	71.62	64.71	1	0.5	0.33	0.5	83.55

1017.2 Ross HP Trend Rm 108.xlsx | Page 6 of 74

9/2/2020	10:30:00 AM	1	70.95	66.9	60	75.62	71.62	72.94	1	0.33	0.17	1	82.79
9/2/2020	10:24:00 AM	1	70.95	60.74	60	75.62	71.62	64.57	1	0.33	0.17	0.5	86.88
9/2/2020	10:18:00 AM	1	70.95	67.21	60	75.62	71.62	73.27	1	0.5	0.33	0.83	80.72
9/2/2020	10:12:00 AM	1	70.95	61.92	60	75.62	71.62	66.3	1	0.17	0	0.67	86.18
9/2/2020	10:06:00 AM	1	70.95	64.88	60	75.62	71.62	70.46	1	0.67	0.33	0.5	80.06
9/2/2020	10:00:00 AM	1	70.95	63.92	60	75.62	71.62	69.76	1	0	0	0.83	84.65
9/2/2020	9:54:00 AM	1	70.95	62.85	60	75.62	71.62	67.23	1	0.67	0.33	0.5	80.38
9/2/2020	9:48:00 AM	1	70.95	66.38	60	75.62	71.62	72.09	1	0.17	0	1	83.64
9/2/2020	9:42:00 AM	1	70.95	61.06	60	75.62	71.62	64.28	1	0.5	0.33	0.5	83.74
9/2/2020	9:36:00 AM	1	70.95	67.21	60	75.62	71.62	72.7	1	0.33	0.17	1	81.59
9/2/2020	9:30:00 AM	1	70.95	60.13	60	75.62	71.62	63.93	1	0.33	0.17	0.33	84.32
9/2/2020	9:24:00 AM	1	70.95	67.37	60	75.62	71.62	72.12	1	0.5	0.33	0.83	80.58
9/2/2020	9:18:00 AM	1	70.95	61.52	60	75.62	71.62	65.25	1	0.17	0	0.67	85.7
9/2/2020	9:12:00 AM	1	70.95	65.64	60	75.62	71.62	70.36	1	0.83	0.5	0.67	78.97
9/2/2020	9:06:00 AM	1	70.95	63.27	60	75.62	71.62	67.82	1	0	0	0.83	85.82
9/2/2020	9:00:00 AM	1	70.95	63.49	60	75.62	71.62	68.42	1	0.83	0.5	0.5	79.67
9/2/2020	8:54:00 AM	1	70.95	65.29	60	75.62	71.62	71.24	1	0.17	0	1	85.13
9/2/2020	8:48:00 AM	1	70.95	62.04	60	75.62	71.62	64.08	1	0.67	0.5	0.33	82.63
9/2/2020	8:42:00 AM	1	70.95	66.46	60	75.62	71.62	72.29	1	0.17	0	1	82.82
9/2/2020	8:36:00 AM	1	70.95	60.8	60	75.62	71.62	63.69	1	0.5	0.33	0.5	84.01
9/2/2020	8:30:00 AM	1	70.95	67.46	60	75.62	71.62	71.28	1	0.33	0.17	1	82.86
9/2/2020	8:24:00 AM	1	70.95	60.59	60	75.62	71.62	61.81	1	0.33	0	0.5	88.5
9/2/2020	8:18:00 AM	1	70.95	63.96	60	75.62	71.62	64.83	1	0.5	0	0.5	84.19
9/2/2020	8:12:00 AM	1	70.95	64.29	60	75.62	71.62	63.98	1	0	0	0.83	85.97
9/2/2020	8:06:00 AM	1	70.95	60.77	60	75.62	71.62	62.19	1	0.5	0	0.5	86.9
9/2/2020	8:00:00 AM	1	70.95	64.65	60	75.62	71.62	64.12	1	0.33	0	0.67	82.41
9/2/2020	7:54:00 AM	1	70.95	60.25	60	75.62	71.62	60.93	1	0	0	0.5	82.98
9/2/2020	7:48:00 AM	1	70.95	60.65	60	75.62	71.62	62.67	0.83	0	0	0.33	76.35
9/2/2020	7:42:00 AM	0	70.95	60.58	60	75.62	71.62	63.02	0	0	0	0	73.15
9/2/2020	7:36:00 AM	0	70.95	60.13	60	75.62	71.62	61.99	0	0	0	0	79.72
9/2/2020	7:30:00 AM	0	70.95	67.58	60	75.62	71.62	70.47	1	0.33	0.17	1	82.58
9/2/2020	7:24:00 AM	0	70.95	60.84	60	75.62	71.62	62.29	1	0.5	0.33	0.33	87.13
9/2/2020	7:18:00 AM	0.17	70.95	64.61	60	75.62	71.62	64.11	1	0.5	0	0.67	79.28
9/2/2020	7:12:00 AM	1	70.95	63.59	60	75.62	71.62	63.29	1	0	0	0.83	86.58
9/2/2020	7:06:00 AM	1	70.95	60.95	60	75.62	71.62	63.01	1	0.5	0	0.5	86.29
9/2/2020	7:00:00 AM	1	70.95	65.01	60	75.62	71.62	65.14	1	0.5	0	0.67	80.41
9/2/2020	6:54:00 AM	1	70.95	60.08	60	75.62	71.62	61.11	1	0.17	0	0.33	85.55
9/2/2020	6:48:00 AM	1	70.95	60.39	60		71.62	61.11	1	0	0		84.32
9/2/2020	6:42:00 AM	1	71.47	59.73	60		71.62	61.11	1	0	0	0.33	80.76
9/2/2020	6:36:00 AM	1	71.99	60.14	60	75.62		62.34	1	0	0	0.17	79.06
9/2/2020	6:30:00 AM	0.67	71.99	60.43	60		71.62	68.91		0	0	0.33	69.31
9/2/2020	6:24:00 AM	0	71.99	59.73	60		71.62	71.55	0	0	0	0	66.84
9/2/2020	6:18:00 AM	0		59.68	60	75.62		71.55	0	0	0	0	66.87
9/2/2020	6:12:00 AM	0		59.73	60		71.62	71.55	0	0	0	0	66.85
9/2/2020	6:06:00 AM	0		59.73	60	75.62		71.55	0	0	0	0	66.87
9/2/2020	6:00:00 AM	0		59.65	60	75.62		71.55	0	0	0	0	66.84
9/2/2020	5:54:00 AM	0	/1.99	59.81	60	75.62	/1.62	71.55	0	0	0	0	66.85

1017.2 Ross HP Trend Rm 108.xlsx | Page 7 of 74

9/2/2020	5:48:00 AM	0	71.99	59.75	60	75.62	71.62	71.55	0	0	0	0	66.91
9/2/2020	5:42:00 AM	0	71.99	59.84	60	75.62	71.62	71.55	0	0	0	0	66.95
9/2/2020	5:36:00 AM	0	71.99	59.69	60	75.62	71.62	71.55	0	0	0	0	66.95
9/2/2020	5:30:00 AM	0	71.99	59.71	60	75.62	71.62	71.55	0	0	0	0	66.99
9/2/2020	5:24:00 AM	0	71.99	59.82	60	75.62	71.62	71.55	0	0	0	0	67
9/2/2020	5:18:00 AM	0	71.99	59.78	60	75.62	71.62	71.55	0	0	0	0	67.01
9/2/2020	5:12:00 AM	0	71.99	59.84	60	75.62	71.62	71.55	0	0	0	0	67.07
9/2/2020	5:06:00 AM	0	71.99	59.81	60	75.62	71.62	71.55	0	0	0	0	67.07
9/2/2020	5:00:00 AM	0	71.99	59.78	60	75.62	71.62	71.55	0	0	0	0	67.05
9/2/2020	4:54:00 AM	0	71.99	59.85	60	75.62	71.62	71.55	0	0	0	0	67.09
9/2/2020	4:48:00 AM	0	71.99	59.81	60	75.62	71.62	71.55	0	0	0	0	67.07
9/2/2020	4:42:00 AM	0	71.99	59.88	60	75.62	71.62	71.55	0	0	0	0	67.11
9/2/2020	4:36:00 AM	0	71.99	59.95	60	75.62	71.62	71.55	0	0	0	0	67.15
9/2/2020	4:30:00 AM	0	71.99	59.87	60	75.62	71.62	71.55	0	0	0	0	67.12
9/2/2020	4:24:00 AM	0	71.99	59.85	60	75.62	71.62	71.55	0	0	0	0	67
9/2/2020	4:18:00 AM	0	71.99	59.83	60	75.62	71.62	71.55	0	0	0	0	66.97
9/2/2020	4:12:00 AM	0	71.99	59.91	60	75.62	71.62	71.55	0	0	0	0	66.97
9/2/2020	4:06:00 AM	0	71.99	59.86	60	75.62	71.62	71.55	0	0	0	0	66.97
9/2/2020	4:00:00 AM	0	71.99	59.98	60	75.62	71.62	71.55	0	0	0	0	66.97
9/2/2020	3:54:00 AM	0	71.99	59.82	60	75.62	71.62	71.55	0	0	0	0	67
9/2/2020	3:48:00 AM	0	71.99	59.91	60	75.62	71.62	71.55	0	0	0	0	67
9/2/2020	3:42:00 AM	0	71.99	59.93	60	75.62	71.62	71.55	0	0	0	0	67.03
9/2/2020	3:36:00 AM	0	71.99	59.83	60	75.62	71.62	71.55	0	0	0	0	67.08
9/2/2020	3:30:00 AM	0	71.99	59.96	60	75.62	71.62	71.55	0	0	0	0	67.09
9/2/2020	3:24:00 AM	0	71.99	59.79	60	75.62	71.62	71.55	0	0	0	0	67.13
9/2/2020	3:18:00 AM	0	71.99	59.96	60	75.62	71.62	71.55	0	0	0	0	67.16
9/2/2020	3:12:00 AM	0	71.99	59.89	60	75.62	71.62	71.55	0	0	0	0	67.19
9/2/2020	3:06:00 AM	0	71.99	59.9	60	75.62	71.62	71.55	0	0	0	0	67.21
9/2/2020	3:00:00 AM	0	71.8	59.94	60	75.62	71.62	71.55	0	0	0	0	67.25
9/2/2020	2:54:00 AM	0	71.8	59.9	60	75.62	71.62	71.55	0	0	0	0	67.29
9/2/2020	2:48:00 AM	0	71.8	59.95	60	75.62	71.62	71.55	0	0	0	0	67.36
9/2/2020	2:42:00 AM	0	71.8	60.07	60	75.62	71.62	71.55	0	0	0	0	67.33
9/2/2020	2:36:00 AM	0	71.8	60.02	60	75.62	71.62	71.55	0	0	0	0	67.32
9/2/2020	2:30:00 AM	0	71.8	60.01	60	75.62	71.62	71.55	0	0	0	0	67.32
9/2/2020	2:24:00 AM	0	71.8	60.01	60	75.62	71.62	71.55	0	0	0	0	67.29
9/2/2020	2:18:00 AM	0	71.8	60.05	60	75.62	71.62	71.55	0	0	0	0	67.29
9/2/2020	2:12:00 AM	0	71.8	60.05	60	75.62	71.62	71.55	0	0	0	0	67.28
9/2/2020	2:06:00 AM	0	71.8	60.07	60	75.62	71.62	71.55	0	0	0	0	67.21
9/2/2020	2:00:00 AM	0	71.8	60.13	60	75.62	71.62	71.55	0	0	0	0	67.27
9/2/2020	1:54:00 AM	0	71.8	60.11	60	75.62	71.62	71.55	0	0	0	0	67.24
9/2/2020	1:48:00 AM	0	71.8	60.08	60	75.62	71.62	71.55	0	0	0	0	67.24
9/2/2020	1:42:00 AM	0	71.8	60.07	60	75.62	71.62	71.55	0	0	0	0	67.27
9/2/2020	1:36:00 AM	0	71.8	60.19	60	75.62	71.62	71.55	0	0	0	0	67.27
9/2/2020	1:30:00 AM	0	71.8	60.21	60	75.62	71.62	71.55	0	0	0	0	67.28
9/2/2020	1:24:00 AM	0	71.8	60.21	60	75.62	71.62	71.55	0	0	0	0	67.33
9/2/2020	1:18:00 AM	0	71.8	60.28	60	75.62	71.62	71.55	0	0	0	0	67.32
9/2/2020	1:12:00 AM	0	71.8		60		71.62	71.55	0	0	0	0	67.36
Contract of the property of the second													

1017.2 Ross HP Trend Rm 108.xlsx | Page 8 of 74

9/2/2020	1:06:00 AM	0	71.8	60.2	60	75.62	71.62	71.55	0	0	0	0	67.37
9/2/2020	1:00:00 AM	0	71.8	60.27	60	75.62	71.62	71.55	0	0	0	0	67.4
9/2/2020	12:54:00 AM	0	71.8	60.3	60	75.62	71.62	71.55	0	0	0	0	67.39
9/2/2020	12:48:00 AM	0	71.8	60.37	60	75.62	71.62	71.55	0	0	0	0	67.37
9/2/2020	12:42:00 AM	0	71.8	60.37	60	75.62	71.62	71.55	0	0	0	0	67.36
9/2/2020	12:36:00 AM	0	71.8	60.35	60	75.62	71.62	71.55	0	0	0	0	67.35
9/2/2020	12:30:00 AM	0	71.8	60.25	60	75.62	71.62	71.55	0	0	0	0	67.4
9/2/2020	12:24:00 AM	0	71.8	60.37	60	75.62	71.62	71.55	0	0	0	0	67.36
9/2/2020	12:18:00 AM	0	71.8	60.31	60	75.62	71.62	71.38	0	0	0	0	67.35
9/2/2020	12:12:00 AM	0	71.8	60.45	60	75.62	71.62	70.51	0	0	0	0	67.36
9/2/2020	12:06:00 AM	0	71.8	60.42	60	75.62	71.62	70.51	0	0	0	0	67.36
9/2/2020	12:00:00 AM	0	71.8	60.41	60	75.62	71.62	70.51	0	0	0	0	67.39
9/1/2020	11:54:00 PM	0	71.8	60.53	60	75.62	71.62	70.51	0	0	0	0	67.39
9/1/2020	11:48:00 PM	0	71.8	60.4	60	75.62	71.62	70.51	0	0	0	0	67.41
9/1/2020	11:42:00 PM	0	71.8	60.56	60	75.62	71.62	70.51	0	0	0	0	67.4
9/1/2020	11:36:00 PM	0	71.8	60.49	60	75.62	71.62	70.51	0	0	0	0	67.41
	11:30:00 PM	0	71.8	60.52	60	75.62	71.62	70.51	0	0	0	0	67.44
	11:24:00 PM	0	71.8	60.61	60	75.62	71.62	70.51	0	0	0	0	67.45
	11:18:00 PM	0	71.8	60.53	60	75.62	71.62	70.51	0	0	0	0	67.49
	11:12:00 PM	0	71.8	60.65	60	75.62	71.62	70.51	0	0	0	0	67.46
	11:06:00 PM	0	71.8	60.56	60	75.62	71.62	70.51	0	0	0	0	67.56
	11:00:00 PM	0	71.8	60.68	60	75.62	71.62	70.51	0	0	0	0	67.56
	10:54:00 PM	0	71.8	60.68	60	75.62	71.62	70.51	0	0	0	0	67.65
	10:48:00 PM	0	71.8	60.71	60	75.62	71.62	70.51	0	0	0	0	67.66
	10:42:00 PM	0	71.8	60.9	60	75.62	71.62	70.51	0	0	0	0	67.81
	10:36:00 PM	0	71.8	60.84	60	75.62	71.62	70.51	0	0	0	0	67.87
	10:30:00 PM	0	71.8	60.68	60	75.62	71.62	70.51	0	0	0	0	67.79
	10:24:00 PM	0	71.8	60.66	60	75.62	71.62	70.51	0	0	0	0	67.66
	10:18:00 PM	0	71.8	60.65	60	75.62	71.62	70.51	0	0	0	0	67.5
	10:12:00 PM	0	71.8	60.64	60	75.62	71.62	70.51	0	0	0	0	67.41
	10:06:00 PM	0	71.8	60.61	60	75.62	71.62	70.51	0	0	0	0	67.37
	10:00:00 PM	0	71.8	60.74	60	75.62	71.62	70.51	0	0	0	0	67.37
9/1/2020	9:54:00 PM	0	71.8	60.63	60	75.62	71.62	70.51	0	0	0	0	67.32
9/1/2020	9:48:00 PM	0	71.8	60.72	60	75.62	71.62	70.51	0	0	0	0	67.35
9/1/2020	9:42:00 PM	0	71.8	60.67	60	75.62	71.62	70.51	0	0	0	0	67.29
9/1/2020	9:36:00 PM	0	71.8	60.73	60	75.62	71.62	70.51	0	0	0	0	67.29
9/1/2020	9:30:00 PM	0	71.8	60.76	60	75.62	71.62	70.51	0	0	0	0	67.31
9/1/2020	9:24:00 PM	0	71.8	60.68	60	75.62		70.51	0	0	0	0	67.29
9/1/2020	9:18:00 PM	0	71.8	60.83	60	75.62		70.51	0	0	0	0	67.29
9/1/2020	9:12:00 PM	0	71.8	60.82	60	75.62		70.51	0	0	0	0	67.28
9/1/2020	9:06:00 PM	0	71.8	60.86	60		71.62	70.51	0	0	0	0	67.31
9/1/2020	9:00:00 PM	0	71.8	60.86	60		71.62	70.51	0	0	0	0	67.32
9/1/2020	8:54:00 PM	0	71.8	60.87	60	75.62		70.51	0	0	0	0	67.35
9/1/2020	8:48:00 PM	0	71.8	60.94	60	75.62	71.62	70.51	0	0	0	0	67.35
9/1/2020	8:42:00 PM	0	71.8	60.9	60	75.62	71.62	70.51	0	0	0	0	67.32
9/1/2020	8:36:00 PM	0		61.01	60	75.62		70.51	0	0	0	0	67.29
9/1/2020	8:30:00 PM	0	71.8	60.96	60	75.62		70.51	0	0	0	0	67.29
			7.71						-	e d			0.00

1017.2 Ross HP Trend Rm 108.xlsx | Page 9 of 74

9/1/2020	8:24:00 PM	0	71.8	61.12	60	75.62	71.62	69.43	0	0	0	0	67.29
9/1/2020	8:18:00 PM	0	71.8	61.07	60	75.62	71.62	69.43	0	0	0	0	67.31
9/1/2020	8:12:00 PM	0	71.8	60.93	60	75.62	71.62	69.43	0	0	0	0	67.27
9/1/2020	8:06:00 PM	0	71.8	60.8	60	75.62	71.62	69.43	0	0	0	0	67.24
9/1/2020	8:00:00 PM	0	71.8	60.81	60	75.62	71.62	69.43	0	0	0	0	67.19
9/1/2020	7:54:00 PM	0	71.8	60.89	60	75.62	71.62	69.43	0	0	0	0	67.17
9/1/2020	7:48:00 PM	0	71.8	60.94	60	75.62	71.62	69.43	0	0	0	0	67.24
9/1/2020	7:42:00 PM	0	71.8	61	60	75.62	71.62	68.76	0	0	0	0	67.35
9/1/2020	7:36:00 PM	0	71.8	61.06	60	75.62	71.62	68.42	0	0	0	0	67.48
9/1/2020	7:30:00 PM	0	71.8	61.15	60	75.62	71.62	68.42	0	0	0	0	67.63
9/1/2020	7:24:00 PM	0	71.8	61.19	60	75.62	71.62	68.42	0	0	0	0	67.91
9/1/2020	7:18:00 PM	0	71.8	61.15	60	75.62	71.62	67.39	0	0	0	0	68.33
9/1/2020	7:12:00 PM	0	71.8	61.12	60	75.62	71.62	67.39	0	0	0	0	68.98
9/1/2020	7:06:00 PM	0	71.8	61.19	60	75.62	71.62	66.52	0	0	0	0	69.99
9/1/2020	7:00:00 PM	0	71.8	61.25	60	75.62	71.62	65.82	0	0	0	0	71.66
9/1/2020	6:54:00 PM	0	71.8	61.24	60	75.62	71.62	64.79	0	0	0	0	74.69
9/1/2020	6:48:00 PM	0	71.8	60.58	60	75.62	71.62	63.45	0	0	0	0	81.07
9/1/2020	6:42:00 PM	0	71.8	67.24	60	75.62	71.62	70.26	1	0.17	0	1	83.68
9/1/2020	6:36:00 PM	0	71.8	61.36	60	75.62	71.62	64.65	1	0.5	0.33	0.5	83.49
9/1/2020	6:30:00 PM	0	71.8	68.16	60	75.62	71.62	71.01	1	0.33	0.17	1	83.68
9/1/2020	6:24:00 PM	0.67	71.8	60.53	60	75.62	71.62	63.95	1	0.5	0.33	0.33	85.06
9/1/2020	6:18:00 PM	1	71.8	67.72	60	75.62	71.62	71.56	1	0.33	0.17	1	81.62
9/1/2020	6:12:00 PM	1	71.8	60.69	60	75.62	71.62	63.65	1	0.33	0.17	0.5	86.95
9/1/2020	6:06:00 PM	1	71.8	67.41	60	75.62	71.62	71.01	1	0.5	0.17	0.83	81.56
9/1/2020	6:00:00 PM	1	71.8	61.41	60	75.62	71.62	64.39	1	0.17	0	0.67	88.09
9/1/2020	5:54:00 PM	1	71.65	66.15	60	75.62	71.62	69.85	1	0.67	0.33	0.67	83.58
9/1/2020	5:48:00 PM	1	71.62	62.28	60	75.62	71.62	65.54	1	0	0	0.83	88.62
9/1/2020	5:42:00 PM	0.83	71.62	65.87	60	75.62	71.62	71.67	1	0.67	0.33	0.67	81
9/1/2020	5:36:00 PM	0	71.62	62.53	60	75.62	71.62	65.52	1	0	0	0.83	88.19
9/1/2020	5:30:00 PM	0.17	71.62	65.22	60	75.62	71.62	70.1	1	0.67	0.33	0.67	83.66
9/1/2020	5:24:00 PM	1	71.62	64.21	60	75.62	71.62	64.67	1	0	0	0.83	86.31
9/1/2020	5:18:00 PM	1	71.62	60.61	60	75.62	71.62	64.94	1	0.67	0	0.33	83.66
9/1/2020	5:12:00 PM	1	71.62	67.55	60	75.62	71.62	71.18	1	0.17	0	1	83.34
9/1/2020	5:06:00 PM	1	71.62	60.44	60	75.62	71.62	64.33	1	0.5	0.17	0.5	85.8
9/1/2020	5:00:00 PM	1	71.62	64.74	60	75.62	71.62	66.41	1	0.5	0	0.67	84.54
9/1/2020	4:54:00 PM	1	71.62	63.09	60	75.62	71.62	66.58	1	0	0	0.83	88.69
9/1/2020	4:48:00 PM	1	71.62	64.09	60	75.62	71.62	69.99	1	0.67	0.33	0.5	78.73
9/1/2020	4:42:00 PM	1	71.62		60		71.62	65.62	1	0	0		86.72
9/1/2020	4:36:00 PM	1	71.62		60		71.62	64.23	1	0.5	0	0.5	85.92
9/1/2020	4:30:00 PM	1	71.62		60		71.62	71.73	1	0.33		1	81.39
9/1/2020	4:24:00 PM	1	71.62	61	60	75.62		63.1	1	0.33	0.17	0.5	87.73
9/1/2020	4:18:00 PM	1	71.62	63.72	60	75.62	71.62	65.55	1	0.5	0	0.5	84.24
9/1/2020	4:12:00 PM	1	71.62	65.19	60	75.62		65.86	1	0.17	0	1	84.66
9/1/2020	4:06:00 PM	1	71.62	60.04	60	75.62	71.62	64.47	1	0.5	0	0.33	86.07
9/1/2020	4:00:00 PM	1	71.62	67.36	60	75.62	71.62	72.2	1	0.33	0.17	1	82.87
9/1/2020	3:54:00 PM	1	71.62		60		71.62	63.41	1	0.33	0	0.5	88.61
9/1/2020	3:48:00 PM	1	71.62	63.91	60	75.62	71.62	66.07	1	0.67	0	0.5	81.2

1017.2 Ross HP Trend Rm 108.xlsx | Page 10 of 74

9/1/2020	3:42:00 PM	1	71.62	63.92	60	75.62	71.62	68.39	1	0	0	0.83	86.84	
9/1/2020	3:36:00 PM	1	71.62	62.95	60	75.62	71.62	68.06	1	0.83	0.5	0.33	84.65	
9/1/2020	3:30:00 PM	1	71.62	65.16	60	75.62	71.62	66.24	1	0.17	0	1	84.11	
9/1/2020	3:24:00 PM	1	71.62	60.53	60	75.62	71.62	63.27	1	0.33	0	0.5	86.43	
9/1/2020	3:18:00 PM	1	71.62	64.12	60	75.62	71.62	66.47	1	0.67	0	0.5	81.77	
9/1/2020	3:12:00 PM	1	71.62	63.44	60	75.62	71.62	67.61	1	0	0	0.83	88.13	
9/1/2020	3:06:00 PM	1	71.62	63.54	60	75.62	71.62	69.05	1	0.67	0.33	0.5	83.63	
9/1/2020	3:00:00 PM	1	71.62	64.94	60	75.62	71.62	65.76	1	0.17	0	1	84.37	
9/1/2020	2:54:00 PM	1	71.62	60.31	60	75.62	71.62	64.3	1	0.5	0	0.33	85.31	
9/1/2020	2:48:00 PM	1	71.62	66.99	60	75.62	71.62	71.71	1	0.5	0.17	1	81.43	
9/1/2020	2:42:00 PM	1	71.62	60.68	60	75.62	71.62	63.18	1	0.33	0	0.5	86.68	
9/1/2020	2:36:00 PM	1	71.62	63.83	60	75.62	71.62	66.19	1	0.5	0	0.5	82.6	
9/1/2020	2:30:00 PM	1	71.62	64.36	60	75.62	71.62	68.69	1	0	0	0.83	85.92	
9/1/2020	2:24:00 PM	1	71.62	62.19	60	75.62	71.62	66.87	1	0.67	0.33	0.5	84.53	
9/1/2020	2:18:00 PM	1	71.62	65.31	60	75.62	71.62	67.25	1	0.17	0	1	85.1	
9/1/2020	2:12:00 PM	1	71.62 71.62	60.79 63.85	60	75.62 75.62	71.62 71.62	63.38 67.06	1	0.33	0	0.5	87.44 84.51	
9/1/2020 9/1/2020	2:06:00 PM 2:00:00 PM	1	71.62	64.02	60 60	75.62	71.62	68.63	1	0.67	0	0.83	86.49	
9/1/2020	1:54:00 PM	1	71.62	62.38	60	75.62	71.62	67.13	1	0.83	0.33	0.33	83.02	
9/1/2020	1:48:00 PM	1	71.62	65.06	60	75.62	71.62	66.99	1	0.33	0.33	0.83	85.41	
9/1/2020	1:42:00 PM	1	71.62	60.71	60	75.62	71.62	63.81	1	0.33	0	0.5	89.53	
9/1/2020	1:36:00 PM	1	71.62	63.42	60	75.62	71.62	67.05	1	0.5	0	0.5	81.52	
9/1/2020	1:30:00 PM	1	71.62	64.75	60	75.62	71.62	71.22	1	0	0	0.83	86.04	
9/1/2020	1:24:00 PM	1	71.62	61.62	60	75.62	71.62	65.66	1	0.67	0.33	0.5	85.81	
9/1/2020	1:18:00 PM	1	71.62	64.71	60	75.62	71.62	66.5	1	0.33	0	0.83	83.92	
9/1/2020	1:12:00 PM	1	71.62	61.91	60	75.62	71.62	64.77	1	0.17	0	0.67	89.05	
9/1/2020	1:06:00 PM	1	71.62	62.08	60	75.62	71.62	65.48	1	0.5	0	0.5	84.36	
9/1/2020	1:00:00 PM	1	71.62	64.48	60	75.62	71.62	67.1	1	0.33	0	0.83	82.02	
9/1/2020	12:54:00 PM	1	71.62	61.8	60	75.62	71.62	65.95	1	0.17	0	0.67	86.34	
	12:48:00 PM	1	71.62	63.89	60	75.62	71.62	70.57	1	0.83	0.33	0.5	83.14	
	12:42:00 PM	1	71.62	64.39	60	75.62	71.62	66.41	1	0.17	0	0.83	85.01	
	12:36:00 PM	1	71.62	60.83	60	75.62	71.62	63.98	1	0.33	0	0.5	86.45	
	12:30:00 PM	1	71.62	62.75	60	75.62	71.62	66.23	1	0.5	0	0.5	83.46	
	12:24:00 PM	1	71.62	64.27	60	75.62	71.62	67.33	1	0.17	0	1	83.41	
	12:18:00 PM 12:12:00 PM	1	71.62 71.62	60.78 65.02	60 60	75.62 75.62	71.62 71.62	64.7 72.69	1	0.33	0.33	0.5	84.79 82.11	
	12:06:00 PM	1	71.62	63.29	60	75.62	71.62	65.17	1	0.67	0.33	0.83	86.41	
	12:00:00 PM	1	71.62		60	75.62		64.33	1	0.5	0		87.04	
	11:54:00 AM	1	71.62		60	75.62		66.6	1	0.5	0	0.67	82.32	
	11:48:00 AM	1	71.62		60		71.62		1	0.17	0	0.83		
	11:42:00 AM	1	71.62		60		71.62	64.68	1	0.5	0	0.33	85.1	
	11:36:00 AM	1	71.62	63.6	60	75.62		67.07	1	0.67	0	0.5	79.42	
	11:30:00 AM	1	71.62		60	75.62	71.62	72.21	1	0.17	0	0.83	85.51	
	11:24:00 AM	1	71.62	61.32	60	75.62		66.03	1	0.67	0.33	0.5	84.28	
9/1/2020	11:18:00 AM	1	71.62	64.21	60	75.62	71.62	67.09	1	0.5	0	0.83	81.32	
9/1/2020	11:12:00 AM	1	71.62	62.75	60	75.62		70.44	1	0.17	0	0.67	83.96	
9/1/2020	11:06:00 AM	1	71.62	62.27	60	75.62	71.62	67.99	1	0.83	0.33	0.33	80.37	

1017.2 Ross HP Trend Rm 108.xlsx | Page 11 of 74

., .,	11:00:00 AM	1	71.62	65.5	60	75.62	71.62	73.66	1	0.17	0	1	83.9
	10:54:00 AM	1	71.62	60.68	60	75.62	71.62	64.27	1	0.5	0.33	0.5	85.95
	10:48:00 AM	1	71.62	63.86	60	75.62	71.62	66.34	1	0.5	0	0.67	82.44
	10:42:00 AM	1	71.62	64.04	60	75.62	71.62	70.63	1	0	0	0.83	85.2
	10:36:00 AM	1	71.62	61.71	60	75.62	71.62	65.91	1	0.67	0.33	0.5	84.95
	10:30:00 AM	1	71.62	64.32	60	75.62	71.62	65.91	1	0.33	0	0.83	83.35
	10:24:00 AM	1	71.62	62.67	60	75.62	71.62	64.22	1	0.17	0	0.67	86.21
	10:18:00 AM	1	71.62 71.62	61.03	60 60	75.62 75.62	71.62 71.62	64.28	1	0.5	0	0.33	86.48
	10:12:00 AM 10:06:00 AM	1	71.62	63.95 63.59	60	75.62	71.62	66.07 66.03	1	0.5	0	0.83	83.92 84.34
	10:00:00 AM	1	71.62	60.63	60	75.62	71.62	63.89	1	0.17	0	0.33	84
9/1/2020	9:54:00 AM	1	71.62	63.28	60	75.62	71.62	67.28	1	0.67	0	0.5	79.73
9/1/2020	9:48:00 AM	1	71.62	63.79	60	75.62	71.62	67.83	1	0.17	0	0.83	83.79
9/1/2020	9:42:00 AM	1	71.62	61	60	75.62	71.62	64.68	1	0.33	0	0.5	84.72
9/1/2020	9:36:00 AM	1	71.62	62.07	60	75.62	71.62	66.5	1	0.67	0	0.33	81.91
9/1/2020	9:30:00 AM	1	71.62	63.71	60	75.62	71.62	68.38	1	0.33	0	0.83	81.93
9/1/2020	9:24:00 AM	1	71.62	62.28	60	75.62	71.62	66.24	1	0.17	0	0.67	84.3
9/1/2020	9:18:00 AM	1	71.62	60.87	60	75.62	71.62	65.2	1	0.5	0	0.5	83.37
9/1/2020	9:12:00 AM	1	71.62	62.35	60	75.62	71.62	67.82	1	0.67	0	0.5	79.23
9/1/2020	9:06:00 AM	1	71.62	63.16	60	75.62	71.62	68.93	1	0.17	0	0.83	82.3
9/1/2020	9:00:00 AM	1	71.62	60.71	60	75.62	71.62	65.22	1	0.33	0	0.5	83.97
9/1/2020	8:54:00 AM	1	71.62	61.41	60	75.62	71.62	66.7	1	0.5	0	0.33	80.65
9/1/2020	8:48:00 AM	1	71.17	60.14	60	75.62	71.62	63.25	1	0	0	0.5	81.32
9/1/2020	8:42:00 AM	1	71.08	62.11	60	75.62	71.62	69.67	1	0.33	0	0.67	79.56
9/1/2020	8:36:00 AM	1	71.08	61.94	60	75.62	71.62	66.84	1	0.33	0	0.67	81.09
9/1/2020	8:30:00 AM	1	71.08	61.36	60	75.62	71.62	68.76	1	0	0	0.5	81.77
9/1/2020	8:24:00 AM	1	71.08	60.39	60	75.62	71.62	65.93	1	0.5	0	0.33	82.41
9/1/2020	8:18:00 AM	1	71.08	62.21	60	75.62	71.62	69.61	1	0.67	0	0.5	78.96
9/1/2020	8:12:00 AM	1	71.08	62.88	60	75.62	71.62	69.16	1	0.33	0	0.67	80.51
9/1/2020 9/1/2020	8:06:00 AM 8:00:00 AM	1	71.08 71.08	60.98 60.96	60 60	75.62 75.62	71.62 71.62	65.61 66.14	1	0.53	0	0.5	81.64 79.7
9/1/2020	7:54:00 AM	1	71.08	63.27	60	75.62	71.62	68.4	1	0.5	0	0.67	79.94
9/1/2020	7:48:00 AM	1	71.08	62.31	60	75.62	71.62	66.65	1	0.33	0	0.67	80.88
9/1/2020	7:42:00 AM	1	71.08	60.35	60	75.62	71.62	63.92	1	0.5	0	0.33	82
9/1/2020	7:36:00 AM	1	71.08	62.02	60	75.62	71.62	66.56	1	0.5	0	0.5	79.12
9/1/2020	7:30:00 AM	1	71.08	63.14	60	75.62	71.62	67.84	1	0.33	0	0.83	80.71
9/1/2020	7:24:00 AM	1	71.08	61.61	60	75.62	71.62	64.58	1	0.17	0	0.67	81.96
9/1/2020	7:18:00 AM	1	71.08	60.18	60	75.62	71.62	61.36	1	0.17	0	0.33	81.8
9/1/2020	7:12:00 AM	1	71.08	60.15	60	75.62	71.62	60.84	1	0	0	0.33	82.37
9/1/2020	7:06:00 AM	1	71.08	60.27	60	75.62	71.62	60.84	1	0	0	0.17	80.47
9/1/2020	7:00:00 AM	1	71.43	60.17	60	75.62	71.62	61.55	1	0	0	0.33	83.45
9/1/2020	6:54:00 AM	1	72.12	60.12	60	75.62	71.62	61.91	1	0	0	0.33	81.38
9/1/2020	6:48:00 AM	1	72.12	59.93	60	75.62	71.62	61.91	1	0	0	0.33	81.03
9/1/2020	6:42:00 AM	1	72.12	59.74	60		71.62	62.59	1	0	0	0.33	81.02
9/1/2020	6:36:00 AM	1	72.99	59.98	60		71.62	63.95	1	0	0	0.17	79.66
9/1/2020	6:30:00 AM	0.67	73.16	60	60	75.62		71.38	0.5	0	0	0.17	68.49
9/1/2020	6:24:00 AM	0	73.16	59.6	60	75.62	71.62	73.04	0	0	0	0	68.47

1017.2 Ross HP Trend Rm 108.xlsx | Page 12 of 74

9/1/2020	6:18:00 AM	0	73.16	59.52	60	75.62	71.62	73.04	0	0	0	0	68.64
9/1/2020	6:12:00 AM	0	73.16	59.57	60	75.62	71.62	73.04	0	0	0	0	68.72
9/1/2020	6:06:00 AM	0	73.16	59.43	60	75.62	71.62	73.04	0	0	0	0	68.78
9/1/2020	6:00:00 AM	0	73.16	59.56	60	75.62	71.62	73.04	0	0	0	0	68.84
9/1/2020	5:54:00 AM	0	73.16	59.5	60	75.62	71.62	73.04	0	0	0	0	68.74
9/1/2020	5:48:00 AM	0	73.16	59.56	60	75.62	71.62	73.04	0	0	0	0	68.84
9/1/2020	5:42:00 AM	0	73.16	59.58	60	75.62	71.62	73.04	0	0	0	0	68.84
9/1/2020	5:36:00 AM	0	73.16	59.58	60	75.62	71.62	73.04	0	0	0	0	68.84
9/1/2020	5:30:00 AM	0	73.16	59.69	60	75.62	71.62	73.04	0	0	0	0	68.85
9/1/2020	5:24:00 AM	0	73.16	59.7	60	75.62	71.62	73.04	0	0	0	0	68.87
9/1/2020	5:18:00 AM	0	73.16	59.65	60	75.62	71.62	73.04	0	0	0	0	68.88
9/1/2020	5:12:00 AM	0	73.16	59.73	60	75.62	71.62	73.04	0	0	0	0	68.93
9/1/2020	5:06:00 AM	0	73.16	59.8	60	75.62	71.62	73.04	0	0	0	0	68.89
9/1/2020	5:00:00 AM	0	73.16	59.69	60	75.62	71.62	73.04	0	0	0	0	68.84
9/1/2020	4:54:00 AM	0	73.16	59.84	60	75.62	71.62	73.04	0	0	0	0	68.85
9/1/2020	4:48:00 AM	0	73.16	59.83	60	75.62	71.62	73.04	0	0	0	0	68.79
9/1/2020	4:42:00 AM	0	73.16	59.87	60	75.62	71.62	73.04	0	0	0	0	68.8
9/1/2020	4:36:00 AM	0	73.16	59.92	60	75.62	71.62	73.04	0	0	0	0	68.85
9/1/2020	4:30:00 AM	0	73.16	59.8	60	75.62	71.62	73.04	0	0	0	0	68.88
9/1/2020	4:24:00 AM	0	73.16	60.06	60	75.62	71.62	73.04	0	0	0	0	68.84
9/1/2020	4:18:00 AM	0	73.16	59.81	60	75.62	71.62	73.04	0	0	0	0	68.89
9/1/2020	4:12:00 AM	0	73.16	59.99	60	75.62	71.62	73.04	0	0	0	0	68.89
9/1/2020	4:06:00 AM	0	73.16	59.81	60	75.62	71.62	73.04	0	0	0	0	68.92
9/1/2020	4:00:00 AM	0	73.16	59.88	60	75.62	71.62	73.04	0	0	0	0	68.93
9/1/2020	3:54:00 AM	0	73.16	59.95	60	75.62	71.62	73.04	0	0	0	0	68.94
9/1/2020	3:48:00 AM	0	73.16	59.86	60	75.62	71.62	73.04	0	0	0	0	68.88
9/1/2020	3:42:00 AM	0	73.16	60	60	75.62	71.62	73.04	0	0	0	0	68.97
9/1/2020	3:36:00 AM	0	73.16	59.74	60	75.62	71.62	73.04	0	0	0	0	68.92
9/1/2020	3:30:00 AM	0	73.16	60.03	60	75.62	71.62	73.04	0	0	0	0	68.93
9/1/2020	3:24:00 AM	0	73.16	59.8	60	75.62	71.62	73.04	0	0	0	0	68.92
9/1/2020	3:18:00 AM	0	73.16	59.95	60	75.62	71.62	73.04	0	0	0	0	68.94
9/1/2020	3:12:00 AM	0	73.16	59.88	60	75.62	71.62	73.04	0	0	0	0	68.96
9/1/2020	3:06:00 AM	0	73.16	59.91	60	75.62	71.62	73.04	0	0	0	0	69
9/1/2020	3:00:00 AM	0	73.16	59.99	60	75.62	71.62	73.04	0	0	0	0	69.01
9/1/2020	2:54:00 AM	0	73.16	59.88	60	75.62	71.62	73.04	0	0	0	0	69
9/1/2020	2:48:00 AM	0	73.16	59.9	60	75.62	71.62	73.04	0	0	0	0	69.09
									0	0	0	-	69.03
9/1/2020	2:42:00 AM	0	73.16	59.8	60	75.62	71.62	73.04	-	-	7	0	
9/1/2020	2:36:00 AM	0		59.92	60		71.62	73.04	0	0	0	0	69.1
9/1/2020	2:30:00 AM	0	73.16		60	75.62	71.62	73.04	0	0	0	0	69.01
9/1/2020	2:24:00 AM	0	73.16	59.81	60	75.62	71.62	73.04	0	0	0	0	69.05
9/1/2020	2:18:00 AM	0	73.16	59.91	60	75.62	71.62	73.04	0	0	0	0	69.07
9/1/2020	2:12:00 AM	0	73.16	59.78	60	75.62	71.62	73.04	0	0	0	0	69.02
9/1/2020	2:06:00 AM	0		59.83	60	75.62	71.62	73.04	0	0	0	0	69.07
9/1/2020	2:00:00 AM	0		59.62	60	75.62	71.62	73.04	0	0	0	0	69.03
9/1/2020	1:54:00 AM	0		59.79	60	75.62	71.62	73.04	0	0	0	0	69.01
9/1/2020	1:48:00 AM	0		59.69	60	75.62	71.62	73.04	0	0	0	0	69.1
9/1/2020	1:42:00 AM	0	/3.16	59.67	60	/5.62	71.62	73.04	0	0	0	0	69.12

1017.2 Ross HP Trend Rm 108.xlsx | Page 13 of 74

9/1/2020	1:36:00 AM	0	73.16	59.73	60	75.62	71.62	73.04	0	0	0	0	69.18
9/1/2020	1:30:00 AM	0	73.16	59.43	60	75.62	71.62	73.04	0	0	0	0	69.24
9/1/2020	1:24:00 AM	0	73.16	59.62	60	75.62	71.62	73.04	0	0	0	0	69.32
9/1/2020	1:18:00 AM	0	73.16	59.42	60	75.62	71.62	73.04	0	0	0	0	69.32
9/1/2020	1:12:00 AM	0	73.16	59.61	60	75.62	71.62	73.04	0	0	0	0	69.37
9/1/2020	1:06:00 AM	0	73.16	59.54	60	75.62	71.62	73.04	0	0	0	0	69.43
9/1/2020	1:00:00 AM	0	73.16	59.49	60	75.62	71.62	73.04	0	0	0	0	69.43
9/1/2020	12:54:00 AM	0	73.16	59.56	60	75.62	71.62	73.04	0	0	0	0	69.4
9/1/2020	12:48:00 AM	0	73.16	59.49	60	75.62	71.62	73.04	0	0	0	0	69.45
9/1/2020	12:42:00 AM	0	73.16	59.63	60	75.62	71.62	73.04	0	0	0	0	69.38
9/1/2020	12:36:00 AM	0	73.16	59.51	60	75.62	71.62	73.04	0	0	0	0	69.49
	12:30:00 AM	0	73.16	59.77	60	75.62	71.62	73.04	0	0	0	0	69.37
	12:24:00 AM	0	73.16	59.64	60	75.62	71.62	73.04	0	0	0	0	69.37
	12:18:00 AM	0	73.16	59.69	60	75.62	71.62	73.04	0	0	0	0	69.32
2.00	12:12:00 AM	0	73.16	59.63	60	75.62	71.62	73.04	0	0	0	0	69.33
	12:06:00 AM	0	73.16	59.54	60	75.62	71.62	73.04	0	0	0	0	69.32
	12:00:00 AM	0	73.16	59.73	60	75.62	71.62	73.04	0	0	0	0	69.32
	11:54:00 PM	0	73.16	59.47	60	75.62	71.62	73.04	0	0	0	0	69.32
	11:48:00 PM	0	73.16	59.71	60	75.62	71.62	73.04	0	0	0	0	69.33
	11:42:00 PM	0	72.75	59.47	60	75.62	71.62	72.49	0	0	0	0	69.35
	11:36:00 PM	0	72.67	59.52	60	75.62	71.62	72.38	0	0	0	0	69.33
	11:30:00 PM	0	72.67	59.56	60	75.62	71.62	72.38	0	0	0	0	69.25
	11:24:00 PM	0	72.67	59.44	60	75.62	71.62	72.38	0	0	0	0	69.32
	11:18:00 PM	0	72.67	59.56	60	75.62	71.62	72.38	0	0	0	0	69.29
	11:12:00 PM	0	72.67	59.42	60	75.62	71.62	72.38	0	0	0	0	69.37
	11:06:00 PM	0	72.67	59.52	60	75.62	71.62	72.38	0	0	0	0	69.52
	11:00:00 PM	0	72.67	59.5	60	75.62	71.62	72.38	0	0	0	0	69.53
	10:54:00 PM	0	72.67	59.5	60	75.62	71.62	72.38	0	0	0	0	69.4
8/31/2020	10:48:00 PM	0	72.67	59.43	60	75.62	71.62	72.38	0	0	0	0	69.39
8/31/2020	10:42:00 PM	0	72.67	59.29	60	75.62	71.62	72.38	0	0	0	0	69.37
8/31/2020	10:36:00 PM	0	72.67	59.38	60	75.62	71.62	72.38	0	0	0	0	69.38
8/31/2020	10:30:00 PM	0	72.67	59.25	60	75.62	71.62	72.38	0	0	0	0	69.4
8/31/2020	10:24:00 PM	0	72.67	59.34	60	75.62	71.62	72.38	0	0	0	0	69.34
8/31/2020	10:18:00 PM	0	72.67	59.31	60	75.62	71.62	72.38	0	0	0	0	69.38
8/31/2020	10:12:00 PM	0	72.67	59.29	60	75.62	71.62	72.38	0	0	0	0	69.37
8/31/2020	10:06:00 PM	0	72.67	59.26	60	75.62	71.62	72.38	0	0	0	0	69.32
8/31/2020	10:00:00 PM	0	72.67	59.16	60	75.62	71.62	72.38	0	0	0	0	69.26
8/31/2020	9:54:00 PM	0	72.67	59.23	60	75.62	71.62	72.38	0	0	0	0	69.24
8/31/2020	9:48:00 PM	0	72.67	59.11	60	75.62	71.62	72.38	0	0	0	0	69.21
8/31/2020	9:42:00 PM	0	72.67	59.13	60	75.62	71.62	71.51	0	0	0	0	69.14
8/31/2020	9:36:00 PM	0	72.67	59.11	60	75.62	71.62	71.33	0	0	0	0	69.1
8/31/2020	9:30:00 PM	0	72.67	59.02	60	75.62	71.62	71.33	0	0	0	0	69.09
8/31/2020	9:24:00 PM	0	72.67		60	75.62		71.33	0	0	0	0	69.07
8/31/2020	9:18:00 PM	0	72.67	59.04	60	75.62		71.33	0	0	0	0	68.98
8/31/2020	9:12:00 PM	0	72.67	59.06	60	75.62	71.62	71.33	0	0	0	0	68.96
8/31/2020	9:06:00 PM	0	72.67	58.91	60		71.62	71.33	0	0	0	0	68.96
8/31/2020	9:00:00 PM	0	72.67	58.89	60	75.62	71.62	71.33	0	0	0	0	68.94

1017.2 Ross HP Trend Rm 108.xlsx | Page 14 of 74

8/31/2020	8:54:00 PM	0	72.67	58.94	60	75.62	71.62	70.28	0	0	0	0	68.91
8/31/2020	8:48:00 PM	0	72.67	58.88	60	75.62	71.62	70.28	0	0	0	0	68.88
8/31/2020	8:42:00 PM	0	72.67	58.96	60	75.62	71.62	70.28	0	0	0	0	68.92
8/31/2020	8:36:00 PM	0	72.67	58.96	60	75.62	71.62	70.28	0	0	0	0	68.91
8/31/2020	8:30:00 PM	0	72.67	58.92	60	75.62	71.62	70.28	0	0	0	0	68.89
8/31/2020	8:24:00 PM	0	72.67	58.85	60	75.62	71.62	70.1	0	0	0	0	68.89
8/31/2020	8:18:00 PM	0	72.67	58.8	60	75.62	71.62	69.2	0	0	0	0	68.88
8/31/2020	8:12:00 PM	0	72.67	58.61	60	75.62	71.62	69.2	0	0	0	0	68.87
8/31/2020	8:06:00 PM	0	72.67	58.61	60	75.62	71.62	69.2	0	0	0	0	68.93
8/31/2020	8:00:00 PM	0	72.67	58.31	60	75.62	71.62	68.69	0	0	0	0	69.09
8/31/2020	7:54:00 PM	0	72.67	58.23	60	75.62	71.62	68.18	0	0	0	0	69.32
8/31/2020	7:48:00 PM	0	72.67	58.27	60	75.62	71.62	68.18	0	0	0	0	69.73
8/31/2020	7:42:00 PM	0	72.67	58.35	60	75.62	71.62	67.16	0	0	0	0	70.26
8/31/2020	7:36:00 PM	0	71.83	58.4	60	75.62	71.62	66.8	0	0	0	0	70.88
8/31/2020	7:30:00 PM	0	71.66	58.54	60	75.62	71.62	66.1	0	0	0	0	71.97
8/31/2020	7:24:00 PM	0	71.66	58.6	60	75.62	71.62	65.22	0	0	0	0	73.81
8/31/2020	7:18:00 PM	0	71.66	58.67	60	75.62	71.62	63.7	0	0	0	0	76.97
8/31/2020	7:12:00 PM	0	71.66	58.57	60	75.62	71.62	62.16	0	0	0	0	83.14
8/31/2020	7:06:00 PM	0	72.33	60	60	75.62	71.62	61.99	0.83	0	0	0.33	82.46
8/31/2020	7:00:00 PM	0	72.67	59.96	60	75.62	71.62	61.99	1	0	0	0.17	82.35
8/31/2020	6:54:00 PM	0.33	72.67	60.15	60	75.62	71.62	62.34	1	0	0	0.33	83.75
8/31/2020	6:48:00 PM	1	72.67	60.02	60	75.62	71.62	63.02	1	0	0	0.5	82.2
8/31/2020	6:42:00 PM	1	73.02	60.22	60	75.62	71.62	63.19	1	0	0	0.33	84.05
8/31/2020	6:36:00 PM	1	73.71	60	60	75.62	71.62	64.55	1	0	0	0.33	81.96
8/31/2020	6:30:00 PM	1	73.71	59.55	60	75.62	71.62	65.41	1	0	0	0.33	81.38
8/31/2020	6:24:00 PM	1	73.71	59.56	60	75.62	71.62	68.63	1	0	0	0.17	80.47
8/31/2020	6:18:00 PM	1	73.71	59.49	60	75.62	71.62	72.6	1	0	0	0	71.12
8/31/2020	6:12:00 PM	1	73.71	59.36	60	75.62	71.62	72.6	1	0	0	0	71.08
8/31/2020	6:06:00 PM	0	73.71	59.37	60	75.62	71.62	72.6	0	0	0	0	71.11
8/31/2020	6:00:00 PM	0	73.71	58.86	60	75.62	71.62	72.6	0.83	0	0	0	71.14
8/31/2020	5:54:00 PM	0	73.71	58.98	60	75.62	71.62	72.6	1	0	0	0	71.17
8/31/2020	5:48:00 PM	0.33	73.71	58.88	60	75.62	71.62	72.6	1	0	0	0	71.19
8/31/2020	5:42:00 PM	1	73.71	58.8	60	75.62	71.62	72.6	1	0	0	0	71.19
8/31/2020	5:36:00 PM	1	73.71	58.93	60	75.62	71.62	72.6	1	0	0	0	71.22
8/31/2020	5:30:00 PM	1	73.71	58.65	60	75.62	71.62	72.6	1	0	0	0	71.22
8/31/2020	5:24:00 PM	1	73.71	58.8	60	75.62	71.62	72.6	1	0	0	0	71.18
8/31/2020	5:18:00 PM	1	73.71	58.6	60	75.62	71.62	72.6	1	0	0	0	71.16
8/31/2020	5:12:00 PM	1	73.71	58.71	60	75.62	71.62	72.6	1	0	0	0	71.08
8/31/2020	5:06:00 PM	1	73.71	58.67	60	75.62	71.62	72.6	1	0	0	0	71.06
8/31/2020	5:00:00 PM	1	73.71	58.6	60	75.62	71.62	72.6	1	0	0	0	71.01
8/31/2020	4:54:00 PM	1	73.71	58.75	60	75.62	71.62	72.6	1	0	0	0	70.93
8/31/2020	4:48:00 PM	1	73.71	58.45	60	75.62	71.62	72.6	1	0	0	0	70.89
8/31/2020	4:42:00 PM	1	73.71	58.64	60	75.62	71.62	72.6	1	0	0	0	70.81
8/31/2020	4:36:00 PM	1	73.71	58.5	60	75.62	71.62	72.6	1	0	0	0	70.69
8/31/2020	4:30:00 PM	1	73.71	58.66	60	75.62	71.62	72.6	1	0	0	0	70.62
8/31/2020	4:24:00 PM	1	73.71		60	75.62	71.62	72.6	1	0	0	0	70.47
8/31/2020	4:18:00 PM	1	73.71		60	75.62	71.62	72.6	1	0	0	0	70.4
And the state of t													

1017.2 Ross HP Trend Rm 108.xlsx | Page 15 of 74

8/31/2020	4:12:00 PM	1	73.71	58.77	60	75.62	71.62	72.6	1	0	0	0	70.38
8/31/2020	4:06:00 PM	1	73.71	58.66	60	75.62	71.62	72.6	1	0	0	0	70.23
8/31/2020	4:00:00 PM	1	73.71	58.97	60	75.62	71.62	72.6	1	0	0	0	70.22
8/31/2020	3:54:00 PM	0.5	73.71	59.16	60	75.62	71.62	72.6	0.33	0	0	0	70.23
8/31/2020	3:48:00 PM	0	73.71	59.26	60	75.62	71.62	72.6	0	0	0	0	70.22
8/31/2020	3:42:00 PM	0	73.71	59.33	60	75.62	71.62	72.6	0	0	0	0	70.26
8/31/2020	3:36:00 PM	0	73.71	59.42	60	75.62	71.62	72.6	0	0	0	0	70.25
8/31/2020	3:30:00 PM	0	73.71	59.45	60	75.62	71.62	72.6	0.33	0	0	0	70.27
8/31/2020	3:24:00 PM	0	73.71	59.11	60	75.62	71.62	72.6	1	0	0	0	70.3
8/31/2020	3:18:00 PM	0	73.71	59.32	60	75.62	71.62	72.6	1	0	0	0	70.31
8/31/2020	3:12:00 PM	0.83	73.71	59.15	60	75.62	71.62	72.6	1	0	0	0	70.32
8/31/2020	3:06:00 PM	1	73.71	59.21	60	75.62	71.62	72.6	1	0	0	0	70.3
8/31/2020	3:00:00 PM	1	73.71	59.21	60	75.62	71.62	72.6	1	0	0	0	70.3
8/31/2020	2:54:00 PM	1	73.71	58.94	60	75.62	71.62	72.6	1	0	0	0	70.21
8/31/2020	2:48:00 PM	1	73.71	59.12	60	75.62	71.62	72.6	1	0	0	0	70.18
8/31/2020	2:42:00 PM	1	73.71	58.91	60	75.62	71.62	72.6	1	0	0	0	70.14
8/31/2020	2:36:00 PM	1	73.29	59.12	60	75.62	71.62	72.42	1	0	0	0	70.11
8/31/2020	2:30:00 PM	1	73.21	58.97	60	75.62	71.62	72.38	1	0	0	0	70.04
8/31/2020	2:24:00 PM	1	73.21	59.19	60	75.62	71.62	72.38	1	0	0	0	70.05
8/31/2020	2:18:00 PM	1	73.21	59.1	60	75.62	71.62	72.38	1	0	0	0	69.99
8/31/2020	2:12:00 PM	1	73.21	59.16	60	75.62	71.62	72.38	1	0	0	0	69.96
8/31/2020	2:06:00 PM	1	73.21	59.13	60	75.62	71.62	72.38	1	0	0	0	69.95
8/31/2020	2:00:00 PM	1	73.21	59.08	60	75.62	71.62	72.38	1	0	0	0	69.95
8/31/2020	1:54:00 PM	1	73.21	59.24	60	75.62	71.62	72.38	1	0	0	0	69.95
8/31/2020	1:48:00 PM	1	73.21	59.11	60	75.62	71.62	72.38	1	0	0	0	69.91
8/31/2020	1:42:00 PM	1	73.21	59.4	60	75.62	71.62	71.51	1	0	0	0	69.87
8/31/2020	1:36:00 PM	1	73.21	59.2	60	75.62	71.62	71.33	1	0	0	0	69.83
8/31/2020	1:30:00 PM	1	73.21	59.46	60	75.62	71.62	71.33	1	0	0	0	69.71
8/31/2020	1:24:00 PM	1	73.21	59.25	60	75.62	71.62	71.33	1	0	0	0	69.64
8/31/2020	1:18:00 PM	1	73.21	59.48	60	75.62	71.62	71.33	1	0	0	0	69.59
8/31/2020	1:12:00 PM	1	73.21	59.26	60	75.62	71.62	71.33	1	0	0	0	69.52
8/31/2020	1:06:00 PM	1	73.21	59.4	60	75.62	71.62	71.33	1	0	0	0	69.49
8/31/2020	1:00:00 PM	1	73.21	59.27	60	75.62	71.62	71.33	1	0	0	0	69.43
8/31/2020	12:54:00 PM	1	72.17	59.43	60	75.62	71.62	71.33	1	0	0	0	69.35
8/31/2020	12:48:00 PM	1	72.17	59.34	60	75.62	71.62	71.33	1	0	0	0	69.29
8/31/2020	12:42:00 PM	1	72.17	59.43	60	75.62	71.62	71.33	1	0	0	0	69.24
8/31/2020	12:36:00 PM	1	72.17	59.41	60	75.62	71.62	71.33	1	0	0	0	69.2
	12:30:00 PM	1	72.17	59.37	60	75.62	71.62	71.33	1	0	0	0	69.12
	12:24:00 PM	1		59.42	60		71.62	71.33	1	0	0	0	69.1
	12:18:00 PM	1		59.36	60		71.62	71.33	1	0	0	0	69.07
	12:12:00 PM	1		59.47	60		71.62	71.33	1	0	0	0	68.98
	12:06:00 PM	1		59.16	60		71.62	71.33	1	0	0	0	68.94
	12:00:00 PM	1		59.39	60		71.62	71.33	1	0	0		68.88
	11:54:00 AM	1		59.19	60		71.62	71.33	1	0	0	0	68.81
	11:48:00 AM	1		59.39	60		71.62	71.33	1	0	0	0	68.79
	11:42:00 AM	1		59.11	60			71.33	1	0	0	0	68.74
	11:36:00 AM	1		59.32			71.62		1	0	0	0	68.72
						2000	1980, 2017 (19	7 . 3 . V. A.	67,000	-		17.0	032555

1017.2 Ross HP Trend Rm 108.xlsx | Page 16 of 74

8/31/2020	11:30:00 AM	0.17	72.17	59.05	60	75.62	71.62	71.33	0.17	0	0	0	68.7
8/31/2020	11:24:00 AM	0	72.17	59.12	60	75.62	71.62	70.8	0	0	0	0	68.66
8/31/2020	11:18:00 AM	0	72.17	58.86	60	75.62	71.62	70.28	0	0	0	0	68.68
8/31/2020	11:12:00 AM	0	72.17	59.05	60	75.62	71.62	70.28	1	0	0	0	68.7
8/31/2020	11:06:00 AM	0	72.17	59.04	60	75.62	71.62	70.28	1	0	0	0	68.67
8/31/2020	11:00:00 AM	0.5	72.17	58.94	60	75.62	71.62	70.28	1	0	0	0	68.63
8/31/2020	10:54:00 AM	1	72.17	59.02	60	75.62	71.62	70.28	1	0	0	0	68.61
8/31/2020	10:48:00 AM	1	72.17	59.04	60	75.62	71.62	70.28	1	0	0	0	68.61
8/31/2020	10:42:00 AM	1	72.17	59.11	60	75.62	71.62	70.28	1	0	0	0	68.55
	10:36:00 AM	1	72.17	59.16	60	75.62	71.62	70.28	1	0	0	0	68.54
8/31/2020	10:30:00 AM	1	72.17	59.14	60	75.62	71.62	70.28	1	0	0	0	68.47
	10:24:00 AM	1	72.17	59.19	60	75.62	71.62	70.28	1	0	0	0	68.5
	10:18:00 AM	1	72.17	59.17	60	75.62	71.62	70.28	1	0	0	0	68.43
	10:12:00 AM	1	72.17	59.21	60	75.62	71.62	70.28	1	0	0	0	68.39
	10:06:00 AM	1	72.17	59.11	60	75.62	71.62	70.28	1	0	0	0	68.37
	10:00:00 AM	1	72.17	59.2	60	75.62	71.62	70.28	1	0	0	0	68.32
8/31/2020	9:54:00 AM	1	72.17	59.12	60	75.62	71.62	70.28	1	0	0	0	68.26
	9:48:00 AM			59.12			71.62	70.28		0			68.21
8/31/2020		1	72.17	59.24	60	75.62	71.62	70.28	1		0	0	
8/31/2020	9:42:00 AM	1	72.17		60	75.62			1	0	0	0	68.16
8/31/2020	9:36:00 AM	1	72.17	59.25	60	75.62	71.62	70.28	1	0	0	0	68.09
8/31/2020	9:30:00 AM	1	72.17	59.21	60	75.62	71.62	70.28	1	0	0	0	68.02
8/31/2020	9:24:00 AM	1	72.17	59.29	60	75.62	71.62	70.28	1	0	0	0	67.99
8/31/2020	9:18:00 AM	1	72.17	59.2	60	75.62	71.62	70.28	1	0	0	0	67.96
8/31/2020	9:12:00 AM	1	72.17	59.22	60	75.62	71.62	70.28	1	0	0	0	67.92
8/31/2020	9:06:00 AM	1	72.17	59.18	60	75.62	71.62	70.28	1	0	0	0	67.9
8/31/2020	9:00:00 AM	1	72.17	59.09	60	75.62	71.62	70.28	1	0	0	0	67.83
8/31/2020	8:54:00 AM	1	72.17	59.19	60	75.62	71.62	70.28	1	0	0	0	67.78
8/31/2020	8:48:00 AM	1	72.17	59.04	60	75.62	71.62	70.28	1	0	0	0	67.75
8/31/2020	8:42:00 AM	1	72.17	59.19	60	75.62	71.62	70.28	1	0	0	0	67.67
8/31/2020	8:36:00 AM	1	72.17	59.04	60	75.62	71.62	70.28	1	0	0	0	67.62
8/31/2020	8:30:00 AM	1	72.17	59.2	60	75.62	71.62	70.28	1	0	0	0	67.58
8/31/2020	8:24:00 AM	1	72.17	59.22	60	75.62	71.62	70.28	1	0	0	0	67.52
8/31/2020	8:18:00 AM	1	72.17	59.33	60	75.62	71.62	70.28	1	0	0	0	67.48
8/31/2020	8:12:00 AM	1	72.17	59.24	60	75.62	71.62	70.28	1	0	0	0	67.41
8/31/2020	8:06:00 AM	1	72.17	59.26	60	75.62	71.62	70.28	1	0	0	0	67.37
8/31/2020	8:00:00 AM	1	72.17	59.38	60	75.62	71.62	70.28	1	0	0	0	67.35
8/31/2020	7:54:00 AM	1	72.17	59.35	60	75.62	71.62	70.28	1	0	0	0	67.31
8/31/2020	7:48:00 AM	1	72.17	59.35	60	75.62	71.62	70.8	1	0	0	0	67.23
8/31/2020	7:42:00 AM	0	72.17	59.33	60	75.62	71.62	71.33	0	0	0	0	67.11
8/31/2020	7:36:00 AM	0	72.17	59.42	60	75.62	71.62	71.33	0	0	0	0	67.08
8/31/2020	7:30:00 AM	0	72.17	59.52	60	75.62	71.62	70.28	0	0	0	0	66.99
8/31/2020	7:24:00 AM	0	72.17	59.57	60	75.62	71.62	70.28	0	0	0	0	66.95
8/31/2020	7:18:00 AM	0	72.17	59.6	60	75.62	71.62	70.28	0	0	0	0	66.93
8/31/2020	7:12:00 AM	0	72.17		60	75.62	71.62	70.28	0	0	0	0	66.96
8/31/2020	7:06:00 AM	0	72.17		60	75.62	71.62	70.28	0	0	0	0	66.97
8/31/2020	7:00:00 AM	0	72.17		60	75.62	71.62	70.28	0	0	0	0	67
8/31/2020	6:54:00 AM	0	72.17		60	75.62		70.28		0	0	0	67.09
, - ,		_	0.000						7.7	0			29 W. B.

1017.2 Ross HP Trend Rm 108.xlsx | Page 17 of 74

8/31/2020	6:48:00 AM	0	72.17	59.82	60	75.62	71.62	70.28	1	0	0	0	67.13
8/31/2020	6:42:00 AM	0	72.17	59.84	60	75.62	71.62	70.28	1	0	0	0	67.12
8/31/2020	6:36:00 AM	0.83	72.17	59.69	60	75.62	71.62	70.28	1	0	0	0	67.01
8/31/2020	6:30:00 AM	1	72.17	59.62	60	75.62	71.62	70.28	1	0	0	0	66.93
8/31/2020	6:24:00 AM	0.5	72.17	59.17	60	75.62	71.62	71.86	0.5	0	0	0	66.8
8/31/2020	6:18:00 AM	0	72.17	59.18	60	75.62	71.62	72.38	0	0	0	0	66.79
8/31/2020	6:12:00 AM	0	72.17	59.19	60	75.62	71.62	72.38	0	0	0	0	66.84
8/31/2020	6:06:00 AM	0	72.17	59.21	60	75.62	71.62	72.38	0	0	0	0	66.87
8/31/2020	6:00:00 AM	0	72.17	59.2	60	75.62	71.62	72.38	0	0	0	0	66.87
8/31/2020	5:54:00 AM	0	72.17	59.21	60	75.62	71.62	72.38	0	0	0	0	66.93
8/31/2020	5:48:00 AM	0	72.17	59.27	60	75.62	71.62	72.38	0	0	0	0	66.95
8/31/2020	5:42:00 AM	0	72.17	59.23	60	75.62	71.62	72.38	0	0	0	0	66.85
8/31/2020	5:36:00 AM	0	72.17	59.18	60	75.62	71.62	72.38	0	0	0	0	66.93
8/31/2020	5:30:00 AM	0	72.85	59.2	60	75.62	71.62	72.38	0	0	0	0	66.87
8/31/2020	5:24:00 AM	0	72.98	59.26	60	75.62	71.62	72.38	0	0	0	0	66.95
8/31/2020	5:18:00 AM	0	72.98	59.26	60	75.62	71.62	72.38	0	0	0	0	66.99
8/31/2020	5:12:00 AM	0	72.98	59.25	60	75.62	71.62	72.38	0	0	0	0	66.97
8/31/2020	5:06:00 AM	0	72.98	59.25	60	75.62	71.62	72.38	0	0	0	0	67.04
8/31/2020	5:00:00 AM	0	72.98	59.28	60	75.62	71.62	72.38	0	0	0	0	67.03
8/31/2020	4:54:00 AM	0	72.98	59.26	60	75.62	71.62	72.38	0	0	0	0	67.03
8/31/2020	4:48:00 AM	0	72.98	59.37	60	75.62	71.62	72.38	0	0	0	0	67.08
8/31/2020	4:42:00 AM	0	72.98	59.36	60	75.62	71.62	72.38	0	0	0	0	67.11
8/31/2020	4:36:00 AM	0	72.98	59.42	60	75.62	71.62	72.38	0	0	0	0	67.08
8/31/2020	4:30:00 AM	0	72.98	59.47	60	75.62	71.62	72.38	0	0	0	0	67.09
8/31/2020	4:24:00 AM	0	72.98	59.54	60	75.62	71.62	72.38	0	0	0	0	67.12
8/31/2020	4:18:00 AM	0	72.98	59.48	60	75.62	71.62	72.38	0	0	0	0	67.11
8/31/2020	4:12:00 AM	0	72.98	59.45	60	75.62	71.62	72.38	0	0	0	0	67.09
8/31/2020	4:06:00 AM	0	72.98	59.47	60	75.62	71.62	72.38	0	0	0	0	67.17
8/31/2020	4:00:00 AM	0	72.98	59.52	60	75.62	71.62	73.23	0	0	0	0	67.19
8/31/2020	3:54:00 AM	0	72.98	59.47	60	75.62	71.62	73.4	0	0	0	0	67.23
8/31/2020	3:48:00 AM	0	72.98	59.47	60	75.62	71.62	73.4	0	0	0	0	67.29
8/31/2020	3:42:00 AM	0	72.98	59.4	60	75.62	71.62	73.4	0	0	0	0	67.29
8/31/2020	3:36:00 AM	0	72.98	59.44	60	75.62	71.62	73.4	0	0	0	0	67.33
8/31/2020	3:30:00 AM	0	72.98	59.4	60	75.62	71.62	73.4	0	0	0	0	67.36
8/31/2020	3:24:00 AM	0	72.98	59.43	60	75.62	71.62	73.4	0	0	0	0	67.4
8/31/2020	3:18:00 AM	0	72.98	59.32	60	75.62	71.62	73.4	0	0	0	0	67.46
8/31/2020	3:12:00 AM	0	72.98	59.31	60	75.62	71.62	73.4	0	0	0	0	67.48
8/31/2020	3:06:00 AM	0		59.26	60		71.62	73.4	0	0	0	0	67.54
8/31/2020	3:00:00 AM	0	72.98		60	75.62	71.62	73.4	0	0	0	0	67.59
8/31/2020	2:54:00 AM	0	72.98		60	75.62	71.62	73.4	0	0	0	0	67.54
8/31/2020	2:48:00 AM	0	72.98		60	75.62	71.62	73.4	0	0	0	0	67.44
8/31/2020	2:42:00 AM	0	72.98	59.48	60	75.62	71.62	73.4	0	0	0	0	67.46
8/31/2020	2:36:00 AM	0	72.98		60	75.62	71.62	73.4	0	0	0	0	67.5
8/31/2020	2:30:00 AM	0	72.98		60	75.62	71.62	73.4	0	0	0	0	67.54
8/31/2020	2:24:00 AM	0	72.98	59.41	60	75.62	71.62	73.4	0	0	0	0	67.58
8/31/2020	2:18:00 AM	0		59.35	60	75.62	71.62	73.4	0	0	0	0	67.63
8/31/2020	2:12:00 AM	0	72.98		60	75.62		73.4	0	0	0	0	67.59
-, -, -, -, -,		J			50				•	~	-	~	233

1017.2 Ross HP Trend Rm 108.xlsx | Page 18 of 74

8/31/2020	2:06:00 AM	0	72.98	59.43	60	75.62	71.62	73.4	0	0	0	0	67.58
8/31/2020	2:00:00 AM	0	72.98	59.43	60	75.62	71.62	73.4	0	0	0	0	67.59
8/31/2020	1:54:00 AM	0	72.98	59.44	60	75.62	71.62	73.4	0	0	0	0	67.56
8/31/2020	1:48:00 AM	0	72.98	59.54	60	75.62	71.62	73.4	0	0	0	0	67.57
8/31/2020	1:42:00 AM	0	72.98	59.52	60	75.62	71.62	73.4	0	0	0	0	67.56
8/31/2020	1:36:00 AM	0	72.98	59.44	60	75.62	71.62	73.4	0	0	0	0	67.61
8/31/2020	1:30:00 AM	0	72.98	59.43	60	75.62	71.62	73.4	0	0	0	0	67.7
8/31/2020	1:24:00 AM	0	72.98	59.48	60	75.62	71.62	73.4	0	0	0	0	67.72
8/31/2020	1:18:00 AM	0	72.98	59.35	60	75.62	71.62	73.4	0	0	0	0	67.81
8/31/2020	1:12:00 AM	0	72.98	59.33	60	75.62	71.62	73.4	0	0	0	0	67.87
8/31/2020	1:06:00 AM	0	72.98	59.24	60	75.62	71.62	73.4	0	0	0	0	67.87
8/31/2020	1:00:00 AM	0	72.98	59.22	60	75.62	71.62	73.4	0	0	0	0	67.93
8/31/2020	12:54:00 AM	0	72.98	59.31	60	75.62	71.62	73.4	0	0	0	0	67.97
8/31/2020	12:48:00 AM	0	72.98	59.29	60	75.62	71.62	73.4	0	0	0	0	67.97
8/31/2020	12:42:00 AM	0	72.98	59.31	60	75.62	71.62	73.4	0	0	0	0	67.98
8/31/2020	12:36:00 AM	0	72.98	59.21	60	75.62	71.62	73.4	0	0	0	0	68.05
8/31/2020	12:30:00 AM	0	72.98	59.23	60	75.62	71.62	73.4	0	0	0	0	68.01
8/31/2020	12:24:00 AM	0	72.98	59.1	60	75.62	71.62	73.4	0	0	0	0	68.05
8/31/2020	12:18:00 AM	0	72.98	59.11	60	75.62	71.62	73.4	0	0	0	0	68.05
8/31/2020	12:12:00 AM	0	72.98	59.14	60	75.62	71.62	73.4	0	0	0	0	68.06
8/31/2020	12:06:00 AM	0	72.98	59.15	60	75.62	71.62	73.4	0	0	0	0	68.1
8/31/2020	12:00:00 AM	0	72.98	59.09	60	75.62	71.62	73.4	0	0	0	0	68.17
8/30/2020	11:54:00 PM	0	72.98	59.09	60	75.62	71.62	73.4	0	0	0	0	68.16
8/30/2020	11:48:00 PM	0	72.98	58.91	60	75.62	71.62	73.4	0	0	0	0	68.16
8/30/2020	11:42:00 PM	0	72.98	59.05	60	75.62	71.62	73.4	0	0	0	0	68.16
8/30/2020	11:36:00 PM	0	72.98	58.96	60	75.62	71.62	73.4	0	0	0	0	68.14
8/30/2020	11:30:00 PM	0	72.98	58.98	60	75.62	71.62	73.4	0	0	0	0	68.21
8/30/2020	11:24:00 PM	0	72.98	58.89	60	75.62	71.62	73.4	0	0	0	0	68.22
8/30/2020	11:18:00 PM	0	72.98	58.88	60	75.62	71.62	73.4	0	0	0	0	68.28
8/30/2020	11:12:00 PM	0	72.98	58.91	60	75.62	71.62	73.4	0	0	0	0	68.3
8/30/2020	11:06:00 PM	0	72.98	58.91	60	75.62	71.62	73.4	0	0	0	0	68.37
8/30/2020	11:00:00 PM	0	72.98	58.87	60	75.62	71.62	73.4	0	0	0	0	68.45
8/30/2020	10:54:00 PM	0	72.98	58.68	60	75.62	71.62	73.4	0	0	0	0	68.46
8/30/2020	10:48:00 PM	0	72.98	58.66	60	75.62	71.62	73.4	0	0	0	0	68.54
8/30/2020	10:42:00 PM	0	72.98	58.62	60	75.62	71.62	73.4	0	0	0	0	68.59
8/30/2020	10:36:00 PM	0	72.98	58.64	60	75.62	71.62	73.4	0	0	0	0	68.62
8/30/2020	10:30:00 PM	0	72.98	58.59	60	75.62	71.62	73.4	0	0	0	0	68.67
8/30/2020	10:24:00 PM	0	72.98	58.59	60	75.62	71.62	73.4	0	0	0	0	68.67
8/30/2020	10:18:00 PM	0	72.98	58.63	60	75.62	71.62	73.4	0	0	0	0	68.74
8/30/2020	10:12:00 PM	0	72.98	58.59	60	75.62	71.62	73.4	0	0	0	0	68.75
8/30/2020	10:06:00 PM	0	72.98	58.62	60	75.62	71.62	73.4	0	0	0	0	68.79
8/30/2020	10:00:00 PM	0	72.98	58.59	60	75.62	71.62	73.4	0	0	0	0	68.71
8/30/2020	9:54:00 PM	0	72.98	58.62	60	75.62	71.62	73.4	0	0	0	0	68.71
8/30/2020	9:48:00 PM	0	72.98	58.62	60	75.62	71.62	73.4	0	0	0	0	68.75
8/30/2020	9:42:00 PM	0	72.98	58.59	60	75.62	71.62	73.4	0	0	0	0	68.76
8/30/2020	9:36:00 PM	0	72.98		60	75.62	71.62	73.4	0	0	0	0	68.7
8/30/2020	9:30:00 PM	0	72.98	58.64	60	75.62	71.62	73.4	0	0	0	0	68.7

1017.2 Ross HP Trend Rm 108.xlsx | Page 19 of 74

8/30/2020	9:24:00 PM	0	72.98	58.62	60	75.62	71.62	73.4	0	0	0	0	68.63
8/30/2020	9:18:00 PM	0	72.98	58.57	60	75.62	71.62	73.4	0	0	0	0	68.68
8/30/2020	9:12:00 PM	0	72.98	58.57	60	75.62	71.62	73.4	0	0	0	0	68.67
8/30/2020	9:06:00 PM	0	72.98	58.54	60	75.62	71.62	73.4	0	0	0	0	68.63
8/30/2020	9:00:00 PM	0	72.98	58.5	60	75.62	71.62	73.4	0	0	0	0	68.63
8/30/2020	8:54:00 PM	0	72.98	58.61	60	75.62	71.62	73.4	0	0	0	0	68.58
8/30/2020	8:48:00 PM	0	72.98	58.62	60	75.62	71.62	73.4	0	0	0	0	68.62
8/30/2020	8:42:00 PM	0	72.98	58.61	60	75.62	71.62	73.4	0	0	0	0	68.61
8/30/2020	8:36:00 PM	0	72.98	58.51	60	75.62	71.62	73.4	0	0	0	0	68.64
8/30/2020	8:30:00 PM	0	72.98	58.51	60	75.62	71.62	73.4	0	0	0	0	68.63
8/30/2020	8:24:00 PM	0	73.24	58.5	60	75.62	71.62	73.83	0	0	0	0	68.64
8/30/2020	8:18:00 PM	0	73.3	58.49	60	75.62	71.62	73.92	0	0	0	0	68.61
8/30/2020	8:12:00 PM	0	73.3	58.44	60	75.62	71.62	73.92	0	0	0	0	68.66
8/30/2020	8:06:00 PM	0	73.3	58.44	60	75.62	71.62	73.92	0	0	0	0	68.64
8/30/2020	8:00:00 PM	0	73.3	58.38	60	75.62	71.62	73.92	0	0	0	0	68.74
8/30/2020	7:54:00 PM	0	73.3	58.36	60	75.62	71.62	73.92	0	0	0	0	68.78
8/30/2020	7:48:00 PM	0	73.3	58.28	60	75.62	71.62	73.92	0	0	0	0	68.75
8/30/2020	7:42:00 PM	0	73.3	58.26	60	75.62	71.62	73.92	0	0	0	0	68.78
8/30/2020	7:36:00 PM	0	73.3	58.24	60	75.62	71.62	73.92	0	0	0	0	68.78
8/30/2020	7:30:00 PM	0	73.3	58.18	60	75.62	71.62	73.92	0	0	0	0	68.76
8/30/2020	7:24:00 PM	0	73.3	58.17	60	75.62	71.62	73.92	0	0	0	0	68.83
8/30/2020	7:18:00 PM	0	73.3	58.05	60	75.62	71.62	73.92	0	0	0	0	68.81
8/30/2020	7:12:00 PM	0	73.3	57.95	60	75.62	71.62	73.92	0	0	0	0	68.92
8/30/2020	7:06:00 PM	0	73.3	58.04	60	75.62	71.62	73.92	0	0	0	0	68.96
8/30/2020	7:00:00 PM	0	73.3	58.07	60	75.62	71.62	73.92	0	0	0	0	69.05
8/30/2020	6:54:00 PM	0	73.3	58.07	60	75.63	71.63	73.92	0	0	0	0	69.03
8/30/2020	6:48:00 PM	0	73.3	58.04	60	75.62	71.62	73.92	0	0	0	0	68.94
8/30/2020	6:42:00 PM	0	73.3	58.15	60	75.62	71.62	73.92	0	0	0	0	68.91
8/30/2020	6:36:00 PM	0	73.3	58.19	60	75.62	71.62	73.92	0	0	0	0	68.88
8/30/2020	6:30:00 PM	0	73.3	58.15	60	75.62	71.62	73.92	0	0	0	0	68.84
8/30/2020	6:24:00 PM	0	73.3	57.92	60	75.62	71.62	73.92	0	0	0	0	68.92
8/30/2020	6:18:00 PM	0	73.3	57.89	60	75.62	71.62	73.92	0	0	0	0	68.89
8/30/2020	6:12:00 PM	0	73.3	57.77	60	75.62	71.62	73.92	0	0	0	0	68.93
8/30/2020	6:06:00 PM	0	73.3	57.63	60	75.62	71.62	73.92	0	0	0	0	68.98
8/30/2020	6:00:00 PM	0	73.3	57.59	60	75.62	71.62	73.92	0	0	0	0	68.92
8/30/2020	5:54:00 PM	0	73.3	57.52	60	75.63	71.63	73.92	0	0	0	0	68.84
8/30/2020	5:48:00 PM	0	73.3	57.41	60	75.62	71.62	73.92	0	0	0	0	68.81
8/30/2020	5:42:00 PM	0	73.3	57.45	60	75.62	71.62	73.92	0	0	0	0	68.78
8/30/2020	5:36:00 PM	0	73.3	57.38	60	75.62	71.62	73.92	0	0	0	0	68.81
8/30/2020	5:30:00 PM	0	73.3	57.27	60	75.62	71.62	73.92	0	0	0	0	68.84
8/30/2020	5:24:00 PM	0	73.3	57.2	60	75.62	71.62	73.92	0	0	0	0	68.88
8/30/2020	5:18:00 PM	0	73.3	57.06	60	75.62	71.62	73.92	0	0	0	0	68.84
8/30/2020	5:12:00 PM	0	73.3	56.97	60	75.62	71.62	73.92	0	0	0	0	68.76
8/30/2020	5:06:00 PM	0	73.3	56.87	60	75.62	71.62	73.92	0	0	0	0	68.83
8/30/2020	5:00:00 PM	0	73.3	56.76	60	75.62	71.62	73.92	0	0	0	0	68.75
8/30/2020	4:54:00 PM	0	73.3	56.72	60	75.63		73.92	0	0	0	0	68.71
8/30/2020	4:48:00 PM	0	73.3	56.68	60	75.62		73.92	0	0	0	0	68.66

1017.2 Ross HP Trend Rm 108.xlsx | Page 20 of 74

8/30/2020	4:42:00 PM	0	73.3	56.69	60	75.62	71.62	73.92	0	0	0	0	68.57
8/30/2020	4:36:00 PM	0	73.3	56.68	60	75.62	71.62	73.24	0	0	0	0	68.47
8/30/2020	4:30:00 PM	0	73.3	56.73	60	75.62	71.62	72.9	0	0	0	0	68.43
8/30/2020	4:24:00 PM	0	73.3	56.81	60	75.62	71.62	72.9	0	0	0	0	68.37
8/30/2020	4:18:00 PM	0	73.3	56.83	60	75.62	71.62	72.9	0	0	0	0	68.29
8/30/2020	4:12:00 PM	0	73.3	56.85	60	75.62	71.62	72.9	0	0	0	0	68.24
8/30/2020	4:06:00 PM	0	73.3	56.88	60	75.62	71.62	72.9	0	0	0	0	68.24
8/30/2020	4:00:00 PM	0	72.43	56.94	60	75.62	71.62	72.9	0	0	0	0	68.22
8/30/2020	3:54:00 PM	0	72.26	56.97	60	75.62	71.62	72.9	0	0	0	0	68.14
8/30/2020	3:48:00 PM	0	72.26	57	60	75.62	71.62	72.9	0	0	0	0	68.07
8/30/2020	3:42:00 PM	0	72.26	57	60	75.62	71.62	72.9	0	0	0	0	68.09
8/30/2020	3:36:00 PM	0	72.26	57.02	60	75.62	71.62	72.9	0	0	0	0	68.05
8/30/2020	3:30:00 PM	0	72.26	57.09	60	75.62	71.62	72.9	0	0	0	0	67.97
8/30/2020	3:24:00 PM	0	72.26	57.03	60	75.62	71.62	71.86	0	0	0	0	67.89
8/30/2020	3:18:00 PM	0	72.26	57.07	60	75.62	71.62	71.86	0	0	0	0	67.89
8/30/2020	3:12:00 PM	0	72.26	57	60	75.62	71.62	71.86	0	0	0	0	67.84
8/30/2020	3:06:00 PM	0	72.26	56.95	60	75.62	71.62	71.86	0	0	0	0	67.84
8/30/2020	3:00:00 PM	0	72.26	56.96	60	75.62	71.62	71.86	0	0	0	0	67.85
8/30/2020	2:54:00 PM	0	72.26	57	60	75.62	71.62	71.86	0	0	0	0	67.85
8/30/2020		100	72.26	57.01		75.62	71.62	71.86	0	0	0	0	67.78
	2:48:00 PM	0			60								
8/30/2020	2:42:00 PM	0	72.26	56.99	60	75.62	71.62	71.86	0	0	0	0	67.75
8/30/2020	2:36:00 PM	0	72.26	56.97	60	75.62	71.62	71.86	0	0	0	0	67.7
8/30/2020	2:30:00 PM	0	72.26	56.95	60	75.62	71.62	71.86	0	0	0	0	67.63
8/30/2020	2:24:00 PM	0	72.26	56.93	60	75.62	71.62	71.86	0	0	0	0	67.62
8/30/2020	2:18:00 PM	0	72.26	56.91	60	75.62	71.62	71.86	0	0	0	0	67.67
8/30/2020	2:12:00 PM	0	72.26	56.9	60	75.62	71.62	71.86	0	0	0	0	67.67
8/30/2020	2:06:00 PM	0	72.26	56.91	60	75.62	71.62	71.86	0	0	0	0	67.72
8/30/2020	2:00:00 PM	0	72.26	56.88	60	75.62	71.62	71.86	0	0	0	0	67.7
8/30/2020	1:54:00 PM	0	72.26	56.85	60	75.62	71.62	71.86	0	0	0	0	67.67
8/30/2020	1:48:00 PM	0	72.26	56.83	60	75.62	71.62	71.86	0	0	0	0	67.59
8/30/2020	1:42:00 PM	0	72.26	56.8	60	75.62	71.62	71.86	0	0	0	0	67.57
8/30/2020	1:36:00 PM	0	72.26	56.8	60	75.62	71.62	71.86	0	0	0	0	67.56
8/30/2020	1:30:00 PM	0	72.26	56.77	60	75.62	71.62	71.86	0	0	0	0	67.49
8/30/2020	1:24:00 PM	0	72.26	56.76	60	75.62	71.62	71.86	0	0	0	0	67.52
8/30/2020	1:18:00 PM	0	72.26	56.76	60	75.62	71.62	71.86	0	0	0	0	67.53
8/30/2020	1:12:00 PM	0	72.26	56.76	60	75.62	71.62	71.86	0	0	0	0	67.49
8/30/2020	1:06:00 PM	0	72.26	56.74	60	75.62	71.62	71.86	0	0	0	0	67.49
8/30/2020	1:00:00 PM	0	72.26		60	75.62	71.62	71.86	0	0	0	0	67.48
	12:54:00 PM	0	72.26	56.69	60	75.62	71.62	71.86	0	0	0	0	67.44
8/30/2020	12:48:00 PM	0	72.26	56.69	60	75.62	71.62	71.86	0	0	0	0	67.44
8/30/2020	12:42:00 PM	0	72.26	56.69	60	75.62	71.62	71.86	0	0	0	0	67.41
8/30/2020	12:36:00 PM	0	72.26	56.69	60	75.62	71.62	71.86	0	0	0	0	67.41
	12:30:00 PM	0	72.26	56.7	60		71.62	71.86	0	0	0	0	67.4
	12:24:00 PM	0	72.26	56.7	60	75.62	71.62	71.86	0	0	0	0	67.44
	12:18:00 PM	0	72.26	56.71	60	75.62	71.62	71.86	0	0	0	0	67.41
	12:12:00 PM	0	72.26	56.69	60	75.62	71.62	71.86	0	0	0	0	67.4
8/30/2020	12:06:00 PM	0	72.26	56.72	60	75.62	71.62	71.86	0	0	0	0	67.4

1017.2 Ross HP Trend Rm 108.xlsx | Page 21 of 74

8/30/2020	12:00:00 PM	0	72.26	56.71	60	75.62	71.62	71.86	0	0	0	0	67.35
8/30/2020	11:54:00 AM	0	72.26	56.74	60	75.62	71.62	71.86	0	0	0	0	67.32
8/30/2020	11:48:00 AM	0	72.26	56.73	60	75.62	71.62	71.86	0	0	0	0	67.35
8/30/2020	11:42:00 AM	0	72.26	56.72	60	75.62	71.62	71.86	0	0	0	0	67.33
8/30/2020	11:36:00 AM	0	72.26	56.77	60	75.62	71.62	71.86	0	0	0	0	67.32
8/30/2020	11:30:00 AM	0	72.26	56.87	60	75.62	71.62	71.86	0	0	0	0	67.33
	11:24:00 AM	0	72.26	56.87	60	75.62	71.62	71.86	0	0	0	0	67.31
	11:18:00 AM	0	72.65	56.8	60	75.62	71.62	71.7	0	0	0	0	67.21
	11:12:00 AM	0	72.85	56.85	60	75.62	71.62	71.63	0	0	0	0	67.28
	11:06:00 AM	0	72.85	56.84	60	75.62	71.62	71.63	0	0	0	0	67.25
	11:00:00 AM	0	72.85	56.85	60	75.62	71.62	71.63	0	0	0	0	67.24
	10:54:00 AM	0	72.85	56.85	60	75.62	71.62	71.63	0	0	0	0	67.2
	10:48:00 AM	0	72.85	56.89	60	75.62	71.62	71.63	0	0	0	0	67.25
	10:42:00 AM	0	72.85	56.9	60	75.62	71.62	71.63	0	0	0	0	67.27
	10:36:00 AM	0	72.85	56.89	60	75.62	71.62	71.63	0	0	0	0	67.23
	10:30:00 AM	0	72.85	56.91	60	75.62	71.62	71.63	0	0	0	0	67.28
	10:30:00 AM	- 350	72.85	56.92		75.62	71.62	71.63	0	0	0	0	67.27
		0	72.85	57.02	60		71.62	71.63		-			67.24
	10:18:00 AM 10:12:00 AM	0		57.02	60	75.62	71.62		0	0	0	0	
		0	72.85		60	75.62		71.63	0	0	0	0	67.21
	10:06:00 AM	0	72.85	57.08	60	75.62	71.62	71.63	0	0	0	0	67.15
	10:00:00 AM	0	72.85	57.1	60	75.62	71.62	71.63	0	0	0	0	67.15
8/30/2020	9:54:00 AM	0	72.85	57.13	60	75.62	71.62	71.63	0	0	0	0	67.12
8/30/2020	9:48:00 AM	0	72.85	57.14	60	75.62	71.62	71.63	0	0	0	0	67.07
8/30/2020	9:42:00 AM	0	72.85	57.18	60	75.62	71.62	71.63	0	0	0	0	67.12
8/30/2020	9:36:00 AM	0	72.85	57.22	60	75.62	71.62	71.63	0	0	0	0	67.07
8/30/2020	9:30:00 AM	0	72.85	57.24	60	75.62	71.62	71.63	0	0	0	0	67.11
8/30/2020	9:24:00 AM	0	72.85	57.25	60	75.62	71.62	71.63	0	0	0	0	67.09
8/30/2020	9:18:00 AM	0	72.85	57.25	60	75.62	71.62	71.63	0	0	0	0	67.07
8/30/2020	9:12:00 AM	0	72.85	57.28	60	75.62	71.62	71.63	0	0	0	0	67.03
8/30/2020	9:06:00 AM	0	72.85	57.31	60	75.62	71.62	71.63	0	0	0	0	67.03
8/30/2020	9:00:00 AM	0	72.85	57.33	60	75.62	71.62	71.63	0	0	0	0	67.05
8/30/2020	8:54:00 AM	0	72.85	57.32	60	75.62	71.62	71.63	0	0	0	0	67.11
8/30/2020	8:48:00 AM	0	72.85	57.32	60	75.62	71.62	71.63	0	0	0	0	67.07
8/30/2020	8:42:00 AM	0	72.85	57.31	60	75.62	71.62	71.63	0	0	0	0	67.11
8/30/2020	8:36:00 AM	0	72.85	57.27	60	75.62	71.62	71.63	0	0	0	0	67.13
8/30/2020	8:30:00 AM	0	72.85	57.26	60	75.62	71.62	71.63	0	0	0	0	67.19
8/30/2020	8:24:00 AM	0	72.85	57.29	60	75.62	71.62	71.63	0	0	0	0	67.2
8/30/2020	8:18:00 AM	0	72.85	57.38	60	75.62	71.62	71.63	0	0	0	0	67.19
8/30/2020	8:12:00 AM	0	72.85	57.45	60	75.62	71.62	71.63	0	0	0	0	67.17
8/30/2020	8:06:00 AM	0	72.85	57.48	60	75.62	71.62	71.63	0	0	0	0	67.21
8/30/2020	8:00:00 AM	0	72.85	57.48	60	75.62	71.62	71.63	0	0	0	0	67.21
8/30/2020	7:54:00 AM	0	72.85	57.55	60	75.62	71.62	71.63	0	0	0	0	67.19
8/30/2020	7:48:00 AM	0	72.85		60	75.62	71.62	71.63	0	0	0	0	67.19
8/30/2020	7:42:00 AM	0	72.85	57.6	60	75.62	71.62	72.33	0	0	0	0	67.2
8/30/2020	7:36:00 AM	0	72.85	57.62	60	75.62	71.62	72.68	0	0	0	0	67.19
8/30/2020	7:30:00 AM	0	72.85	57.6	60	75.62	71.62	72.68	0	0	0	0	67.23
8/30/2020	7:24:00 AM	0	72.85	57.67	60	75.62	71.62	72.68	0	0	0	0	67.23

1017.2 Ross HP Trend Rm 108.xlsx | Page 22 of 74

8/30/2020	7:18:00 AM	0	72.85	57.66	60	75.62	71.62	72.68	0	0	0	0	67.23
8/30/2020	7:12:00 AM	0	72.85	57.64	60	75.62	71.62	72.68	0	0	0	0	67.24
8/30/2020	7:06:00 AM	0	72.85	57.73	60	75.62	71.62	72.68	0	0	0	0	67.28
8/30/2020	7:00:00 AM	0	72.85	57.74	60	75.62	71.62	72.68	0	0	0	0	67.24
8/30/2020	6:54:00 AM	0	72.85	57.67	60	75.62	71.62	72.68	0	0	0	0	67.29
8/30/2020	6:48:00 AM	0	72.85	57.7	60	75.62	71.62	72.68	0	0	0	0	67.33
8/30/2020	6:42:00 AM	0	72.85	57.81	60	75.62	71.62	72.68	0	0	0	0	67.39
8/30/2020	6:36:00 AM	0	72.85	58	60	75.62	71.62	72.68	0	0	0	0	67.4
8/30/2020	6:30:00 AM	0	72.85	58.03	60	75.62	71.62	72.68	0	0	0	0	67.39
8/30/2020	6:24:00 AM	0	72.85	58.05	60	75.62	71.62	72.68	0	0	0	0	67.37
8/30/2020	6:18:00 AM	0	72.85	58.18	60	75.62	71.62	72.68	0	0	0	0	67.35
8/30/2020	6:12:00 AM	0	72.85	58.15	60	75.62	71.62	72.68	0	0	0	0	67.39
8/30/2020	6:06:00 AM	0	72.85	58.2	60	75.62	71.62	72.68	0	0	0	0	67.45
8/30/2020	6:00:00 AM	0	72.85	58.21	60	75.62	71.62	72.68	0	0	0	0	67.44
8/30/2020	5:54:00 AM	0	72.85	58.23	60	75.62	71.62	72.68	0	0	0	0	67.45
8/30/2020	5:48:00 AM	0	72.85	58.22	60	75.62	71.62	72.68	0	0	0	0	67.49
8/30/2020	5:42:00 AM		72.85	58.23		75.62	71.62	72.68	0	0	0		67.5
		0	72.85	58.23	60		71.62	72.68				0	67.58
8/30/2020	5:36:00 AM	0			60	75.62 75.62			0	0	0	0	67.61
8/30/2020	5:30:00 AM	0	72.85	58.18	60		71.62	72.68	0	0	0	0	7000
8/30/2020	5:24:00 AM	0	72.85	58.27	60	75.62	71.62	72.68	0	0	0	0	67.67
8/30/2020	5:18:00 AM	0	72.85	58.24	60	75.62	71.62	72.68	0	0	0	0	67.69
8/30/2020	5:12:00 AM	0	72.85	58.44	60	75.62	71.62	72.68	0	0	0	0	67.74
8/30/2020	5:06:00 AM	0	72.85	58.46	60	75.62	71.62	72.68	0	0	0	0	67.71
8/30/2020	5:00:00 AM	0	72.85	58.54	60	75.62	71.62	72.68	0	0	0	0	67.75
8/30/2020	4:54:00 AM	0	72.85	58.55	60	75.62	71.62	72.68	0	0	0	0	67.75
8/30/2020	4:48:00 AM	0	72.85	58.58	60	75.62	71.62	72.68	0	0	0	0	67.8
8/30/2020	4:42:00 AM	0	72.85	58.58	60	75.62	71.62	72.68	0	0	0	0	67.83
8/30/2020	4:36:00 AM	0	72.85	58.56	60	75.62	71.62	72.68	0	0	0	0	67.8
8/30/2020	4:30:00 AM	0	72.85	58.49	60	75.62	71.62	72.68	0	0	0	0	67.84
8/30/2020	4:24:00 AM	0	72.85	58.4	60	75.62	71.62	72.68	0	0	0	0	67.92
8/30/2020	4:18:00 AM	0	72.85	58.46	60	75.62	71.62	72.68	0	0	0	0	67.92
8/30/2020	4:12:00 AM	0	72.85	58.45	60	75.62	71.62	72.68	0	0	0	0	67.96
8/30/2020	4:06:00 AM	0	72.85	58.49	60	75.62	71.62	72.68	0	0	0	0	67.93
8/30/2020	4:00:00 AM	0	72.85	58.57	60	75.62	71.62	72.68	0	0	0	0	67.97
8/30/2020	3:54:00 AM	0	72.85	58.67	60	75.62	71.62	72.68	0	0	0	0	67.97
8/30/2020	3:48:00 AM	0	72.85	58.65	60	75.62	71.62	72.68	0	0	0	0	67.98
8/30/2020	3:42:00 AM	0	72.85	58.72	60	75.62	71.62	72.68	0	0	0	0	68.03
8/30/2020	3:36:00 AM	0	72.85	58.77	60	75.62	71.62	72.68	0	0	0	0	68.07
8/30/2020	3:30:00 AM	0	72.85	58.75	60	75.62	71.62	72.68	0	0	0	0	68.1
8/30/2020	3:24:00 AM	0	72.85	58.74	60	75.62	71.62	72.68	0	0	0	0	68.14
8/30/2020	3:18:00 AM	0	72.85	58.68	60	75.62	71.62	72.68	0	0	0	0	68.18
8/30/2020	3:12:00 AM	0	72.85	58.61	60	75.62	71.62	72.68	0	0	0	0	68.2
8/30/2020	3:06:00 AM	0	72.85	58.79	60	75.62	71.62	72.68	0	0	0	0	68.26
8/30/2020	3:00:00 AM	0	72.85	58.96	60	75.62	71.62	72.68	0	0	0	0	68.22
8/30/2020	2:54:00 AM	0	72.85	59.01	60	75.62	71.62	72.68	0	0	0	0	68.2
8/30/2020	2:48:00 AM	0	72.85	59.03	60	75.62	71.62	72.68	0	0	0	0	68.21
8/30/2020	2:42:00 AM	0	72.85	59.02	60	75.62	71.62	72.68	0	0	0	0	68.24

1017.2 Ross HP Trend Rm 108.xlsx | Page 23 of 74

8/30/2020	2:36:00 AM	0	72.85	59	60	75.62	71.62	72.68	0	0	0	0	68.22
8/30/2020	2:30:00 AM	0	72.85	58.93	60	75.62	71.62	72.68	0	0	0	0	68.28
8/30/2020	2:24:00 AM	0	72.85	58.97	60	75.62	71.62	72.68	0	0	0	0	68.32
8/30/2020	2:18:00 AM	0	72.85	59	60	75.62	71.62	72.68	0	0	0	0	68.28
8/30/2020	2:12:00 AM	0	73.09	59.12	60	75.62	71.62	73.11	0	0	0	0	68.3
8/30/2020	2:06:00 AM	0	73.21	59.1	60	75.62	71.62	73.33	0	0	0	0	68.33
8/30/2020	2:00:00 AM	0	73.21	59.09	60	75.62	71.62	73.33	0	0	0	0	68.34
8/30/2020	1:54:00 AM	0	73.21	59	60	75.62	71.62	73.33	0	0	0	0	68.41
8/30/2020	1:48:00 AM	0	73.21	59.07	60	75.62	71.62	73.33	0	0	0	0	68.43
8/30/2020	1:42:00 AM	0	73.21	59.02	60	75.62	71.62	73.33	0	0	0	0	68.41
8/30/2020	1:36:00 AM	0	73.21	58.98	60	75.62	71.62	73.33	0	0	0	0	68.47
8/30/2020	1:30:00 AM	0	73.21	58.95	60	75.62	71.62	73.33	0	0	0	0	68.49
8/30/2020	1:24:00 AM	0	73.21	58.91	60	75.62	71.62	73.33	0	0	0	0	68.43
8/30/2020	1:18:00 AM	0	73.21	58.94	60	75.62	71.62	73.33	0	0	0	0	68.5
8/30/2020	1:12:00 AM	0	73.21	58.98	60	75.62	71.62	73.33	0	0	0	0	68.54
8/30/2020	1:06:00 AM	0	73.21	58.95	60	75.62	71.62	73.33	0	0	0	0	68.51
8/30/2020	1:00:00 AM	- 350	73.21	59.01		75.62	71.62	73.33	0	0	0	0	68.53
	12:54:00 AM	0	73.21	59.01	60		71.62	73.33	-	0		-	68.58
		0		59.11	60	75.62 75.62	71.62		0	- 5	0	0	
	12:48:00 AM	0	73.21		60			73.33	0	0	0	0	68.57
	12:42:00 AM	0	73.21	59.06	60	75.62	71.62	73.33	0	0	0	0	68.61
	12:36:00 AM	0	73.21	59.12	60	75.62	71.62	73.33	0	0	0	0	68.62
	12:30:00 AM	0	73.21	59.1	60	75.62	71.62	73.33	0	0	0	0	68.7
	12:24:00 AM	0	73.21	59.07	60	75.62	71.62	73.33	0	0	0	0	68.71
	12:18:00 AM	0	73.21	59.08	60	75.62	71.62	73.33	0	0	0	0	68.74
	12:12:00 AM	0	73.21	58.96	60	75.62	71.62	73.33	0	0	0	0	68.81
	12:06:00 AM	0	73.21	58.92	60	75.62	71.62	73.33	0	0	0	0	68.91
	12:00:00 AM	0	73.21	59.11	60	75.62	71.62	73.33	0	0	0	0	68.94
	11:54:00 PM	0	73.21	59.16	60	75.62	71.62	73.33	0	0	0	0	68.93
	11:48:00 PM	0	73.21	59.26	60	75.62	71.62	73.33	0	0	0	0	68.91
	11:42:00 PM	0	73.21	59.25	60	75.62	71.62	73.33	0	0	0	0	68.87
	11:36:00 PM	0	73.21	59.26	60	75.62	71.62	73.33	0	0	0	0	68.81
	11:30:00 PM	0	73.21	59.33	60	75.62	71.62	73.33	0	0	0	0	68.85
	11:24:00 PM	0	73.21	59.34	60	75.62	71.62	73.33	0	0	0	0	68.88
	11:18:00 PM	0	73.21	59.35	60	75.62	71.62	73.33	0	0	0	0	68.93
	11:12:00 PM	0	73.21	59.36	60	75.62	71.62	73.33	0	0	0	0	68.98
8/29/2020	11:06:00 PM	0	73.21	59.33	60	75.62	71.62	73.33	0	0	0	0	69.01
8/29/2020	11:00:00 PM	0	73.21	59.35	60	75.62	71.62	73.33	0	0	0	0	69.03
8/29/2020	10:54:00 PM	0	73.21	59.33	60	75.62	71.62	73.33	0	0	0	0	69.05
8/29/2020	10:48:00 PM	0	73.21	59.33	60	75.62	71.62	73.33	0	0	0	0	69.14
8/29/2020	10:42:00 PM	0	73.21	59.34	60	75.62	71.62	73.33	0	0	0	0	69.15
8/29/2020	10:36:00 PM	0	73.88	59.31	60	75.63	71.63	73.33	0	0	0	0	69.16
8/29/2020	10:30:00 PM	0	74.22	59.33	60	75.62	71.62	73.33	0	0	0	0	69.25
8/29/2020	10:24:00 PM	0	74.22	59.33	60	75.62	71.62	73.33	0	0	0	0	69.24
8/29/2020	10:18:00 PM	0	74.22	59.31	60	75.62	71.62	73.33	0	0	0	0	69.3
8/29/2020	10:12:00 PM	0	74.22	59.29	60	75.62	71.62	73.33	0	0	0	0	69.3
8/29/2020	10:06:00 PM	0	74.22	59.33	60	75.62	71.62	73.33	0	0	0	0	69.3
8/29/2020	10:00:00 PM	0	74.22	59.31	60	75.62	71.62	73.33	0	0	0	0	69.28

1017.2 Ross HP Trend Rm 108.xlsx | Page 24 of 74

8/29/2020	9:54:00 PM	0	74.22	59.33	60	75.62	71.62	73.33	0	0	0	0	69.32
8/29/2020	9:48:00 PM	0	74.22	59.19	60	75.62	71.62	73.33	0	0	0	0	69.3
8/29/2020	9:42:00 PM	0	74.22	59.15	60	75.62	71.62	73.33	0	0	0	0	69.32
8/29/2020	9:36:00 PM	0	74.22	59.3	60	75.62	71.62	73.33	0	0	0	0	69.37
8/29/2020	9:30:00 PM	0	74.22	59.3	60	75.62	71.62	73.33	0	0	0	0	69.4
8/29/2020	9:24:00 PM	0	74.22	59.28	60	75.62	71.62	73.33	0	0	0	0	69.44
8/29/2020	9:18:00 PM	0	74.22	59.32	60	75.62	71.62	74.18	0	0	0	0	69.47
8/29/2020	9:12:00 PM	0	74.22	59.28	60	75.62	71.62	74.35	0	0	0	0	69.53
8/29/2020	9:06:00 PM	0	74.22	59.2	60	75.62	71.62	74.35	0	0	0	0	69.58
8/29/2020	9:00:00 PM	0	74.22	59.25	60	75.62	71.62	74.35	0	0	0	0	69.63
8/29/2020	8:54:00 PM	0	74.22	59.23	60	75.62	71.62	74.35	0	0	0	0	69.68
8/29/2020	8:48:00 PM	0	74.22	59.24	60	75.62	71.62	74.35	0	0	0	0	69.72
8/29/2020	8:42:00 PM	0	74.22	59.35	60	75.62	71.62	74.35	0	0	0	0	69.66
8/29/2020	8:36:00 PM	0	74.22	59.39	60	75.62	71.62	74.35	0	0	0	0	69.69
8/29/2020	8:30:00 PM	0	74.22	59.35	60	75.62	71.62	74.35	0	0	0	0	69.72
8/29/2020	8:24:00 PM	0	74.22	59.32	60	75.62	71.62	74.35	0	0	0	0	69.73
8/29/2020	8:18:00 PM	0	74.22	59.26	60	75.62	71.62	74.35	0	0	0	0	69.73
8/29/2020	8:12:00 PM	0	74.22	59.2	60	75.62	71.62	74.35	0	0	0	0	69.76
8/29/2020	8:06:00 PM	0	74.22	59.16	60	75.62	71.62	74.35	0	0	0	0	69.78
8/29/2020	8:00:00 PM	0	74.22	59.15	60	75.63	71.63	74.35	0	0	0	0	69.79
8/29/2020	7:54:00 PM	0	74.22	59.12	60	75.62	71.62	74.35	0	0	0	0	69.83
8/29/2020	7:48:00 PM	0	74.22	59.05	60	75.62	71.62	74.35	0	0	0	0	69.9
8/29/2020	7:42:00 PM	0	74.22	59.06	60	75.62	71.62	74.35	0	0	0	0	69.96
8/29/2020	7:36:00 PM	0	74.22	58.99	60	75.62	71.62	74.35	0	0	0	0	69.99
8/29/2020	7:30:00 PM	0	74.22	58.99	60	75.62	71.62	74.35	0	0	0	0	70.03
8/29/2020	7:24:00 PM	0	74.22	58.99	60	75.62	71.62	74.35	0	0	0	0	70.07
8/29/2020	7:18:00 PM	0	74.22	59.09	60	75.62	71.62	74.35	0	0	0	0	70.09
8/29/2020	7:12:00 PM	0	74.22	59.01	60	75.62	71.62	74.35	0	0	0	0	70.03
8/29/2020	7:06:00 PM	0	74.22	58.85	60	75.62	71.62	74.35	0	0	0	0	70.09
8/29/2020	7:00:00 PM	0	74.22	58.83	60	75.62	71.62	74.35	0	0	0	0	70.14
8/29/2020	6:54:00 PM	0	74.22	58.79	60	75.62	71.62	74.35	0	0	0	0	70.2
8/29/2020	6:48:00 PM	0	74.22	58.76	60	75.62	71.62	74.35	0	0	0	0	70.23
8/29/2020	6:42:00 PM	0	74.22	58.74	60	75.62	71.62	74.35	0	0	0	0	70.22
8/29/2020	6:36:00 PM	0	74.22	58.77	60	75.62	71.62	74.35	0	0	0	0	70.16
8/29/2020	6:30:00 PM	0	74.22	58.75	60	75.63	71.63	74.35	0	0	0	0	70.14
8/29/2020	6:24:00 PM	0	74.22	58.72	60	75.62	71.62	74.35	0	0	0	0	70.14
8/29/2020	6:18:00 PM	0	74.22	58.67	60	75.62	71.62	74.35	0	0	0	0	70.18
8/29/2020	6:12:00 PM	0		58.72	60		71.62	74.35	0	0	0	0	70.3
8/29/2020	6:06:00 PM	0	74.22	58.77	60	75.62	71.62	74.35	0	0	0	0	70.21
8/29/2020	6:00:00 PM	0	74.22	58.81	60	75.62	71.62	74.35	0	0	0	0	70.11
8/29/2020	5:54:00 PM	0	74.22		60		71.63	74.35	0	0	0	0	70.04
8/29/2020	5:48:00 PM	0	74.22	58.79	60		71.62	74.35	0	0	0	0	70.08
8/29/2020	5:42:00 PM	0	74.22	58.74	60		71.62	74.35	0	0	0	0	70.13
8/29/2020	5:36:00 PM	0	74.22	58.7	60		71.62	74.35	0	0	0	0	70.16
8/29/2020	5:30:00 PM	0	74.22	58.69	60		71.63	74.35	0	0	0	0	70.17
8/29/2020	5:24:00 PM	0	74.22		60	75.62	71.62	74.35	0	0	0	0	70.2
8/29/2020	5:18:00 PM	0	74.22	58.6	60		71.62	74.35	0	0	0	0	70.17
		1000		10000000	0000		125.70.07.00	400 may 26		600	12.67	330	12.000

1017.2 Ross HP Trend Rm 108.xlsx | Page 25 of 74

8/29/2020	5:12:00 PM	0	74.22	58.56	60	75.62	71.62	74.35	0	0	0	0	70.17	
8/29/2020	5:06:00 PM	0	74.09	58.5	60	75.62	71.62	74.4	0	0	0	0	70.2	
8/29/2020	5:00:00 PM	0	74.03	58.51	60	75.62	71.62	74.42	0	0	0	0	70.22	
8/29/2020	4:54:00 PM	0	74.03	58.48	60	75.62	71.62	74.42	0	0	0	0	70.21	
8/29/2020	4:48:00 PM	0	74.03	58.48	60	75.62	71.62	74.42	0	0	0	0	70.14	
8/29/2020	4:42:00 PM	0	74.03	58.55	60	75.62	71.62	74.25	0	0	0	0	70.2	
8/29/2020	4:36:00 PM	0	74.03	58.7	60	75.62	71.62	73.4	0	0	0	0	70.18	
8/29/2020	4:30:00 PM	0	74.03	58.84	60	75.62	71.62	73.4	0	0	0	0	70.05	
8/29/2020	4:24:00 PM	0	74.03	58.96	60	75.62	71.62	73.4	0	0	0	0	69.98	
8/29/2020	4:18:00 PM	0	74.03	59.07	60	75.62	71.62	73.4	0	0	0	0	69.85	
8/29/2020	4:12:00 PM	0	74.03	59.16	60	75.62	71.62	73.4	0	0	0	0	69.86	
8/29/2020	4:06:00 PM	0	73.2	59.25	60	75.62	71.62	73.4	0	0	0	0	69.71	
8/29/2020	4:00:00 PM	0	73.03	59.33	60	75.62	71.62	73.4	0	0	0	0	69.69	
8/29/2020	3:54:00 PM	0	73.03	59.42	60	75.62	71.62	73.4	0	0	0	0	69.62	
8/29/2020	3:48:00 PM	0	73.03	59.51	60	75.62	71.62	72.38	0	0	0	0	69.57	
8/29/2020	3:42:00 PM	0	73.03	59.56	60	75.62	71.62	72.38	0	0	0	0	69.49	
8/29/2020	3:36:00 PM	0	73.03	59.63	60	75.62	71.62	72.38	0	0	0	0	69.48	
8/29/2020	3:30:00 PM	0	73.03	59.68	60	75.62	71.62	72.38	0	0	0	0	69.49	
8/29/2020	3:24:00 PM	0	73.03	59.73	60	75.62	71.62	72.38	0	0	0	0	69.44	
8/29/2020	3:18:00 PM	0	73.03	59.78	60	75.62	71.62	72.38	0	0	0	0	69.48	
8/29/2020	3:12:00 PM	0	73.03	59.81	60	75.62	71.62	72.38	0	0	0	0	69.49	
8/29/2020	3:06:00 PM	0	73.03	59.89	60	75.62	71.62	72.38	0	0	0	0	69.45	
8/29/2020	3:00:00 PM	0	73.03	59.94	60	75.62	71.62	72.38	0	0	0	0	69.48	
8/29/2020	2:54:00 PM	0	73.03	60	60	75.62	71.62	72.38	0	0	0	0	69.49	
8/29/2020	2:48:00 PM	0	73.03	60.02	60	75.62	71.62	72.38	0	0	0	0	69.45	
8/29/2020	2:42:00 PM	0	73.03	60	60	75.62	71.62	72.38	0	0	0	0	69.52	
8/29/2020	2:36:00 PM	0	73.03	59.99	60	75.62	71.62	72.38	0	0	0	0	69.48	
8/29/2020	2:30:00 PM	0	73.03	59.98	60	75.62	71.62	72.38	0	0	0	0	69.52	
8/29/2020	2:24:00 PM	0	73.03	60.01	60	75.62	71.62	72.38	0	0	0	0	69.53	
8/29/2020	2:18:00 PM	0	73.03	59.97	60	75.62	71.62	72.38	0	0	0	0	69.48	
8/29/2020	2:12:00 PM	0	73.03	59.89	60	75.62	71.62	72.38	0	0	0	0	69.48	
8/29/2020	2:06:00 PM	0	73.03	59.98	60	75.62	71.62	72.38	0	0	0	0	69.47	
8/29/2020	2:00:00 PM	0	73.03	59.98	60	75.62	71.62	72.38	0	0	0	0	69.49	
8/29/2020	1:54:00 PM	0	73.03	59.98	60	75.62	71.62	72.38	0	0	0	0	69.48	
8/29/2020	1:48:00 PM	0	73.03	59.97	60	75.62	71.62	72.38	0	0	0	0	69.44	
8/29/2020	1:42:00 PM	0	73.03	60.11	60	75.62	71.62	72.38	0	0	0	0	69.38	
8/29/2020	1:36:00 PM	0	73.03	60.1	60	75.62	71.62	72.38	0	0	0	0	69.35	
8/29/2020	1:30:00 PM	0		60.02	60		71.62	72.38	0	0	0	100	69.33	
8/29/2020	1:24:00 PM	0		59.96	60	75.62	71.62	72.38	0	0	0	0	69.37	
8/29/2020	1:18:00 PM	0	73.03		60	75.62	71.62	72.38	0	0	0	0	69.37	
8/29/2020	1:12:00 PM	0		59.97	60		71.62	72.38	0	0	0	0	69.37	
8/29/2020	1:06:00 PM	0	73.03		60	75.62	71.62	72.38	0	0	0	0	69.38	
8/29/2020	1:00:00 PM	0	73.03	60	60	75.62	71.62	72.38	0	0	0	0	69.38	
	12:54:00 PM	0	73.03	60.03	60	75.62	71.62	72.38	0	0	0	0	69.42	
	12:48:00 PM	0	73.03		60	75.62	71.62	72.38	0	0	0	0	69.47	
	12:42:00 PM	0	73.03		60	75.62	71.62	72.38	0	0	0	0	69.47	
6/29/2020	12:36:00 PM	0	73.03	60.01	60	/5.62	71.62	72.38	0	0	0	0	69.49	

1017.2 Ross HP Trend Rm 108.xlsx | Page 26 of 74

8/29/2020	12:30:00 PM	0	73.03	59.96	60	75.62	71.62	72.38	0	0	0	0	69.49
8/29/2020	12:24:00 PM	0	73.03	60.06	60	75.62	71.62	72.38	0	0	0	0	69.51
8/29/2020	12:18:00 PM	0	73.03	59.98	60	75.62	71.62	72.38	0	0	0	0	69.49
8/29/2020	12:12:00 PM	0	73.03	60.06	60	75.62	71.62	72.38	0	0	0	0	69.52
8/29/2020	12:06:00 PM	0	73.03	59.99	60	75.62	71.62	72.38	0	0	0	0	69.49
8/29/2020	12:00:00 PM	0	73.03	59.96	60	75.62	71.62	72.38	0	0	0	0	69.47
	11:54:00 AM	0	73.03	59.99	60	75.62	71.62	72.38	0	0	0	0	69.45
	11:48:00 AM	0	73.03	59.96	60	75.62	71.62	72.38	0	0	0	0	69.45
	11:42:00 AM	0	73.03	60.09	60	75.62	71.62	72.38	0	0	0	0	69.42
	11:36:00 AM	0	73.03	59.92	60	75.62	71.62	72.38	0	0	0	0	69.4
	11:30:00 AM	0	73.03	60.15	60	75.62	71.62	72.38	0	0	0	0	69.37
	11:24:00 AM	0	73.03	60.01	60	75.62	71.62	72.38	0	0	0	0	69.35
	11:18:00 AM	0	73.03	60.14	60	75.62	71.62	72.38	0	0	0	0	69.37
	11:12:00 AM	0	73.03	60.15	60	75.62	71.62	72.38	0	0	0	0	69.4
	11:06:00 AM	0	73.03	60.18	60	75.62	71.62	72.38	0	0	0	0	69.34
	11:00:00 AM	0	73.03	60.1	60	75.62	71.62	72.38	0	0	0	0	69.33
	10:54:00 AM	- 350	73.03	60.04		75.62	71.62	72.38	0	0	0	0	69.39
	10:34:00 AM	0		60.18	60		71.62	72.38		0		-	69.39
		0	73.03		60	75.62 75.62	71.62		0		0	0	
	10:42:00 AM	0	73.03	59.99	60			72.38	0	0	0	0	69.4
	10:36:00 AM	0	73.03	60.24	60	75.62	71.62	72.38	0	0	0	0	69.38
	10:30:00 AM	0	73.03	60.11	60	75.62	71.62	72.38	0	0	0	0	69.4
	10:24:00 AM	0	73.03	60.25	60	75.62	71.62	72.38	0	0	0	0	69.35
	10:18:00 AM	0	73.03	60.18	60	75.62	71.62	72.38	0	0	0	0	69.39
	10:12:00 AM	0	73.03	60.11	60	75.62	71.62	72.38	0	0	0	0	69.4
	10:06:00 AM	0	73.03	60.32	60	75.62	71.62	72.38	0	0	0	0	69.44
	10:00:00 AM	0	73.03	60.24	60	75.62	71.62	72.38	0	0	0	0	69.45
8/29/2020	9:54:00 AM	0	73.03	60.36	60	75.62	71.62	72.38	0	0	0	0	69.47
8/29/2020	9:48:00 AM	0	73.03	60.25	60	75.62	71.62	72.38	0	0	0	0	69.43
8/29/2020	9:42:00 AM	0	73.03	60.36	60	75.62	71.62	72.38	0	0	0	0	69.42
8/29/2020	9:36:00 AM	0	73.03	60.27	60	75.62	71.62	72.38	0	0	0	0	69.43
8/29/2020	9:30:00 AM	0	73.03	60.16	60	75.62	71.62	72.38	0	0	0	0	69.42
8/29/2020	9:24:00 AM	0	73.03	60.34	60	75.62	71.62	72.38	0	0	0	0	69.42
8/29/2020	9:18:00 AM	0	73.03	60.13	60	75.62	71.62	72.38	0	0	0	0	69.4
8/29/2020	9:12:00 AM	0	73.03	60.39	60	75.62	71.62	72.38	0	0	0	0	69.38
8/29/2020	9:06:00 AM	0	73.03	60.32	60	75.62	71.62	72.38	0	0	0	0	69.39
8/29/2020	9:00:00 AM	0	73.03	60.55	60	75.62	71.62	72.38	0	0	0	0	69.43
8/29/2020	8:54:00 AM	0	73.03	60.36	60	75.62	71.62	72.38	0	0	0	0	69.48
8/29/2020	8:48:00 AM	0	73.03	60.25	60	75.62	71.62	72.38	0	0	0	0	69.49
8/29/2020	8:42:00 AM	0	73.03	60.46	60	75.62	71.62	72.38	0	0	0	0	69.51
8/29/2020	8:36:00 AM	0	73.03	60.32	60	75.62	71.62	72.38	0	0	0	0	69.48
8/29/2020	8:30:00 AM	0	73.03	60.47	60	75.62	71.62	72.38	0	0	0	0	69.56
8/29/2020	8:24:00 AM	0	73.03	60.36	60	75.62	71.62	72.38	0	0	0	0	69.57
8/29/2020	8:18:00 AM	0	73.03	60.57	60	75.62	71.62	72.38	0	0	0	0	69.57
8/29/2020	8:12:00 AM	0	73.03	60.47	60	75.62	71.62	72.38	0	0	0	0	69.59
8/29/2020	8:06:00 AM	0	73.03	60.41	60	75.62	71.62	72.38	0	0	0	0	69.59
8/29/2020	8:00:00 AM	0	73.3	60.52	60	75.62	71.62	72.96	0	0	0	0	69.57
8/29/2020	7:54:00 AM	0	73.43	60.36	60	75.62	71.62	73.26	0	0	0	0	69.58

1017.2 Ross HP Trend Rm 108.xlsx | Page 27 of 74

8/29/2020	7:48:00 AM	0	73.43	60.59	60	75.62	71.62	73.26	0	0	0	0	69.61
8/29/2020	7:42:00 AM	0	73.43	60.51	60	75.62	71.62	73.26	0	0	0	0	69.58
8/29/2020	7:36:00 AM	0	73.43	60.57	60	75.62	71.62	73.26	0	0	0	0	69.58
8/29/2020	7:30:00 AM	0	73.43	60.68	60	75.62	71.62	73.26	0	0	0	0	69.56
8/29/2020	7:24:00 AM	0	73.43	60.49	60	75.62	71.62	73.26	0	0	0	0	69.61
8/29/2020	7:18:00 AM	0	73.43	60.82	60	75.62	71.62	73.26	0	0	0	0	69.63
8/29/2020	7:12:00 AM	0	73.43	60.56	60	75.62	71.62	73.26	0	0	0	0	69.61
8/29/2020	7:06:00 AM	0	73.43	60.84	60	75.62	71.62	73.26	0	0	0	0	69.62
8/29/2020	7:00:00 AM	0	73.43	60.7	60	75.62	71.62	73.26	0	0	0	0	69.63
8/29/2020	6:54:00 AM	0	73.43	60.82	60	75.62	71.62	73.26	0	0	0	0	69.62
8/29/2020	6:48:00 AM	0	73.43	60.74	60	75.62	71.62	73.26	0	0	0	0	69.63
8/29/2020	6:42:00 AM	0	73.43	60.7	60	75.62	71.62	73.26	0	0	0	0	69.69
8/29/2020	6:36:00 AM	0	73.43	60.86	60	75.62	71.62	73.26	0	0	0	0	69.71
8/29/2020	6:30:00 AM	0	73.43	60.74	60	75.62	71.62	73.26	0	0	0	0	69.78
8/29/2020	6:24:00 AM	0	73.43	60.97	60	75.62	71.62	73.26	0	0	0	0	69.83
8/29/2020	6:18:00 AM	0	73.43	60.71	60	75.62	71.62	73.26	0	0	0	0	69.87
8/29/2020	6:12:00 AM	0	73.43	60.93	60	75.62	71.62	73.26	0	0	0	0	69.9
8/29/2020	6:06:00 AM	0	73.43	60.86	60	75.62	71.62	73.26	0	0	0	0	69.91
8/29/2020	6:00:00 AM	0	73.43	60.8	60	75.62	71.62	73.26	0	0	0	0	69.92
8/29/2020	5:54:00 AM	0	73.43	61	60	75.62	71.62	73.26	0	0	0	0	69.96
8/29/2020	5:48:00 AM	0	73.43	60.84	60	75.62	71.62	73.26	0	0	0	0	69.98
8/29/2020	5:42:00 AM	0	73.43	61.11	60	75.62	71.62	73.26	0	0	0	0	69.95
8/29/2020	5:36:00 AM	0	73.43	60.84	60	75.62	71.62	73.26	0	0	0	0	69.99
8/29/2020	5:30:00 AM	0	73.43	61	60	75.62	71.62	73.26	0	0	0	0	70
8/29/2020	5:24:00 AM	0	73.43	60.96	60	75.62	71.62	73.26	0	0	0	0	70.01
8/29/2020	5:18:00 AM	0	73.43	60.95	60	75.62	71.62	73.26	0	0	0	0	70.07
8/29/2020	5:12:00 AM	0	73.43	61.07	60	75.62	71.62	73.26	0	0	0	0	70.05
8/29/2020	5:06:00 AM	0	73.43	60.84	60	75.62	71.62	73.26	0	0	0	0	70.11
8/29/2020	5:00:00 AM	0	73.43	61.05	60	75.62	71.62	73.26	0	0	0	0	70.12
8/29/2020	4:54:00 AM	0	73.43	60.82	60	75.62	71.62	73.26	0	0	0	0	70.2
8/29/2020	4:48:00 AM	0	73.43	60.96	60	75.62	71.62	73.26	0	0	0	0	70.25
8/29/2020	4:42:00 AM	0	73.43	60.93	60	75.62	71.62	73.26	0	0	0	0	70.26
8/29/2020	4:36:00 AM	0	73.43	60.76	60	75.62	71.62	73.26	0	0	0	0	70.31
8/29/2020	4:30:00 AM	0	73.43	61.05	60	75.62	71.62	73.26	0	0	0	0	70.32
8/29/2020	4:24:00 AM	0	73.43	60.65	60	75.62	71.62	73.26	0	0	0	0	70.36
8/29/2020	4:18:00 AM	0	73.43	60.93	60	75.62	71.62	73.26	0	0	0	0	70.34
8/29/2020	4:12:00 AM	0	73.43	60.84	60	75.62	71.62	73.26	0	0	0	0	70.39
8/29/2020	4:06:00 AM	0	73.43	60.91	60	75.62	71.62	73.26	0	0	0	0	70.4
8/29/2020	4:00:00 AM	0	73.43	60.87	60	75.62	71.62	73.26	0	0	0	0	70.39
8/29/2020	3:54:00 AM	0	73.43	60.66	60	75.62	71.62	73.26	0	0	0	0	70.4
8/29/2020	3:48:00 AM	0	73.43	60.84	60	75.62	71.62	73.26	0	0	0	0	70.43
8/29/2020	3:42:00 AM	0	73.43	60.61	60	75.62	71.62	73.26	0	0	0	0	70.48
8/29/2020	3:36:00 AM	0	73.43	60.78	60	75.62	71.62	73.26	0	0	0	0	70.48
8/29/2020	3:30:00 AM	0	73.43	60.69	60	75.62	71.62	73.26	0	0	0	0	70.53
8/29/2020	3:24:00 AM	0	73.43	60.71	60	75.62	71.62	73.26	0	0	0	0	70.59
8/29/2020	3:18:00 AM	0	73.43	60.75	60	75.62	71.62	73.26	0	0	0	0	70.6
8/29/2020	3:12:00 AM	0	73.43	60.58	60	75.62	71.62	73.26	0	0	0	0	70.66

1017.2 Ross HP Trend Rm 108.xlsx | Page 28 of 74

8/29/2020	3:06:00 AM	0	73.43	60.8	60	75.62	71.62	73.26	0	0	0	0	70.72
8/29/2020	3:00:00 AM	0	73.43	60.53	60	75.62	71.62	73.26	0	0	0	0	70.77
8/29/2020	2:54:00 AM	0	73.43	60.66	60	75.62	71.62	73.26	0	0	0	0	70.83
8/29/2020	2:48:00 AM	0	73.43	60.62	60	75.62	71.62	73.26	0	0	0	0	70.86
8/29/2020	2:42:00 AM	0	73.43	60.48	60	75.62	71.62	73.26	0	0	0	0	70.83
8/29/2020	2:36:00 AM	0	73.43	60.6	60	75.62	71.62	73.26	0	0	0	0	70.88
8/29/2020	2:30:00 AM	0	73.43	60.69	60	75.62	71.62	73.26	0	0	0	0	70.87
8/29/2020	2:24:00 AM	0	73.43	60.61	60	75.62	71.62	73.26	0	0	0	0	70.86
8/29/2020	2:18:00 AM	0	73.43	60.52	60	75.62	71.62	73.26	0	0	0	0	70.91
8/29/2020	2:12:00 AM	0	73.43	60.61	60	75.62	71.62	73.26	0	0	0	0	70.91
8/29/2020	2:06:00 AM	0	73.43	60.39	60	75.62	71.62	73.26	0	0	0	0	70.89
8/29/2020	2:00:00 AM	0	73.43	60.47	60	75.62	71.62	73.26	0	0	0	0	70.94
8/29/2020	1:54:00 AM	0	73.43	60.41	60	75.62	71.62	73.26	0	0	0	0	70.94
8/29/2020	1:48:00 AM	0	73.43	60.45	60	75.62	71.62	73.26	0	0	0	0	70.97
8/29/2020	1:42:00 AM	0	73.43	60.48	60	75.62	71.62	73.26	0	0	0	0	71.01
8/29/2020	1:36:00 AM	0	73.43	60.43	60	75.62	71.62	73.26	0	0	0	0	71.06
8/29/2020	1:30:00 AM	0	73.43	60.32	60	75.62	71.62	73.26	0	0	0	0	71.09
8/29/2020	1:24:00 AM	0	73.43	60.27	60	75.62	71.62	73.26	0	0	0	0	71.17
8/29/2020	1:18:00 AM	0	73.43	60.35	60	75.62	71.62	73.26	0	0	0	0	71.14
8/29/2020	1:12:00 AM	0	73.43	60.23	60	75.63	71.62	73.26	0	0	0	0	71.18
8/29/2020	1:06:00 AM	0	73.43	60.23	60	75.62	71.62	73.26	0	0	0	0	71.2
8/29/2020	1:00:00 AM	0	73.43	60.18	60	75.62	71.62	73.26	0	0	0	0	71.27
	12:54:00 AM	0	73.43	60.05	60	75.62	71.62	73.26	0	0	0	0	71.27
	12:48:00 AM	0	73.43	60.02	60	75.62	71.62	73.26	0	0	0	0	71.32
	12:42:00 AM	0	73.43	59.9	60	75.62	71.62	73.26	0	0	0	0	71.36
	12:36:00 AM	0	73.43	59.96	60	75.62	71.62	73.26	0	0	0	0	71.4
	12:30:00 AM	0	73.43	59.97	60	75.62	71.62	73.26	0	0	0	0	71.43
	12:24:00 AM	0	73.43	59.82	60	75.62	71.62	73.26	0	0	0	0	71.43
	12:18:00 AM	0	73.43	59.88	60	75.62	71.62	73.26	0	0	0	0	71.44
	12:12:00 AM	0	73.43	59.8	60	75.62	71.62	73.26	0	0	0	0	71.45
	12:06:00 AM	0	73.43	59.81	60	75.62	71.62	73.26	0	0	0	0	71.51
	12:00:00 AM	0	73.43	59.78	60	75.62	71.62	73.26	0	0	0	0	71.5
1	11:54:00 PM	0	73.43	59.85	60	75.62	71.62	73.26	0	0	0	0	71.55
	11:48:00 PM	0	73.43	59.78	60	75.62	71.62	73.26	0	0	0	0	71.51
	11:42:00 PM	0	73.43	59.74	60	75.62	71.62	73.26	0	0	0	0	71.55
	11:36:00 PM	0	73.43	59.7	60	75.62	71.62	73.26	0	0	0	0	71.55
	11:30:00 PM	0	73.43	59.69	60	75.62	71.62	73.26	0	0	0	0	71.56
	11:24:00 PM	0		59.66	60		71.62	73.26	0	0	0	0	71.6
	11:18:00 PM	0	73.43	59.6	60		71.62	73.26	0	0	0	0	71.58
	11:12:00 PM	0	73.43		60		71.62	73.26	0	0	0	0	71.6
	11:06:00 PM	0	73.43	59.5	60			73.26	0	0	0	0	71.6
	11:00:00 PM	0	73.43	59.43	60	75.62	71.62	73.26	0	0	0	0	71.6
	10:54:00 PM	0		59.38	60	75.62	71.62	73.26	0	0	0	0	71.66
	10:48:00 PM	0	72.62	59.3	60	75.62	71.62	73.26	0	0	0	0	71.6
	10:42:00 PM	0	72.62	59.24	60	75.62	71.62	73.26	0	0	0	0	71.61
	10:36:00 PM	0		59.16	60	75.62	71.62	73.26	0	0	0	0	71.62
	10:30:00 PM	0		59.08	60		71.62	73.26	0	0	0	0	71.62
0/20/2020	10.30.00 F W	U	12.02	33.00	00	75.02	71.02	13.20	J	J	U	U	11.02

1017.2 Ross HP Trend Rm 108.xlsx | Page 29 of 74

8/28/2020	10:24:00 PM	0	72.62	59.02	60	75.62	71.62	73.26	0	0	0	0	71.66
8/28/2020	10:18:00 PM	0	72.62	58.97	60	75.62	71.62	73.09	0	0	0	0	71.62
8/28/2020	10:12:00 PM	0	72.62	58.93	60	75.62	71.62	72.23	0	0	0	0	71.63
8/28/2020	10:06:00 PM	0	72.62	58.88	60	75.62	71.62	72.23	0	0	0	0	71.65
8/28/2020	10:00:00 PM	0	72.62	58.83	60	75.62	71.62	72.23	0	0	0	0	71.6
8/28/2020	9:54:00 PM	0	72.62	58.73	60	75.62	71.62	72.23	0	0	0	0	71.57
8/28/2020	9:48:00 PM	0	72.62	58.63	60	75.62	71.62	72.23	0	0	0	0	71.58
8/28/2020	9:42:00 PM	0	72.62	58.55	60	75.62	71.62	72.23	0	0	0	0	71.58
8/28/2020	9:36:00 PM	0	72.62	58.47	60	75.62	71.62	72.23	0	0	0	0	71.56
8/28/2020	9:30:00 PM	0	72.62	58.45	60	75.62	71.62	72.23	0	0	0	0	71.53
8/28/2020	9:24:00 PM	0	72.62	58.42	60	75.62	71.62	72.23	0	0	0	0	71.53
8/28/2020	9:18:00 PM	0	72.62	58.4	60	75.62	71.62	72.23	0	0	0	0	71.5
8/28/2020	9:12:00 PM	0	72.62	58.34	60	75.62	71.62	72.23	0	0	0	0	71.46
8/28/2020	9:06:00 PM	0	72.62	58.29	60	75.62	71.62	72.23	0	0	0	0	71.41
8/28/2020	9:00:00 PM	0	72.62	58.29	60	75.62	71.62	72.23	0	0	0	0	71.44
8/28/2020	8:54:00 PM	0	72.62	58.27	60	75.62	71.62	71.88	0	0	0	0	71.41
8/28/2020	8:48:00 PM	0	72.62	58.25	60	75.62	71.62	71.18	0	0	0	0	71.43
8/28/2020	8:42:00 PM	0	72.62	58.21	60	75.62	71.62	71.18	0	0	0	0	71.4
8/28/2020	8:36:00 PM	0	72.62	58.26	60	75.62	71.62	71.18	0	0	0	0	71.39
8/28/2020	8:30:00 PM	0	72.62	58.29	60	75.62	71.62	71.18	0	0	0	0	71.39
8/28/2020	8:24:00 PM	0	72.62	58.27	60	75.62	71.62	71.18	0	0	0	0	71.41
8/28/2020	8:18:00 PM	0	72.62	58.26	60	75.62	71.62	70.12	0	0	0	0	71.39
8/28/2020	8:12:00 PM	0	72.62	58.25	60	75.62	71.62	70.12	0	0	0	0	71.41
8/28/2020	8:06:00 PM	0	72.62	58.25	60	75.62	71.62	69.94	0	0	0	0	71.47
8/28/2020	8:00:00 PM	0	71.78	58.23	60	75.62	71.62	69.05	0	0	0	0	71.55
8/28/2020	7:54:00 PM	0	71.62	58.21	60	75.62	71.62	69.05	0	0	0	0	71.75
8/28/2020	7:48:00 PM	0	71.62	58.26	60	75.62	71.62	68.19	0	0	0	0	71.99
8/28/2020	7:42:00 PM	0	71.62	58.3	60	75.62	71.62	68.02	0	0	0	0	72.42
8/28/2020	7:36:00 PM	0	71.62	58.4	60	75.62	71.62	67	0	0	0	0	73.26
8/28/2020	7:30:00 PM	0	71.62	58.48	60	75.62	71.62	66.82	0	0	0	0	74.67
8/28/2020	7:24:00 PM	0	71.62	58.64	60	75.62	71.62	65.94	0	0	0	0	77.28
8/28/2020	7:18:00 PM	0	71.62	58.73	60	75.62	71.62	64.71	0	0	0	0	82.39
8/28/2020	7:12:00 PM	0	71.62	58.27	60	75.62	71.62	63.36	0.17	0	0	0.17	92.91
8/28/2020	7:06:00 PM	0	71.62	60.38	60	75.62	71.62	63.36	1	0	0	0.33	94.67
8/28/2020	7:00:00 PM	0	71.62	60.87	60	75.62	71.62	62.85	1	0	0	0.5	93.32
8/28/2020	6:54:00 PM	0.67	71.62	60.36	60	75.62	71.62	62.85	1	0	0	0.5	92.08
8/28/2020	6:48:00 PM	1	71.62	60.73	60	75.62	71.62	63.87	1	0	0	0.5	93.32
8/28/2020	6:42:00 PM	1	71.62	60.87	60	75.62	71.62	63.87	1	0	0	0.33	93.37
8/28/2020	6:36:00 PM	1	71.62	60.38	60	75.62	71.62	63.87	1	0	0	0.33	94.04
8/28/2020	6:30:00 PM	1	71.62	60.45	60	75.62	71.62	63.87	1	0	0	0.5	94.72
8/28/2020	6:24:00 PM	1	71.62	59.95	60	75.62	71.62	63.87	1	0	0	0.33	95.09
8/28/2020	6:18:00 PM	1	71.62	60.41	60	75.62	71.62	64.21	1	0	0	0.5	95.81
8/28/2020	6:12:00 PM	1	71.62	60.26	60	75.62	71.62	63.87	1	0	0	0.5	94.62
8/28/2020	6:06:00 PM	1	71.62	60.64	60	75.62	71.62	64.37	1	0	0	0.5	94.85
8/28/2020	6:00:00 PM	1	71.62	60.79	60	75.62	71.62	64.37	1	0	0	0.67	93.5
8/28/2020	5:54:00 PM	1	71.62		60	75.62	71.62	63.87	1	0	0	0.33	93.61
8/28/2020	5:48:00 PM	1	71.62	60.35	60	75.62	71.62	65.58	1	0	0	0.5	92.48

1017.2 Ross HP Trend Rm 108.xlsx | Page 30 of 74

8/28/2020	5:42:00 PM	0.17	71.62	60.17	60	75.62	71.62	65.58	0.17	0	0	0	90.09
8/28/2020	5:36:00 PM	0	71.62	60.65	60	75.62	71.62	64.87	1	0	0	0.5	97.59
8/28/2020	5:30:00 PM	0	71.62	60.59	60	75.62	71.62	64.87	1	0	0	0.5	97.54
8/28/2020	5:24:00 PM	0.33	71.62	60.8	60	75.62	71.62	64.87	1	0	0	0.5	97.01
8/28/2020	5:18:00 PM	1	71.62	60.9	60	75.62	71.62	64.87	1	0	0	0.33	96.28
8/28/2020	5:12:00 PM	1	71.62	60.59	60	75.62	71.62	64.87	1	0	0	0.5	98.23
8/28/2020	5:06:00 PM	1	71.62	60.48	60	75.62	71.62	65.41	1	0	0	0.5	98.16
8/28/2020	5:00:00 PM	1	71.62	60.83	60	75.62	71.62	65.41	1	0	0	0.5	97.15
8/28/2020	4:54:00 PM	1	71.62	60.84	60	75.62	71.62	65.76	1	0	0	0.5	97.59
8/28/2020	4:48:00 PM	1	71.62	60.6	60	75.62	71.62	65.76	1	0	0	0.33	97.92
8/28/2020	4:42:00 PM	1	71.62	61.02	60	75.62	71.62	65.76	1	0	0	0.5	97.57
8/28/2020	4:36:00 PM	1	71.62	60.48	60	75.62	71.62	65.76	1	0	0	0.5	98.9
8/28/2020	4:30:00 PM	1	71.62	60.53	60	75.62	71.62	65.76	1	0	0	0.5	96.84
8/28/2020	4:24:00 PM	1	71.62	60.49	60	75.62	71.62	65.76	1	0	0	0.5	96.8
8/28/2020	4:18:00 PM	1	71.62	60.38	60	75.62	71.62	65.58	1	0	0	0.5	98.06
8/28/2020	4:12:00 PM	1	71.62	60.73	60	75.62	71.62	64.87	1	0	0	0.5	93.4
8/28/2020	4:06:00 PM	1	71.62	60.57	60	75.62	71.62	64.87	1	0	0	0.5	94.6
8/28/2020	4:00:00 PM	1	71.62	60.73	60	75.62	71.62	64.87	1	0	0	0.5	93.33
8/28/2020	3:54:00 PM	1	71.62	60.29	60	75.62	71.62	64.87	1	0	0	0.33	95.03
8/28/2020	3:48:00 PM	1	71.62	60.54	60	75.62	71.62	64.87	1	0	0	0.5	95.78
8/28/2020	3:42:00 PM	1	71.62	60.49	60	75.62	71.62	64.87	1	0	0	0.5	95.54
8/28/2020	3:36:00 PM	1	71.62	60.6	60	75.62	71.62	64.87	1	0	0	0.5	95.69
8/28/2020	3:30:00 PM	1	71.62	60.49	60	75.62	71.62	64.71	1	0	0	0.33	95.99
8/28/2020	3:24:00 PM	1	71.62	60.53	60	75.62	71.62	64.87	1	0	0	0.33	93.52
8/28/2020	3:18:00 PM	1	71.62	60.67	60	75.62	71.62	64.87	1	0	0	0.5	93.74
8/28/2020	3:12:00 PM	1	71.62	60.73	60	75.62	71.62	64.87	1	0	0	0.5	93.13
8/28/2020	3:06:00 PM	1	71.62	60.69	60	75.62	71.62	65.93	1	0	0	0.5	92.8
8/28/2020	3:00:00 PM	1	71.62	65.57	60	75.62	71.62	69.62	1	0.33	0	0.83	92.98
8/28/2020	2:54:00 PM	1	71.62	61.2	60	75.62	71.62	67.42	1	0.17	0	0.67	96.78
8/28/2020	2:48:00 PM	1	71.62	63.28	60	75.62	71.62	67.63	1	0.5	0	0.67	90.84
8/28/2020	2:42:00 PM	1	71.62	64.84	60	75.62	71.62	69.26	1	0.17	0	1	93.5
8/28/2020	2:36:00 PM	1	71.62	61.19	60	75.62	71.62	66.61	1	0.33	0	0.5	95.2
8/28/2020	2:30:00 PM	1	71.62	64.22	60	75.62	71.62	67.7	1	0.5	0	0.5	89.74
8/28/2020	2:24:00 PM	1	71.62	63.99	60	75.62	71.62	68.69	1	0	0	1	95.74
8/28/2020	2:18:00 PM	1	71.62	60.96	60	75.62	71.62	66.75	1	0.5	0	0.5	92.51
8/28/2020	2:12:00 PM	1	71.62	65.25	60	75.62	71.62	68.55	1	0.5	0	0.67	89.85
8/28/2020	2:06:00 PM	1	71.62	61.14	60	75.62	71.62	67.52	1	0	0	0.83	95.92
8/28/2020	2:00:00 PM	1		63.81	60		71.62	67.03	1	0.5	0	0.5	91.59
8/28/2020	1:54:00 PM	1	71.62		60	75.62	71.62	68.67	1	0.17	0	1	92.57
8/28/2020	1:48:00 PM	1		62.94	60		71.62	64.75	1	1	0	0	85.28
8/28/2020	1:42:00 PM	1		64.56	60		71.62	67.36	1	0.6	0	0.6	87.47
8/28/2020	1:36:00 PM	1	72.17		60	75.62	71.62	67.95	1	0	0	0.83	91.36
8/28/2020	1:30:00 PM	1	72.17		60		71.62	65.4	1	0.5	0	0.5	90.76
8/28/2020	1:24:00 PM	1	72.17	65.04	60		71.62	67.75	1	0.33	0	0.83	88.27
8/28/2020	1:18:00 PM	1	72.17		60		71.62	66.18	1	0.17	0	0.67	93.04
8/28/2020	1:12:00 PM	1	72.17		60		71.62	66.15	1	0.5	0	0.5	88.89
8/28/2020	1:06:00 PM	1	72.17	64.86	60	75.62	71.62	67.78	1	0.33	0	0.83	88.49

1017.2 Ross HP Trend Rm 108.xlsx | Page 31 of 74

8/28/2020	1:00:00 PM	1	72.17	61.57	60	75.62	71.62	66.12	1	0.17	0	0.67	92.97
8/28/2020	12:54:00 PM	1	72.17	63.02	60	75.62	71.62	66.82	1	0.5	0	0.5	87.84
8/28/2020	12:48:00 PM	1	72.17	64.66	60	75.62	71.62	67.5	1	0.33	0	0.83	89.67
8/28/2020	12:42:00 PM	1	72.17	61.1	60	75.62	71.62	66.08	1	0.17	0	0.67	93.58
8/28/2020	12:36:00 PM	1	72.17	63.02	60	75.62	71.62	66.95	1	0.5	0	0.33	87.97
8/28/2020	12:30:00 PM	1	72.17	64.48	60	75.62	71.62	68.09	1	0.17	0	1	88.43
8/28/2020	12:24:00 PM	1	72.17	60.42	60	75.62	71.62	65.76	1	0.33	0	0.5	89.84
	12:18:00 PM	1	71.21	67.32	60	75.62	71.62	75.68	1	0.5	0.33	0.83	88.3
	12:12:00 PM	1	71.21	60.78	60	75.62	71.62	65.21	1	0.17	0	0.5	92.11
	12:06:00 PM	1	71.21	63.86	60	75.62	71.62	66.71	1	0.5	0	0.5	88.33
	12:00:00 PM	1	71.21	64.56	60	75.62	71.62	67.76	1	0.17	0	1	89.41
	11:54:00 AM	1	71.21	60.34	60	75.62	71.62	64.99	1	0.33	0	0.5	91.49
	11:48:00 AM	1	71.21	65.11	60	75.62	71.62	67.47	1	0.5	0	0.67	87.62
	11:42:00 AM	1	71.21	62.59	60	75.62	71.62	66.65	1	0.5	0	0.83	91.99
	11:36:00 AM	1	71.21	61.8	60	75.62	71.62	66.02	1	0.5	0	0.5	87.74
		0.5	71.21	67.41		75.62	71.62	73.34	1	0.33	0.17	1	87.05
	11:30:00 AM			61.01	60				- 7	0.5			89.6
	11:24:00 AM	0	71.21		60	75.62	71.62	64.96	1		0.33	0.33	
	11:18:00 AM	0.17	71.21	65.24	60	75.62	71.62	66.72	1	0.5	0	0.67	88.72
	11:12:00 AM	1	71.21	62.96	60	75.62	71.62	66.15	1	0	0	0.83	91.86
	11:06:00 AM	1	71.21	62.22	60	75.62	71.62	65.8	1	0.67	0	0.33	89.07
	11:00:00 AM	1	71.21	65.93	60	75.62	71.62	67.89	1	0.33	0	1	87.42
	10:54:00 AM	1	71.21	60.69	60	75.62	71.62	65.38	1	0.33	0	0.5	91.28
	10:48:00 AM	1	71.21	68.17	60	75.62	71.62	72.79	1	0.5	0.17	0.83	85.79
	10:42:00 AM	1	71.21	60.59	60	75.62	71.62	64.71	1	0.17	0	0.67	91.65
	10:36:00 AM	1	71.21	64.7	60	75.62	71.62	66.86	1	0.5	0	0.5	87.83
	10:30:00 AM	1	71.21	63.03	60	75.62	71.62	65.73	1	0	0	1	92.68
	10:24:00 AM	1	71.21	62.01	60	75.62	71.62	66.17	1	0.67	0	0.33	88.62
8/28/2020	10:18:00 AM	1	71.21	67.34	60	75.62	71.62	72.15	1	0.17	0	1	90.65
8/28/2020	10:12:00 AM	1	71.21	62.11	60	75.62	71.62	65.69	1	0.5	0.33	0.5	90.92
8/28/2020	10:06:00 AM	1	71.21	65.86	60	75.62	71.62	66.98	1	0.33	0	0.83	88.44
8/28/2020	10:00:00 AM	1	71.21	60.6	60	75.62	71.62	65.15	1	0.17	0	0.67	93.65
8/28/2020	9:54:00 AM	1	71.21	68.51	60	75.62	71.62	71.78	1	0.5	0.33	0.83	86.9
8/28/2020	9:48:00 AM	1	71.21	61.02	60	75.62	71.62	64.65	1	0.17	0	0.67	92.71
8/28/2020	9:42:00 AM	1	71.21	65.06	60	75.62	71.62	66.8	1	0.5	0	0.5	89.68
8/28/2020	9:36:00 AM	1	71.21	63.1	60	75.62	71.62	65.42	1	0	0	0.83	92.9
8/28/2020	9:30:00 AM	1	71.21	61.82	60	75.62	71.62	65.1	1	0.5	0	0.5	92.22
8/28/2020	9:24:00 AM	1	71.21	65.64	60	75.62	71.62	66.69	1	0.33	0	0.83	88.55
8/28/2020	9:18:00 AM	1	71.21	60.89	60	75.62	71.62	64.29	1	0.17	0	0.67	93.31
8/28/2020	9:12:00 AM	1	71.21	64.68	60	75.62	71.62	65.77	1	0.5	0	0.5	89.14
8/28/2020	9:06:00 AM	1	71.21	63.95	60	75.62	71.62	65.85	1	0	0	1	91.04
8/28/2020	9:00:00 AM	1	71.21	61.67	60	75.62	71.62	64.98	1	0.5	0	0.5	92.11
8/28/2020	8:54:00 AM	1	71.21		60		71.62	66.54	1	0.33	0	0.83	88.68
8/28/2020	8:48:00 AM	1		60.76	60	75.62	71.62	64.3	1	0.17	0	0.67	95.96
8/28/2020	8:42:00 AM	1		64.22	60	75.62	71.62	65.92	1	0.5	0	0.5	92.54
8/28/2020	8:36:00 AM	1		64.25	60	75.62		65.5	1	0	0	1	92.45
8/28/2020	8:30:00 AM	1		61.38	60	75.62		64.84	1	0.5	0	0.33	92.27
8/28/2020	8:24:00 AM	1		65.82	60		71.62	66.79	1	0.33	0	0.83	86.25

1017.2 Ross HP Trend Rm 108.xlsx | Page 32 of 74

8/28/2020	8:18:00 AM	1	71.21	60.32	60	75.62	71.62	61.38	1	0.17	0	0.5	90.64
8/28/2020	8:12:00 AM	1	71.21	60.49	60	75.62	71.62	61.38	1	0	0	0.5	91.44
8/28/2020	8:06:00 AM	1	71.21	60.36	60	75.62	71.62	62.42	1	0	0	0.5	90.58
8/28/2020	8:00:00 AM	1	71.21	60.4	60	75.62	71.62	62.42	1	0	0	0.5	90.44
8/28/2020	7:54:00 AM	1	71.21	60.46	60	75.62	71.62	62.42	1	0	0	0.33	88.52
8/28/2020	7:48:00 AM	0.17	71.21	64.36	60	75.62	71.62	65.56	0.83	0	0	0.83	87.72
8/28/2020	7:42:00 AM	0	71.21	60.76	60	75.62	71.62	62.61	1	0.5	0	0.5	85.85
8/28/2020	7:36:00 AM	0	71.21	60.4	60	75.62	71.62	61.38	1	0	0	0.5	88.96
8/28/2020	7:30:00 AM	0.83	71.21	60.39	60	75.62	71.62	61.38	1	0	0	0.5	89.49
8/28/2020	7:24:00 AM	1	71.21	60.25	60	75.62	71.62	62.07	1	0	0	0.33	85.69
8/28/2020	7:18:00 AM	1	71.21	60.11	60	75.62	71.62	62.42	1	0	0	0.33	87.44
8/28/2020	7:12:00 AM	1	71.21	59.96	60	75.62	71.62	62.42	1	0	0	0.33	89.36
8/28/2020	7:06:00 AM	1	71.72	60.53	60	75.62	71.62	62.42	1	0	0	0.5	89.46
8/28/2020	7:00:00 AM	1	72.22	59.87	60	75.62	71.62	62.42	1	0	0	0.33	88.44
8/28/2020	6:54:00 AM	1	72.22	60.03	60	75.62	71.62	62.42	1	0	0	0.33	87.56
8/28/2020	6:48:00 AM	1	72.22	60.01	60	75.62	71.62	62.42	1	0	0	0.33	88.95
8/28/2020	6:42:00 AM	1	72.22	60.46	60	75.62	71.62	62.76	1	0	0	0.5	87.09
8/28/2020	6:36:00 AM	1	73.25	60.4	60	75.62	71.62	63.45	1	0	0	0.5	82.17
8/28/2020	6:30:00 AM	1	73.25	60.26	60	75.62	71.62	65.4	1	0	0	0.33	79.1
8/28/2020	6:24:00 AM	0.33	73.25	61.02	60	75.62	71.62	72.55	0.17	0	0	0	69.28
8/28/2020	6:18:00 AM	0	73.25	61.02	60	75.62	71.62	72.9	0	0	0	0	69.33
8/28/2020	6:12:00 AM	0	73.25	61.02	60	75.62	71.62	72.9	0	0	0	0	69.29
8/28/2020	6:06:00 AM	0	73.25	61.02	60	75.62	71.62	72.9	0	0	0	0	69.3
8/28/2020	6:00:00 AM	0	73.25	61.02	60	75.62	71.62	72.9	0	0	0	0	69.29
8/28/2020	5:54:00 AM	0	73.25	61.02	60	75.62	71.62	72.9	0	0	0	0	69.33
8/28/2020	5:48:00 AM	0	73.25	61.02	60	75.62	71.62	72.9	0	0	0	0	69.32
8/28/2020	5:42:00 AM	0	73.25	61.02	60	75.62	71.62	72.9	0	0	0	0	69.33
8/28/2020	5:36:00 AM	0	73.25	61.02	60	75.62	71.62	72.9	0	0	0	0	69.4
8/28/2020	5:30:00 AM	0	73.25	61.02	60	75.62	71.62	72.9	0	0	0	0	69.43
8/28/2020	5:24:00 AM	0	73.25	61.02	60	75.62	71.62	72.9	0	0	0	0	69.47
8/28/2020	5:18:00 AM	0	73.25	61.02	60	75.62	71.62	72.9	0	0	0	0	69.45
8/28/2020	5:12:00 AM	0	73.25	61.02	60	75.62	71.62	72.9	0	0	0	0	69.45
8/28/2020	5:06:00 AM	0	73.25	61.02	60	75.62	71.62	72.9	0	0	0	0	69.48
8/28/2020	5:00:00 AM	0	73.25	61.02	60	75.62	71.62	72.9	0	0	0	0	69.52
8/28/2020	4:54:00 AM	0	73.25	61.02	60	75.62	71.62	72.9	0	0	0	0	69.56
8/28/2020	4:48:00 AM	0	73.25	61.02	60	75.62	71.62	72.9	0	0	0	0	69.58
8/28/2020	4:42:00 AM	0	73.25	61.02	60	75.62	71.62	72.9	0	0	0	0	69.57
8/28/2020	4:36:00 AM	0	73.25	61.02	60	75.62	71.62	72.9	0	0	0	0	69.57
8/28/2020	4:30:00 AM	0	73.25	61.02	60	75.62	71.62	72.9	0	0	0	0	69.57
8/28/2020	4:24:00 AM	0	73.25		60	75.62	71.62	72.9	0	0	0	0	69.56
8/28/2020	4:18:00 AM	0	73.25	61.02	60	75.62	71.62	72.9	0	0	0	0	69.62
8/28/2020	4:12:00 AM	0	73.25	61.02	60	75.62	71.62	72.9	0	0	0	0	69.66
8/28/2020	4:06:00 AM	0	73.25		60	75.62	71.62	72.9	0	0	0	0	69.66
8/28/2020	4:00:00 AM	0	73.25		60	75.62	71.62	72.9	0	0	0	0	69.69
8/28/2020	3:54:00 AM	0	73.25		60	75.62	71.62	72.9	0	0	0	0	69.77
8/28/2020	3:48:00 AM	0		61.02	60		71.62	72.9	0	0	0	0	69.76
8/28/2020	3:42:00 AM	0	73.25		60	75.62		72.9	0	0	0	0	69.78
		1000	438111 FEE		0000		195.76.37(15)			- 00	177	630	and the second

1017.2 Ross HP Trend Rm 108.xlsx | Page 33 of 74

8/28/2020	3:36:00 AM	0	73.25	61.02	60	75.62	71.62	72.9	0	0	0	0	69.81
8/28/2020	3:30:00 AM	0	73.25	61.02	60	75.62	71.62	72.9	0	0	0	0	69.79
8/28/2020	3:24:00 AM	0	73.25	61.02	60	75.62	71.62	72.9	0	0	0	0	69.77
8/28/2020	3:18:00 AM	0	73.25	61.02	60	75.62	71.62	72.9	0	0	0	0	69.78
8/28/2020	3:12:00 AM	0	73.3	60.92	60	75.62	71.62	72.6	0	0	0	0	69.81
8/28/2020	3:06:00 AM	0	73.3	60.92	60	75.62	71.62	72.6	0	0	0	0	69.77
8/28/2020	3:00:00 AM	0	73.3	60.92	60	75.62	71.62	72.6	0	0	0	0	69.82
8/28/2020	2:54:00 AM	0	73.3	60.92	60	75.62	71.62	72.6	0	0	0	0	69.82
8/28/2020	2:48:00 AM	0	73.3	60.92	60	75.62	71.62	72.6	0	0	0	0	69.88
8/28/2020	2:42:00 AM	0	73.3	60.92	60	75.62	71.62	72.6	0	0	0	0	69.91
8/28/2020	2:36:00 AM	0	73.3	60.92	60	75.62	71.62	72.6	0	0	0	0	69.96
8/28/2020	2:30:00 AM	0	73.3	60.92	60	75.62	71.62	72.6	0	0	0	0	69.96
8/28/2020	2:24:00 AM	0	73.3	60.92	60	75.62	71.62	72.6	0	0	0	0	70
8/28/2020	2:18:00 AM	0	73.3	60.92	60	75.62	71.62	72.6	0	0	0	0	70
8/28/2020	2:12:00 AM	0	73.3	60.92	60	75.62	71.62	72.6	0	0	0	0	70.03
8/28/2020	2:06:00 AM	0	73.3	60.92	60	75.62	71.62	72.6	0	0	0	0	70.05
8/28/2020	2:00:00 AM	0	73.3	60.92	60	75.62	71.62	72.6	0	0	0	0	70.03
8/28/2020	1:54:00 AM	0	73.3	60.92	60	75.62	71.62	72.6	0	0	0	0	70.01
8/28/2020	1:48:00 AM	0	73.3	60.92	60	75.62	71.62	72.6	0	0	0	0	70.04
8/28/2020			73.3	60.92		75.62	71.62	72.6	0	0	0	0	70.03
	1:42:00 AM	0			60		71.62	72.6		0	-		70.07
8/28/2020	1:36:00 AM 1:30:00 AM	0	73.3	60.92 60.92	60	75.62 75.62	71.62		0	0	0	0	
8/28/2020 8/28/2020		0	73.3	60.92	60		71.62	72.6		_	7	0	70.09
	1:24:00 AM	0	73.3		60	75.62		72.6	0	0	0	0	70.09
8/28/2020	1:18:00 AM	0	73.3	60.92	60	75.62	71.62	72.6	0	0	0	0	70.12
8/28/2020	1:12:00 AM	0	73.3	60.92	60	75.62	71.62	72.6	0	0	0	0	70.14
8/28/2020	1:06:00 AM	0	73.3	60.92	60	75.62	71.62	72.6	0	0	0	0	70.16
8/28/2020	1:00:00 AM	0	73.3	60.92	60	75.62	71.62	72.6	0	0	0	0	70.21
	12:54:00 AM	0	73.3	60.92	60	75.62	71.62	72.6	0	0	0	0	70.26
	12:48:00 AM	0	73.3	60.92	60	75.62	71.62	72.6	0	0	0	0	70.23
	12:42:00 AM	0	73.3	60.75	60	75.62	71.62	72.6	0	0	0	0	70.29
	12:36:00 AM	0	73.3	59.89	60	75.62	71.62	72.6	0	0	0	0	70.29
	12:30:00 AM	0	73.3	59.89	60	75.62	71.62	72.6	0	0	0	0	70.3
	12:24:00 AM	0	73.3	59.89	60	75.62	71.62	72.6	0	0	0	0	70.34
	12:18:00 AM	0	73.3	59.89	60	75.62	71.62	72.6	0	0	0	0	70.35
	12:12:00 AM	0	73.3	59.89	60	75.62	71.62	72.6	0	0	0	0	70.39
	12:06:00 AM	0	73.3	59.89	60	75.62	71.62	72.6	0	0	0	0	70.38
	12:00:00 AM	0	73.3	59.89	60	75.62	71.62	72.6	0	0	0	0	70.44
	11:54:00 PM	0		59.89	60		71.62	72.6	0	0	0	0	70.47
	11:48:00 PM	0	73.3		60		71.62	72.6	0	0	0	0	70.48
	11:42:00 PM	0		59.89	60		71.62	72.6	0	0	0	0	70.52
	11:36:00 PM	0	73.3		60		71.62	72.6	0	0	0	0	70.58
	11:30:00 PM	0	73.3	59.89	60		71.62	72.6	0	0	0	0	70.58
	11:24:00 PM	0		59.89	60		71.62	72.6	0	0	0	0	70.57
	11:18:00 PM	0		59.89	60		71.62	72.6	0	0	0	0	70.62
	11:12:00 PM	0		59.89	60		71.62	72.6	0	0	0	0	70.6
	11:06:00 PM	0	73.3	59.89	60	75.62		72.6	0	0	0	0	70.62
8/27/2020	11:00:00 PM	0	73.3	59.89	60	75.62	71.62	72.6	0	0	0	0	70.62

1017.2 Ross HP Trend Rm 108.xlsx | Page 34 of 74

8/27/2020	10:54:00 PM	0	73.3	59.89	60	75.62	71.62	72.6	0	0	0	0	70.64
8/27/2020	10:48:00 PM	0	73.3	59.89	60	75.62	71.62	72.6	0	0	0	0	70.64
8/27/2020	10:42:00 PM	0	73.3	59.89	60	75.62	71.62	72.6	0	0	0	0	70.62
8/27/2020	10:36:00 PM	0	73.3	59.89	60	75.62	71.62	72.6	0	0	0	0	70.64
8/27/2020	10:30:00 PM	0	73.3	59.89	60	75.62	71.62	72.6	0	0	0	0	70.63
8/27/2020	10:24:00 PM	0	73.3	59.89	60	75.62	71.62	72.6	0	0	0	0	70.63
8/27/2020	10:18:00 PM	0	73.3	59.89	60	75.62	71.62	72.6	0	0	0	0	70.63
8/27/2020	10:12:00 PM	0	72.43	59.89	60	75.62	71.62	72.6	0	0	0	0	70.6
8/27/2020	10:06:00 PM	0	72.26	59.89	60	75.62	71.62	72.6	0	0	0	0	70.64
8/27/2020	10:00:00 PM	0	72.26	59.89	60	75.62	71.62	72.6	0	0	0	0	70.64
8/27/2020	9:54:00 PM	0	72.26	59.89	60	75.62	71.62	72.6	0	0	0	0	70.6
8/27/2020	9:48:00 PM	0	72.26	59.89	60	75.62	71.62	72.6	0	0	0	0	70.59
8/27/2020	9:42:00 PM	0	72.26	59.89	60	75.62	71.62	72.6	0	0	0	0	70.6
8/27/2020	9:36:00 PM	0	72.26	59.89	60	75.62	71.62	72.08	0	0	0	0	70.58
8/27/2020	9:30:00 PM	0	72.26	59.89	60	75.62	71.62	71.55	0	0	0	0	70.57
8/27/2020	9:24:00 PM	0	72.26	59.89	60	75.62	71.62	71.55	0	0	0	0	70.54
8/27/2020	9:18:00 PM	0	72.26	59.89	60	75.62	71.62	71.55	0	0	0	0	70.53
8/27/2020	9:12:00 PM	0	72.26	59.89	60	75.62	71.62	71.55	0	0	0	0	70.53
8/27/2020	9:06:00 PM	0	72.26	59.89	60	75.62	71.62	71.55	0	0	0	0	70.5
8/27/2020	9:00:00 PM	0	72.26	59.89	60	75.62	71.62	71.55	0	0	0	0	70.48
8/27/2020	8:54:00 PM	0	72.26	59.89	60	75.62	71.62	71.55	0	0	0	0	70.45
8/27/2020	8:48:00 PM	0	72.26	59.89	60	75.62	71.62	70.86	0	0	0	0	70.43
8/27/2020	8:42:00 PM	0	72.26	59.89	60	75.62	71.62	70.51	0	0	0	0	70.47
8/27/2020	8:36:00 PM	0	72.26	59.89	60	75.62	71.62	70.51	0	0	0	0	70.44
8/27/2020	8:30:00 PM	0	72.26	59.89	60	75.62	71.62	70.51	0	0	0	0	70.43
8/27/2020	8:24:00 PM	0	72.26	59.89	60	75.62	71.62	70.51	0	0	0	0	70.44
8/27/2020	8:18:00 PM	0	72.26	59.89	60	75.62	71.62	69.61	0	0	0	0	70.54
8/27/2020	8:12:00 PM	0	72.26	59.89	60	75.62	71.62	69.43	0	0	0	0	70.6
8/27/2020	8:06:00 PM	0	72.26	59.89	60	75.62	71.62	69.43	0	0	0	0	70.72
8/27/2020	8:00:00 PM	0	72.26	59.89	60	75.62	71.62	68.92	0	0	0	0	70.83
8/27/2020	7:54:00 PM	0	72.26	59.89	60	75.62	71.62	68.42	0	0	0	0	71.08
8/27/2020	7:48:00 PM	0	71.59	59.89	60	75.62	71.62	68.08	0	0	0	0	71.49
8/27/2020	7:42:00 PM	0	71.26	59.89	60	75.62	71.62	67.39	0	0	0	0	72.15
8/27/2020	7:36:00 PM	0	71.26	59.89	60	75.62	71.62	66.52	0	0	0	0	73.21
8/27/2020	7:30:00 PM	0	71.26	59.89	60	75.62	71.62	65.82	0	0	0	0	75.18
8/27/2020	7:24:00 PM	0	71.26	59.89	60	75.62	71.62	64.95	0	0	0	0	78.86
8/27/2020	7:18:00 PM	0	71.26	59.55	60	75.62	71.62	63.62	0	0	0	0	86.68
8/27/2020	7:12:00 PM	0	71.26	61.64	60	77.19	71.02	63.28	1	0	0	0.33	87.7
8/27/2020	7:06:00 PM	0	71.26	61.67	60	75.62	71.62	65.73	1	0	0	0.83	94.2
8/27/2020	7:00:00 PM	0		63.73	60	75.62	71.62	66.07	1	0.5	0	0.33	90.13
8/27/2020	6:54:00 PM	0.5	71.26		60	75.62	71.62	63.7	1	0	0	0.5	93.4
8/27/2020	6:48:00 PM	1		65.52	60	75.62	71.62	68.01	1	0.33	0	0.83	88.33
8/27/2020	6:42:00 PM	1		60.16	60		71.62	62.59	1	0.17	0	0.33	92.06
8/27/2020	6:36:00 PM	1		60.04	60	75.62	71.62	62.76	1	0	0	0.5	92.46
8/27/2020	6:30:00 PM	1		60.23	60	75.62	71.62	63.28	1	0	0	0.33	93.51
8/27/2020	6:24:00 PM	1	71.26	60.16	60	75.62	71.62	63.45	1	0	0	0.33	92.14
8/27/2020	6:18:00 PM	1	71.26		60		71.62	63.62	1	0	0	0.5	92.13

1017.2 Ross HP Trend Rm 108.xlsx | Page 35 of 74

8/27/2020	6:12:00 PM	1	71.26	60.22	60	75.62	71.62	63.62	1	0	0	0.5	93.25
8/27/2020	6:06:00 PM	1	72.08	60.3	60	75.62	71.62	63.37	1	0	0	0.5	91.85
8/27/2020	6:00:00 PM	1	72.08	60.28	60	75.62	71.62	63.37	1	0	0	0.5	93.11
8/27/2020	5:54:00 PM	1	72.08	60.66	60	75.62	71.62	63.37	1	0	0	0.5	91.24
8/27/2020	5:48:00 PM	1	72.08	60.9	60	75.62	71.62	63.37	1	0	0	0.33	92.37
8/27/2020	5:42:00 PM	1	72.08	60.66	60	75.62	71.62	63.37	1	0	0	0.5	92.25
8/27/2020	5:36:00 PM	1	72.08	60.35	60	75.62	71.62	63.37	1	0	0	0.33	92.23
8/27/2020	5:30:00 PM	1	72.08	60.37	60	75.62	71.62	63.37	1	0	0	0.5	93.74
8/27/2020	5:24:00 PM	1	72.08	60.05	60	75.62	71.62	63.37	1	0	0	0.33	93.6
8/27/2020	5:18:00 PM	1	72.08	60.04	60	75.62	71.62	63.37	1	0	0	0.5	91.97
8/27/2020	5:12:00 PM	1	72.08	60.22	60	75.62	71.62	63.37	1	0	0	0.5	92.11
8/27/2020	5:06:00 PM	1	72.08	60.67	60	75.62	71.62	64.27	1	0	0	0.5	92.13
8/27/2020	5:00:00 PM	1	72.08	60.13	60	75.62	71.62	64.45	1	0	0	0.33	91.66
8/27/2020	4:54:00 PM	1	72.08	60	60	75.62	71.62	64.45	1	0	0	0.33	92.52
8/27/2020	4:48:00 PM	1	72.08	60.49	60	75.62	71.62	64.45	1	0	0	0.33	92.97
8/27/2020	4:42:00 PM	1	72.08	60.17	60	75.62	71.62	64.45	1	0	0	0.5	94
8/27/2020	4:36:00 PM	1	72.08	60.09	60	75.62	71.62	64.45	1	0	0	0.33	93.24
8/27/2020	4:30:00 PM	1	72.08	60.34	60	75.62	71.62	64.45	1	0	0	0.5	91.77
8/27/2020	4:24:00 PM	1	72.08	60.39	60	75.62	71.62	64.45	1	0	0	0.5	92.25
8/27/2020	4:18:00 PM	1	72.08	60.28	60	75.62	71.62	64.45	1	0	0	0.5	91.27
8/27/2020	4:12:00 PM	1	72.08	60.12	60	75.62	71.62	64.45	1	0	0	0.5	93.19
8/27/2020	4:06:00 PM	1	72.08	60.44	60	75.62	71.62	64.45	1	0	0	0.5	91.35
8/27/2020	4:00:00 PM	1	72.08	60.78	60	75.62	71.62	64.45	1	0	0	0.5	91.57
8/27/2020	3:54:00 PM	1	72.08	60.56	60	75.62	71.62	64.45	1	0	0	0.5	89.51
8/27/2020	3:48:00 PM	1	72.08	60.58	60	75.62	71.62	64.45	1	0	0	0.33	90.02
8/27/2020	3:42:00 PM	1	72.08	60.77	60	75.62	71.62	66.5	1	0	0	0.67	93.52
8/27/2020	3:36:00 PM	1	72.08	63.28	60	75.62	71.62	67.71	1	0.67	0	0.5	89.43
8/27/2020	3:30:00 PM	1	72.08	64.47	60	75.62	71.62	68.69	1	0.17	0	1	89.95
8/27/2020	3:24:00 PM	1	72.08	60.48	60	75.62	71.62	65.84	1	0.33	0	0.5	92.89
8/27/2020	3:18:00 PM	1	72.08	63.58	60	75.62	71.62	67.64	1	0.5	0	0.5	89.4
8/27/2020	3:12:00 PM	1	72.08	64.44	60	75.62	71.62	68.73	1	0.17	0	1	91.3
8/27/2020	3:06:00 PM	1	72.08	60.84	60	75.62	71.62	65.83	1	0.33	0	0.33	93.04
8/27/2020	3:00:00 PM	1	72.08	64.67	60	75.62	71.62	68.01	1	0.5	0	0.67	89.71
8/27/2020	2:54:00 PM	1	72.08	63.01	60	75.62	71.62	67.79	1	0	0	0.83	91.64
8/27/2020	2:48:00 PM	1	72.08	61.26	60	75.62	71.62	65.97	1	0.5	0	0.5	91.6
8/27/2020	2:42:00 PM	1	72.08	65.15	60	75.62	71.62	68.24	1	0.5	0	0.67	87.87
8/27/2020	2:36:00 PM	1	72.08	62.31	60	75.62	71.62	67.09	1	0	0	0.83	93.36
8/27/2020	2:30:00 PM	1	72.08	62.11	60	75.62	71.62	66.42	1	0.5	0	0.5	91.14
8/27/2020	2:24:00 PM	1	72.08	65.32	60	75.62	71.62	68.53	1	0.33	0	0.83	88.82
8/27/2020	2:18:00 PM	1	72.08	61.21	60	75.62	71.62	66.08	1	0.17	0	0.67	93.43
8/27/2020	2:12:00 PM	1	72.08	63.44	60	75.62	71.62	67.37	1	0.67	0	0.5	89.89
8/27/2020	2:06:00 PM	1	72.08	64.48	60	75.62	71.62	67.93	1	0.17	0	1	90.1
8/27/2020	2:00:00 PM	1	72.08	60.35	60	75.62	71.62	65.24	1	0.33	0	0.5	91.56
8/27/2020	1:54:00 PM	1		65.08	60	75.62	71.62	67.72	1	0.5	0	0.67	88.77
8/27/2020	1:48:00 PM	1	72.08	62.59	60	75.62	71.62	66.58	1	0	0	0.83	92.97
8/27/2020	1:42:00 PM	1		61.83	60	75.62	71.62	66.22	1	0.5	0	0.5	89.8
8/27/2020	1:36:00 PM	1	72.08		60	75.62	71.62	67.81	1	0.33	0	0.83	88.88

1017.2 Ross HP Trend Rm 108.xlsx | Page 36 of 74

8/27/2020	1:30:00 PM	1	72.08	61.34	60	75.62	71.62	65.94	1	0.17	0	0.67	93.02
8/27/2020	1:24:00 PM	1	72.08	63.32	60	75.62	71.62	67.37	1	0.5	0	0.5	87.24
8/27/2020	1:18:00 PM	1	72.08	65.54	60	75.62	71.62	73.09	1	0	0	1	90.69
8/27/2020	1:12:00 PM	1	72.08	63.06	60	75.62	71.62	66.9	1	0.67	0.33	0.5	89.27
8/27/2020	1:06:00 PM	1	72.08	64.69	60	75.62	71.62	67.04	1	0.5	0	0.83	88.85
8/27/2020	1:00:00 PM	1	72.08	61.87	60	75.62	71.62	66.33	1	0	0	0.83	93.23
8/27/2020	12:54:00 PM	1	72.08	63.03	60	75.62	71.62	66.38	1	0.5	0	0.5	89.27
8/27/2020	12:48:00 PM	1	72.08	65.21	60	75.62	71.62	68.07	1	0.33	0	1	88.63
8/27/2020	12:42:00 PM	1	72.08	60.56	60	75.62	71.62	65.5	1	0.33	0	0.5	92.54
	12:36:00 PM		72.08	64.92	60	75.62	71.62	67.74	1	0.5	0	0.5	87.48
	12:30:00 PM		72.08	63.46	60	75.62	71.62	66.97	1	0	0	0.83	90.82
	12:24:00 PM		72.08	61.7	60	75.62	71.62	65.83	1	0.5	0	0.5	93.19
	12:18:00 PM		72.08	65.34	60	75.62	71.62	67.93	1	0.33	0	0.83	88.65
	12:12:00 PM		72.08	61.31	60	75.62	71.62	65.74	1	0.17	0	0.67	92.09
	12:06:00 PM		72.08	64.66	60	75.62	71.62	67.24	1	0.5	0	0.5	87.14
	12:00:00 PM		72.08	63.56	60	75.62	71.62	66.61	1	0.5	0	1	93.83
	11:54:00 AM		72.08	62.63	60	75.62	71.62	66.3	1	0.67	0	0.5	87.57
			72.08	65.1			71.62		1	0.07	0	0.5	92.9
	11:48:00 AM		72.08	63.29	60	75.62 75.62	71.62	72.04	1.7		0.33	0.5	87.39
	11:42:00 AM				60			67.7	1	0.67		7	
	11:36:00 AM		72.08	65.87	60	75.62	71.62	67.23	1	0.17	0	1	89.36
	11:30:00 AM		72.08	60.34	60	75.62	71.62	64.79	1	0.33	0	0.5	91.28
	11:24:00 AM		72.08	68.69	60	75.62	71.62	72.98	1	0.33	0.17	1	88.41
	11:18:00 AM		72.08	60.7	60	75.62	71.62	64.27	1	0.33	0.17	0.5	91.14
	11:12:00 AM		72.08	65.79	60	75.62	71.62	67.37	1	0.33	0	0.83	86.5
	11:06:00 AM		72.08	61.7	60	75.62	71.62	65.85	1	0.17	0	0.67	91.83
	11:00:00 AM		72.08	67.75	60	75.62	71.62	71.79	1	0.67	0.33	0.67	85.54
	10:54:00 AM		72.08	61.33	60	75.62	71.62	65.08	1	0	0	0.83	94.48
	10:48:00 AM		72.08	63.67	60	75.62	71.62	66.2	1	0.5	0	0.5	88.07
	10:42:00 AM		72.08	64.41	60	75.62	71.62	69.47	1	0	0	1	88.6
	10:36:00 AM		72.08	64.19	60	75.62	71.62	68.36	1	0.83	0.33	0.33	87.2
	10:30:00 AM		72.08	64.88	60	75.62	71.62	66.87	1	0.17	0	1	90.59
	10:24:00 AM		72.08	60.88	60	75.62	71.62	65.05	1	0.33	0	0.33	91.8
	10:18:00 AM		72.08	65.91	60	75.62	71.62	66.64	1	0.33	0	0.83	87.51
8/27/2020	10:12:00 AM	1	72.08	61.57	60	75.62	71.62	66.33	1	0.17	0	0.67	90.83
8/27/2020	10:06:00 AM	1	71.04	68.26	60	75.62	71.62	72.42	1	0.67	0.5	0.67	86.06
8/27/2020	10:00:00 AM	1	71.04	61.08	60	75.62	71.62	65.82	1	0.17	0	0.67	92.34
8/27/2020	9:54:00 AM	1	71.04	68.75	60	75.62	71.62	71.79	1	0.5	0.33	0.83	85.9
8/27/2020	9:48:00 AM	1	71.04	61	60	75.62	71.62	64.54	1	0.17	0	0.67	93.28
8/27/2020	9:42:00 AM	1	71.04	64.33	60	75.62	71.62	66.35	1	0.5	0	0.5	87.2
8/27/2020	9:36:00 AM	1	71.04	63.99	60	75.62	71.62	67.81	1	0	0	1	91.15
8/27/2020	9:30:00 AM	1	71.04	65.13	60	75.62	71.62	69.12	1	0.67	0.33	0.5	86.75
8/27/2020	9:24:00 AM	1	71.04	63.84	60	75.62	71.62	67.4	1	0	0	1	91.99
8/27/2020	9:18:00 AM	1	71.04	65.64	60	75.62	71.62	68.39	1	0.67	0.33	0.5	88.43
8/27/2020	9:12:00 AM	1	71.04	63.02	60	75.62	71.62	65.24	1	0	0	1	94.11
8/27/2020	9:06:00 AM	1	71.04		60		71.62	65.21	1	0.5	0	0.5	88.8
8/27/2020	9:00:00 AM	1	70.9	65.38	60	75.62	71.62	67.08	1	0.33	0	0.83	87.54
8/27/2020	8:54:00 AM		70.9	60.48	60		71.62	63.53	1	0.33	0	0.5	93.16

1017.2 Ross HP Trend Rm 108.xlsx | Page 37 of 74

8/27/2020	8:48:00 AM	1	70.9	65.38	60	75 62	71 62	66 18	1	0.67	0	0.67	88.88
									_	0.07			
8/27/2020	8:42:00 AM	1	70.9	61.76	60	75.62	71.62	64.36	1	0	0	0.83	93.6
8/27/2020	8:36:00 AM	1	70.9	64.22	60	75.62	71.62	65.71	1	0.67	0	0.33	87.35
8/27/2020	8:30:00 AM	1	70.9	64.27	60	75.62	71.62	65.52	1	0.17	0	1	86.49

1017.2 Ross HP Trend Rm 108.xlsx | Page 38 of 74

2 Ross HP Tre	ena Rm	108.xlsx Page 38 of 7	4		
٥		81			
9 ROS_HP108_UnOccRmHumSp_Sh.PresentValue					
₹					
ser					
i i	a				
4	ala		o.		
2	Ę		n E		
SE SE	Ser		, t		
로	Pre	ë	Sen		
Æ	pr.l	t d	re		
8	E	S II	ii i		
드	Mal	=	ᇹ		
2	2	č	8		
19	10	e e	<u>e</u>		
	읖.	<u> </u>	×.		
s'	SC	Note: Green cell = setpoint	Note: Yellow cell = present value		
~~	Z.	ž	ž		
62	25				
62	S S ROS_HP108_MaDmpr.PresentValue				
62	25				
62	25				
62	25				
62	25				
62	8.33				
62	0				
62	0				
62	0				
62	0				
62	0				
62	0				
62	0				
62	12.5				
62	25				
62	25 25				
62	25				
62	25				
62	8.33				
62	0				
62	0				
62	0				
62	0				
62	0				
62	0				
62	0				
62					
	0				
62	0				
62	0				
62	0				

1017.2 Ross HP Trend Rm 108.xlsx | Page 39 of 74

1017.21033111 110	u Kili 100.xisx Fage 39 01 74	
62	0	
62	0	
62	0	
62	0	
62	0	
62	0	
62	0	
62	0	
62	0	
62	0	
62	0	
62	0	
62	0	
62	0	
62	0	
62	0	
62	0	
62	0	
62	0	
62	0	
62	0	
62	0	
62	0	
62	0	
62	0	
62	0	
62	0	
62	0	
62	0	
62	0	
62	0	
62	0	
62	0	
62	0	
62	0	
62	0	
62	0	
62	0	
62	0	
62	0	
62	0	
62	0	
62	0	
62	0	
62	0	
62	0	
62	0	
62	0	
32	· 100	

1017.2 Ross HP Trend Rm 108.xlsx | Page 40 of 74

62	0
62	0
62	0
62	0
62	0
62	0
62	0
62	0
62	0
62	0
62	0
62	0
62	0
62	0
62	0
62	0
62	0
62	0
62	0
62	0
62	0
62	0
62	0
62	0
62	0
62	0
62	0
62	0
62	0
62	0
62	0
62	0
62	0
62	0
62	0
62	0
62	0
62	0
62	
	0
62	0
62	0
62	0
62	0
62	0
62	0
62	0
62	0
62	0

1017.2 Ross HP Trend Rm 108.xlsx | Page 41 of 74

62	0
62	0
62	0
62	0
62	
62	0
62	0
62	20.83
62	25
62	25
62	25
62	25
62	25
62	25
62	25
62	25
62	25
62	25
62	25
62	25
62	25
62	25
62	25
62	25
62	25
62	25
62	25
62	25
62	25
62	25
62	25
62	25
62	25
62	25
62	25
62	25
62	25 25
62	25
62	25
62	25
62	25
62	25
62	25
62	25
62	25
62	25
62	25
62	25
62	25
62	25
62	25

1017.2 Ross HP Trend Rm 108.xlsx | Page 42 of 74

62	25
62 62	25
62	25
62	25
62	25
62	25
62	25
62	25
62	25
62	25
62	25
62	25
62	25
62	25
62	25
62	25
62	25
62	25
62	25
62	25
62	25
62	25
56.17	25
55	25
56.17	25
62	25
62	25
62	25
62	25
62	25
62	25
62	25
62	25
62 62	25
62	25
62	25 25
62	25
62	25 25
62	25
62	25
62	25 25
62	
62	25 25
62	
	25
62 62	25
62	25
62	25

1017.2 Ross HP Trend Rm 108.xlsx | Page 43 of 74

62	25			
62				
62	25			
62	25			
62	25			
62	25			
62	25			
62	25			
62	25			
62	25			
62	25			
62	25			
62	25			
62	25			
62	25			
62	25			
62	25			
62	25			
62	25			
62	25			
62	25			
	25			
62				
62	25			
62	25			
62	25			
	25			
62	25			
62				
62	25			
62				
	20.83			
62				
62				
62	16.67			
62	25			
62				
62				
62				
62	25			
62				
62				
62				
62	25			
62				
	16.67			
62				
62				
62	0			
62				
62				
62	0			

1017.2 Ross HP Trend Rm 108.xlsx | Page 44 of 74

62	0
62	0
62	0
62	
62	0
62	0
62	0
62	0
62	0
62	0
62	0
62	0
62	0
62	0
62	0
62	0
62	0
62	0
62	0
62	0
62	0
62	0
62	0
62	0
62	0
62	0
62	0
62	0
62	0
62	0
62	0
62	0
62	0
62	0
62	0
62	0
62	0
62	0
62	0
62	0
62	0
62	0
62	0
62	0
62	0
62	0
62	0
62	0
77	

1017.2 Ross HP Trend Rm 108.xlsx | Page 45 of 74

62	0
62	0
62	0
62	0
62	0
62	0
62	0
62	0
62	0
62	0
62	0
62	0
62	0
62	0
62	0
62	0
62	0
62	0
62	0
62	0
62	0
62	0
62	0
62	0
62	0
62	0
62	0
62	0
62	0
62	0
62	0
62	0
62	0
62	0
62	0
62	0
62	0
62	0
62	
	0
62	0
62	0
62	0
62	0
62	0
62	0
62	0
62	0
62	0

1017.2 Ross HP Trend Rm 108.xlsx | Page 46 of 74

62	0			
62				
62	0			
62	0			
62	0			
62	0			
62	0			
62	0			
62	0			
62	0			
62	0			
62	0			
62	0			
62	0			
62	0			
62	0			
62	0			
62	0			
62	0			
62	0			
62	0			
62	4.17			
62	25			
62	25			
62	25			
62	25			
62	25			
62	25			
02	25			
62	25			
62	25			
62	25			
62	25			
62	25			
62	25			
62	25			
62	25			
62	25			
62	25			
62	25			
62	25			
62	25			
62				
62				
62				
62				
62				
62				
	25			
62				
62				
62	25			
62				
62				
62				
62	25			

1017.2 Ross HP Trend Rm 108.xlsx | Page 47 of 74

62	25	
62		
62	25	
	25	
62	25	
62	25	
62	25	
62	25	
62	25	
62	25	
62	25	
62	25	
62	25	
62	25	
62	25	
62	25	
62	25	
62	25	
62	25	
62	25	
62	25	
62	25	
62	25	
62	25	
62	25	
62	25	
62	25	
62	25	
62	25	
62	25	
62	25	
62	25	
62	25	
62	25	
62	25	
62	25	
62		
62		
62	25	
62		
62		
62		
62		
62		
62		
62		
62		
62		
02	ं च् रहें	

1017.2 Ross HP Trend Rm 108.xlsx | Page 48 of 74

62	25
62	25
62	25
62	25
62	25
62	25
62	25
62	25
62	25
62	25
62	25
62	25
	25
62	25
62	25
62	25
62	25
62	25
62	25
62	25
62	25
62	25
62	25
62	25
62	25
62	25
62	25
62	25
	25
62	25
62	25
62	25
62	25
62	25
62	25
62	25
62	25
62	25
62	25
62	25
62	25
62	25
62	25
62	25
62	25
62	25
62	25
	12.5
62	0

1017.2 Ross HP Trend Rm 108.xlsx | Page 49 of 74

1017:21(033111 110	NII 100.85X Fage 49 0174	
62	0	
62		
	0	
62	0	
62	0	
62	0	
62	0	
62	0	
62	0	
62	0	
62	0	
62	0	
62	0	
62	0	
62	0	
62	0	
62	0	
62	0	
62	0	
62	0	
62	0	
62	0	
62	0	
62	0	
62	0	
62	0	
62	0	
62	0	
62	0	
62	0	
62	0	
62		
	0	
62	0	
62	0	
62	0	
62	0	
62	0	
62	0	
62	0	
62	0	
62	0	
62	0	
62	0	
62	0	
62	0	
62	0	
62		
62	0	
62	0	

1017.2 Ross HP Trend Rm 108.xlsx | Page 50 of 74

62	0
62	0
62	0
62	
62	0
62	0
62	0
62	0
62	0
62	0
62	0
62	0
62	0
62	0
62	0
62	0
62	0
62	0
62	0
62	0
62	0
62	0
62	0
62	0
62	0
62	0
62	0
62	0
62	0
62	0
62	0
62	0
62	0
62	0
62	0
62	0
62	0
62	0
62	0
62	0
62	0
62	0
62	0
62	0
62	0
62	0
62	0
62	0
77	

1017.2 Ross HP Trend Rm 108.xlsx | Page 51 of 74

62	0	
62	0	
62		
62	0	
62	0	
62	0	
62	0	
62	2	
62	0	
62	0	
62	0	
62	0	
62	0	
02		
62	0	
62	0	
62	0	
62	0	
62		
62	0	
62	0	
62	0	
62 2	83	
62 2	35	
62	25	
62	25	
62	25	
62	25	
62	25	
62	25	
62	25	
62	25	
62	25	
62	25	
62	0	
62 20	02	
02 2		
62	25	
62	25	
62	25	
62	25	
62		
	25	
62	25	
62	25	
62	25	
62	25	
62	25	
62	25	
62	25	
62	25	
62	25	
62	25	
62	25	
62	25	

1017.2 Ross HP Trend Rm 108.xlsx | Page 52 of 74

62	25
62	25
62	25
62	8.33
62	0
62	0
62	0
62	8.33
62	25
62	25
62	25
62	25
62	25
62	25
62	25
62	25
62	25
62	25
62	25
62	25
62	25
62	25
62	25
62 62	25 25
62	25
62	25
62	25
62	25
62	25
62	25
62	25
62	25
62	25
62	25
62	25
62	25
62	25
62	25
62	25
62	25
62	25
62	25
62	25
62	25
62	25
62	25

1017.2 Ross HP Trend Rm 108.xlsx | Page 53 of 74

		· · ·	
62	4.17		
62	0		
62	0		
62	25		
	25		
62	25		
62	25		
62	25		
62	25		
62	25		
62	25		
62	25		
62	25		
62	25		
62	25		
62	25		
62	25		
62	25		
62	25		
02	25		
62	25		
62	25		
62	25		
62	25		
62	25		
62	25		
62	25		
62	25		
	25		
62	25		
62	25		
62	25		
62	25		
	25		
62	25		
62	25		
62	25		
62	25		
	25		
62	25		
62	25		
62	25		
62	25		
62			
62	25		
62	25		
62	0		
62	0		
62	0		
62	0		
62	0		
62	0		
62	0		
62	0		
	8.33		
02	0.33		

1017.2 Ross HP Trend Rm 108.xlsx | Page 54 of 74

62	25		
62	25		
62	25		
62	25		
62	12.5		
62	0		
62	0		
62	0		
62	0		
62	0		
62	0		
62	0		
62	0		
62	0		
62	0		
62	0		
62	0		
62	0		
62	0		
62	0		
62	0		
62	0		
62	0		
62	0		
62	0		
62	0		
62	0		
62	0		
62	0		
62	0		
62	0		
62	0		
62	0		
62	0		
62	0		
62	0		
62	0		
62	0		
62	0		
62	0		
62	0		
62	0		
62	0		
62	0		
62	0		
62	0		
62	0		
62	0		
62	0		

1017.2 Ross HP Trend Rm 108.xlsx | Page 55 of 74

1017.21033111 110	NII 100.xisx Fage 33 01 /4
62	0
62	0
62	0
62	0
62	0
62	0
62	0
62	0
62	0
62	0
62	0
62	0
62	0
62	0
62	0
62	0
62	0
62	0
62	0
62	0
62	0
62	0
62	0
62	0
62	0
62	0
62	0
62	0
62	0
62	0
62	0
62	0
62	0
62	0
62	
62	0
62	
62	0
62	0
62	0
62	0
62	0
62	0
62	0
62	0
62	0
62	0
62	
62	0

1017.2 Ross HP Trend Rm 108.xlsx | Page 56 of 74

1017.21033111 110	ild Kill 100.xisx Fage 30 01 74	
62	0	
62	0	
62	0	
62	0	
62	0	
62	0	
62	0	
62	0	
62	0	
62	0	
62	0	
62	0	
62	0	
62	0	
62		
	0	
62	0	
62	0	
62	0	
62	0	
62	0	
62	0	
62	0	
62	0	
62	0	
62	0	
62	0	
62	0	
62	0	
62	0	
62	0	
62	0	
62	0	
62	0	
62	0	
62	0	
62	0	
62	0	
62	0	
62	0	
62	0	
62	0	
62	0	
62	0	
62	0	
62	0	
62	0	
62	0	
62	J	

1017.2 Ross HP Trend Rm 108.xlsx | Page 57 of 74

62	0
62	0
62	0
62	0
62	0
62	0
62	0
62	0 0
62	
62	0
62	0
62	0
62	0
62	0
62	0
62	0
62	0
62	0
62	0
62	0
62	0
62	0
62	0
62	0
62	0
62	0
62	0
62	0
62	0
62	0
62	0
62	0
62	0
62	0
62	0
62	0
62	0
62	0
62	0
62	0
62	0
62	0
62	0
62	0
62	0
62	0
62	0
62	0
62	0
02	

1017.2 Ross HP Trend Rm 108.xlsx | Page 58 of 74

1017.21033111 110	10 Kill 100.xisx Fage 30 01 74	
62	0	
62	o	
62	0	
62	0	
62	0	
62	0	
62	0	
62	0	
62	0	
62	0	
62	0	
62	0	
62	0	
62	0	
62		
	0	
62	0	
62	0	
62	0	
62	0	
62	0	
62	0	
62	0	
62	0	
62	0	
62	0	
62	0	
62	0	
62	0	
62	0	
62	0	
62	0	
62	0	
62	0	
62	0	
62	0	
62	0	
62	0	
62	0	
62	0	
62	0	
62	0	
62	0	
62	0	
62	0	
62	0	
62	0	
62	0	
02		

1017.2 Ross HP Trend Rm 108.xlsx | Page 59 of 74

62	0
62	0
62	0
62	
62	0
62	0
62	0
62	0
62	0
62	0
62	0
62	0
62	0
62	0
62	0
62	0
62	0
62	0
62	0
62	0
62	0
62	0
62	0
62	0
62	0
62	0
62	0
62	0
62	0
62	0
62	0
62	0
62	0
62	0
62	0
62	0
62	0
62	0
62	0
62	0
62	0
62	0
62	0
62	0
62	0
62	0
62	0
62	0
77	

1017.2 Ross HP Trend Rm 108.xlsx | Page 60 of 74

1017:21(000111 1101	1 Nill 106.XISX Fage 00 01 74	
62	0	
62	0	
62	0	
62	0	
62	0	
62	0	
62	0	
62	0	
62	0	
62	0	
62	0	
62	0	
62	0	
62	0	
62	0	
62	0	
62	0	
62	0	
62	0	
62	0	
62	0	
62	0	
62	0	
62	0	
62	0	
62	0	
62	0	
62	0	
62	0	
62	0	
62	0	
62	0	
62	0	
62	0	
62	0	
62	0	
62	0	
62	0	
62	0	
62	0	
62	0	
62	0	
62		
62	0	
62	0	
62	0	
62	0	
62	0	

1017.2 Ross HP Trend Rm 108.xlsx | Page 61 of 74

62	0
62	0
62	0
62	0
62	0
62	0
62	0
62	0
62	0
62	0
62	0
62	0
62	0
62	0
62	0
62	0
62	0
62	0
62	0
62	0
62	0
62	0
62	0
62	0
62	0
62	0
62	0
62	0
62	0
62	0
62	0
62	0
62	0
62	0
62	0
62	0
62	0
62	0
62	
	0
62	0
62	0
62	0
62	0
62	0
62	0
62	0
62	0
62	0

1017.2 Ross HP Trend Rm 108.xlsx | Page 62 of 74

62	0
62	0
62	0
62	0
62	0
62	0
62	0
62	0
62	0
62	0
62	0
62	0
62	0
62	0
62	0
62	0
62	0
62	0
62	0
62	0
62	0
62	0
62	0
62	0
62	0
62	0
62	0
62	0
62	0
62	0
62	0
62	0
62	0
62	0
62	0
62	0
62	0
62	0
62	
	0
62	0
62	0
62	0
62	0
62	0
62	0
62	0
62	0
62	0

1017.2 Ross HP Trend Rm 108.xlsx | Page 63 of 74

62	0
62	0
62	0
62	0
62	0
62	0
62	0
62	0
62	0
62	0
62	0
62	0
62	0
62	0
62	0
62	0
62	0
62	0
62	0
62	0
62	0
62	0
62	0
62	0
62	0
62	0
62	0
62	0
62	0
62	0
62	0
62	0
62	0
62	0
62	0
62	0
62	0
62	0
62	
	0
62	0
62	0
62	0
62	0
62	0
62	0
62	0
62	0
62	0

1017.2 Ross HP Trend Rm 108.xlsx | Page 64 of 74

1017:21(033111 110	NIII 100.AISA Fage 04 01 / 4	
62	0	
62		
	0	
62	0	
62	0	
62	0	
62	0	
62	0	
62	0	
62	0	
62	0	
62	0	
62	0	
62	0	
62	0	
62	0	
62	0	
62	0	
62	0	
62	0	
62	0	
62	0	
62	0	
62	0	
62	0	
62	0	
62	0	
62	0	
62	0	
62	0	
62	0	
62		
	0	
62	0	
62	0	
62	0	
62	0	
62	0	
62	0	
62	0	
62	0	
62	0	
62	0	
62	0	
62	0	
62	0	
62	0	
62		
62	0	
62	0	


1017.2 Ross HP Trend Rm 108.xlsx | Page 65 of 74

1017.21033111 110	NII 100.AISA Fage 03 01 74	
62	0	
62	0	
62	0	
62	0	
62	0	
62	0	
62	0	
62	0	
62	0	
62	0	
62	0	
62	0	
62	0	
62	0	
62		
	0	
62	0	
62	0	
62	0	
62	0	
62	0	
62	0	
62	0	
62	0	
62	0	
62	0	
62	0	
62	0	
62	0	
62	0	
62	0	
62		
	0	
62	0	
62	0	
62	0	
62	0	
62	0	
62	0	
62	0	
62	0	
62	0	
62	0	
62	0	
62	0	
62	0	
62	0	
62		
62	0	
62	0	

1017.2 Ross HP Trend Rm 108.xlsx | Page 66 of 74

	•		
62	0		
62	0		
62	0		
62	0		
62	0		
62	0		
62	0		
62	0		
62	0		
62	0		
62	0		
62	0		
62	0		
62	0		
62	0		
62	0		
62	0		
62	0		
62	0		
62	0		
62	0		
62	0		
62	0		
62			
62	0		
62	0		
62	0		
62	0		
62	0		
62	0		
62	0		
62	0		
62	0		
62	0		
62	4.17		
62	25		
62	25		
62	25		
62	25		
62	25		
62	25		
62	25		
62	25		
	25		
62	25		
62	25		
62	25		
62	25		
62	25		
62	25		

1017.2 Ross HP Trend Rm 108.xlsx | Page 67 of 74



1017.2 Ross HP Trend Rm 108.xlsx | Page 68 of 74

62	25
62	25
62	25
62	25
62	25
62	25
62	25
62	25
62	25
62	25
62	25
62	25
62	25
62	25
62	25
62	25
62	25
62	25
62	25
62	25
62	25
62	25
62	25
62	25
62	25
62	25
62	25
62	25
62	25
62	25
62	25
62	25
62	25
62	25
62	25
	25
62	25
62	25
62	25
62	25
62	25
62	25
62	25
62	25
62	25
62	25
62	25
62	25
62	25
62	25
62	25
62	25

1017.2 Ross HP Trend Rm 108.xlsx | Page 69 of 74

	2.2
62	25
62	25
62	25
62	25
62	25
62	8.33
62	25
62	25
62	25
62	25
62	25
62	25
	25
62	25
62	25
62	25
62	25
62	25
62	25
62	25
62	4.17
62	0
62	0
62	0
62	0
62	0
62	0
62	0
62	0
62	0
62	0
62	0
62	0
62	0
62	0
62	0
62	0
62	0
62	0
62	0
62	0
	0
62	0
62 62	0
62	U
62 62	
62 62 62	0
62 62 62	0
62 62 62 62 62	0 0 0
62 62 62	0
62 62 62 62 62	0 0 0
62 62 62 62 62	0 0 0
62 62 62 62 62	0 0 0

1017.2 Ross HP Trend Rm 108.xlsx | Page 70 of 74

1017.21033111 110	110 Kili 100.xisx Fage 70 01 74	
62	0	
62	0	
62	0	
62	0	
62	0	
62	0	
62	0	
62	0	
62	0	
62	0	
62	0	
62	0	
62	0	
62	0	
62		
	0	
62	0	
62	0	
62	0	
62	0	
62	0	
62	0	
62	0	
62	0	
62	0	
62	0	
62	0	
62	0	
62	0	
62	0	
62	0	
62	0	
62	0	
62	0	
62	0	
62	0	
62	0	
62	0	
62	0	
62	0	
62	0	
62	0	
62	0	
62	0	
62	0	
62	0	
62	0	
62	0	
62	v	

1017.2 Ross HP Trend Rm 108.xlsx | Page 71 of 74

942	
62	0
62	0
62	0
62	0
62	0
62	0
62	0
62	0
62	0
62	0
62	0
62	0
62	0
62	0
62	0
62	0
62	0
62	0
62	0
62	0
62	0
62	0
62	0
62	0
62	0
62	0
62	0
62	0
62	0
62	0
62	0
62	0
62	0
62	0
62	0
62	0
62	0
62	0
62	25
62	25
62	25
62	25
62	25
62	25
62	25
62	25
62	25
7.7	Posts.

1017.2 Ross HP Trend Rm 108.xlsx | Page 72 of 74

62	25
62	25
62	25
62	25
62	25
62	25
	25
62	25
62	25
62	25
62	25
62	25
62	25
62	25
62	25
62	25
62	25
62	25
62	25
62	25
62	25
62	25
62	25
62	25
62	25
62	25
62	25
62	25
62	25
62	25
62	25
62	25
62	25
62	25
62	25
62	25
62	25
62	25
62	25
62	25
62	25
62	25
62	25
62	25
62	25
62	25
62	25
62	25

1017.2 Ross HP Trend Rm 108.xlsx | Page 73 of 74

62	25	
62		
62	25	
	25	
62	25	
62	25	
62	25	
62	25	
62	25	
62	25	
62	25	
62	25	
62	25	
62	25	
62	25	
62	25	
62	25	
62	25	
62	25	
62	25	
62	25	
62	25	
62	25	
62	25	
62	25	
62	25	
62	25	
62	25	
62	25	
62	25	
62	25	
62	25	
62	25	
62	25	
62	25	
62	25	
62		
62		
62	25	
62		
62		
62		
62		
62		
62		
62		
62		
62		
02	ं च् रहें	

1017.2 Ross HP Trend Rm 108.xlsx | Page 74 of 74

62	25
62	25
62	25
62	25

BAS Trend Reports | Printed on 10/15/2020

1017.2 Ross HP Trend Rm 114.xlsx | Page 1 of 74

Date	Time	ROS_HP114_OccSnr.PresentValue	ROS_HP114_RmTemp.PresentValue	ROS_HP114_RmHum.PresentValue	ROS_HP114_RmHumSp_Sh.PresentValue	ROS_HP114_EffClgSp.PresentValue	ROS_HP114_EffHtgSp.PresentValue	ROS_HP114_DaTemp.PresentValue	ROS_HP114_FanSts.PresentValue	ROS_HP114_CompStg1En.PresentValue	ROS_HP114_CompStg2En.PresentValue	ROS_HP114_DehumEn.PresentValue	ROS_HP114_HotGasRHTemp.PresentValue
9/3/2020	8:30:00 AM	1	71.17	63.08	60	75.54	71.54	63.41	1	0	0	1	97.61
9/3/2020	8:24:00 AM	1	71.17	63.16	60	75.54	71.54	70.96	1	0.67	0	0.5	86.64
9/3/2020	8:18:00 AM	1	71.17	60.97	60	75.54	71.54	61.49	1	0	0	0.67	97.82
9/3/2020	8:12:00 AM	1	71.17	65.28	60	75.54	71.54	72.44	1	0.5	0	0.67	88.96
9/3/2020	8:06:00 AM	1	71.17	59.39	60	75.54	71.54	60.83	1	0.33	0	0.5	97.63
9/3/2020	8:00:00 AM	1	70.66	65.55	60	75.54	71.54	70.32	1	0.33	0	0.83	88.33
9/3/2020	7:54:00 AM	1	70.14	59.21	60	75.54	71.54	62.27	1	0.5	0	0.33	94.78
9/3/2020	7:48:00 AM	1	70.14	65.35	60	75.54	71.54	69.78	1	0.17	0	1	91.54
9/3/2020	7:42:00 AM	1	70.14	59.63	60	75.54	71.54	63.5	1	0.67	0	0.17	92.49
9/3/2020	7:36:00 AM	1	70.14	64.1	60	75.54	71.54	68.2	1	0	0	1	94.83
9/3/2020	7:30:00 AM	1	70.14	60.43	60	75.54	71.54	65.02	1	0.83	0	0.17	89.17
9/3/2020	7:24:00 AM	0	70.14	63.38	60	75.54	71.54	68.82	1	0	0	1	93.5
9/3/2020	7:18:00 AM	0.33	70.31	60.4	60	75.54	71.54	64.59	1	0.67	0	0.33	86.31
9/3/2020	7:12:00 AM	1	71.17	60.68	60	75.54	71.54	60.98	1	0	0	0.5	85.82
9/3/2020	7:06:00 AM	1	71.17	59.36	60	75.54	71.54	60.61	1	0	0	0.5	91.86
9/3/2020	7:00:00 AM	1	71.17	59.26	60	75.54	71.54	61.84	1	0	0	0	79.04
9/3/2020	6:54:00 AM	1	71.17	59.73	60	75.54	71.54	66.9	1	0	0	0.33	76.34
9/3/2020	6:48:00 AM	1	71.17	59.73	60	75.54	71.54	70.39	1	0	0	0	65.51
9/3/2020	6:42:00 AM	0.33	71.17	59.22	60	75.54	71.54	72.99	0.17	0	0	0	65.42
9/3/2020	6:36:00 AM	0	71.17	59.14	60	75.54	71.54	72.99	0	0	0	0	65.42
9/3/2020	6:30:00 AM	0	71.17	59.1	60	75.54	71.54	72.99	0	0	0	0	65.45
9/3/2020	6:24:00 AM	0	71.17	59.1	60	75.54	71.54	72.99	0	0	0	0	65.46
9/3/2020	6:18:00 AM	0	71.3	59.1	60		71.54	73.79	0	0	0	0	65.47
9/3/2020	6:12:00 AM	0	71.3		60		71.54	73.79	0	0	0	0	65.5
9/3/2020	6:06:00 AM	0	71.3		60	75.54	71.54	73.79	0	0	0	0	65.47
9/3/2020	6:00:00 AM	0		59.23	60		71.54	73.79	0	0	0	0	65.46
9/3/2020	5:54:00 AM	0		59.23	60	75.54 75.54	71.54	73.79	0	0	0	0	65.45
9/3/2020	5:48:00 AM	0	71.3		60		71.54	73.79	0	0	0	0	65.46
9/3/2020	5:42:00 AM	0		59.22 59.2	60 60		71.54 71.54	73.79	0	0	0	0	65.46
9/3/2020 9/3/2020	5:36:00 AM 5:30:00 AM	0	71.3 71.3		60		71.54	73.79 73.79	0	0	0	0	65.47 65.51
3/3/2020	3.30.00 AIVI	U	/1.3	33.21	00	73.34	/1.34	13.19	U	U	U	U	05.51

1017.2 Ross HP Trend Rm 114.xlsx | Page 2 of 74

9/3/2020	5:24:00 AM	0	71.3	59.19	60	75.54	71.54	73.79	0	0	0	0	65.51
9/3/2020	5:18:00 AM	0	71.3	59.17	60	75.54	71.54	73.79	0	0	0	0	65.54
9/3/2020	5:12:00 AM	0	71.3	59.18	60	75.54	71.54	73.79	0	0	0	0	65.57
9/3/2020	5:06:00 AM	0	71.3	59.18	60	75.54	71.54	73.79	0	0	0	0	65.62
9/3/2020	5:00:00 AM	0	71.3	59.2	60	75.54	71.54	73.79	0	0	0	0	65.62
9/3/2020	4:54:00 AM	0	71.3	59.21	60	75.54	71.54	73.79	0	0	0	0	65.64
9/3/2020	4:48:00 AM	0	71.3	59.21	60	75.54	71.54	73.79	0	0	0	0	65.65
9/3/2020	4:42:00 AM	0	71.3	59.24	60	75.54	71.54	73.79	0	0	0	0	65.69
9/3/2020	4:36:00 AM	0	71.3	59.24	60	75.54	71.54	73.79	0	0	0	0	65.7
9/3/2020	4:30:00 AM	0	71.47	59.24	60	75.54	71.54	73.79	0	0	0	0	65.7
9/3/2020	4:24:00 AM	0	72.33	59.23	60	75.54	71.54	73.79	0	0	0	0	65.72
9/3/2020	4:18:00 AM	0	72.33	59.25	60	75.54	71.54	73.79	0	0	0	0	65.76
9/3/2020	4:12:00 AM	0	72.33	59.25	60	75.54	71.54	73.79	0	0	0	0	65.76
9/3/2020	4:06:00 AM	0	72.33	59.26	60	75.54	71.54	73.79	0	0	0	0	65.73
9/3/2020	4:00:00 AM	0	72.33	59.26	60	75.54	71.54	73.79	0	0	0	0	65.72
9/3/2020	3:54:00 AM	0	72.33	59.26	60	75.54	71.54	73.79	0	0	0	0	65.76
9/3/2020	3:48:00 AM	0	72.33	59.26	60	75.54	71.54	73.79	0	0	0	0	65.77
9/3/2020	3:42:00 AM	0	72.33	59.26	60	75.54	71.54	73.79	0	0	0	0	65.78
9/3/2020	3:36:00 AM	0	72.33	59.26	60	75.54	71.54	73.79	0	0	0	0	65.78
9/3/2020	3:30:00 AM	0	72.33	59.26	60	75.54	71.54	73.79	0	0	0	0	65.8
9/3/2020	3:24:00 AM	0	72.33	59.26	60	75.54	71.54	73.79	0	0	0	0	65.86
9/3/2020	3:18:00 AM	0	72.33	59.26	60	75.54	71.54	73.79	0	0	0	0	65.9
9/3/2020	3:12:00 AM	0	72.33	59.28	60	75.54	71.54	73.79	0	0	0	0	65.94
9/3/2020	3:06:00 AM	0	72.33	59.29	60	75.54	71.54	73.79	0	0	0	0	65.97
9/3/2020	3:00:00 AM	0	72.33	59.3	60	75.54	71.54	73.79	0	0	0	0	66.02
9/3/2020	2:54:00 AM	0	72.33	59.31	60	75.54	71.54	73.79	0	0	0	0	66.03
9/3/2020	2:48:00 AM	0	72.33	59.29	60	75.54	71.54	73.79	0	0	0	0	66.09
9/3/2020	2:42:00 AM	0	72.33	59.25	60	75.54	71.54	73.79	0	0	0	0	66.1
9/3/2020	2:36:00 AM	0	72.33	59.2	60	75.54	71.54	73.79	0	0	0	0	66.13
9/3/2020	2:30:00 AM	0	72.33	59.17	60	75.54	71.54	73.79	0	0	0	0	66.1
9/3/2020	2:24:00 AM	0	72.33	59.18	60	75.54	71.54	73.79	0	0	0	0	66.13
9/3/2020	2:18:00 AM	0	72.33	59.17	60	75.54	71.54	73.79	0	0	0	0	66.14
9/3/2020	2:12:00 AM	0	72.33	59.15	60	75.54	71.54	73.79	0	0	0	0	66.18
9/3/2020	2:06:00 AM	0	72.33	59.11	60	75.54	71.54	73.79	0	0	0	0	66.26
9/3/2020	2:00:00 AM	0	72.33	59.12	60	75.54	71.54	73.79	0	0	0	0	66.31
9/3/2020	1:54:00 AM	0	72.33	59.08	60	75.54	71.54	73.79	0	0	0	0	66.34
9/3/2020	1:48:00 AM	0	72.33	59.02	60	75.54	71.54	73.79	0	0	0	0	66.37
9/3/2020	1:42:00 AM	0	72.33	58.92	60		71.54	73.79	0	0	0	0	66.42
9/3/2020	1:36:00 AM	0	72.33		60	75.54		73.79	0	0	0	0	66.45
9/3/2020	1:30:00 AM	0	72.33		60		71.54	73.79	0	0	0	0	66.44
9/3/2020	1:24:00 AM	0	72.33		60		71.54	74.63	0	0	0	0	66.44
9/3/2020	1:18:00 AM	0	72.33		60		71.54	74.79	0	0	0	0	66.45
9/3/2020	1:12:00 AM	0	72.33		60		71.54	74.79	0	0	0	0	66.42
9/3/2020	1:06:00 AM	0	72.33		60		71.54	74.79	0	0	0	0	66.41
9/3/2020	1:00:00 AM	0	72.33	58.6	60	75.54	71.54	74.79	0	0	0	0	66.42
	12:54:00 AM	0	72.33		60		71.54	74.79	0	0	0	0	66.45
9/3/2020	12:48:00 AM	0	72.33	58.51	60	75.54	71.54	74.79	0	0	0	0	66.49

1017.2 Ross HP Trend Rm 114.xlsx | Page 3 of 74

9/3/2020	12:42:00 AM	0	72.33	58.46	60	75.54	71.54	74.79	0	0	0	0	66.52
9/3/2020	12:36:00 AM	0	72.33	58.43	60	75.54	71.54	74.79	0	0	0	0	66.56
9/3/2020	12:30:00 AM	0	72.33	58.35	60	75.54	71.54	74.79	0	0	0	0	66.61
9/3/2020	12:24:00 AM	0	72.33	58.28	60	75.54	71.54	74.79	0	0	0	0	66.65
9/3/2020	12:18:00 AM	0	72.33	58.21	60	75.54	71.54	74.79	0	0	0	0	66.72
9/3/2020	12:12:00 AM	0	72.33	58.16	60	75.54	71.54	74.79	0	0	0	0	66.75
9/3/2020	12:06:00 AM	0	72.33	58.11	60	75.54	71.54	74.79	0	0	0	0	66.75
	12:00:00 AM	0	72.33	58.07	60	75.54	71.54	74.79	0	0	0	0	66.76
9/2/2020	11:54:00 PM	0	72.33	57.99	60	75.54	71.54	74.79	0	0	0	0	66.75
9/2/2020	11:48:00 PM	0	72.33	57.93	60	75.54	71.54	74.79	0	0	0	0	66.75
	11:42:00 PM	0	72.33	57.87	60	75.54	71.54	74.79	0	0	0	0	66.75
9/2/2020	11:36:00 PM	0	72.33	57.8	60	75.54	71.54	74.79	0	0	0	0	66.76
9/2/2020	11:30:00 PM	0	72.33	57.73	60	75.54	71.54	74.79	0	0	0	0	66.82
9/2/2020	11:24:00 PM	0	72.33	57.67	60	75.54	71.54	74.79	0	0	0	0	66.86
9/2/2020	11:18:00 PM	0	72.33	57.61	60	75.54	71.54	74.79	0	0	0	0	66.88
9/2/2020	11:12:00 PM	0	72.33	57.53	60	75.54	71.54	74.79	0	0	0	0	66.99
9/2/2020	11:06:00 PM	0	72.33	57.47	60	75.54	71.54	74.79	0	0	0	0	67.04
9/2/2020	11:00:00 PM	0	72.33	57.39	60	75.54	71.54	74.79	0	0	0	0	67.07
9/2/2020	10:54:00 PM	0	72.33	57.32	60	75.54	71.54	74.79	0	0	0	0	67.12
9/2/2020	10:48:00 PM	0	72.33	57.24	60	75.54	71.54	74.79	0	0	0	0	67.17
9/2/2020	10:42:00 PM	0	72.33	57.17	60	75.54	71.54	74.97	0	0	0	0	67.23
9/2/2020	10:36:00 PM	0	72.33	57.09	60	75.54	71.54	75.85	0	0	0	0	67.29
9/2/2020	10:30:00 PM	0	72.33	56.99	60	75.54	71.54	75.85	0	0	0	0	67.31
9/2/2020	10:24:00 PM	0	72.33	56.93	60	75.54	71.54	75.85	0	0	0	0	67.31
9/2/2020	10:18:00 PM	0	72.33	56.85	60	75.54	71.54	75.85	0	0	0	0	67.32
9/2/2020	10:12:00 PM	0	72.33	56.79	60	75.54	71.54	75.85	0	0	0	0	67.33
9/2/2020	10:06:00 PM	0	72.33	56.7	60	75.54	71.54	75.85	0	0	0	0	67.37
	10:00:00 PM	0	72.33	56.66	60	75.54	71.54	75.85	0	0	0	0	67.37
9/2/2020	9:54:00 PM	0	72.33	56.58	60	75.54	71.54	75.85	0	0	0	0	67.4
9/2/2020	9:48:00 PM	0	72.33	56.61	60	75.54	71.54	75.85	0	0	0	0	67.45
9/2/2020	9:42:00 PM	0	72.33	56.52	60	75.54	71.54	75.85	0	0	0	0	67.46
9/2/2020	9:36:00 PM	0	72.33	56.31	60	75.54	71.54	75.85	0	0	0	0	67.46
9/2/2020	9:30:00 PM	0	72.33	56.19	60	75.54	71.54	75.85	0	0	0	0	67.54
9/2/2020	9:24:00 PM	0	72.33	56.09	60	75.54	71.54	75.85	0	0	0	0	67.59
9/2/2020	9:18:00 PM	0	72.33	55.97	60	75.54	71.54	75.85	0	0	0	0	67.66
9/2/2020	9:12:00 PM	0	72.42	55.84	60	75.54	71.54	76.62	0	0	0	0	67.71
9/2/2020	9:06:00 PM	0	72.42	55.78	60	75.54	71.54	76.62	0	0	0	0	67.78
9/2/2020	9:00:00 PM	0	72.42	55.7	60		71.54	76.62	0	0	0	0	67.87
9/2/2020	8:54:00 PM	0	72.42		60		71.54	76.62	0	0	0	0	67.94
9/2/2020	8:48:00 PM	0		55.41	60		71.54	76.62	0	0	0	0	67.99
9/2/2020	8:42:00 PM	0	73.43		60		71.54	76.62	0	0	0	0	68.07
9/2/2020	8:36:00 PM	0	73.43		60		71.54	76.62	0	0	0	0	68.08
9/2/2020	8:30:00 PM	0	73.43		60		71.54	76.62	0	0	0	0	68.11
9/2/2020	8:24:00 PM	0	73.43	54.7	60		71.54	76.62	0	0	0	0	68.17
9/2/2020	8:18:00 PM	0	73.43		60	75.54		76.62	0	0	0	0	68.17
9/2/2020	8:12:00 PM	0	73.43		60		71.54	76.62	0	0	0	0	68.24
9/2/2020	8:06:00 PM	0	73.43	54.21	60	75.54	71.54	76.62	0	0	0	0	68.29

1017.2 Ross HP Trend Rm 114.xlsx | Page 4 of 74

9/2/2020	8:00:00 PM	0	73.43	54.08	60	75.54	71.54	76.62	0	0	0	0	68.35
9/2/2020	7:54:00 PM	0	73.43	53.91	60	75.54	71.54	76.62	0	0	0	0	68.39
9/2/2020	7:48:00 PM	0	73.43	53.71	60	75.54	71.54	76.62	0	0	0	0	68.48
9/2/2020	7:42:00 PM	0	73.43	53.51	60	75.54	71.54	76.62	0	0	0	0	68.56
9/2/2020	7:36:00 PM	0	73.43	53.28	60	75.54	71.54	76.62	0	0	0	0	68.69
9/2/2020	7:30:00 PM	0	73.43	53.06	60	75.54	71.54	76.62	0	0	0	0	68.79
9/2/2020	7:24:00 PM	0	73.43	52.82	60	75.54	71.54	75.75	0	0	0	0	68.86
9/2/2020	7:18:00 PM	0	73.43	52.52	60	75.54	71.54	75.57	0	0	0	0	68.95
9/2/2020	7:12:00 PM	0	73.43	52.27	60	75.54	71.54	75.57	0	0	0	0	69.02
9/2/2020	7:06:00 PM	0	73.43	52.02	60	75.54	71.54	75.57	0	0	0	0	69.05
9/2/2020	7:00:00 PM	0	73.43	51.78	60	75.54	71.54	75.57	0	0	0	0	69.09
9/2/2020	6:54:00 PM	0	73.43	51.5	60	75.54	71.54	75.57	0	0	0	0	69.09
9/2/2020	6:48:00 PM	0	73.43	51.26	60	75.54	71.54	75.39	0	0	0	0	69.02
9/2/2020	6:42:00 PM	0	73.43	50.93	60	75.54	71.54	74.51	0	0	0	0	69.02
9/2/2020	6:36:00 PM	0	73.43	50.85	60	75.54	71.54	74.51	0.33	0	0	0	69.03
9/2/2020	6:30:00 PM	0	73.43	51.3	60	75.54	71.54	74.51	1	0	0	0	69.1
9/2/2020	6:24:00 PM	0	73.43	51.85	60	75.54	71.54	74.51	1	0	0	0	69.12
9/2/2020	6:18:00 PM	0.83	73.43	52.46	60	75.54	71.54	74.51	1	0	0	0	69.18
9/2/2020	6:12:00 PM	1	72.42	53.38	60	75.54	71.54	74.51	1	0	0	0	69.26
9/2/2020	6:06:00 PM	1	72.42	54.3	60	75.54	71.54	74.51	1	0	0	0	69.28
9/2/2020	6:00:00 PM	0.5	72.42	55.02	60	75.54	71.54	74.51	0.5	0	0	0	69.31
9/2/2020	5:54:00 PM	0	72.42	54.79	60	75.54	71.54	74.51	0	0	0	0	69.25
9/2/2020	5:48:00 PM	0	72.42	54.56	60	75.54	71.54	74.51	0	0	0	0	69.16
9/2/2020	5:42:00 PM	0	72.42	54.38	60	75.54	71.54	74.51	0	0	0	0	69.1
9/2/2020	5:36:00 PM	0	72.42	54.25	60	75.54	71.54	74.51	0	0	0	0	69.02
9/2/2020	5:30:00 PM	0	72.42	54.25	60	75.54	71.54	74	0	0	0	0	69.07
9/2/2020	5:24:00 PM	0	72.42	54.71	60	75.54	71.54	73.49	1	0	0	0	69.25
9/2/2020	5:18:00 PM	0	71.73	55.64	60	75.54	71.54	73.16	1	0	0	0	69.5
9/2/2020	5:12:00 PM	0.5	71.39	56.52	60	75.54	71.54	72.48	1	0	0	0	69.89
9/2/2020	5:06:00 PM	1	71.39	57.34	60	75.54	71.54	72.48	1	0	0	0	70.52
9/2/2020	5:00:00 PM	1	71.39	57.9	60	75.54	71.54	71.62	1	0	0	0	71.66
9/2/2020	4:54:00 PM	1	71.39	58.58	60	75.54	71.54	70.92	1	0	0	0	74.05
9/2/2020	4:48:00 PM	1	71.39	58.99	60	75.54	71.54	67.62	1	0	0	0	79.45
9/2/2020	4:42:00 PM	1	71.39	58.63	60	75.54	71.54	64.68	1	0	0	0.5	90.43
9/2/2020	4:36:00 PM	1	71.39	59.52	60	75.54	71.54	64.69	1	0	0	0	84.69
9/2/2020	4:30:00 PM	1	71.39	59.94	60	75.54	71.54	63.65	1	0	0	0.5	90.56
9/2/2020	4:24:00 PM	1	72.42	58.59	60	75.54	71.54	62.61	1	0	0	0.17	88.76
9/2/2020	4:18:00 PM	0.83		60.58	60		71.54	67.87	0.83	0	0	0.5	77.08
9/2/2020	4:12:00 PM	0	72.42		60		71.54	70.47	0	0	0	0	69.33
9/2/2020	4:06:00 PM	0		59.93	60	75.54		69.41	0	0	0	0	69.47
9/2/2020	4:00:00 PM	0		59.85		75.54		69.41	0	0	0	0	69.65
9/2/2020	3:54:00 PM	0	72.42			75.54		69.41	0	0	0	0	69.92
9/2/2020	3:48:00 PM	0		59.65		75.54		68.57	0	0	0	0	70.29
9/2/2020	3:42:00 PM	0		59.58		75.54		68.4	0	0	0	0	70.92
9/2/2020	3:36:00 PM	0		59.45	60	75.54		67.72	0	0	0	0	72.03
9/2/2020	3:30:00 PM	0		59.51	60	75.54		66.86	0	0	0	0	74.03
9/2/2020	3:24:00 PM	0	72.42	59.43	60	75.54	71.54	65.82	0	0	0	0	77.84

1017.2 Ross HP Trend Rm 114.xlsx | Page 5 of 74

100270-2010-0010													
9/2/2020	3:18:00 PM	0	72.42	58.57	60	75.54	71.54	64.39	0	0	0	0	85.61
9/2/2020	3:12:00 PM	0	72.42	61.05	60	75.54	71.54	72.15	0.83	0.17	0	0.83	94.25
9/2/2020	3:06:00 PM	0	72.42	59.51	60	75.54	71.54	63.57	1	0.17	0	0	89.65
9/2/2020	3:00:00 PM	0	72.42	60.55	60	75.54	71.54	64.97	1	0	0	0.5	89.19
9/2/2020	2:54:00 PM	1	72.42	58.77	60	75.54	71.54	65.67	1	0	0	0.33	93.49
9/2/2020	2:48:00 PM	1	71.9	62.44	60	75.54	71.54	83.9	1	0.5	0	0.67	91.45
9/2/2020	2:42:00 PM	1	71.39	59.13	60	75.54	71.54	65.17	1	0.33	0	0.5	96.73
9/2/2020	2:36:00 PM	1	71.39	63.45	60	75.54	71.54	80.21	1	0.5	0	0.67	92.43
9/2/2020	2:30:00 PM	1	71.39	59.63	60	75.54	71.54	63.85	1	0.33	0	0.5	99.33
9/2/2020	2:24:00 PM	1	71.39	64.45	60	75.54	71.54	77.48	1	0.5	0	0.67	91.94
9/2/2020	2:18:00 PM	1	71.39	59.31	60	75.54	71.54	63	1	0.33	0	0.5	102.2
9/2/2020	2:12:00 PM	1	71.39	65.81	60	75.54	71.54	75.54	1	0.33	0	0.83	93.64
9/2/2020	2:06:00 PM	1	71.39	59.4	60	75.54	71.54	63.91	1	0.5	0	0.33	101.16
9/2/2020	2:00:00 PM	1	71.39	65.78	60	75.54	71.54	70.52	1	0	0	1	99.83
9/2/2020	1:54:00 PM	1	71.39	60.9	60	75.54	71.54	67.93	1	0.83	0	0.17	94.64
9/2/2020	1:48:00 PM	1	71.39	63.88	60	75.54	71.54	64.55	1	0	0	1	105.15
9/2/2020	1:42:00 PM	1	71.39	69.54	60	75.54	71.54	81.93	1	0.5	0.33	0.83	90.84
9/2/2020	1:36:00 PM	1	71.39	59	60	75.54	71.54	64.62	1	0.5	0.33	0.33	104.08
9/2/2020	1:30:00 PM	1	71.39	65.99	60	75.54	71.54	65.13	1	0	0	1	104.65
9/2/2020	1:24:00 PM	1	71.39	69.28	60	75.54	71.54	79.86	1	0.5	0.33	0.83	90.25
9/2/2020	1:18:00 PM	1	71.39	59.18	60	75.54	71.54	63.45	1	0.33	0.17	0.5	106.03
9/2/2020	1:12:00 PM	1	71.39	67.05	60	75.54	71.54	65.78	1	0	0	1	104.76
9/2/2020	1:06:00 PM	1	71.39	69.96	60	75.54	71.54	80.36	1	0.67	0.5	0.67	89.68
9/2/2020	1:00:00 PM	1	71.39	59.36	60	75.54	71.54	63.63	1	0.33	0.17	0.5	106.47
	12:54:00 PM	1	71.22	67.79	60	75.54	71.54	65.69	1	0	0	1	102.07
	12:48:00 PM	1	70.37	68.12	60	75.54	71.54	78.14	1	0.67	0.5	0.67	88.77
	12:42:00 PM	1	70.37	59.55	60	75.54	71.54	62.66	1	0.33	0.17	0.5	106.31
	12:36:00 PM	1	70.37	68.46	60	75.54	71.54	65.92	1	0	0	1	99.56
	12:30:00 PM	1	70.37	66.41	60	75.54	71.54	76.64	1	0.67	0.5	0.67	88.08
	12:24:00 PM	1	70.37	59.92	60	75.54	71.54	60.8	1	0.17	0	0.67	106.16
	12:18:00 PM	1	70.37	69.98	60	75.54	71.54	66.74	1	0	0	1	98.56
	12:12:00 PM 12:06:00 PM	1	70.37	66.05	60	75.54	71.54	75.18	1	0.83	0.67	0.5	88.1
		0.33	70.1	60.44	60	75.54 75.54	71.54 71.54	60.8 67.31	1	0.17	0	0.67	106.33
	12:00:00 PM 11:54:00 AM	0.5	70.1 70.1	70.56 65.05	60	75.54	71.54	75.68	1	0.83	0.67	0.5	98.36 87.96
	11:48:00 AM	1	70.1	60.34	60 60	75.54	71.54	61.15	1	0.83	0.67	0.67	108.78
	11:42:00 AM	1	70.1	70.79	100	75.54	71.54	66.89	1	0.17	0	7,1710	100.78
					60	75.54		76.35		0.83	-	1	89.12
	11:36:00 AM	1		65.69	60							0.5	
	11:30:00 AM 11:24:00 AM	1		59.58	60		71.54	60.54	1	0.17	0		108.5
	11:18:00 AM	1		69.88 67.35	60	75.54 75.54		65.09 76.38	1	0.67	0.5	0.67	101.09 88.43
	11:18:00 AM	1	70.1	60	60 60		71.54	60.89	1	0.67	0.5	0.67	107.39
	11:06:00 AM	1	70.1		60	75.54		65.04	1	0.33	0.17	1	101.04
	11:00:00 AM	1		67.65	60		71.54	76.32	1	0.67	0.5	0.67	87.58
	10:54:00 AM	1	70.1		60	75.54		60.8	1	0.33	0.17	0.67	106.05
	10:34:00 AM	1		69.43	60		71.54	64.25	1	0.55	0.17	1	98.99
	10:48:00 AM	1		68.17	60		71.54	76.16	1	0.67	0.5		90.01
3/2/2020	10.42.00 AIVI	1	70.1	00.17	00	13.34	11.54	70.10	1	0.07	0.5	0.07	30.01

1017.2 Ross HP Trend Rm 114.xlsx | Page 6 of 74

9/2/2020	10:36:00 AM	1	70.1	59.39	60	75.54	71.54	60.84	1	0.33	0.17	0.5	105.07
	10:30:00 AM	1	70.1	69.03	60	75.54	71.54	63.42	1	0	0	1	98.92
	10:24:00 AM	1	70.1	68.66	60	75.54	71.54	75.52	1	0.67	0.33	0.83	88.35
	10:18:00 AM	1	70.1	59.49	60	75.54	71.54	60.86	1	0.33	0.17	0.5	104.09
	10:12:00 AM	1	69.93	68.63	60	75.54	71.54	63.06	1	0	0	1	100.78
	10:06:00 AM	1	69.08	69.88	60	75.54	71.54	75.48	1	0.5	0.33	0.83	86.96
	10:00:00 AM	1	69.08	59.3	60	75.54	71.54	61.75	1	0.5	0.33	0.33	103.32
9/2/2020	9:54:00 AM	1	69.08	67.92	60	75.54	71.54	62.2	1	0	0	1	99.69
9/2/2020	9:48:00 AM	1	69.08 69.08	70.01 59.16	60 60	75.54 75.54	71.54 71.54	73.81	1	0.5	0.33	0.83	90.28 101.31
9/2/2020 9/2/2020	9:42:00 AM 9:36:00 AM	1	69.08	66.29	60	75.54	71.54	62.27 60.89	1	0.5	0.55	0.55	100.89
9/2/2020	9:30:00 AM	1	69.08	71.23	60	75.54	71.54	72.13	1	0.33	0.17	1	87.19
9/2/2020	9:24:00 AM	1	69.08	59.73	60	75.54	71.54	63.8	1	0.67	0.5	0.17	97.73
9/2/2020	9:18:00 AM	1	69.08	64.27	60	75.54	71.54	60.35	1	0	0.5	1	101.3
9/2/2020	9:12:00 AM	1	69.08	72.58	60	75.54	71.54	69.43	1	0	0	1	90.47
9/2/2020	9:06:00 AM	1	69.08	61.74	60	75.54	71.54	67.01	1	0.83	0.5	0.33	91.68
9/2/2020	9:00:00 AM	1	69.08	62.06	60	75.54	71.54	59.37	1	0	0	1	105.35
9/2/2020	8:54:00 AM	1	69.08	72.65	60	75.54	71.54	64.83	1	0	0	1	94.19
9/2/2020	8:48:00 AM	1	68.05	64.62	60	75.54	71.54	71.91	1	0.83	0.67	0.5	86.65
9/2/2020	8:42:00 AM	1	68.05	60.08	60	75.54	71.54	58.74	1	0.17	0	0.67	107.18
9/2/2020	8:36:00 AM	1	68.05	70.16	60	75.54	71.54	62.28	1	0	0	1	96.96
9/2/2020	8:30:00 AM	1	68.05	68.67	60	75.54	71.54	72.28	1	0.5	0.33	0.83	85.65
9/2/2020	8:24:00 AM	1	68.05	59.27	60	75.54	71.54	59.22	1	0.33	0.17	0.5	100.32
9/2/2020	8:18:00 AM	1	68.05	68.17	60	75.54	71.54	60.55	1	0	0	1	96.4
9/2/2020	8:12:00 AM	1	68.05	70.5	60	75.54	71.54	70.66	1	0.33	0.17	1	85.82
9/2/2020	8:06:00 AM	0.83	68.05	59.48	60	75.54	71.54	61.31	1	0.5	0.33	0.33	98.46
9/2/2020	8:00:00 AM	1	68.05	66.06	60	75.54	71.54	59.55	1	0	0	1	99.35
9/2/2020	7:54:00 AM	1	68.05	72.51	60	75.54	71.54	69.4	1	0.17	0	1	87.6
9/2/2020	7:48:00 AM	1	68.05	60.27	60	75.54	71.54	63.69	1	0.83	0.67	0.17	92.22
9/2/2020 9/2/2020	7:42:00 AM 7:36:00 AM	0.83	68.05 68.05	62.52 60.97	60	75.54 75.54	71.54 71.54	58.32 58.63	1	0.33	0	0.67	95.58 95.15
9/2/2020	7:30:00 AM	0	68.05	61.4	60	75.54	71.54	59.79	1	0.33	0	0.67	94.03
9/2/2020	7:24:00 AM	0	68.05	67.27	60	75.54	71.54	59.8	1	0.33	0	1	97.45
9/2/2020	7:18:00 AM	0	67.54	71.29	60	75.54	71.54	71.45	1	0.33	0.17	1	86.45
9/2/2020	7:12:00 AM	0	67.04	59.48	60	75.54	71.54	62.32	1	0.67	0.5	0.17	98.13
9/2/2020	7:06:00 AM	0.83	67.04	65.19	60	75.54	71.54	59.29	1	0	0	1	103.73
9/2/2020	7:00:00 AM	1	67.04	70.63	60	75.54	71.54	71	1	0.33	0.17	1	89.2
9/2/2020	6:54:00 AM	1	67.04	59.65	60	75.54	71.54	61.92	1	0.67	0.5	0.17	95.3
9/2/2020	6:48:00 AM	1	67.04	63.2	60		71.54	59.92	1	0	0	1	94.63
9/2/2020	6:42:00 AM	0.5	67.04	61.43	60	75.54	71.54	58.38	1	0.33	0	0.67	93.49
9/2/2020	6:36:00 AM	0	67.04	60.82	60	75.54	71.54	58.74	1	0.33	0	0.67	90.44
9/2/2020	6:30:00 AM	0	67.04	61.24	60	75.54	71.54	58.57	1	0.33	0	0.67	88.36
9/2/2020	6:24:00 AM	0	67.04	61.43	60	75.54	71.54	58.95	1	0.33	0	0.83	87.72
9/2/2020	6:18:00 AM	0	67.04	62.08	60		71.54	59.03	1	0.17	0	0.83	89.16
9/2/2020	6:12:00 AM	0	67.04	61.49	60		71.54	58.06	1	0.17	0	0.67	91.19
9/2/2020	6:06:00 AM	0	67.04		60		71.54	57.46	1	0.33	0	0.67	90.08
9/2/2020	6:00:00 AM	0	67.04	60.6	60	75.54	71.54	58.84	1	0.17	0	0.67	90.96

1017.2 Ross HP Trend Rm 114.xlsx | Page 7 of 74

9/2/2020	5:54:00 AM	0	67.04	61.1	60	75.54	71.54	59.14	1	0.33	0	0.67	89.75
9/2/2020	5:48:00 AM	0	67.04	62.07	60	75.54	71.54	59.84	1	0.33	0	0.83	89.27
9/2/2020	5:42:00 AM	0	67.04	61.46	60	75.54	71.54	59.23	1	0	0	0.67	90.7
9/2/2020	5:36:00 AM	0	67.04	61.39	60	75.54	71.54	57.59	1	0.33	0	0.67	90.31
9/2/2020	5:30:00 AM	0	67.04	60.76	60	75.54	71.54	58.48	1	0.33	0	0.67	91.73
9/2/2020	5:24:00 AM	0	67.04	61.26	60	75.54	71.54	59.05	1	0.33	0	0.67	89.67
9/2/2020	5:18:00 AM	0	67.04	61.35	60	75.54	71.54	59	1	0.33	0	0.67	88.32
9/2/2020	5:12:00 AM	0	67.04	61.67	60	75.54	71.54	59.43	1	0.17	0	1	88.45
9/2/2020	5:06:00 AM	0	67.04	61.54	60	75.54	71.54	58.87	1	0.17	0	0.67	89.54
9/2/2020	5:00:00 AM	0	67.04	61.41	60	75.54	71.54	58.16	1	0.33	0	0.67	92.77
9/2/2020	4:54:00 AM	0	67.04	60.7	60	75.54	71.54	58.76	1	0.33	0	0.67	92.32
9/2/2020	4:48:00 AM	0	67.04	61.12	60	75.54	71.54	59.45	1	0.17	0	0.67	89.72
9/2/2020	4:42:00 AM	0	67.04	61.43	60	75.54	71.54	59.74	1	0.33	0	0.83	88.44
9/2/2020	4:36:00 AM	0	67.04	61.9	60	75.54	71.54	59.39	1	0.17	0	0.83	90.59
9/2/2020	4:30:00 AM	0	67.04	61.43	60	75.54	71.54	58.34	1	0.17	0	0.67	92.68
9/2/2020	4:24:00 AM	0	67.04	60.84	60	75.54	71.54	58.26	1	0.33	0	0.5	91.34
9/2/2020	4:18:00 AM	0	67.04	60.77	60	75.54	71.54	59.43	1	0.33	0	0.67	90.97
9/2/2020	4:12:00 AM	0	67.04	61.21	60	75.54	71.54	59.36	1	0.33	0	0.67	89.63
9/2/2020	4:06:00 AM	0	67.04	61.83	60	75.54	71.54	59.67	1	0.33	0	0.83	89.18
9/2/2020	4:00:00 AM	0	67.04	61.64	60	75.54	71.54	59.22	1	0	0	0.67	91.47
9/2/2020	3:54:00 AM	0	67.04	61.18	60	75.54	71.54	58.09	1	0.33	0	0.67	91.42
9/2/2020	3:48:00 AM	0	67.04	60.7	60	75.54	71.54	58.86	1	0.33	0	0.67	92.02
9/2/2020	3:42:00 AM	0	67.04	61.06	60	75.54	71.54	59.17	1	0.33	0	0.67	89.84
9/2/2020	3:36:00 AM	0	67.04	61.43	60	75.54	71.54	59.47	1	0.33	0	0.83	87.8
9/2/2020	3:30:00 AM	0	67.04	61.52	60	75.54	71.54	59.7	1	0.17	0	0.83	89.24
9/2/2020	3:24:00 AM	0	67.04	62.06	60	75.54	71.54	58.41	1	0.17	0	0.67	92.32
9/2/2020	3:18:00 AM	0	67.04	61.3	60	75.54	71.54	58.77	1	0.33	0	0.67	91.81
9/2/2020	3:12:00 AM	0	67.04	60.78	60	75.54	71.54	58.87	1	0.33	0	0.67	90.24
9/2/2020	3:06:00 AM	0	67.04	60.97	60	75.54	71.54	59.54	1	0.17	0	0.67	89.94
9/2/2020	3:00:00 AM	0	67.83	61.3	60	75.54	71.54	59.7	1	0.33	0	0.83	89.18
9/2/2020	2:54:00 AM	0	67.83	62.05	60	75.54	71.54	59.15	1	0.17	0	0.83	89.29
9/2/2020	2:48:00 AM	0	67.83	61.52	60	75.54	71.54	58.24	1	0.17	0	0.5	90.79
9/2/2020	2:42:00 AM	0	67.83	60.62	60	75.54	71.54	58.35	1	0.33	0	0.67	91.42
9/2/2020	2:36:00 AM	0	67.83	60.87	60	75.54	71.54	59.85	1	0.33	0	0.67	91.88
9/2/2020	2:30:00 AM	0	67.83	61.32	60	75.54	71.54	59.61	1	0.33	0	0.67	90.15
9/2/2020	2:24:00 AM	0	67.83	61.67	60	75.54	71.54	59.71	1	0.33	0	0.83	89.24
9/2/2020	2:18:00 AM	0	67.83	61.57	60	75.54	71.54	59.47	1	0	0	0.83	90.27
9/2/2020	2:12:00 AM	0	67.83	61.15	60	75.54	71.54	58.43	1	0.33	0	0.67	92.05
9/2/2020	2:06:00 AM	0	67.83	60.87	60	75.54	71.54	59.3	1	0.33	0	0.67	91.87
9/2/2020	2:00:00 AM	0	67.83	61.03	60	75.54	71.54	59.64	1	0.33	0	0.67	91.37
9/2/2020	1:54:00 AM	0	67.83	61.4	60	75.54	71.54	60.07	1	0.33	0	0.83	89.05
9/2/2020	1:48:00 AM	0	67.83	61.6	60	75.54	71.54	60.28	1	0.17	0	0.83	89.28
9/2/2020	1:42:00 AM	0	67.83	61.63	60	75.54	71.54	59.12	1	0.17	0	0.67	91.47
9/2/2020	1:36:00 AM	0	67.83		60		71.54	58.64	1	0.33	0	0.67	94.62
9/2/2020	1:30:00 AM	0	67.83	60.84	60	75.54	71.54	59.47	1	0.33	0	0.67	90.98
9/2/2020	1:24:00 AM	0	67.83		60		71.54	59.48	1	0.33	0	0.67	90.08
9/2/2020	1:18:00 AM	0	67.83	61.63	60	75.54	71.54	60.23	1	0.33	0	0.83	87.73

1017.2 Ross HP Trend Rm 114.xlsx | Page 8 of 74

9/2/2020	1:12:00 AM	0	67.83	61.73	60	75.54	71.54	60	1	0.17	0	0.83	89.33
9/2/2020	1:06:00 AM	0	67.83	61.68	60	75.54	71.54	59.11	1	0.17	0	0.67	92.93
9/2/2020	1:00:00 AM	0	67.83	61.11	60	75.54	71.54	58.79	1	0.33	0	0.67	91.69
9/2/2020	12:54:00 AM	0	67.83	60.58	60	75.54	71.54	59.16	1	0.33	0	0.67	91.83
9/2/2020	12:48:00 AM	0	67.83	61.13	60	75.54	71.54	60.1	1	0.17	0	0.67	90.04
9/2/2020	12:42:00 AM	0	67.83	61.33	60	75.54	71.54	60.44	1	0.33	0	0.83	90.07
9/2/2020	12:36:00 AM	0	67.83	61.81	60	75.54	71.54	60.36	1	0.17	0	0.83	91.78
	12:30:00 AM	0	67.83	61.57	60	75.54	71.54	58.78	1	0.17	0	0.67	91.79
	12:24:00 AM	0	67.83	61.05	60	75.54	71.54	58.73	1	0.33	0	0.67	91.67
	12:18:00 AM	0	67.83	60.86	60	75.54	71.54	59.31	1	0.33	0	0.5	89.52
	12:12:00 AM	0	67.83	61.18	60	75.54	71.54	60.03	1	0.33	0	0.67	89.71
	12:06:00 AM	0	67.83	60.92	60	75.54	71.54	60.06	1	0.17	0	0.83	89.72
	12:00:00 AM	0	67.83	61.85	60	75.54	71.54	60.35	1	0.17	0	0.83	90.96
	11:54:00 PM	0	67.83	61.35	60	75.54	71.54	59.38	1	0.17	0	0.67	92.59
	11:48:00 PM	0	67.83	60.8	60	75.54	71.54	59.12	1	0.33	0	0.67	93.93
	11:42:00 PM	0	67.83	60.81	60	75.54	71.54	59.99	1	0.17	0	0.67	91.3
	11:36:00 PM	0	67.83	60.65	60	75.54	71.54	60.34	1	0.17	0	0.67	90.18
	11:30:00 PM	0	67.83	61.49	60	75.54	71.54	60.44	1	0.33	0	0.83	88.81
			67.83	61.68	60	75.54	71.54	60.08	1	0.33	0	0.83	91.06
	11:24:00 PM 11:18:00 PM	0	67.83	61.58		75.54	71.54	59.05	1	0.17	0	0.67	92.62
		0	67.83	61.15	60		71.54		_			0.67	92.62
	11:12:00 PM 11:06:00 PM	0	67.83	60.69	60	75.54		59.57 59.97	1	0.33	0		92.98
		0	68.52		60	75.54	71.54		1	0.33	- 7	0.5	
	11:00:00 PM	0		61.07	60	75.54	71.54	60.28	1	0.33	0	0.67	89.91
	10:54:00 PM	0	68.86	61.1	60	75.54	71.54	60.66	1	0.33	0	0.83	89.42
	10:48:00 PM	0	68.86	61.78	60	75.54	71.54	60.86	1	0.17	0	0.83	91.91
	10:42:00 PM	0	68.86	61.62	60	75.54	71.54	59.81	1	0.17	0	0.67	94.83
	10:36:00 PM	0	68.86	61.08	60	75.54	71.54	59.48	1	0.33	0	0.67	92.38
	10:30:00 PM	0	68.86	60.71	60	75.54	71.54	59.9	1	0.33	0	0.5	92.46
	10:24:00 PM	0	68.86	60.97	60	75.54	71.54	60.53	1	0.33	0	0.67	91.24
	10:18:00 PM	0	68.86	61.52	60	75.54	71.54	60.84	1	0.33	0	0.83	90.83
	10:12:00 PM	0	68.86	61.73	60	75.54	71.54	60.78	1	0.17	0	0.83	92.38
	10:06:00 PM	0	68.86	61.5	60	75.54	71.54	59.27	1	0.17	0	0.67	92.68
	10:00:00 PM	0	68.86	60.96	60	75.54	71.54	60.01	1	0.33	0	0.67	93.07
9/1/2020	9:54:00 PM	0	68.86	60.72	60	75.54	71.54	60.93	1	0.33	0	0.67	92.75
9/1/2020	9:48:00 PM	0	68.86	61.39	60	75.54	71.54	61.15	1	0.33	0	0.67	92.3
9/1/2020	9:42:00 PM	0	68.86	61.5	60	75.54	71.54	60.76	1	0.33	0	0.83	91.08
9/1/2020	9:36:00 PM	0	68.86	61.74	60	75.54	71.54	60.7	1	0	0	0.83	90.98
9/1/2020	9:30:00 PM	0		61.24	60		71.54	59.69	1	0.33	0	0.67	94.42
9/1/2020	9:24:00 PM	0	68.86		60		71.54	60.33	1	0.33	0	0.67	92.3
9/1/2020	9:18:00 PM	0		61.22	60		71.54	60.62	1	0.33	0	0.67	90.85
9/1/2020	9:12:00 PM	0		61.16	60		71.54	60.8	1	0.33	0	0.67	90.22
9/1/2020	9:06:00 PM	0	68.86	61.72	60		71.54	60.76	1	0.33	0	0.83	90.13
9/1/2020	9:00:00 PM	0		61.78	60		71.54	60.99	1	0	0	0.83	92.91
9/1/2020	8:54:00 PM	0		61.06	60		71.54	59.76	1	0.33	0	0.67	92.69
9/1/2020	8:48:00 PM	0		60.81	60		71.54	60.61	1	0.33	0	0.67	93.94
9/1/2020	8:42:00 PM	0		60.91	60		71.54	60.75	1	0.33	0	0.67	91.93
9/1/2020	8:36:00 PM	0	68.86	61.42	60	75.54	71.54	61.19	1	0.33	0	0.83	90.04

1017.2 Ross HP Trend Rm 114.xlsx | Page 9 of 74

9/1/2020	8:30:00 PM	0	68.86	62.14	60	75.54	71.54	61.47	1	0.17	0	0.83	92.57
9/1/2020	8:24:00 PM	0	68.86	61.6	60	75.54	71.54	60.06	1	0.17	0	0.67	92.96
9/1/2020	8:18:00 PM	0	68.86	61.32	60	75.54	71.54	60.19	1	0.33	0	0.67	94.44
9/1/2020	8:12:00 PM	0	68.86	60.74	60	75.54	71.54	60.34	1	0.33	0	0.67	91.81
9/1/2020	8:06:00 PM	0	69.2	60.83	60	75.54	71.54	61.08	1	0.33	0	0.67	91.24
9/1/2020	8:00:00 PM	0	69.87	61.55	60	75.54	71.54	61.45	1	0.33	0	0.83	91.17
9/1/2020	7:54:00 PM	0	69.87	62.1	60	75.54	71.54	61.33	1	0	0	0.83	93.54
9/1/2020	7:48:00 PM	0	69.87	61.76	60	75.54	71.54	60.29	1	0.17	0	0.67	95.55
9/1/2020	7:42:00 PM	0	69.87	60.72	60	75.54	71.54	60.96	1	0.33	0	0.67	91.66
9/1/2020	7:36:00 PM	0	69.87	60.48	60	75.54	71.54	60.78	1	0.17	0	0.67	95.59
9/1/2020	7:30:00 PM	0	69.87	67.07	60	75.54	71.54	65.13	1	0	0	1	91.81
9/1/2020	7:24:00 PM	0	69.87	60.4	60	75.54	71.54	64.89	1	0.83	0	0.17	88.32
9/1/2020	7:18:00 PM	0	69.87	60.35	60	75.54	71.54	58.83	1	0	0	0.67	96.25
9/1/2020	7:12:00 PM	0	69.87	67.37	60	75.54	71.54	65.87	1	0	0	1	89.49
9/1/2020	7:06:00 PM	0	69.87	60.01	60	75.54	71.54	64.39	1	0.83	0	0.17	91.2
9/1/2020	7:00:00 PM	0	69.87	60.19	60	75.54	71.54	58.74	1	0	0	0.67	100.16
9/1/2020	6:54:00 PM	0	69.87	67.19	60	75.54	71.54	65.57	1	0	0	1	93.09
9/1/2020	6:48:00 PM	0	69.87	60.38	60	75.54	71.54	64.84	1	0.83	0	0.17	92.22
9/1/2020	6:42:00 PM	0	69.87	60.31	60	75.54	71.54	58.83	1	0	0	0.5	101.34
9/1/2020	6:36:00 PM	0	69.87	67.4	60	75.54	71.54	65.49	1	0	0	1	94.05
9/1/2020	6:30:00 PM	0	69.87	60.21	60	75.54	71.54	64.63	1	0.83	0	0.17	92.03
9/1/2020	6:24:00 PM	0	69.87	60.51	60	75.54	71.54	59.01	1	0	0	0.67	101.72
9/1/2020	6:18:00 PM	0	69.87	68.14	60	75.54	71.54	65.31	1	0	0	1	94.47
9/1/2020	6:12:00 PM	0	69.87	60.66	60	75.54	71.54	65.4	1	0.83	0	0.17	89.93
9/1/2020	6:06:00 PM	0	69.87	60.07	60	75.54	71.54	59.38	1	0	0	0.67	102.86
9/1/2020	6:00:00 PM	0	69.87	68.72	60	75.54	71.54	62.71	1	0	0	1	99.27
9/1/2020	5:54:00 PM	0	70.06	61.89	60	75.54	71.54	67.55	1	0.83	0	0.33	84.12
9/1/2020	5:48:00 PM	0	70.1	59.46	60	75.54	71.54	59.82	1	0	0	0.5	95.81
9/1/2020	5:42:00 PM	0	70.1	61.22	60	75.28	71.28	62.12	1	0	0	0.5	89.08
9/1/2020	5:36:00 PM	0	70.95	60.06	60	75.54	71.54	60.62	1	0.17	0	0.67	96.42
9/1/2020	5:30:00 PM	0	71.12	59.02	60	75.54	71.54	60.62	1	0	0	0	92.42
9/1/2020	5:24:00 PM	0.5	71.12	61.16	60	75.54	71.54	61.5	1	0	0	0.83	92.29
9/1/2020	5:18:00 PM	1	71.12	58.93	60	75.54	71.54	61.5	1	0	0	0.33	95.37
9/1/2020	5:12:00 PM	0.83	71.12	61.2	60	75.54	71.54	66.39	0.83	0	0	0.5	74.94
9/1/2020	5:06:00 PM	0	71.12	60.31	60	75.54	71.54	68.48	0	0	0	0	67.47
9/1/2020	5:00:00 PM	0	71.12	60.23	60	75.54	71.54	67.63	0	0	0	0	67.59
9/1/2020	4:54:00 PM	0	71.12	60.17	60	75.54	71.54	67.46	0	0	0	0	67.76
9/1/2020	4:48:00 PM	0	71.12	60.09	60	75.54	71.54	67.46	0	0	0	0	68.04
9/1/2020	4:42:00 PM	0	71.12	60.09	60	75.54	71.54	66.77	0	0	0	0	68.44
9/1/2020	4:36:00 PM	0	71.12	60.09	60	75.54	71.54	66.42	0	0	0	0	69.07
9/1/2020	4:30:00 PM	0	71.12	60.59	60	75.54	71.54	65.72	0	0	0	0	70.07
9/1/2020	4:24:00 PM	0	71.12	60.49	60	75.54	71.54	65.2	0	0	0	0	71.78
9/1/2020	4:18:00 PM	0	71.12	60.31	60	75.54		63.94	0	0	0	0	74.82
9/1/2020	4:12:00 PM	0	71.12	59.82	60	75.54	71.54	62.7	0	0	0	0	80.89
9/1/2020	4:06:00 PM	0		58.95	60	75.54		60.62	0	0	0	0	94.86
9/1/2020	4:00:00 PM	0		65.18	60	75.54		62.19	0.83	0	0	0.83	102.44
9/1/2020	3:54:00 PM	0	71.12	70.53	60	75.54	71.54	74.5	1	0.33	0.17	1	90.01

1017.2 Ross HP Trend Rm 114.xlsx | Page 10 of 74

9/1/2020	3:48:00 PM	0	71.12	59.73	60	75.54	71.54	65.94	1	0.67	0.33	0.17	98.23
9/1/2020	3:42:00 PM	1	71.12	66.11	60	75.54	71.54	62.9	1	0	0	1	98.3
9/1/2020	3:36:00 PM	1	71.12	69.83	60	75.54	71.54	75.61	1	0.33	0.17	1	90.18
9/1/2020	3:30:00 PM	1	71.12	59.4	60	75.54	71.54	64.67	1	0.67	0.17	0.17	102.11
9/1/2020	3:24:00 PM	1	71.12	66.54	60	75.54	71.54	62.99	1	0	0	1	103.94
9/1/2020	3:18:00 PM	1	71.12	64.81	60	75.54	71.54	71.33	1	0.67	0	0.5	89.41
9/1/2020	3:12:00 PM	1	71.12	60.24	60	75.54	71.54	60.53	1	0.17	0	0.67	107.04
9/1/2020	3:06:00 PM	1	71.12	68.05	60	75.54	71.54	66.08	1	0	0	1	95.94
9/1/2020	3:00:00 PM	1	71.12	60.13	60	75.54	71.54	66.86	1	0.83	0	0.17	95.71
9/1/2020	2:54:00 PM	1	71.12	63.89	60	75.54	71.54	61.84	1	0	0	1	103.45
9/1/2020	2:48:00 PM	1	71.12	70.5	60	75.54	71.54	73.83	1	0.17	0	1	91.26
9/1/2020	2:42:00 PM	1	71.12	59.92	60	75.54	71.54	65.78	1	0.67	0.5	0.33	98.26
9/1/2020	2:36:00 PM	1	71.12	65.19	60	75.54	71.54	61.84	1	0	0	1	104.01
9/1/2020	2:30:00 PM	1	71.12	64.96	60	75.54	71.54	69.85	1	0.5	0	0.67	89.48
9/1/2020	2:24:00 PM	1	71.12	60	60	75.54	71.54	61.53	1	0.33	0	0.5	106.86
9/1/2020	2:18:00 PM	1	71.12	69.69	60	75.54	71.54	67.08	1	0	0	1	98.73
9/1/2020	2:12:00 PM	1	71.12	62.78	60	75.54	71.54	72.62	1	0.83	0.33	0.5	89.67
9/1/2020	2:06:00 PM	1	71.12	60.94	60	75.54	71.54	60.88	1	0.17	0	0.67	108.21
9/1/2020	2:00:00 PM	1	71.12	68.33	60	75.54	71.54	67.2	1	0.17	0	1	94.06
9/1/2020	1:54:00 PM	1	71.12	59.63	60	75.54	71.54	65.33	1	0.67	0	0.17	99.28
9/1/2020	1:48:00 PM	1	71.12	65.84	60	75.54	71.54	62.7	1	0	0	0.67	102.19
9/1/2020	1:42:00 PM	1	71.12	64.52	60	75.54	71.54	70.86	1	0.5	0		90.37
9/1/2020	1:36:00 PM	1	71.12 71.12	60.5 67.82	60	75.54 75.54	71.54 71.54	61.06	1	0.17	0	0.67	106.96 94.83
9/1/2020 9/1/2020	1:30:00 PM 1:24:00 PM	1	71.12	59.63	60 60	75.54	71.54	67.17 64.89	1	0.17	0	0.17	97.69
9/1/2020	1:18:00 PM	1	71.12	66.1	60	75.54	71.54	63.48	1	0.67	0	1	99.72
9/1/2020	1:12:00 PM	1	71.12	62.64	60	75.54	71.54	69.99	1	0.67	0	0.5	89.97
9/1/2020	1:06:00 PM	1	71.12	61.91	60	75.54	71.54	61.58	1	0.07	0	0.67	103.56
9/1/2020	1:00:00 PM	1	71.12	65.96	60	75.54	71.54	70.69	1	0.33	0	0.83	88.86
	12:54:00 PM	1	71.12	59.18	60	75.54	71.54	62.05	1	0.55	0	0.33	99.95
	12:48:00 PM	1	71.12	66.9	60	75.54	71.54	67.42	1	0.5	0	1	93
	12:42:00 PM	1	71.12	60.03	60	75.54	71.54	66.36	1	0.83	0	0.17	95.78
	12:36:00 PM	1	71.12	64.86	60	75.54	71.54	62.89	1	0	0	1	101.79
	12:30:00 PM	1	71.12	63.04	60	75.54	71.54	72.26	1	0.67	0	0.5	88.29
	12:24:00 PM	1	71.12	60.62	60	75.54	71.54	60.8	1	0.17	0	0.67	103.06
	12:18:00 PM	1	71.12	66.86	60	75.54	71.54	70.24	1	0.17	0	1	90.52
	12:12:00 PM	1	71.12	58.96	60	75.54	71.54	64.13	1	0.67	0	0.17	99.15
	12:06:00 PM	1		65.82	60	75.54		64.89	1	0	0	1	98.56
	12:00:00 PM	1		61.47	60		71.54	70.63	1	0.83	0	0.33	90.16
	11:54:00 AM	1	71.12	61.8		75.54		61.14	1	0	0	0.83	103.73
	11:48:00 AM	1		65.39		75.54		70.92	1	0.33	0	0.83	90.12
	11:42:00 AM	1	71.12		60	75.54		62.24	1	0.5	0	0.33	102.12
	11:36:00 AM	1	71.12			75.54		67.62	1	0	0	1	93.96
	11:30:00 AM	1		59.87	60		71.54	67.17	1	0.83	0	0.17	94.7
	11:24:00 AM	1		63.78	60		71.54	62.53	1	0	0	1	102.5
	11:18:00 AM	1		63.58	60	75.54		72.08	1	0.67	0	0.5	88.53
9/1/2020	11:12:00 AM	1	71.12	60.26	60	75.54	71.54	61.25	1	0.17	0	0.67	101.59

1017.2 Ross HP Trend Rm 114.xlsx | Page 11 of 74

9/1/2020	11:06:00 AM	1	71.12	66.33	60	75.54	71.54	70.5	1	0.17	0	1	90.39
9/1/2020	11:00:00 AM	1	71.12	59.37	60	75.54	71.54	63.91	1	0.67	0	0.17	98.46
9/1/2020	10:54:00 AM	1	71.12	65.98	60	75.54	71.54	66.13	1	0	0	1	96.18
9/1/2020	10:48:00 AM	1	71.12	60.72	60	75.54	71.54	69.31	1	0.83	0	0.33	91.77
9/1/2020	10:42:00 AM	1	71.12	63.62	60	75.54	71.54	62.28	1	0	0	0.83	99.9
9/1/2020	10:36:00 AM	1	71.12	64.11	60	75.54	71.54	72.28	1	0.5	0	0.67	88.43
9/1/2020	10:30:00 AM	1	71.12	59.65	60	75.54	71.54	61.19	1	0.33	0	0.5	101.67
9/1/2020	10:24:00 AM	1	71.12	67.62	60	75.54	71.54	70.17	1	0.17	0	1	90.3
9/1/2020	10:18:00 AM	1	71.12	59.2	60	75.54	71.54	64.95	1	0.67	0	0.17	95.86
	10:12:00 AM	1	71.12	65.13	60	75.54	71.54	64	1	0	0	1	98.14
	10:06:00 AM	1	71.12	62.11	60	75.54	71.54	71.99	1	0.67	0	0.5	86.78
	10:00:00 AM	1	71.12	60.76	60	75.54	71.54	60.44	1	0.17	0	0.67	97.19
9/1/2020	9:54:00 AM	1	71.12	66.07	60	75.54	71.54	71.94	1	0.33	0	0.83	88.49
9/1/2020	9:48:00 AM	1	71.46	58.53	60	75.54	71.54	63.29	1	0.67	0	0.17	97.9
9/1/2020	9:42:00 AM	1	72.15	63.6	60	75.54	71.54	64.31	1	0	0	1	91.47
9/1/2020	9:36:00 AM	1	72.15	59.08	60	75.54	71.54	62.13	1	0.17	0	0.17	88.75
9/1/2020	9:30:00 AM	1	72.15	62.74	60	75.54	71.54	62.98	1	0	0	0.83	97.06
9/1/2020	9:24:00 AM	1	72.15	62.79	60	75.54	71.54	73.82	1	0.67	0	0.5	85.88
9/1/2020	9:18:00 AM	1	72.15	60.25	60	75.54	71.54	61.76	1	0.17	0	0.5	98.64
9/1/2020	9:12:00 AM	1	72.15	64.5	60	75.54	71.54	74.55	1	0.5	0	0.83	88.3
9/1/2020	9:06:00 AM	1	72.15	58.83	60	75.54	71.54	62.69	1	0.5	0	0.33	93.19
9/1/2020	9:00:00 AM	1	72.15	64.34	60	75.54	71.54	73.99	1	0.33	0	0.83	87.73
9/1/2020	8:54:00 AM	1	72.15	59.11	60	75.54	71.54	63.54	1	0.5	0	0.17	92.27
9/1/2020	8:48:00 AM	1	71.62	64.29	60	75.54	71.54	74.19	1	0.17	0	1	89.36
9/1/2020	8:42:00 AM	1	71.52	58.96	60	75.54	71.54	64.67	1	0.67	0	0.17	92.98
9/1/2020	8:36:00 AM	1	71.52	64.41	60	75.54	71.54	73.26	1	0.17	0	1	88.6
9/1/2020	8:30:00 AM	1	71.52	59.21	60	75.54	71.54	65.31	1	0.67	0	0.17	94.16
9/1/2020	8:24:00 AM	1	71.52	65.37	60	75.54	71.54	74.07	1	0	0	1	87.86
9/1/2020	8:18:00 AM	1	70.5	60.1	60	75.54	71.54	70.08	1	1	0.17	0.33	86.69
9/1/2020	8:12:00 AM	1	70.5	63.72	60	75.54	71.54	65.09	1	0	0	0.83	91.36
9/1/2020	8:06:00 AM	1	70.5	60.1	60	75.54	71.54	70.95	1	0.83	0	0.33	85.69
9/1/2020	8:00:00 AM	1	70.5	62.4	60	75.54	71.54	61.43	1	0	0	0.83	93.07
9/1/2020	7:54:00 AM	1	70.5 70.5	61.93 60.86	60	75.54 75.54	71.54	72.42	1	0.67	0	0.5	84.14
9/1/2020	7:48:00 AM		70.5		60		71.54	59.8	1	0.17	0	-	94.15
9/1/2020	7:42:00 AM	1	70.5	64.12 59.21	60 60	75.54 75.54	71.54 71.54	72.1 60.39	1	0.5	0	0.67	84.46
9/1/2020	7:36:00 AM		70.5		100				1			0.33	94.57
9/1/2020	7:30:00 AM	0.83		65.78	60	75.54	71.54	69.07 62.08	1	0.17	0	1	87.69
9/1/2020	7:24:00 AM	0.67	70.5	59.09 66.03	60	75.54 75.54		65.39	1		0	0.17	94.77
9/1/2020 9/1/2020	7:18:00 AM	1	70.5 70.5		60	75.54			1	0.67	0	0.17	87.85 82.72
	7:12:00 AM	1			60			64.6	1		0	0.17	
9/1/2020	7:06:00 AM 7:00:00 AM	1	71.01 71.52		60	75.54 75.54		59.9 59.92	1	0	0	0.5	86.41 84.09
9/1/2020 9/1/2020	6:54:00 AM	1	71.52		60 60	75.54		64.27	1	0	0	0.67	77.91
9/1/2020	6:48:00 AM	0.17	71.52	61.56	60	75.54		71.22	0	0	0	0.67	66.21
9/1/2020	6:42:00 AM	0.17	71.52		60	75.54		71.22	0	0	0	0	66.21
9/1/2020	6:36:00 AM	0		61.63	60	75.54		71.22	0	0	0	0	66.21
9/1/2020	6:30:00 AM	0		61.59	60	75.54		71.22	0	0	0	0	66.22
3/1/2020	0.30.00 AIVI	U	11.52	01.59	00	13.34	/1.54	11.22	U	U	U	U	00.22

1017.2 Ross HP Trend Rm 114.xlsx | Page 12 of 74

9/1/2020	6:24:00 AM	0	71.52	61.52	60	75.54	71.54	71.22	0	0	0	0	66.26
9/1/2020	6:18:00 AM	0	71.52	61.4	60	75.54	71.54	71.22	0	0	0	0	66.26
9/1/2020	6:12:00 AM	0	71.52	61.32	60	75.54	71.54	71.22	0	0	0	0	66.3
9/1/2020	6:06:00 AM	0	71.52	61.29	60	75.54	71.54	71.22	0	0	0	0	66.36
9/1/2020	6:00:00 AM	0	71.52	61.31	60	75.54	71.54	71.22	0	0	0	0	66.42
9/1/2020	5:54:00 AM	0	71.52	61.3	60	75.54	71.54	71.22	0	0	0	0	66.42
9/1/2020	5:48:00 AM	0	71.52	61.31	60	75.54	71.54	71.22	0	0	0	0	66.48
9/1/2020	5:42:00 AM	0	71.52	61.32	60	75.54	71.54	71.22	0	0	0	0	66.51
9/1/2020	5:36:00 AM	0	71.52	61.35	60	75.54	71.54	71.22	0	0	0	0	66.59
9/1/2020	5:30:00 AM	0	71.52	61.41	60	75.54	71.54	71.22	0	0	0	0	66.6
9/1/2020	5:24:00 AM	0	71.52	61.43	60	75.54	71.54	71.22	0	0	0	0	66.64
9/1/2020	5:18:00 AM	0	71.52	61.47	60	75.54	71.54	71.22	0	0	0	0	66.65
9/1/2020	5:12:00 AM	0	71.52	61.49	60	75.54	71.54	71.22	0	0	0	0	66.67
9/1/2020	5:06:00 AM	0	71.52	61.53	60	75.54	71.54	71.22	0	0	0	0	66.64
9/1/2020	5:00:00 AM	0	71.52	61.55	60	75.54	71.54	71.22	0	0	0	0	66.59
9/1/2020	4:54:00 AM	0	71.52	61.52	60	75.54	71.54	71.22	0	0	0	0	66.59
9/1/2020	4:48:00 AM	0	71.52	61.54	60	75.54	71.54	71.22	0	0	0	0	66.59
9/1/2020	4:42:00 AM	0	71.52	61.53	60	75.54	71.54	71.22	0	0	0	0	66.67
9/1/2020	4:36:00 AM	0	71.52	61.55	60	75.54	71.54	71.22	0	0	0	0	66.68
9/1/2020	4:30:00 AM	0	71.52	61.56	60	75.54	71.54	71.22	0	0	0	0	66.72
9/1/2020	4:24:00 AM	0	71.52	61.57	60	75.54	71.54	71.22	0	0	0	0	66.75
9/1/2020	4:18:00 AM	0	71.52	61.57	60	75.54	71.54	71.22	0	0	0	0	66.76
9/1/2020	4:12:00 AM	0	71.52	61.56	60	75.54	71.54	71.22	0	0	0	0	66.75
9/1/2020	4:06:00 AM	0	71.52	61.59	60	75.54	71.54	71.22	0	0	0	0	66.82
9/1/2020	4:00:00 AM	0	71.52	61.6	60	75.54	71.54	71.22	0	0	0	0	66.82
9/1/2020	3:54:00 AM	0	71.52	61.6	60	75.54	71.54	71.22	0	0	0	0	66.84
9/1/2020	3:48:00 AM	0	71.52	61.59	60	75.54	71.54	71.22	0	0	0	0	66.88
9/1/2020	3:42:00 AM	0	71.52	61.59	60	75.54	71.54	71.22	0	0	0	0	66.91
9/1/2020	3:36:00 AM	0	71.52	61.62	60	75.54	71.54	71.22	0	0	0	0	66.94
9/1/2020	3:30:00 AM	0	71.52	61.63	60	75.54	71.54	71.22	0	0	0	0	66.92
9/1/2020	3:24:00 AM	0	71.52	61.62	60	75.54	71.54	71.22	0	0	0	0	66.91
9/1/2020	3:18:00 AM	0	71.52	61.62	60	75.54	71.54	71.22	0	0	0	0	66.91
9/1/2020	3:12:00 AM	0	71.52	61.62	60	75.54	71.54	71.22	0	0	0	0	66.91
9/1/2020	3:06:00 AM	0	71.52	61.6	60	75.54	71.54	71.22	0	0	0	0	66.91
9/1/2020	3:00:00 AM	0	71.52	61.61	60	75.54	71.54	71.22	0	0	0	0	66.91
9/1/2020	2:54:00 AM	0	71.52	61.62	60	75.54	71.54	71.22	0	0	0	0	66.91
9/1/2020	2:48:00 AM	0	71.52	61.64	60	75.54	71.54	71.22	0	0	0	0	66.94
9/1/2020	2:42:00 AM	0	71.52	61.64	60	75.54	71.54	71.22	0	0	0	0	66.94
9/1/2020	2:36:00 AM	0	71.52	61.6	60	75.54	71.54	71.22	0	0	0	0	66.99
9/1/2020	2:30:00 AM	0	71.52		60		71.54	71.22	0	0	0	0	67.03
9/1/2020	2:24:00 AM	0		61.62	60	75.54	71.54	71.22	0	0	0	0	67.06
9/1/2020	2:18:00 AM	0	71.52		60		71.54	71.22	0	0	0	0	67.06
9/1/2020	2:12:00 AM	0	71.52		60		71.54	71.22	0	0	0	0	67.07
9/1/2020	2:06:00 AM	0	71.52		60		71.54	71.22	0	0	0	0	67.04
9/1/2020	2:00:00 AM	0	71.52		60	75.54		71.22	0	0	0	0	67.06
9/1/2020	1:54:00 AM	0	71.52		60		71.54	71.22	0	0	0	0	67.07
9/1/2020	1:48:00 AM	0	71.52	61.67	60	75.54	71.54	71.22	0	0	0	0	67.07

1017.2 Ross HP Trend Rm 114.xlsx | Page 13 of 74

9/1/2020	1:42:00 AM	0	71.52	61.69	60		71.54	71.22	0	0	0	0	67.09
9/1/2020	1:36:00 AM	0	71.52	61.66	60		71.54	71.22	0	0	0	0	67.15
9/1/2020	1:30:00 AM	0	71.52	61.58	60	75.54	71.54	71.22	0	0	0	0	67.17
9/1/2020	1:24:00 AM	0	71.52	61.6	60	75.54	71.54	71.22	0	0	0	0	67.24
9/1/2020	1:18:00 AM	0	71.52	61.63	60	75.54	71.54	71.22	0	0	0	0	67.31
9/1/2020	1:12:00 AM	0	71.52	61.64	60	75.54	71.54	71.22	0	0	0	0	67.32
9/1/2020	1:06:00 AM	0	71.52	61.64	60	75.54	71.54	71.22	0	0	0	0	67.38
9/1/2020	1:00:00 AM	0	71.52	61.61	60	75.54	71.54	71.22	0	0	0	0	67.46
	12:54:00 AM	0	71.52	61.61	60	75.54	71.54	71.22	0	0	0	0	67.54
	12:48:00 AM	0	71.52	61.66	60	75.54	71.54	71.22	0	0	0	0	67.57
	12:42:00 AM	0	71.52	61.67	60	75.54	71.54	71.22	0	0	0	0	67.62
9/1/2020	12:36:00 AM	0	71.52	61.66	60	75.54	71.54	71.22	0	0	0	0	67.64
	12:30:00 AM	0	71.52	61.66	60	75.54	71.54	71.22	0	0	0	0	67.67
9/1/2020	12:24:00 AM	0	71.52	61.64	60	75.54	71.54	71.22	0	0	0	0	67.69
9/1/2020	12:18:00 AM	0	71.52	61.6	60	75.54	71.54	71.22	0	0	0	0	67.72
9/1/2020	12:12:00 AM	0	71.52	61.62	60	75.54	71.54	71.22	0	0	0	0	67.75
9/1/2020	12:06:00 AM	0	71.52	61.64	60	75.54	71.54	71.22	0	0	0	0	67.77
9/1/2020	12:00:00 AM	0	71.52	61.6	60	75.54	71.54	71.22	0	0	0	0	67.73
8/31/2020	11:54:00 PM	0	71.52	61.61	60	75.54	71.54	71.22	0	0	0	0	67.71
8/31/2020	11:48:00 PM	0	71.52	61.59	60	75.54	71.54	71.22	0	0	0	0	67.71
8/31/2020	11:42:00 PM	0	70.82	61.6	60	75.54	71.54	71.1	0	0	0	0	67.71
8/31/2020	11:36:00 PM	0	70.68	61.59	60	75.54	71.54	71.07	0	0	0	0	67.72
8/31/2020	11:30:00 PM	0	70.68	61.56	60	75.54	71.54	71.07	0	0	0	0	67.76
8/31/2020	11:24:00 PM	0	70.68	61.5	60	75.54	71.54	71.07	0	0	0	0	67.77
8/31/2020	11:18:00 PM	0	70.68	61.47	60	75.54	71.54	71.07	0	0	0	0	67.77
8/31/2020	11:12:00 PM	0	70.68	61.43	60	75.54	71.54	71.07	0	0	0	0	67.82
8/31/2020	11:06:00 PM	0	70.68	61.39	60	75.54	71.54	71.07	0	0	0	0	67.85
8/31/2020	11:00:00 PM	0	70.68	61.38	60	75.54	71.54	71.07	0	0	0	0	67.87
8/31/2020	10:54:00 PM	0	70.68	61.39	60	75.54	71.54	71.07	0	0	0	0	67.93
8/31/2020	10:48:00 PM	0	70.68	61.34	60	75.54	71.54	71.07	0	0	0	0	67.93
8/31/2020	10:42:00 PM	0	70.68	61.26	60	75.54	71.54	71.07	0	0	0	0	67.93
8/31/2020	10:36:00 PM	0	70.68	61.24	60	75.54	71.54	71.07	0	0	0	0	67.95
8/31/2020	10:30:00 PM	0	70.68	61.23	60	75.54	71.54	71.07	0	0	0	0	67.98
8/31/2020	10:24:00 PM	0	70.68	61.22	60	75.54	71.54	71.07	0	0	0	0	68
8/31/2020	10:18:00 PM	0	70.68	61.2	60	75.54	71.54	71.07	0	0	0	0	68.04
8/31/2020	10:12:00 PM	0	70.68	61.15	60	75.54	71.54	71.07	0	0	0	0	68.08
8/31/2020	10:06:00 PM	0	70.68	61.1	60	75.54	71.54	71.07	0	0	0	0	68.08
8/31/2020	10:00:00 PM	0	70.68	61.1	60	75.54	71.54	71.07	0	0	0	0	68.08
8/31/2020	9:54:00 PM	0	70.68	61.03	60	75.54	71.54	71.07	0	0	0	0	68.07
8/31/2020	9:48:00 PM	0	70.68	60.94	60	75.54	71.54	71.07	0	0	0	0	68.04
8/31/2020	9:42:00 PM	0	70.68	60.92	60	75.54	71.54	71.07	0	0	0	0	68
8/31/2020	9:36:00 PM	0	70.68	60.91	60	75.54	71.54	71.07	0	0	0	0	68.01
8/31/2020	9:30:00 PM	0	70.68	60.89	60		71.54	70.37	0	0	0	0	68
8/31/2020	9:24:00 PM	0	70.68	60.85	60	75.54	71.54	70.01	0	0	0	0	68
8/31/2020	9:18:00 PM	0	70.68	60.81	60	75.54	71.54	70.01	0	0	0	0	68
8/31/2020	9:12:00 PM	0	70.68	60.8	60	75.54	71.54	70.01	0	0	0	0	68
8/31/2020	9:06:00 PM	0	70.68	60.73	60		71.54	70.01	0	0	0	0	68

1017.2 Ross HP Trend Rm 114.xlsx | Page 14 of 74

8/31/2020	9:00:00 PM	0	70.68	60.69	60	75.54	71.54	70.01	0	0	0	0	68.06
8/31/2020	8:54:00 PM	0	70.68	60.65	60	75.54	71.54	70.01	0	0	0	0	68.07
8/31/2020	8:48:00 PM	0	70.68	60.65	60	75.54	71.54	70.01	0	0	0	0	68.08
8/31/2020	8:42:00 PM	0	70.68	60.63	60	75.54	71.54	70.01	0	0	0	0	68.08
8/31/2020	8:36:00 PM	0	70.68	60.63	60	75.54	71.54	70.01	0	0	0	0	68.08
8/31/2020	8:30:00 PM	0	70.68	60.55	60	75.54	71.54	70.01	0	0	0	0	68.08
8/31/2020	8:24:00 PM	0	70.68	60.48	60	75.54	71.54	70.01	0	0	0	0	68.08
8/31/2020	8:18:00 PM	0	70.68	60.41	60	75.54	71.54	70.01	0	0	0	0	68.07
8/31/2020	8:12:00 PM	0	70.68	60.32	60	75.54	71.54	70.01	0	0	0	0	68.03
8/31/2020	8:06:00 PM	0	70.68	60.26	60	75.54	71.54	70.01	0	0	0	0	68
8/31/2020	8:00:00 PM	0	70.68	60.22	60	75.54	71.54	70.01	0	0	0	0	68
8/31/2020	7:54:00 PM	0	70.68	60.18	60	75.54	71.54	68.95	0	0	0	0	68.03
8/31/2020	7:48:00 PM	0	70.68	60.13	60	75.54	71.54	68.95	0	0	0	0	68.01
8/31/2020	7:42:00 PM	0	70.68	60.11	60	75.54	71.54	68.95	0	0	0	0	68
8/31/2020	7:36:00 PM	0	70.68	60.12	60	75.54	71.54	68.95	0	0	0	0	68.04
8/31/2020	7:30:00 PM	0	70.68	60.21	60	75.54	71.54	68.95	0	0	0	0	68.06
8/31/2020	7:24:00 PM	0	70.68	60.3	60	75.54	71.54	68.95	0	0	0	0	68.11
8/31/2020	7:18:00 PM	0	70.68	60.2	60	75.54	71.54	67.93	0	0	0	0	68.16
8/31/2020	7:12:00 PM	0	70.68	59.99	60	75.54	71.54	67.93	0	0	0	0	68.28
8/31/2020	7:06:00 PM	0	70.68	59.73	60	75.54	71.54	67.93	0	0	0	0	68.4
8/31/2020	7:00:00 PM	0	70.68	59.68	60	75.54	71.54	67.59	0	0	0	0	68.62
8/31/2020	6:54:00 PM	0	70.68	59.69	60	75.54	71.54	66.91	0	0	0	0	68.93
8/31/2020	6:48:00 PM	0	70.68	59.77	60	75.54	71.54	66.73	0	0	0	0	69.39
8/31/2020	6:42:00 PM	0	70.68	59.41	60	75.54	71.54	65.86	0	0	0	0	70.11
8/31/2020	6:36:00 PM	0	70.68	59.28	60	75.54	71.54	65.33	0	0	0	0	71.35
8/31/2020	6:30:00 PM	0	70.68	59.44	60	75.54	71.54	64.44	0	0	0	0	73.54
8/31/2020	6:24:00 PM	0	70.68	59.62	60	75.54	71.54	63.38	0	0	0	0	77.73
8/31/2020	6:18:00 PM	0	70.68	59.11	60	75.54	71.54	61.84	0	0	0	0	86.95
8/31/2020	6:12:00 PM	0	70.68	60.69	60	75.54	71.54	61.14	0.5	0	0	0.5	104.82
8/31/2020	6:06:00 PM	0	70.68	68.85	60	75.54	71.54	69.02	1	0.17	0	1	95.27
8/31/2020	6:00:00 PM	0	70.68	59.85	60	75.54	71.54	64.57	1	0.67	0	0.17	95.44
8/31/2020	5:54:00 PM	0.5	70.68	60.98	60	75.54	71.54	61.76	1	0	0	0.5	92.72
8/31/2020	5:48:00 PM	1	70.68	59.3	60	75.54	71.54	61.23	1	0	0	0.5	100.26
8/31/2020	5:42:00 PM	0.83	70.68	60.45	60	75.54	71.54	62.1	0.83	0	0	0.17	85.64
8/31/2020	5:36:00 PM	0	70.68	59.61	60	75.54	71.54	60.88	0.33	0	0	0.33	100.44
8/31/2020	5:30:00 PM	0	70.68	66.94	60	75.54	71.54	69.92	1	0	0	1	97.25
8/31/2020	5:24:00 PM	0	70.68	60.54	60	75.54	71.54	66.31	1	0.67	0	0.17	96.94
8/31/2020	5:18:00 PM	0.17	70.68	64.14	60	75.54	71.54	63.59	1	0	0	1	104.14
8/31/2020	5:12:00 PM	1	70.68	65.22	60	75.54	71.54	72.83	1	0.67	0	0.5	91.22
8/31/2020	5:06:00 PM	1	70.68	59.76	60	75.54	71.54	62.02	1	0.17	0	0.67	107.08
8/31/2020	5:00:00 PM	1	70.68	67.2	60	75.54	71.54	70.96	1	0	0	1	97.52
8/31/2020	4:54:00 PM	1	70.68	60.34	60	75.54	71.54	67.2	1	0.83	0	0.17	96.42
8/31/2020	4:48:00 PM	1	70.68	63.57	60	75.54	71.54	63.58	1	0	0	1	106.66
8/31/2020	4:42:00 PM	1	70.68	65.26	60		71.54	73.12	1	0.5	0	0.67	89.99
8/31/2020	4:36:00 PM	1	70.68		60	75.54	71.54	62.37	1	0.17	0	0.5	98.58
8/31/2020	4:30:00 PM	1	70.68		60		71.54	61.84	1	0	0	0.17	91.74
8/31/2020	4:24:00 PM	1	70.68	60.87	60	75.54	71.54	62.53	1	0	0	0.67	93.02

1017.2 Ross HP Trend Rm 114.xlsx | Page 15 of 74

8/31/2020	4:18:00 PM	1	71.69	59.14	60	75.54	71.54	61.84	1	0	0	0.5	98.66
8/31/2020	4:12:00 PM	1	71.69	60.22	60	75.54	71.54	62.53	1	0	0	0.17	90.98
8/31/2020	4:06:00 PM	1	71.69	60.31	60	75.54	71.54	62.87	1	0	0	0.67	95.33
8/31/2020	4:00:00 PM	1	71.69	58.96	60	75.54	71.54	61.84	1	0	0	0.17	91.74
8/31/2020	3:54:00 PM	1	71.69	60.97	60	75.54	71.54	65.53	1	0	0	0.33	75.58
8/31/2020	3:48:00 PM	0	71.69	59.49	60	75.54	71.54	67.8	0	0	0	0	69.12
8/31/2020	3:42:00 PM	0	71.69	59.38	60	75.54	71.54	67.46	0	0	0	0	69.73
8/31/2020	3:36:00 PM	0	71.69	59.34	60	75.54	71.54	66.77	0	0	0	0	70.73
8/31/2020	3:30:00 PM	0	71.69	59.6	60	75.54	71.54	66.25	0	0	0	0	72.42
8/31/2020	3:24:00 PM	0	71.69	59.55	60	75.54	71.54	65.02	0	0	0	0	75.48
8/31/2020	3:18:00 PM	0	71.69	59.32	60	75.54	71.54	63.76	0	0	0	0	81.48
8/31/2020	3:12:00 PM	0	71.69	58.64	60	75.54	71.54	61.67	0	0	0	0	95.72
8/31/2020	3:06:00 PM	0	71.69	65.13	60	75.54	71.54	69.9	1	0	0	1	98.61
8/31/2020	3:00:00 PM	0	71.69	60.72	60	75.54	71.54	67.59	1	0.83	0	0.17	94.72
8/31/2020	2:54:00 PM	0	71.69	63.28	60	75.54	71.54	64.35	1	0	0	1	101.86
8/31/2020	2:48:00 PM	0.67	71.69	60.49	60	75.54	71.54	64.29	1	0.33	0	0.17	87.47
8/31/2020	2:42:00 PM	1	71.69	60.53	60	75.54	71.54	63.91	1	0	0	0.67	107.21
8/31/2020	2:36:00 PM	1	71.81	65.59	60	75.54	71.54	75.48	1	0.33	0	0.83	91.07
8/31/2020	2:30:00 PM	1	71.83	58.88	60	75.54	71.54	63.09	1	0.5	0	0.33	98.09
8/31/2020	2:24:00 PM	1	71.83	60.5	60	75.54	71.54	62.7	1	0	0	0.33	85.72
8/31/2020	2:18:00 PM	1	71.83	60.07	60	75.54	71.54	62.54	1	0	0	0.67	97.49
8/31/2020	2:12:00 PM	1	71.83	64.83	60	75.54	71.54	75.22	1	0.5	0	0.67	88.44
8/31/2020	2:06:00 PM	1	71.83	58.95	60	75.54	71.54	62.59	1	0.33	0	0.33	94.24
8/31/2020	2:00:00 PM	1	71.83	60.34	60	75.54	71.54	62.87	1	0	0	0.33	85.54
8/31/2020	1:54:00 PM	1	71.83	59.02	60	75.54	71.54	62.02	1	0	0	0.5	97.15
8/31/2020	1:48:00 PM	1	71.83	64.86	60	75.54	71.54	76.38	1	0.33	0	0.83	87.85
8/31/2020	1:42:00 PM	1	71.83	58.76	60	75.54	71.54	63.18	1	0.33	0	0.17	94.07
8/31/2020	1:36:00 PM	1	71.83	64.42	60	75.54	71.54	70.7	1	0	0	1	95.95
8/31/2020	1:30:00 PM	1	71.83	60.59	60	75.54	71.54	68.41	1	0.83	0	0.17	90.77
8/31/2020	1:24:00 PM	1	71.83	60.73	60	75.54	71.54	62.27	1	0	0	0.67	88.99
8/31/2020	1:18:00 PM	1	71.83	58.69	60	75.54	71.54	61.93	1	0	0	0.33	97.65
8/31/2020	1:12:00 PM	1	71.83	64.52	60	75.54	71.54	73.9	1	0.17	0	1	94.6
8/31/2020	1:06:00 PM	1	71.83	59.59	60	75.54	71.54	64.52	1	0.67	0	0.17	92.73
8/31/2020	1:00:00 PM	1	71.83	60.73	60	75.54	71.54	63.04	1	0	0	0.5	86.17
8/31/2020	12:54:00 PM	1	71.83	58.85	60	75.54	71.54	62.37	1	0	0	0.5	97.39
8/31/2020	12:48:00 PM	1	71.83	64.41	60	75.54	71.54	76.83	1	0.33	0	0.83	87.86
	12:42:00 PM	1	71.83	58.94	60	75.54	71.54	63.28	1	0.33	0	0.17	93.72
8/31/2020	12:36:00 PM	1	71.83	64.16	60	75.54	71.54	73.72	1	0.17	0	1	91.51
8/31/2020	12:30:00 PM	1	71.83	59.44	60	75.54	71.54	64.84	1	0.67	0	0.17	91.93
8/31/2020	12:24:00 PM	1	71.83	60.78	60	75.54	71.54	62.87	1	0	0	0.5	85.63
8/31/2020	12:18:00 PM	1	71.83	59.19	60	75.54	71.54	62.37	1	0	0	0.33	94.96
8/31/2020	12:12:00 PM	1	71.83	63.95	60	75.54	71.54	77.44	1	0.5	0	0.83	87.07
	12:06:00 PM	1	71.83	58.48	60	75.54	71.54	62.94	1	0.33	0	0.33	92.79
8/31/2020	12:00:00 PM	1	71.32	63.99	60	75.54	71.54	75.34	1	0.17	0	1	89.31
	11:54:00 AM	1	70.81	59.42	60	75.54	71.54	65.14	1	0.67	0	0.17	93.17
	11:48:00 AM	1		64.17	60	75.54	71.54	72.88	1	0.17	0	1	92.33
8/31/2020	11:42:00 AM	1	70.81	59.77	60	75.54	71.54	66.02	1	0.67	0	0.17	94.24



1017.2 Ross HP Trend Rm 114.xlsx | Page 16 of 74

	11:36:00 AM	1	70.81	62.87	60	75.24	71.24	65.3	1	0	0	1	95.29
	11:30:00 AM	1	70.81	59.55	60	75.24	71.24	62.39	1	0.17	0	0.17	84.52
	11:24:00 AM	1	70.81	61.1	60	75.24	71.24	64.09	1	0	0	0.83	96.09
	11:18:00 AM	1	70.81	62.27	60	75.24	71.24	74.36	1	0.67	0	0.5	84.56
	11:12:00 AM	1	70.81	59.67	60	75.24	71.24	61.4	1	0.17	0	0.67	90.75
	11:06:00 AM	1	70.81	58.81	60	75.24	71.24	61.58	1	0	0	0	85.76
	11:00:00 AM	1	70.81	62.18	60	75.24	71.24	68.26	1	0	0	0.83	94.34
	10:54:00 AM	1	70.81	60.66	60	75.24	71.24	71.05	1	0.83	0	0.17	82.69
	10:48:00 AM	1	70.81	61.57	60	75.24	71.24	65.85	1	0	0	0.83	92.84
	10:42:00 AM	1	70.81	61.04	60	75.24	71.24	71.68	1	0.83	0	0.33	83.97
	10:36:00 AM	1	71.83	60.26	60	75.24	71.24	61.57	1	0	0	0.5	88.2
	10:30:00 AM	1	71.83	58.3	60	75.24	71.24	61.24	1	0	0	0.17	89.96
	10:24:00 AM	1	71.83	63.28	60	75.24	71.24	73.91	1	0.17	0	1	87.94
	10:18:00 AM	1	71.83	59.1	60	75.24	71.24	63.88	1	0.5	0	0	86.63
	10:12:00 AM	1	71.83	60.47	60	75.24	71.24	61.93	1	0	0	0.67	86.14
	10:06:00 AM	1	71.83	58.54	60	75.24	71.24	61.58	1	0	0	0.17	89.38
	10:00:00 AM	1	71.83	62.97	60	75.24	71.24	76.64	1	0.33	0	0.83	88.59
8/31/2020	9:54:00 AM	1	71.83	58.88	60	75.24	71.24	62.51	1	0.33	0	0.33	92.51
8/31/2020	9:48:00 AM	1	71.83	60.49	60	75.24	71.24	62.61	1	0	0	0.33	81.3
8/31/2020	9:42:00 AM	1	71.83	58.7	60	75.24	71.24	62.97	1	0	0	0.33	92.43
8/31/2020	9:36:00 AM	1	71.83	62.14	60	75.24	71.24	78.23	1	0.5	0	0.67	84.3
8/31/2020	9:30:00 AM	1	71.83	59.32	60	75.24	71.24	63.44	1	0.17	0	0.5	91.04
8/31/2020	9:24:00 AM	1	71.83	61.27	60	75.24	71.24	68.18	1	0.33	0	0.5	78.87
8/31/2020	9:18:00 AM	1	71.83	58.35	60	75.24	71.24	62.72	1	0	0	0.33	85.31
8/31/2020	9:12:00 AM	1	71.83	62.12	60	75.24	71.24	79.28	1	0.5	0	0.67	86.56
8/31/2020	9:06:00 AM	1	71.83	58.69	60	75.24	71.24	63.71	1	0.33	0	0.5	88.95
8/31/2020	9:00:00 AM	1	71.83	61.99	60	75.24	71.24	78.44	1	0.67	0	0.5	84.83
8/31/2020	8:54:00 AM	1	71.83	59.67	60	75.24	71.24	64.37	1	0.33	0	0.5	90.69
8/31/2020	8:48:00 AM	1	71.83	61.27	60	75.24	71.24	74.54	1	0.83	0	0.33	81.07
8/31/2020	8:42:00 AM	1	71.83	61.14	60	75.24	71.24	67.4	1	0.17	0	0.67	89.64
8/31/2020	8:36:00 AM	1	71.83	59.93	60	75.24	71.24	71.32	1	1	0	0.17	82.96
8/31/2020	8:30:00 AM	1	71.83	61.61	60	75.24	71.24 71.24	69.61	1	0	0	0.83	91.16 81.01
8/31/2020	8:24:00 AM	1	71.83	60.07	60	75.24	71.24	68.8	1	0.83	0	0.17	
8/31/2020	8:18:00 AM	1	71.83	62.37 59.06	60	75.24		73.15	1	0.17	0	1	86.46
8/31/2020 8/31/2020	8:12:00 AM 8:06:00 AM	1	71.83 71.49	63.83	60 60	75.23 75.19	71.23 71.19	66.26 75.73	1	0.83	0	0	81.56 87.68
8/31/2020		1	70.81	60.25	60	75.19	71.19	72.6	1	1	0.83	0.17	78.81
	8:00:00 AM							68.44	1			0.17	90.84
8/31/2020	7:54:00 AM 7:48:00 AM	1	70.81	62.8	60		71.19			0	0.67		
8/31/2020		1	70.81	62.16	60	75.19 75.19	71.19 71.19	78.32	1	0.17	0.67	0.5	77.46
8/31/2020 8/31/2020	7:42:00 AM 7:36:00 AM	0.33	70.81 69.78	61.3 64.52	60	75.64	71.64	62.84 82.63	1	0.67	0.5	0.67	89.27
8/31/2020	7:30:00 AM	0.33	69.78	59.46	60	75.87	71.87	60.6	1	0.33	0.17	0.5	79.37
8/31/2020	7:24:00 AM	0	69.44	65.57	60	75.87	71.87	80.51	1	0.5	0.17	0.83	87.52 83.1
8/31/2020	7:18:00 AM	0.83	68.77	59.02	60	75.87	71.87	61.54	1	0.5	0.33	0.83	87.49
8/31/2020	7:12:00 AM	1	68.77	65.65	60	75.87	71.87	75.51	1	0.17	0.33	1	83.83
8/31/2020	7:06:00 AM	1	68.77	59.67	60	75.87	71.87	66.11	1	0.83	0.67	0.17	84.57
8/31/2020	7:00:00 AM	1	68.43	64.52	60	75.87	71.87	66.32	1	0.83	0.67	1	89.87
0/31/2020	7.00.00 AIVI	1	00.43	04.32	00	15.01	/1.0/	00.32	1	U	U	1	03.07

1017.2 Ross HP Trend Rm 114.xlsx | Page 17 of 74

8/31/2020	6:54:00 AM	1	67.74	61.93	60	75.87	71.87	73.88	1	1	0.67	0.33	80.03
8/31/2020	6:48:00 AM	1	67.74	60.18	60	75.87	71.87	58.62	1	0.17	0	0.67	91.25
8/31/2020		0	67.74	60.55	60	75.87	71.87	59.35	1	0.33	0	0.67	87.4
8/31/2020		0	67.74	60.66	60	75.87	71.87	59.45	1	0.17	0	0.67	89.61
8/31/2020		0	67.74	60.47	60	75.87	71.87	59.68	1	0.33	0	0.67	88.02
8/31/2020		0	67.74	60.59	60	75.87	71.87	59.54	1	0.33	0	0.67	88.21
8/31/2020		0	67.74	60.82	60	75.87	71.87	59.43	1	0.33	0	0.67	87.79
8/31/2020		0	67.74	60.84	60	75.87	71.87	59.89	1	0.33	0	0.67	88.27
8/31/2020		0	67.74	60.68	60	75.87	71.87	59.96	1	0.33	0	0.67	88.05
8/31/2020 8/31/2020		0	67.74	60.95	60	75.87 75.87	71.87 71.87	59.94 60.23	1	0.33	0	0.67	87.77 87.39
8/31/2020		0	67.74 67.74	60.56	60 60	75.87	71.87	59.79	1	0.33	0	0.67	88.07
8/31/2020		0	67.74	60.93	60	75.87	71.87	60.52	1	0.33	0	0.83	88.73
8/31/2020		0	67.74	60.9	60	75.87	71.87	60.19	1	0.33	0	0.67	89
8/31/2020		0	67.63	60.89	60	75.87	71.87	59.57	1	0.17	0	0.67	89.64
8/31/2020		0	67.61	61.03	60	75.87	71.87	60	1	0.33	0	0.67	89.24
8/31/2020		0	68.47	60.79	60	75.87	71.87	59.82	1	0.33	0	0.67	88.14
8/31/2020		0	68.64	60.62	60	75.87	71.87	59.09	1	0.33	0	0.67	88.03
8/31/2020		0	68.64	60.74	60	75.87	71.87	59.71	1	0.33	0	0.67	88.85
8/31/2020		0	68.64	60.68	60	75.87	71.87	59.46	1	0.33	0	0.5	88.23
8/31/2020		0	68.64	60.6	60	75.87	71.87	60.12	1	0.33	0	0.67	89.71
8/31/2020	4:48:00 AM	0	68.64	60.8	60	75.87	71.87	60.16	1	0.33	0	0.67	88.52
8/31/2020	4:42:00 AM	0	68.64	60.8	60	75.87	71.87	60.18	1	0.33	0	0.67	88.89
8/31/2020	4:36:00 AM	0	68.64	60.8	60	75.87	71.87	60	1	0.33	0	0.67	88.13
8/31/2020	4:30:00 AM	0	68.64	61.01	60	75.87	71.87	60.07	1	0.33	0	0.83	88.36
8/31/2020	4:24:00 AM	0	68.64	61.09	60	75.87	71.87	60.33	1	0.17	0	0.83	87.72
8/31/2020		0	68.64	61.01	60	75.87	71.87	60.25	1	0.17	0	0.67	88.64
8/31/2020		0	68.64	60.9	60	75.87	71.87	59.99	1	0.17	0	0.67	88.1
8/31/2020		0	68.64	61	60	75.87	71.87	59.82	1	0.33	0	0.67	88.94
8/31/2020		0	68.64	60.64	60	75.87	71.87	59.67	1	0.33	0	0.67	89.73
8/31/2020		0	68.64	60.58	60	75.87	71.87	60.05	1	0.33	0	0.67	88.92
8/31/2020		0	68.64	60.62	60	75.87	71.87	60.26	1	0.33	0	0.5	89.19
8/31/2020 8/31/2020		0	68.64	60.54	60	75.87	71.87 71.87	60.25	1	0.33	0	0.67	88.83 88.74
		0	68.64 68.64	60.75 61.12	60 60	75.87 75.87	71.87	60.65 60.97	1	0.33	0	0.67	87.55
8/31/2020 8/31/2020	3:24:00 AM	0	68.64	60.99	60	75.87	71.87	60.79	1	0.33	0	0.67	87.44
8/31/2020		0	68.64	61.14	60	75.87	71.87	60.76	1	0.17	0	0.83	88.46
8/31/2020	3:12:00 AM	0	68.64	61.04	60	75.87	71.87	60.51	1	0.17	0	0.67	88.97
8/31/2020		0	68.64	60.93	60	75.87	71.87	59.73	1	0.17	0	0.67	89.84
8/31/2020		0	69.48		60	75.87	71.87	59.65	1	0.33	0	0.67	90.06
8/31/2020		0	69.65		60	75.87	71.87	59.78	1	0.33	0	0.67	91.06
8/31/2020		0	69.65	60.88	60	75.87	71.87	60.73	1	0.33	0	0.67	90.44
8/31/2020		0	69.65	60.98	60	75.87	71.87	61.25	1	0.17	0	0.67	89.09
8/31/2020		0	69.65		60	75.87	71.87	61.26	1	0.33	0	0.83	87.29
8/31/2020	2:30:00 AM	0	69.65	60.35	60	75.87	71.87	60.48	1	0.17	0	0.67	86.37
8/31/2020	2:24:00 AM	0	69.65	63.99	60	75.87	71.87	66.34	1	0	0	0.83	89.98
8/31/2020	2:18:00 AM	0	69.65	60.57	60	75.87	71.87	66.2	1	0.83	0	0.17	81.34

1017.2 Ross HP Trend Rm 114.xlsx | Page 18 of 74

8/31/2020	2:12:00 AM	0	69.65	60.24	60	75.87	71.87	59.55	1	0	0	0.67	91.26
8/31/2020	2:06:00 AM	0	69.65	64.85	60	75.87	71.87	72.74	1	0.33	0	0.83	82.17
8/31/2020	2:00:00 AM	0	69.65	58.84	60	75.87	71.87	60.79	1	0.5	0	0.33	84.09
8/31/2020	1:54:00 AM	0	69.65	62.45	60	75.87	71.87	61.96	1	0	0	0.67	89.35
8/31/2020	1:48:00 AM	0	69.65	62.42	60	75.87	71.87	71.91	1	0.67	0	0.5	81.39
8/31/2020	1:42:00 AM	0	69.65	59	60	75.87	71.87	58.74	1	0.17	0	0.33	89.5
8/31/2020	1:36:00 AM	0	69.65	64.61	60	75.87	71.87	69.6	1	0.17	0	1	86.76
8/31/2020	1:30:00 AM	0	70.17	59.66	60	75.87	71.87	63.28	1	0.67	0	0.17	83.16
8/31/2020	1:24:00 AM	0	70.68	61.04	60	75.87	71.87	60.07	1	0	0	0.67	89.29
8/31/2020	1:18:00 AM	0	70.68	64	60	75.87	71.87	72.12	1	0.5	0	0.67	80.36
8/31/2020	1:12:00 AM	0	70.68	58.54	60	75.87	71.87	59.37	1	0.33	0	0.33	88.86
8/31/2020	1:06:00 AM	0	70.68	63.77	60	75.87	71.87	67.51	1	0	0	0.83	89.9
8/31/2020	1:00:00 AM	0	70.68	60.24	60	75.87	71.87	66.05	1	0.83	0	0.17	81.59
	12:54:00 AM	0	70.68	60.66	60	75.87	71.87	59.71	1	0	0	0.67	88.03
	12:48:00 AM	0	70.68	63.99	60	75.87	71.87	73.19	1	0.5	0	0.67	80.13
	12:42:00 AM	0	70.68	58.7	60	75.87	71.87	59.93	1	0.33	0	0.33	86.22
	12:36:00 AM	0	70.68	63.68	60	75.87	71.87	68.4	1	0.55	0	0.83	88.2
	12:30:00 AM	0	70.68	60.32	60	75.87	71.87	67.26	1	0.83	0	0.17	82
	12:24:00 AM	0	70.68	60.32	60	75.87	71.87	60.35	1	0.00	0	0.67	89.83
	12:18:00 AM	0	70.68	64.11	60	75.87	71.87	73.29	1	0.5	0	0.67	84.19
	12:12:00 AM	0	70.68	58.8	60	75.87	71.87	60.52	1	0.33	0	0.33	86.38
	12:06:00 AM	0	70.68	63.41	60	75.87	71.87	67.44	1	0.55	0	0.83	90.17
	12:00:00 AM	0	70.68	60.34	60	75.87	71.87	66.98	1	0.67	0	0.17	81.12
	11:54:00 PM	0	70.68	60.35	60	75.87	71.87	59.9	1	0.07	0	0.67	91.43
	11:48:00 PM	0	70.68	63.64	60	75.87	71.87	74.11	1	0.5	0	0.67	81.21
	11:42:00 PM	0	70.68	58.82	60	75.87	71.87	60.73	1	0.33	0	0.33	87.42
	11:36:00 PM	0	70.68	62.86	60	75.87	71.87	67.05	1	0.55	0	0.67	91.46
	11:30:00 PM	0	70.68	61.01	60	75.87	71.87	68.19	1	0.83	0	0.17	79.12
	11:24:00 PM	0	70.68	59.7	60	75.87	71.87	60.62	1	0.03	0	0.5	85.18
	11:18:00 PM	0	70.68	64.12	60	75.87	71.87	75.24	1	0.33	0	0.83	82.38
	11:12:00 PM	0	70.68	58.72	60	75.87	71.87	61.16	1	0.33	0	0.33	85.42
	11:06:00 PM	0	70.68	62.06	60	75.87	71.87	63.78	1	0.55	0	0.67	89.62
17 1	11:00:00 PM	0	70.68	61.67	60	75.87	71.87	71.53	1	0.83	0	0.33	78.85
	10:54:00 PM	0	70.68	59.02	60	75.87	71.87	59.74	1	0.03	0	0.33	86.17
	10:48:00 PM	0	70.68	63.77	60	75.87	71.87	73	1	0.33	0	0.83	84.13
	10:42:00 PM	0	70.68	59	60	75.87	71.87	61.42	1	0.33	0	0.17	83.84
	10:36:00 PM	0	70.68	61.59	60	75.87	71.87	63.19	1	0	0	0.67	86.66
	10:30:00 PM	0		61.44	60	75.87	71.87	73.44	1	0.83	0	0.33	81.55
	10:24:00 PM	0		58.83	60	75.87	71.87	59.51	1	0.17	0	0.33	90.55
-	10:18:00 PM	0		63.07	60	75.87	71.87	69.43	1	0.33	0	1	85.61
	10:12:00 PM	0	70.68		60	75.87	71.87	60.81	1	0.33	0	0	82.45
	10:06:00 PM	0	70.68	60.75	60	75.87	71.87	62.71	1	0.55	0	0.67	85.95
	10:00:00 PM	0	70.68	62.6	60	75.87	71.87	75.72	1	0.67	0	0.5	79.04
8/30/2020	9:54:00 PM	0	70.68	58.65	60	75.87	71.87	59.73	1	0.17	0	0.33	86.88
8/30/2020	9:48:00 PM	0	70.68	62.8	60	75.87	71.87	70.72	1	0.17	0	0.83	88.73
8/30/2020	9:42:00 PM	0		59.67	60		71.87	65.13	1	0.67	0	0.17	81.18
8/30/2020	9:36:00 PM	0		59.62	60		71.87	60.79	1	0.07	0	0.5	89.07
3/30/2020	3.30.00 FIVI	U	70.00	33.02	00	13.07	/1.0/	00.79	1	U	U	0.5	05.07

1017.2 Ross HP Trend Rm 114.xlsx | Page 19 of 74

8/30/2020	9:30:00 PM	0	70.68	63.47	60	75.87	71.87	74.4	1	0.5	0	0.83	83.56	
8/30/2020	9:24:00 PM	0	70.68	58.66	60	75.87	71.87	60.4	1	0.33	0	0.17	86.32	
8/30/2020	9:18:00 PM	0	70.68	61.6	60	75.87	71.87	64.91	1	0	0	0.67	91.21	
8/30/2020	9:12:00 PM	0	70.68	61.28	60	75.87	71.87	70.92	1	0.67	0	0.33	77.96	
8/30/2020	9:06:00 PM	0	70.68	58.91	60	75.87	71.87	60.35	1	0	0	0.33	89.8	
8/30/2020	9:00:00 PM	0	70.68	63.41	60	75.87	71.87	73.28	1	0.17	0	1	85.27	
8/30/2020	8:54:00 PM	0	70.68	59.11	60	75.87	71.87	61.97	1	0.5	0	0	83.4	
8/30/2020	8:48:00 PM	0	70.68	60.35	60	75.87	71.87	61.94	1	0	0	0.67	88.84	
8/30/2020	8:42:00 PM	0	70.68	62.9	60	75.87	71.87	75.86	1	0.67	0	0.67	84.43	
8/30/2020	8:36:00 PM	0	70.68	59.5	60	75.87	71.87	60.09	1	0.33	0	0.5	88.5	
8/30/2020	8:30:00 PM	0	70.68	59.63	60	75.87	71.87	60.79	1	0	0	0.17	85.82	
8/30/2020	8:24:00 PM	0	70.27	63.16	60	75.87	71.87	75.08	1	0.33	0	0.83	83.57	
8/30/2020	8:18:00 PM	0	70.19	58.74	60	75.87	71.87	61.44	1	0.33	0	0.17	85.96	
8/30/2020	8:12:00 PM	0	70.19	61.17	60	75.87	71.87	63.59	1	0	0	0.67	88.33	
8/30/2020	8:06:00 PM	0	70.19	61.3	60	75.87	71.87	71.52	1	0.67	0	0.33	77.03	
8/30/2020	8:00:00 PM	0	70.19	58.56	60	75.87	71.87	60.1	1	0	0	0.17	86.93	
8/30/2020	7:54:00 PM	0	70.19	62.8	60	75.87	71.87	71.55	1	0.17	0	1	85.23	
8/30/2020	7:48:00 PM	0	70.19	59.05	60	75.87	71.87	61.24	1	0.33	0	0	83.24	
8/30/2020	7:42:00 PM	0	70.19	60.41	60	75.87	71.87	62.63	1	0	0	0.67	91.16	
8/30/2020	7:36:00 PM	0	70.19	61.94	60	75.87	71.87	73.45	1	0.67	0	0.5	82.47	
8/30/2020	7:30:00 PM	0	70.19	58.65	60	75.87	71.87	60.18	1	0	0	0.33	88.39	
8/30/2020	7:24:00 PM	0	70.19	62.25	60	75.87	71.87	69.41	1	0	0	0.67	87.88	
8/30/2020	7:18:00 PM	0	70.19	59.95	60	75.87	71.87	68.87	1	0.83	0	0.17	84.33	
8/30/2020	7:12:00 PM	0	70.19	60.37	60	75.87	71.87	60.7	1	0	0	0.67	91.17	
8/30/2020	7:06:00 PM	0	70.19	61.51	60	75.87	71.87	64.53	1	0.33	0	0.5	79.52	
8/30/2020	7:00:00 PM	0	70.19	58.46	60	75.87	71.87	60.8	1	0	0	0.17	87.14	
8/30/2020	6:54:00 PM	0	70.19	62.29	60	75.87	71.87	72.42	1	0.17	0	0.83	88.69	
8/30/2020	6:48:00 PM	0	70.36	59.2	60	75.87	71.87	66.31	1	0.83	0	0	86.47	
8/30/2020	6:42:00 PM	0	71.21	60.59 58.58	60 60	75.87	71.87	61.32 60.62	1	0	0	0.5	81.85 84.63	
8/30/2020 8/30/2020	6:36:00 PM 6:30:00 PM	0	71.21	61.64	60	75.87 75.87	71.87 71.87	70.88	1	0	0	0.55	87.75	
8/30/2020	6:24:00 PM	0	71.21	59.46	60	75.87	71.87	68.94	1	0.83	0	0.07	86.8	
8/30/2020	6:18:00 PM	0	71.21	60.49	60	75.87	71.87	61.23	1	0.03	0	0.67	84.23	
8/30/2020	6:12:00 PM	0	71.21	58.75	60	75.87	71.87	61.41	1	0	0	0.33	86.06	
8/30/2020	6:06:00 PM	0	71.21	61.29	60	75.87	71.87	70.94	1	0	0	0.67	89.92	
8/30/2020	6:00:00 PM	0	71.21	59.81	60	75.87	71.87	66.48	1	0.5	0	0.17	83.08	
8/30/2020	5:54:00 PM	0	71.21	60.03	60	75.87	71.87	61.49	1	0.5	0	0.67	88.51	
8/30/2020	5:48:00 PM	0	71.21		60	75.87	71.87	61.32	1	0	0	0	84.21	
8/30/2020	5:42:00 PM	0	71.21		60	75.87	71.87	67.24	1	0	0	0.67	87.39	
8/30/2020	5:36:00 PM	0	70.53		60	75.87	71.87	75.53	1	0.83	0	0.33	80.55	
8/30/2020	5:30:00 PM	0	70.19	59.78	60	75.87	71.87	60.72	1	0	0	0.33	85.92	
8/30/2020	5:24:00 PM	0	70.19	58.28	60	75.87	71.87	60.03	1	0	0	0	88.37	
8/30/2020	5:18:00 PM	0	70.19		60	75.87	71.87	61.75	1	0	0	0.5	82.79	
8/30/2020	5:12:00 PM	0	70.19		60	75.87	71.87	60.71	1	0	0	0.17	85.87	
8/30/2020	5:06:00 PM	0	70.19	61.19	60	75.87	71.87	71.3	1	0	0	0.67	85.18	
8/30/2020	5:00:00 PM	0	70.19		60		71.87	68.24	1	0.83	0	0.17	85.37	
8/30/2020	4:54:00 PM	0	70.19	60.4	60		71.87	61.75	1	0	0	0.5	81.58	
00 x 0 x 0 x 0 x 0 x 0 x 0 x 0 x 0 x 0														

1017.2 Ross HP Trend Rm 114.xlsx | Page 20 of 74

8/30/2020	4:48:00 PM	0	70.19	58.55	60	75.87	71.87	61.58	1	0	0	0.17	86.71	
8/30/2020	4:42:00 PM	0	70.19	61.47	60	75.87	71.87	75.42	1	0.17	0	0.67	87.77	
8/30/2020	4:36:00 PM	0	70.19	59.21	60	75.87	71.87	65.85	1	0.67	0	0.17	90.09	
8/30/2020	4:30:00 PM	0	70.19	60.35	60	75.87	71.87	61.84	1	0	0	0.33	81.5	
8/30/2020	4:24:00 PM	0	70.19	58.4	60	75.87	71.87	61.84	1	0	0	0.33	87.29	
8/30/2020	4:18:00 PM	0	70.19	61.68	60	75.87	71.87	76.96	1	0.33	0	0.67	85.95	
8/30/2020	4:12:00 PM	0	70.19	58.96	60	75.87	71.87	63.45	1	0.5	0	0.17	86.8	
8/30/2020	4:06:00 PM	0	70.19	60.68	60	75.87	71.87	65.69	1	0	0	0.67	88.68	
8/30/2020	4:00:00 PM	0	70.19	59.98	60	75.87	71.87	64.04	1	0.33	0	0.17	77.46	
8/30/2020	3:54:00 PM	0	70.19	58.45	60	75.87	71.87	61.23	1	0	0	0.33	84.28	
8/30/2020	3:48:00 PM	0	70.19	61.71	60	75.87	71.87	77.08	1	0.33	0	0.67	84.51	
8/30/2020	3:42:00 PM	0	70.19	58.99	60	75.87	71.87	62.65	1	0.5	0	0.33	87.61	
8/30/2020	3:36:00 PM	0	70.19	60.85	60	75.87	71.87	64.62	1	0	0	0.67	81.07	
8/30/2020	3:30:00 PM	0	70.19	59.65	60	75.87	71.87	61.67	1	0.17	0	0.17	76.12	
8/30/2020	3:24:00 PM	0	70.19	58.88	60	75.87	71.87	62.19	1	0	0	0.33	85.28	
8/30/2020	3:18:00 PM	0	70.19	61.47	60	75.87	71.87	78.82	1	0.5	0	0.67	84.3	
8/30/2020	3:12:00 PM	0	70.19	59.22	60	75.87	71.87	61.22	1	0.33	0	0.5	88.07	
8/30/2020	3:06:00 PM	0	70.19	59.24	60	75.87	71.87	61.76	1	0	0	0	80.51	
8/30/2020	3:00:00 PM	0	70.19	59.67	60	75.87	71.87	63.65	1	0	0	0.5	88.44	
8/30/2020	2:54:00 PM	0	70.19	60.97	60	75.87	71.87	78.14	1	0.67	0	0.5	82.03	
8/30/2020	2:48:00 PM	0	70.19	59.58	60	75.87	71.87	60.87	1	0.17	0	0.5	86.8	
8/30/2020	2:42:00 PM	0	70.19	58.77	60	75.87	71.87	61.41	1	0	0	0	80.8	
8/30/2020	2:36:00 PM	0	70.19	59.9	60	75.87	71.87	65.59	1	0	0	0.67	88.57	
8/30/2020	2:30:00 PM	0	70.19	60.3	60	75.87	71.87	76.42	1	0.83	0	0.33	81.3	
8/30/2020	2:24:00 PM	0	70.19	60.33	60	75.87	71.87	65.51	1	0.17	0	0.83	85.52	
8/30/2020	2:18:00 PM	0	70.19	59.29	60	75.87	71.87	61.67	1	0.17	0	0	81.06	
8/30/2020	2:12:00 PM	0	70.19	59.39 61.2	60	75.87	71.87	63.39 78.92	1	0.67	0	0.5	86.16 80	
8/30/2020 8/30/2020	2:06:00 PM 2:00:00 PM	0	70.19 70.19	58.85	60 60	75.87 75.87	71.87 71.87	60.53	1	0.67	0	0.5	84.6	
8/30/2020	1:54:00 PM	0	70.19	61.22	60	75.87	71.87	66.33	1	0.17	0	0.53	82.14	
8/30/2020	1:48:00 PM	0	70.19	58.53	60	75.87	71.87	60.88	1	0.33	0	0.07	82.27	
8/30/2020	1:42:00 PM	0	70.19	60.55	60	75.87	71.87	68.13	1	0	0	0.67	86.43	
8/30/2020	1:36:00 PM	0	70.19	59.9	60	75.87	71.87	74.4	1	0.83	0	0.33	82.1	
8/30/2020	1:30:00 PM	0	70.19	59.55	60	75.87	71.87	61.3	1	0.03	0	0.5	86.74	
8/30/2020	1:24:00 PM	0	70.19	60.9	60	75.87	71.87	66.08	1	0.33	0	0.5	77.74	
8/30/2020	1:18:00 PM	0	70.19	58.46	60	75.87	71.87	61.23	1	0	0	0.33	84.35	
8/30/2020	1:12:00 PM	0	70.19	60.94	60	75.87	71.87	73.56	1	0.17	0	0.67	83.14	
8/30/2020	1:06:00 PM	0		59.58	60		71.87	65.47	1	0.5	0	0	78.89	
8/30/2020	1:00:00 PM	0		59.42	60	75.87		62.3	1	0	0	0.5	84.2	
	12:54:00 PM	0		61.07	60	75.87	71.87	73.11	1	0.67	0	0.5	75.17	
	12:48:00 PM	0	70.19		60		71.87	60.8	1	0	0	0.17	81	
	12:42:00 PM	0		61.45	60		71.87	74.16	1	0.17	0	0.83	84.08	
	12:36:00 PM	0		59.25		75.87		63.98	1	0.67	0	0.17	85.95	
8/30/2020	12:30:00 PM	0	70.19		60		71.87	65.28	1	0	0	0.67	84.29	
8/30/2020	12:24:00 PM	0	70.19	59.7	60	75.87		62.56	1	0.33	0	0.17	78	
	12:18:00 PM	0		58.68	60	75.87		61.83	1	0	0	0.33	87.59	
8/30/2020	12:12:00 PM	0	70.19	61.71	60	75.87	71.87	76.43	1	0.5	0	0.67	79.15	

1017.2 Ross HP Trend Rm 114.xlsx | Page 21 of 74

8/30/2020	12:06:00 PM	0	70.19	58.67	60	75.87	71.87	60.79	1	0.17	0	0.17	83.81	
8/30/2020	12:00:00 PM	0	70.19	60.62	60	75.87	71.87	67.13	1	0	0	0.67	84.73	
8/30/2020	11:54:00 AM	0	70.19	60.21	60	75.87	71.87	67.78	1	0.67	0	0.17	77.78	
8/30/2020	11:48:00 AM	0	70.19	58.72	60	75.87	71.87	61.23	1	0	0	0.33	85.17	
8/30/2020	11:42:00 AM	0	70.19	61.66	60	75.87	71.87	74.8	1	0.33	0	0.83	81.5	
8/30/2020	11:36:00 AM	0	70.19	58.63	60	75.87	71.87	60.79	1	0.17	0	0.17	84.5	
8/30/2020	11:30:00 AM	0	70.19	60.85	60	75.87	71.87	68.09	1	0	0	0.67	87.99	
8/30/2020	11:24:00 AM	0	70.19	59.93	60	75.87	71.87	69.99	1	0.83	0	0.17	82.58	
8/30/2020	11:18:00 AM	0	70.52	60.38	60	75.87	71.87	62.13	1	0	0	0.67	85.96	
8/30/2020	11:12:00 AM	0	70.68	60.5	60	75.87	71.87	64.62	1	0.33	0	0.33	74.08	
	11:06:00 AM	0	70.68	58.4	60	75.87	71.87	60.88	1	0	0	0.33	83.35	
8/30/2020	11:00:00 AM	0	70.68	61.81	60	75.87	71.87	76.18	1	0.33	0	0.67	81	
8/30/2020	10:54:00 AM	0	70.68	58.73	60	75.87	71.87	62.38	1	0.5	0	0.17	82.39	
	10:48:00 AM	0	70.68	60.63	60	75.87	71.87	66.32	1	0	0	0.67	84.47	
8/30/2020	10:42:00 AM	0	70.68	60.15	60	75.87	71.87	66.82	1	0.5	0	0.17	75.29	
	10:36:00 AM	0	70.68	58.59	60	75.87	71.87	60.62	1	0	0	0.17	83.71	
	10:30:00 AM	0	70.68	61.96	60	75.87	71.87	76.41	1	0.33	0	0.83	81.4	
	10:24:00 AM	0	70.68	58.9	60	75.87	71.87	61.26	1	0.33	0	0.17	81.08	
	10:18:00 AM	0	70.68	60.79	60	75.87	71.87	67.3	1	0	0	0.67	83.06	
	10:12:00 AM	0	70.68	60	60	75.87	71.87	66.95	1	0.67	0	0.17	76.29	
	10:06:00 AM	0	70.68	58.87	60	75.87	71.87	60.97	1	0	0	0.33	86.43	
	10:00:00 AM	0	70.68	62.04	60	75.87	71.87	76.64	1	0.33	0	0.83	81.99	
8/30/2020	9:54:00 AM	0	70.68	58.64	60	75.87	71.87	60.9	1	0.33	0	0.17	82.57	
8/30/2020	9:48:00 AM	0	70.68	60.71	60	75.87	71.87	66.19	1	0	0	0.67	88.2	
8/30/2020	9:42:00 AM	0	70.68	60.1	60	75.87	71.87	67.54	1	0.67	0	0.33	75.55	
8/30/2020	9:36:00 AM	0	70.68	58.78	60	75.87	71.87	61.06	1	0	0	0.33	86.69	
8/30/2020	9:30:00 AM	0	70.68	61.93	60	75.87	71.87	75.99	1	0.33	0	0.83	82.21	
8/30/2020	9:24:00 AM	0	70.68	58.74	60	75.87	71.87	60.99	1	0.33	0	0	85.2	
8/30/2020	9:18:00 AM	0	70.68 70.68	60.68	60	75.87	71.87	65.72 69.31	1	0.5	0	0.67	86.26 74.97	
8/30/2020 8/30/2020	9:12:00 AM 9:06:00 AM	0	70.68	58.59	60 60	75.87 75.87	71.87 71.87	60.88	1	0.5	0	0.33	82.25	
8/30/2020	9:00:00 AM	0	70.68	61.92	60	75.87	71.87	75.72	1	0.33	0	0.17	81.92	
8/30/2020	8:54:00 AM	0	70.68	58.64	60	75.87	71.87	61.25	1	0.33	0	0.03	82.46	
8/30/2020	8:48:00 AM	0	70.68	60.64	60	75.87	71.87	64.78	1	0.33	0	0.67	83.68	
8/30/2020	8:42:00 AM	0	70.68	60.45	60	75.87	71.87	70.92	1	0.67	0	0.33	73.11	
8/30/2020	8:36:00 AM	0	70.68	58.64	60	75.87	71.87	60.71	1	0.07	0	0.17	81.04	
8/30/2020	8:30:00 AM	0	70.68	62.11	60	75.87	71.87	76.06	1	0.33	0	0.83	81.81	
8/30/2020	8:24:00 AM	0	70.68	58.66	60	75.87	71.87	61.13	1	0.33	0	0.17	82.03	
8/30/2020	8:18:00 AM	0	70.68	60.78	60	75.87	71.87	66.87	1	0	0	0.67	83.81	
8/30/2020	8:12:00 AM	0	70.68		60	75.87	71.87	66.76	1	0.67	0	0.17	74.32	
8/30/2020	8:06:00 AM	0	70.68		60	75.87	71.87	61.14	1	0	0	0.33	83.98	
8/30/2020	8:00:00 AM	0	70.68		60	75.87	71.87	76.3	1	0.5	0	0.67	78.65	
8/30/2020	7:54:00 AM	0		58.67	60	75.87	71.87	60.41	1	0.17	0	0.17	81.51	
8/30/2020	7:48:00 AM	0	70.68		60	75.87	71.87	68.72	1	0	0	0.67	83.97	
8/30/2020	7:42:00 AM	0	70.68		60	75.87	71.87	63.89	1	0.5	0	0.17	77.3	
8/30/2020	7:36:00 AM	0		59.63	60		71.87	61.94	1	0	0	0.5	83.85	
8/30/2020	7:30:00 AM	0	70.68	61.74	60		71.87	75.89	1	0.67	0	0.67	76.31	
Service Control of the State of State o														

1017.2 Ross HP Trend Rm 114.xlsx | Page 22 of 74

8/30/2020	7:24:00 AM	0	70.68	58.37	60	75.87	71.87	59.83	1	0.17	0	0.33	81.12
8/30/2020	7:18:00 AM	0	70.68	61.55	60	75.87	71.87	71.65	1	0.17	0	0.67	81.93
8/30/2020	7:12:00 AM	0	70.68	59.33	60	75.87	71.87	64.31	1	0.5	0	0	77.46
8/30/2020	7:06:00 AM	0	70.68	60.43	60	75.87	71.87	62.46	1	0	0	0.5	86.54
8/30/2020	7:00:00 AM	0	70.68	60.97	60	75.87	71.87	72.65	1	0.5	0	0.5	76.06
8/30/2020	6:54:00 AM	0	70.68	58.45	60	75.87	71.87	59.99	1	0	0	0.17	84.26
8/30/2020	6:48:00 AM	0	70.68	62.1	60	75.87	71.87	73.06	1	0.17	0	0.83	82.7
8/30/2020	6:42:00 AM	0	70.68	59.09	60	75.87	71.87	64.27	1	0.5	0	0	76.98
8/30/2020	6:36:00 AM	0	70.68	60.18	60	75.87	71.87	61.76	1	0	0	0.5	86.31
8/30/2020	6:30:00 AM	0	70.68	61.6	60	75.87	71.87	74.68	1	0.67	0	0.5	77.43
8/30/2020	6:24:00 AM	0	70.68	58.42	60	75.87	71.87	59.82	1	0	0	0.17	85.55
8/30/2020	6:18:00 AM	0	70.68	62.22	60	75.87	71.87	71.5	1	0.17	0	0.83	84.2
8/30/2020	6:12:00 AM	0	70.68	59.07	60	75.87	71.87	63.73	1	0.5	0	0	81.07
8/30/2020	6:06:00 AM	0	70.68	60.46	60	75.87	71.87	61.76	1	0	0	0.5	85.73
8/30/2020	6:00:00 AM	0	70.68	61.67	60	75.87	71.87	74.53	1	0.67	0	0.5	78.48
8/30/2020	5:54:00 AM	0	70.68	58.49	60	75.87	71.87	59.82	1	0	0	0.17	87.43
8/30/2020	5:48:00 AM	0	70.68	62.56	60	75.87	71.87	71.71	1	0.17	0	0.83	83.71
8/30/2020	5:42:00 AM	0	70.68	58.93	60	75.87	71.87	63.81	1	0.5	0	0	80.59
8/30/2020	5:36:00 AM	0	70.68	60.84	60	75.87	71.87	62.01	1	0	0	0.67	89.09
8/30/2020	5:30:00 AM	0	70.68	61.46	60	75.87	71.87	72.31	1	0.67	0	0.5	75.72
8/30/2020	5:24:00 AM	0	70.68	58.58	60	75.87	71.87	59.51	1	0	0	0.33	83.07
8/30/2020	5:18:00 AM	0	70.68	62.82	60	75.87	71.87	71.71	1	0.17	0	0.83	83.45
8/30/2020	5:12:00 AM	0	70.68	59.05	60	75.87	71.87	64.28	1	0.5	0	0	80.17
8/30/2020	5:06:00 AM	0	70.68	60.55	60	75.87	71.87	61.23	1	0	0	0.5	87.25
8/30/2020	5:00:00 AM	0	70.68	62.36	60	75.87	71.87	74.52	1	0.67	0	0.67	78.59
8/30/2020	4:54:00 AM	0	70.68	58.68	60	75.87	71.87	59.73	1	0.17	0	0.33	85.27
8/30/2020	4:48:00 AM	0	70.68	62.95	60	75.87	71.87	70.49	1	0.17	0	0.83	84.86
8/30/2020	4:42:00 AM	0	70.68	59.12	60	75.87	71.87	64.09	1	0.67	0	0	83.3
8/30/2020	4:36:00 AM	0	70.68	60.76	60	75.87	71.87	61.05	1	0	0	0.67	88.28
8/30/2020	4:30:00 AM	0	70.68	62	60	75.87	71.87	73.59	1	0.67	0	0.5	77.82
8/30/2020	4:24:00 AM	0	70.68	58.55	60	75.87	71.87	59.47	1	0	0	0.33	85.95
8/30/2020	4:18:00 AM	0	70.68	63.1	60	75.87	71.87	69.17	1	0	0	0.83	86.19
8/30/2020	4:12:00 AM	0	70.68	59.69	60	75.87	71.87	65.89	1	0.67	0	0.17	79.18
8/30/2020	4:06:00 AM	0	70.68	60.1	60	75.87	71.87	60.19	1	0	0	0.5	88.96
8/30/2020	4:00:00 AM	0	70.68	63.25	60	75.87	71.87	74.15	1	0.5	0	0.67	79.83
8/30/2020	3:54:00 AM	0	70.68	58.63	60	75.87	71.87	60.21	1	0.17	0	0.17	84.49
8/30/2020	3:48:00 AM	0	70.68	61.97	60	75.87	71.87	63.89	1	0	0	0.67	88.48
8/30/2020	3:42:00 AM	0	70.68	61.01	60	75.87	71.87	73.18	1	0.83	0	0.33	75.8
8/30/2020	3:36:00 AM	0	70.68	59.01	60	75.87	71.87	59.65	1	0	0	0.33	88.17
8/30/2020	3:30:00 AM	0	70.68	63.63	60	75.87	71.87	72.24	1	0.17	0	1	83.9
8/30/2020	3:24:00 AM	0	70.68	58.95	60	75.87	71.87	61.84	1	0.5	0	0	80.67
8/30/2020	3:18:00 AM	0	70.68	60.92	60	75.87	71.87	60.96	1	0	0	0.67	86.5
8/30/2020	3:12:00 AM	0	70.68	62.57	60	75.87	71.87	74.44	1	0.67	0	0.67	78.97
8/30/2020	3:06:00 AM	0	70.68	58.61	60	75.87	71.87	59.51	1	0.17	0	0.33	87.29
8/30/2020	3:00:00 AM	0	70.68	63.17	60	75.87	71.87	68.49	1	0	0	0.83	86.8
8/30/2020	2:54:00 AM	0	70.68	59.74	60	75.87	71.87	66.66	1	0.67	0	0.17	77
8/30/2020	2:48:00 AM	0	70.68	59.74	60	75.87	71.87	60.09	1	0	0	0.5	91.01

1017.2 Ross HP Trend Rm 114.xlsx | Page 23 of 74

8/30/2020	2:42:00 AM	0	70.68	63.56	60	75.87	71.87	73.54	1	0.33	0	0.83	83.61
8/30/2020	2:36:00 AM	0	70.68	58.72	60	75.87	71.87	60.78	1	0.33	0	0.17	86.5
8/30/2020	2:30:00 AM	0	70.68	62.17	60	75.87	71.87	63.01	1	0	0	0.67	90.98
8/30/2020	2:24:00 AM	0	70.68	61.38	60	75.87	71.87	70.59	1	0.67	0	0.33	75.99
8/30/2020	2:18:00 AM	0	70.68	58.84	60	75.87	71.87	59.64	1	0	0	0.17	89.1
8/30/2020	2:12:00 AM	0	70.35	63.98	60	75.87	71.87	71.36	1	0.17	0	1	89.14
8/30/2020	2:06:00 AM	0	70.19	59.54	60	75.87	71.87	63.86	1	0.5	0	0	81.51
8/30/2020	2:00:00 AM	0	70.19	59.93	60	75.87	71.87	60.52	1	0	0	0.67	89.27
8/30/2020	1:54:00 AM	0	70.19	63.83	60	75.87	71.87	74.39	1	0.5	0	0.67	83.59
8/30/2020	1:48:00 AM	0	70.19	58.67	60	75.87	71.87	60.28	1	0.33	0	0.33	86.86
8/30/2020	1:42:00 AM	0	70.19	62.73	60	75.87	71.87	66.27	1	0	0	0.83	93.52
8/30/2020	1:36:00 AM	0	70.19	60.26	60	75.87	71.87	63.67	1	0.5	0	0.17	79.19
8/30/2020	1:30:00 AM	0	70.19	59.37	60	75.87	71.87	60.18	1	0	0	0.5	89.51
8/30/2020	1:24:00 AM	0	70.19	63.97	60	75.87	71.87	73.68	1	0.33	0	0.83	83.62
8/30/2020	1:18:00 AM	0	70.19	58.7	60	75.87	71.87	61.25	1	0.33	0	0.17	85.15
8/30/2020	1:12:00 AM	0	70.19	61.08	60	75.87	71.87	61.93	1	0	0	0.67	91.37
8/30/2020	1:06:00 AM	0	70.19	62.96	60	75.87	71.87	74.11	1	0.67	0	0.5	81.84
8/30/2020	1:00:00 AM	0	70.19	58.63	60	75.87	71.87	59.51	1	0.17	0	0.33	87.85
	12:54:00 AM	0	70.19	63.07	60	75.87	71.87	67.36	1	0	0	0.83	91.78
	12:48:00 AM	0	70.19	60.58	60	75.87	71.87	65.06	1	0.67	0	0.17	78.5
	12:42:00 AM	0	70.19	59.37	60	75.87	71.87	59.65	1	0	0	0.5	89.31
	12:36:00 AM	0	70.19	64.3	60	75.87	71.87	72.77	1	0.33	0	0.83	86.45
	12:30:00 AM	0	70.19	58.88	60	75.87	71.87	61.59	1	0.33	0	0.17	85.22
	12:24:00 AM	0	70.19	61.02	60	75.87	71.87	61.05	1	0	0	0.67	91.98
	12:18:00 AM	0	70.19	63.5	60	75.87	71.87	73.23	1	0.67	0	0.5	81.55
	12:12:00 AM	0	70.19	58.57	60	75.87	71.87	59.29	1	0.17	0	0.33	87.6
	12:06:00 AM	0	70.19	63.35	60	75.87	71.87	66.53	1	0	0	0.83	93.12
	12:00:00 AM	0	70.19	60.7	60	75.87	71.87	65.44	1	0.67	0	0.17	77.72
	11:54:00 PM	0	70.19	58.89	60	75.87	71.87	59.67	1	0	0	0.33	91.61
	11:48:00 PM	0	70.19	64.32	60	75.87	71.87	71.67	1	0.17	0	1	85.75
	11:42:00 PM	0	70.19	59.31	60	75.87	71.87	62.02	1	0.5	0	0	83.47
	11:36:00 PM	0	70.19	59.91	60	75.87	71.87	60.19	1	0	0	0.5	93.23
	11:30:00 PM	0	70.19	64.37	60	75.87	71.87	73.23	1	0.33	0	0.83	83.68
8/29/2020	11:24:00 PM	0	70.19	58.63	60	75.87	71.87	60.81	1	0.33	0	0	85.65
8/29/2020	11:18:00 PM	0	70.19	60.58	60	75.87	71.87	60.97	1	0	0	0.67	90
8/29/2020	11:12:00 PM	0	70.19	63.84	60	75.87	71.87	74.15	1	0.5	0	0.67	85.81
8/29/2020	11:06:00 PM	0	70.19	58.67	60	75.87	71.87	60.34	1	0.33	0	0.33	91.8
	11:00:00 PM	0	70.19	62.35	60	75.87	71.87	63.51	1	0	0	0.67	95.88
	10:54:00 PM	0		60.83	60	75.87	71.87	64.56	1	0.5	0	0.33	79.66
	10:48:00 PM	0		59.02	60	75.87	71.87	59.67	1	0	0	0.33	91.34
	10:42:00 PM	0	70.19	64.3	60	75.87	71.87	70.46	1	0.17	0	1	88.64
	10:36:00 PM	0	70.19		60		71.87	63.34	1	0.5	0	0	82.61
	10:30:00 PM	0		59.73	60	75.87		59.82	1	0	0	0.5	92.2
	10:24:00 PM	0	70.19		60	75.87	71.87	71.29	1	0.33	0	0.83	85.88
	10:18:00 PM	0		58.83	60		71.87	60.75	1	0.33	0	0	84.76
	10:12:00 PM	0		60.85	60	75.87		60.52	1	0	0	0.67	90.83
	10:06:00 PM	0		64.04	60	75.87		74.02	1	0.5	0	0.67	82.83
		100	1927 (1931)	a the transfer	0000000	2020 mm	120 10 10 10	Section 19 and 19	63,53			0.000	0.0000000000000000000000000000000000000

1017.2 Ross HP Trend Rm 114.xlsx | Page 24 of 74

	10:00:00 PM	0	70.19	58.59	60	75.87	71.87	59.63	1	0.33	0	0.33	88.86
8/29/2020	9:54:00 PM	0	70.19	62.58	60	75.87	71.87	62.09	1	0	0	0.83	92.55
8/29/2020	9:48:00 PM	0	70.19	59.89	60	75.87	71.87	60.9	1	0.17	0	0.17	82.33
8/29/2020	9:42:00 PM	0	70.19	58.95	60	75.87	71.87	60.19	1	0	0	0.17	95.92
8/29/2020	9:36:00 PM	0	70.19	64.84	60	75.87	71.87	71.71	1	0.17	0	1	90.15
8/29/2020	9:30:00 PM	0	70.53	59.49	60	75.87	71.87	65.24	1	0.67	0	0	89.04
8/29/2020	9:24:00 PM	0	71.21	60.38	60	75.87	71.87	60.53	1	0	0	0.67	89.49
8/29/2020	9:18:00 PM	0	71.21	59.23	60	75.87	71.87	60.18	1	0	0	0	84.78
8/29/2020	9:12:00 PM	0	71.21	60.05	60	75.87	71.87	60.71	1	0	0	0.5	92.19
8/29/2020	9:06:00 PM	0	71.21	64.57	60	75.87	71.87	73.19	1	0.33	0	0.83	85.84
8/29/2020	9:00:00 PM	0	71.21	58.71	60	75.87	71.87	61.31	1	0.33	0	0.17	91.48
8/29/2020	8:54:00 PM	0	71.21	60.44	60	75.87	71.87	60.62	1	0	0	0.33	87.03
8/29/2020	8:48:00 PM	0	71.21	62.2	60	75.87	71.87	62.19	1	0	0	0.67	94.9
8/29/2020	8:42:00 PM	0	71.21	62.77	60	75.87	71.87	72.75	1	0.67	0	0.5	80.61
8/29/2020	8:36:00 PM	0	71.21	58.79	60	75.87	71.87	59.54	1	0	0	0.5	91.03
8/29/2020	8:30:00 PM	0	71.21	60.58	60	75.87	71.87	60.8	1	0	0	0.33	85.38
8/29/2020	8:24:00 PM	0	71.21	58.65	60	75.87	71.87	60.1	1	0	0	0.17	90.61
8/29/2020	8:18:00 PM	0	71.21	61.87	60	75.87	71.87	61.85	1	0	0	0.67	93.99
8/29/2020	8:12:00 PM	0	71.21	63.42	60	75.87	71.87	74.64	1	0.67	0	0.67	85.97
8/29/2020	8:06:00 PM	0	71.21	59.13	60	75.87	71.87	60.75	1	0.33	0	0.5	93.95
8/29/2020	8:00:00 PM	0	71.21	59.21	60	75.87	71.87	60.88	1	0	0	0	84.82
8/29/2020	7:54:00 PM	0	71.21	59.33	60	75.87	71.87	60.01	1	0	0	0.5	92.75
8/29/2020	7:48:00 PM	0	71.21	60.36	60	75.87	71.87	61.24	1	0	0	0.33	85.41
8/29/2020	7:42:00 PM	0	71.21	58.88	60	75.87	71.87	61.06	1	0	0	0.33	96.22
8/29/2020	7:36:00 PM	0	71.21	64.82	60	75.87	71.87	69.29	1	0	0	1	94.19
8/29/2020	7:30:00 PM	0	71.21	59.69	60	75.87	71.87	68.16	1	0.83	0	0.17	87.89
8/29/2020	7:24:00 PM	0	71.21	60.38	60	75.87	71.87	61.58	1	0	0	0.5	86.52
8/29/2020	7:18:00 PM	0	71.55	58.92	60	75.87	71.87	60.71	1	0	0	0.33	92.91
8/29/2020	7:12:00 PM	0	72.24	59.89	60	75.87	71.87	62.1	1	0	0	0.17	82.22
8/29/2020	7:06:00 PM	0	72.24	59.17	60	75.87	71.87	61.05	1	0	0	0.5	90.54
8/29/2020	7:00:00 PM	0	72.24	58.83	60	75.87	71.87	61.4	1	0	0	0	86.01
8/29/2020	6:54:00 PM	0	72.24	60.3	60	75.87	71.87	61.92	1	0	0	0.5	86.19
8/29/2020	6:48:00 PM	0	72.24	58.2	60	75.87	71.87	60.88	1	0	0	0	89.96
8/29/2020	6:42:00 PM	0	72.24	60.5	60	75.87	71.87	62.27	1	0	0	0.5	84.9
8/29/2020	6:36:00 PM	0	72.24	58.95	60	75.87	71.87	61.24	1	0	0	0.33	92.83
8/29/2020	6:30:00 PM	0	72.24	59.69	60	75.87	71.87	62.1	1	0	0	0.17	82.92
8/29/2020	6:24:00 PM	0	72.24	59.45	60	75.87	71.87	61.93	1	0	0	0.67	93.06
8/29/2020	6:18:00 PM	0	72.24	58.8	60		71.87	61.58	1	0	0	0	88.82
8/29/2020	6:12:00 PM	0	72.24	60.18	60	75.87	71.87	61.93	1	0	0	0.67	91.78
8/29/2020	6:06:00 PM	0	72.24	59.32	60	75.87	71.87	61.41	1	0	0	0.17	85
8/29/2020	6:00:00 PM	0		59.53	60	75.87	71.87	61.24	1	0	0	0.5	92.04
8/29/2020	5:54:00 PM	0		59.95	60	75.87	71.87	61.76	1	0	0	0.33	84.65
8/29/2020	5:48:00 PM	0	73.08	59.3	60	75.87	71.87	61.4	1	0	0	0.5	91.84
8/29/2020	5:42:00 PM	0	73.25	58.73	60	75.87	71.87	61.93	1	0	0	0	87.36
8/29/2020	5:36:00 PM	0	73.25	60.19	60	75.87	71.87	63.12	1	0	0	0.67	89.71
8/29/2020	5:30:00 PM	0	73.25	58.36	60	75.87	71.87	63.13	1	0	0	0	80.33
8/29/2020	5:24:00 PM	0	73.25	59.21	60	75.87	71.87	67.52	1	0	0	0.5	78.77

1017.2 Ross HP Trend Rm 114.xlsx | Page 25 of 74

8/29/2020	5:18:00 PM	0	73.25	59.31	60	75.87	71.87	72.56	0	0	0	0	69.21
8/29/2020	5:12:00 PM	0	73.25	59.63	60	75.87	71.87	72.56	0	0	0	0	69.21
8/29/2020	5:06:00 PM	0	72.81	59.86	60	75.87	71.87	72.16	0	0	0	0	69.18
8/29/2020	5:00:00 PM	0	72.59	59.96	60	75.87	71.87	71.96	0	0	0	0	69.18
8/29/2020	4:54:00 PM	0	72.59	60.01	60	75.87	71.87	71.96	0	0	0	0	69.16
8/29/2020	4:48:00 PM	0	72.59	60.08	60	75.87	71.87	71.96	0	0	0	0	69.16
8/29/2020	4:42:00 PM	0	72.59	60.1	60	75.87	71.87	71.96	0	0	0	0	69.16
8/29/2020	4:36:00 PM	0	72.59	60.14	60	75.87	71.87	71.96	0	0	0	0	69.14
8/29/2020	4:30:00 PM	0	72.59	60.17	60	75.87	71.87	71.96	0	0	0	0	69.14
8/29/2020	4:24:00 PM	0	72.59	60.23	60	75.87	71.87	71.96	0	0	0	0	69.12
8/29/2020	4:18:00 PM	0	72.59	60.26	60	75.87	71.87	71.96	0	0	0	0	69.11
8/29/2020	4:12:00 PM	0	72.59	60.26	60	75.87	71.87	71.96	0	0	0	0	69.1
8/29/2020	4:06:00 PM	0	72.59	60.25	60	75.87	71.87	71.96	0	0	0	0	69.06
8/29/2020	4:00:00 PM	0	72.59	60.26	60	75.87	71.87	71.96	0	0	0	0	69.03
8/29/2020	3:54:00 PM	0	72.59	60.34	60	75.87	71.87	71.96	0	0	0	0	68.98
8/29/2020	3:48:00 PM	0	72.59	60.43	60	75.87	71.87	71.96	0	0	0	0	68.93
8/29/2020	3:42:00 PM	0	72.59	60.52	60	75.87	71.87	71.96	0	0	0	0	68.87
8/29/2020	3:36:00 PM	0	72.59	60.57	60	75.87	71.87	71.96	0	0	0	0	68.88
8/29/2020	3:30:00 PM	0	72.59	60.6	60	75.87	71.87	71.96	0	0	0	0	68.87
8/29/2020	3:24:00 PM	0	72.59	60.64	60	75.87	71.87	71.96	0	0	0	0	68.89
8/29/2020	3:18:00 PM	0	72.59	60.68	60	75.87	71.87	71.96	0	0	0	0	68.89
8/29/2020	3:12:00 PM	0	72.59	60.7	60	75.87	71.87	71.96	0	0	0	0	68.92
8/29/2020	3:06:00 PM	0	72.59	60.72	60	75.87	71.87	71.96	0	0	0	0	68.91
8/29/2020	3:00:00 PM	0	72.59	60.74	60	75.87	71.87	71.96	0	0	0	0	68.89
8/29/2020	2:54:00 PM	0	72.59	60.77	60	75.87	71.87	71.96	0	0	0	0	68.93
8/29/2020	2:48:00 PM	0	72.59	60.8	60	75.87	71.87	71.96	0	0	0	0	68.87
8/29/2020	2:42:00 PM	0	72.59	60.83	60	75.87	71.87	71.96	0	0	0	0	68.82
8/29/2020	2:36:00 PM	0	72.59	60.85	60	75.87	71.87	71.96	0	0	0	0	68.78
8/29/2020	2:30:00 PM	0	72.59	60.88	60	75.87	71.87	71.96	0	0	0	0	68.74
8/29/2020	2:24:00 PM	0	72.59	60.91	60	75.87	71.87	71.96	0	0	0	0	68.71
8/29/2020	2:18:00 PM	0	72.59	60.93	60	75.87	71.87	71.96	0	0	0	0	68.74
8/29/2020	2:12:00 PM	0	72.59	60.92	60	75.87	71.87	71.96	0	0	0	0	68.71
8/29/2020	2:06:00 PM	0	72.59	60.94	60	75.87	71.87	71.96	0	0	0	0	68.69
8/29/2020	2:00:00 PM	0	72.59	60.97	60	75.87	71.87	71.96	0	0	0	0	68.67
8/29/2020	1:54:00 PM	0	72.59	60.97	60	75.87	71.87	71.96	0	0	0	0	68.64
8/29/2020	1:48:00 PM	0	72.59	60.98	60	75.87	71.87	71.96	0	0	0	0	68.65
8/29/2020	1:42:00 PM	0	72.59	61.01	60	75.87	71.87	71.96	0	0	0	0	68.65
8/29/2020	1:36:00 PM	0	72.59	61.07	60	75.87	71.87	71.96	0	0	0	0	68.65
8/29/2020	1:30:00 PM	0		61.12	60	75.87	71.87	71.96	0	0	0	0	68.65
8/29/2020	1:24:00 PM	0		61.14	60	75.87	71.87	71.96	0	0	0	0	68.6
8/29/2020	1:18:00 PM	0		61.14	60	75.87	71.87	71.96	0	0	0	0	68.57
8/29/2020	1:12:00 PM	0		61.15	60	75.87	71.87	71.96	0	0	0	0	68.62
8/29/2020	1:06:00 PM	0	72.59		60	75.87	71.87	71.96	0	0	0	0	68.61
8/29/2020	1:00:00 PM	0	72.59		60	75.87	71.87	71.96	0	0	0	0	68.62
	12:54:00 PM	0	72.59		60	75.87	71.87	71.96	0	0	0	0	68.66
	12:48:00 PM	0	72.59		60	75.87	71.87	71.96	0	0	0	0	68.71
	12:42:00 PM	0	72.59		60	75.87	71.87	71.96	0	0	0	0	68.73
-,,									_	~	-		

1017.2 Ross HP Trend Rm 114.xlsx | Page 26 of 74

8/29/2020	12:36:00 PM	0	72.59	61.09	60	75.87	71.87	71.96	0	0	0	0	68.73
8/29/2020	12:30:00 PM	0	72.59	61.08	60	75.87	71.87	71.96	0	0	0	0	68.76
8/29/2020	12:24:00 PM	0	72.59	61.25	60	75.87	71.87	71.96	0	0	0	0	68.79
8/29/2020	12:18:00 PM	0	72.59	61.37	60	75.87	71.87	71.96	0	0	0	0	68.79
8/29/2020	12:12:00 PM	0	72.59	61.39	60	75.87	71.87	71.96	0	0	0	0	68.82
8/29/2020	12:06:00 PM	0	72.59	61.39	60	75.87	71.87	71.96	0	0	0	0	68.8
8/29/2020	12:00:00 PM	0	72.59	61.36	60	75.87	71.87	71.96	0	0	0	0	68.79
8/29/2020	11:54:00 AM	0	72.59	61.35	60	75.87	71.87	71.96	0	0	0	0	68.74
8/29/2020	11:48:00 AM	0	72.59	61.34	60	75.87	71.87	71.96	0	0	0	0	68.71
8/29/2020	11:42:00 AM	0	72.59	61.35	60	75.87	71.87	71.96	0	0	0	0	68.67
8/29/2020	11:36:00 AM	0	72.59	61.36	60	75.87	71.87	71.96	0	0	0	0	68.61
8/29/2020	11:30:00 AM	0	72.59	61.32	60	75.87	71.87	71.96	0	0	0	0	68.56
8/29/2020	11:24:00 AM	0	72.59	61.3	60	75.87	71.87	71.96	0	0	0	0	68.56
8/29/2020	11:18:00 AM	0	72.59	61.3	60	75.87	71.87	71.96	0	0	0	0	68.56
8/29/2020	11:12:00 AM	0	72.59	61.3	60	75.87	71.87	71.96	0	0	0	0	68.57
8/29/2020	11:06:00 AM	0	72.59	61.29	60	75.87	71.87	71.96	0	0	0	0	68.62
8/29/2020	11:00:00 AM	0	72.59	61.31	60	75.87	71.87	71.96	0	0	0	0	68.64
	10:54:00 AM	0	72.59	61.26	60	75.87	71.87	71.96	0	0	0	0	68.64
	10:48:00 AM	0	72.59	61.23	60	75.87	71.87	71.96	0	0	0	0	68.64
	10:42:00 AM	0	72.59	61.22	60	75.87	71.87	71.96	0	0	0	0	68.64
	10:36:00 AM	0	72.59	61.2	60	75.87	71.87	71.96	0	0	0	0	68.64
	10:30:00 AM	0	72.59	61.21	60	75.87	71.87	71.96	0	0	0	0	68.62
	10:24:00 AM	0	72.59	61.22	60	75.87	71.87	71.96	0	0	0	0	68.58
	10:18:00 AM	0	72.59	61.22	60	75.87	71.87	71.96	0	0	0	0	68.57
	10:12:00 AM	0	72.59	61.22	60	75.87	71.87	71.96	0	0	0	0	68.56
	10:06:00 AM	0	72.59	61.2	60	75.87	71.87	71.96	0	0	0	0	68.56
	10:00:00 AM	0	72.59	61.2	60	75.87	71.87	71.96	0	0	0	0	68.56
8/29/2020	9:54:00 AM	0	72.59	61.19	60	75.87	71.87	71.96	0	0	0	0	68.56
8/29/2020	9:48:00 AM	0	72.59	61.18	60	75.87	71.87	71.96	0	0	0	0	68.56
8/29/2020	9:42:00 AM	0	72.59	61.16	60	75.87	71.87	71.96	0	0	0	0	68.56
8/29/2020	9:36:00 AM	0	72.59	61.12	60	75.87	71.87	71.96	0	0	0	0	68.57
8/29/2020	9:30:00 AM	0	72.59	61.13	60	75.87	71.87	71.96	0	0	0	0	68.57
8/29/2020	9:24:00 AM	0	72.59	61.19	60	75.87	71.87	71.96	0	0	0	0	68.56
8/29/2020	9:18:00 AM	0	72.59	61.17	60	75.87	71.87	71.96	0	0	0	0	68.56
8/29/2020	9:12:00 AM	0	72.59	61.2	60	75.87	71.87	71.96	0	0	0	0	68.56
8/29/2020	9:06:00 AM	0	72.59	61.19	60	75.87	71.87	71.96	0	0	0	0	68.56
8/29/2020	9:00:00 AM	0	72.59	61.16	60	75.87	71.87	71.96	0	0	0	0	68.57
8/29/2020	8:54:00 AM	0		61.14	60		71.87	71.96	0	0	0	0	68.56
8/29/2020	8:48:00 AM	0	72.59		60	75.87	71.87	71.96	0	0	0	0	68.56
8/29/2020	8:42:00 AM	0	72.59		60	75.87	71.87	71.96	0	0	0	0	68.57
8/29/2020	8:36:00 AM	0	72.59		60	75.87	71.87	71.96	0	0	0	0	68.56
8/29/2020	8:30:00 AM	0	72.59		60	75.87	71.87	71.96	0	0	0	0	68.56
8/29/2020	8:24:00 AM	0	72.59	61.1	60	75.87	71.87	71.96	0	0	0	0	68.56
8/29/2020	8:18:00 AM	0	72.59	61.1	60	75.87	71.87	71.96	0	0	0	0	68.56
8/29/2020	8:12:00 AM	0	72.59	61.05	60	75.87	71.87	71.96	0	0	0	0	68.57
8/29/2020	8:06:00 AM	0	72.59	61.13	60	75.87	71.87	71.96	0	0	0	0	68.62
8/29/2020	8:00:00 AM	0	72.86	61.25	60	75.87	71.87	71.96	0	0	0	0	68.64
-,,	3.00.3071171				50				-	-	-	-	00.01

1017.2 Ross HP Trend Rm 114.xlsx | Page 27 of 74

8/29/2020	7:54:00 AM	0	72.99	61.29	60	75.87	71.87	71.96	0	0	0	0	68.65
8/29/2020	7:48:00 AM	0	72.99	61.22	60	75.87	71.87	71.45	0	0	0	0	68.66
8/29/2020	7:42:00 AM	0	72.99	61.14	60	75.87	71.87	70.93	0	0	0	0	68.67
8/29/2020	7:36:00 AM	0	72.99	61.06	60	75.87	71.87	70.93	0	0	0	0	68.66
8/29/2020	7:30:00 AM	0	72.99	61.1	60	75.87	71.87	70.93	0	0	0	0	68.64
8/29/2020	7:24:00 AM	0	72.99	61.16	60	75.87	71.87	70.93	0	0	0	0	68.62
8/29/2020	7:18:00 AM	0	72.99	61.07	60	75.87	71.87	70.93	0	0	0	0	68.64
8/29/2020	7:12:00 AM	0	72.99	61.06	60	75.87	71.87	70.93	0	0	0	0	68.64
8/29/2020	7:06:00 AM	0	72.99	61.01	60	75.87	71.87	70.93	0	0	0	0	68.62
8/29/2020	7:00:00 AM	0	72.99	60.92	60	75.87	71.87	70.93	0	0	0	0	68.64
8/29/2020	6:54:00 AM	0	72.99	60.85	60	75.87	71.87	70.93	0	0	0	0	68.6
8/29/2020	6:48:00 AM	0	72.99	60.81	60	75.87	71.87	70.93	0	0	0	0	68.58
8/29/2020	6:42:00 AM	0	72.99	60.9	60	75.87	71.87	70.93	0	0	0	0	68.56
8/29/2020	6:36:00 AM	0	72.99	60.98	60	75.87	71.87	70.93	0	0	0	0	68.56
8/29/2020	6:30:00 AM	0	72.99	60.87	60	75.87	71.87	70.93	0	0	0	0	68.53
8/29/2020	6:24:00 AM	0	72.99	60.91	60	75.87	71.87	70.93	0	0	0	0	68.56
8/29/2020	6:18:00 AM	0	72.99	60.83	60	75.87	71.87	70.93	0	0	0	0	68.56
8/29/2020	6:12:00 AM	0	72.99	60.78	60	75.87	71.87	70.57	0	0	0	0	68.61
8/29/2020	6:06:00 AM	0	72.99	60.76	60	75.87	71.87	69.86	0	0	0	0	68.64
8/29/2020	6:00:00 AM	0	72.99	60.72	60	75.87	71.87	69.86	0	0	0	0	68.64
8/29/2020	5:54:00 AM	0	72.99	60.64	60	75.87	71.87	69.86	0	0	0	0	68.69
8/29/2020	5:48:00 AM	0	72.99	60.61	60	75.87	71.87	69.86	0	0	0	0	68.71
8/29/2020	5:42:00 AM	0	72.99	60.5	60	75.87	71.87	69.86	0	0	0	0	68.78
	5:42:00 AM			60.41						0	200	0	68.86
8/29/2020		0	72.99		60	75.87	71.87	69.15	0	3	0		
8/29/2020	5:30:00 AM	0	72.99	60.37	60	75.87	71.87	68.79	0	0	0	0	68.97
8/29/2020	5:24:00 AM	0	72.99	60.37	60	75.87	71.87	68.79	0	0	0	0	69.15
8/29/2020	5:18:00 AM	0	72.99	60.34	60	75.87	71.87	68.28	0	0	0	0	69.45
8/29/2020	5:12:00 AM	0	72.99	60.27	60	75.87	71.87	67.77	0	0	0	0	70
8/29/2020	5:06:00 AM	0	72.99	60.15	60	75.87	71.87	67.26	0	0	0	0	70.93
8/29/2020	5:00:00 AM	0	72.99	60.13	60	75.87	71.87	66.57	0	0	0	0	72.48
8/29/2020	4:54:00 AM	0	72.99	60.05	60	75.87	71.87	65.52	0	0	0	0	75.37
8/29/2020	4:48:00 AM	0	72.99	59.67	60	75.87	71.87	64.09	0	0	0	0	81.12
8/29/2020	4:42:00 AM	0	72.99	60.09	60	75.87	71.87	64.09	0.33	0	0	0.33	92.29
8/29/2020	4:36:00 AM	0	72.99	62.44	60	75.87	71.87	70.91	0.5	0	0	0.17	72.83
8/29/2020	4:30:00 AM	0	72.99	61.9	60	75.87	71.87	71.96	0	0	0	0	70.03
8/29/2020	4:24:00 AM	0	72.99	61.84	60	75.87	71.87	71.96	0	0	0	0	70.07
8/29/2020	4:18:00 AM	0	72.99	61.76	60	75.87	71.87	71.96	0	0	0	0	70.09
8/29/2020	4:12:00 AM	0	72.99	61.68	60	75.87	71.87	71.96	0	0	0	0	70.09
8/29/2020	4:06:00 AM	0	72.99	61.6	60	75.87	71.87	71.96	0	0	0	0	70.1
8/29/2020	4:00:00 AM	0	72.99	61.56	60	75.87	71.87	71.96	0	0	0	0	70.1
8/29/2020	3:54:00 AM	0	72.99	61.48	60	75.87	71.87	71.96	0	0	0	0	70.12
8/29/2020	3:48:00 AM	0	72.99	61.49	60	75.87	71.87	71.96	0	0	0	0	70.14
8/29/2020	3:42:00 AM	0	72.99	61.42	60	75.87	71.87	71.96	0	0	0	0	70.15
8/29/2020	3:36:00 AM	0	72.99	61.37	60	75.87	71.87	71.96	0	0	0	0	70.16
8/29/2020	3:30:00 AM	0	72.99	61.29	60	75.87	71.87	71.96	0	0	0	0	70.2
8/29/2020	3:24:00 AM	0	72.99	61.3	60	75.87	71.87	71.96	0	0	0	0	70.24
8/29/2020	3:18:00 AM	0	72.99	61.19	60	75.87	71.87	71.96	0	0	0	0	70.28

1017.2 Ross HP Trend Rm 114.xlsx | Page 28 of 74

8/29/2020	3:12:00 AM	0	72.99	61.16	60	75.87	71.87	71.96	0	0	0	0	70.32
8/29/2020	3:06:00 AM	0	72.99	61.08	60	75.87	71.87	71.96	0	0	0	0	70.33
8/29/2020	3:00:00 AM	0	72.99	61.06	60	75.87	71.87	71.96	0	0	0	0	70.39
8/29/2020	2:54:00 AM	0	72.99	61.05	60	75.87	71.87	71.96	0	0	0	0	70.42
8/29/2020	2:48:00 AM	0	72.99	61.01	60	75.87	71.87	71.96	0	0	0	0	70.47
8/29/2020	2:42:00 AM	0	72.99	60.98	60	75.87	71.87	71.96	0	0	0	0	70.47
8/29/2020	2:36:00 AM	0	72.99	60.94	60	75.87	71.87	71.96	0	0	0	0	70.46
8/29/2020	2:30:00 AM	0	72.99	60.93	60	75.87	71.87	71.96	0	0	0	0	70.46
8/29/2020	2:24:00 AM	0	72.99	60.91	60	75.87	71.87	71.96	0	0	0	0	70.43
8/29/2020	2:18:00 AM	0	72.99	60.89	60	75.87	71.87	71.96	0	0	0	0	70.43
8/29/2020	2:12:00 AM	0	72.99	60.88	60	75.87	71.87	71.96	0	0	0	0	70.44
8/29/2020	2:06:00 AM	0	72.99	60.87	60	75.87	71.87	71.79	0	0	0	0	70.44
8/29/2020	2:00:00 AM	0	72.99	60.84	60	75.87	71.87	70.93	0	0	0	0	70.42
8/29/2020	1:54:00 AM	0	72.99	60.79	60	75.87	71.87	70.93	0	0	0	0	70.46
8/29/2020	1:48:00 AM	0	72.99	60.78	60	75.87	71.87	70.93	0	0	0	0	70.47
8/29/2020	1:42:00 AM	0	72.99	60.78	60	75.87	71.87	70.93	0	0	0	0	70.49
8/29/2020	1:36:00 AM	0	72.99	60.74	60	75.87	71.87	70.93	0	0	0	0	70.54
8/29/2020	1:30:00 AM	0	72.99	60.73	60	75.87	71.87	70.21	0	0	0	0	70.61
8/29/2020	1:24:00 AM	0	72.99	60.71	60	75.87	71.87	69.86	0	0	0	0	70.75
8/29/2020	1:18:00 AM	0	72.99	60.69	60	75.87	71.87	69.86	0	0	0	0	70.94
8/29/2020	1:12:00 AM	0	72.99	60.73	60	75.87	71.87	69.5	0	0	0	0	71.26
8/29/2020	1:06:00 AM	0	72.99	60.68	60	75.87	71.87	68.79	0	0	0	0	71.79
8/29/2020	1:00:00 AM	0	72.99	60.68	60	75.87	71.87	68.45	0	0	0	0	72.64
8/29/2020	12:54:00 AM	0	72.99	60.66	60	75.87	71.87	67.77	0	0	0	0	74.09
8/29/2020	12:48:00 AM	0	72.99	60.68	60	75.87	71.87	66.75	0	0	0	0	76.7
8/29/2020	12:42:00 AM	0	72.99	60.1	60	75.87	71.87	65.7	0	0	0	0	81.65
8/29/2020	12:36:00 AM	0	72.99	59.4	60	75.87	71.87	64.63	0	0	0	0	93.44
8/29/2020	12:30:00 AM	0	72.99	62.49	60	75.87	71.87	68.47	1	0	0	0.67	85.67
8/29/2020	12:24:00 AM	0	72.99	61.86	60	75.87	71.87	72.99	0	0	0	0	72.04
8/29/2020	12:18:00 AM	0	72.99	61.8	60	75.87	71.87	72.99	0	0	0	0	72.07
8/29/2020	12:12:00 AM	0	72.99	61.8	60	75.87	71.87	72.14	0	0	0	0	72.07
8/29/2020	12:06:00 AM	0	72.99	61.72	60	75.87	71.87	71.96	0	0	0	0	72.11
	12:00:00 AM	0	72.99	61.59	60	75.87	71.87	71.96	0	0	0	0	72.11
8/28/2020	11:54:00 PM	0	72.99	61.5	60	75.87	71.87	71.96	0	0	0	0	72.16
8/28/2020	11:48:00 PM	0	72.99	61.47	60	75.87	71.87	71.96	0	0	0	0	72.23
8/28/2020	11:42:00 PM	0	72.99	61.29	60	75.87	71.87	71.96	0	0	0	0	72.3
	11:36:00 PM	0	72.99	61.22	60	75.87	71.87	71.1	0	0	0	0	72.41
8/28/2020	11:30:00 PM	0	72.99	61.06	60	75.87	71.87	70.93	0	0	0	0	72.65
8/28/2020	11:24:00 PM	0	72.99	61.02	60	75.87	71.87	70.93	0	0	0	0	72.89
	11:18:00 PM	0	72.99	61.1	60	75.87	71.87	70.57	0	0	0	0	73.32
	11:12:00 PM	0	72.99	61.04	60	75.87	71.87	69.86	0	0	0	0	74.09
	11:06:00 PM	0	72.99	60.93	60	75.87	71.87	69.15	0	0	0	0	75.34
	11:00:00 PM	0	72.99	60.87	60	75.87	71.87	68.28	0	0	0	0	77.59
	10:54:00 PM	0	72.9	60.29	60	75.87	71.87	67.14	0	0	0	0	81.93
	10:48:00 PM	0		59.44	60	75.87	71.87	65.95	0	0	0	0	91.86
	10:42:00 PM	0	72.86	62	60	75.87	71.87	67.68		0	0	0.67	96.47
8/28/2020	10:36:00 PM	0	72.86	61.94	60	75.87	71.87	73.06	0.17	0	0	0	72.46

1017.2 Ross HP Trend Rm 114.xlsx | Page 29 of 74

8/28/2020	10:30:00 PM	0	72.86	61.82	60	75.87	71.87	73.06	0	0	0	0	72.41
8/28/2020	10:24:00 PM	0	72.86	61.65	60	75.87	71.87	73.06	0	0	0	0	72.41
8/28/2020	10:18:00 PM	0	72.86	61.56	60	75.87	71.87	73.06	0	0	0	0	72.46
	10:12:00 PM	0	72.86	61.49	60	75.87	71.87	73.06	0	0	0	0	72.48
8/28/2020	10:06:00 PM	0	72.86	61.36	60	75.87	71.87	73.06	0	0	0	0	72.51
8/28/2020	10:00:00 PM	0	72.86	61.25	60	75.87	71.87	73.06	0	0	0	0	72.55
8/28/2020	9:54:00 PM	0	72.86	61.24	60	75.87	71.87	73.06	0	0	0	0	72.56
8/28/2020	9:48:00 PM	0	72.86	61.19	60	75.87	71.87	73.06	0	0	0	0	72.62
8/28/2020	9:42:00 PM	0	72.86	61.15	60	75.87	71.87	73.06	0	0	0	0	72.68
8/28/2020	9:36:00 PM	0	72.86	61.21	60	75.87	71.87	73.06	0	0	0	0	72.68
8/28/2020	9:30:00 PM	0	72.86	61.16	60	75.87	71.87	72.04	0	0	0	0	72.68
8/28/2020	9:24:00 PM	0	72.86	61.03	60	75.87	71.87	72.04	0	0	0	0	72.66
8/28/2020	9:18:00 PM	0	72.86	60.97	60	75.87	71.87	72.04	0	0	0	0	72.67
8/28/2020	9:12:00 PM	0	72.86	60.82	60	75.87	71.87	71.69	0	0	0	0	72.74
8/28/2020	9:06:00 PM	0	72.86	60.82	60	75.87	71.87	71	0	0	0	0	72.85
8/28/2020	9:00:00 PM	0	72.86	60.74	60	75.87	71.87	71	0	0	0	0	73.09
8/28/2020	8:54:00 PM	0	72.86	60.63	60	75.87	71.87	70.29	0	0	0	0	73.52
8/28/2020	8:48:00 PM	0	72.86	60.55	60	75.87	71.87	69.94	0	0	0	0	74.32
8/28/2020	8:42:00 PM	0	72.86	60.58	60	75.87	71.87	68.87	0	0	0	0	75.73
8/28/2020	8:36:00 PM	0	72.86	60.55	60	75.87	71.87	68.02	0	0	0	0	78.32
8/28/2020	8:30:00 PM	0	72.86	60.11	60	75.87	71.87	67	0	0	0	0	83.33
8/28/2020	8:24:00 PM	0	72.86	59.3	60	75.87	71.87	65.78	0	0	0	0	94.75
8/28/2020	8:18:00 PM	0	72.86	62.22	60	75.87	71.87	69.59	1	0	0	0.67	91.24
8/28/2020	8:12:00 PM	0	72.86	61.79	60	75.87	71.87	74.08	0	0	0	0	73.48
8/28/2020	8:06:00 PM	0	72.86	61.7	60	75.87	71.87	74.08	0	0	0	0	73.48
8/28/2020	8:00:00 PM	0	72.86	61.6	60	75.87	71.87	74.08	0	0	0	0	73.52
8/28/2020	7:54:00 PM	0	72.86	61.58	60	75.87	71.87	74.08	0	0	0	0	73.56
8/28/2020	7:48:00 PM	0	72.86	61.44	60	75.87	71.87	74.08	0	0	0	0	73.6
8/28/2020	7:42:00 PM	0	72.86	61.34	60	75.87	71.87	74.08	0	0	0	0	73.66
8/28/2020	7:36:00 PM	0	72.86	61.17	60	75.87	71.87	74.08	0	0	0	0	73.72
8/28/2020	7:30:00 PM	0	72.86	61.09	60	75.87	71.87	74.08	0	0	0	0	73.78
8/28/2020	7:24:00 PM	0	72.86	60.98	60	75.87	71.87	74.08	0	0	0	0	73.86
8/28/2020	7:18:00 PM	0	72.86	60.89	60	75.87	71.87	74.08	0	0	0	0	73.92
8/28/2020	7:12:00 PM	0	72.86	60.84	60	75.87	71.87	74.08	0	0	0	0	74.03
8/28/2020	7:06:00 PM	0	72.86	60.76	60	75.87	71.87	74.08	0	0	0	0	74.15
8/28/2020	7:00:00 PM	0	72.86	60.72	60	75.87	71.87	73.23	0	0	0	0	74.31
8/28/2020	6:54:00 PM	0	72.86	60.7	60	75.87	71.87	73.06	0	0	0	0	74.46
8/28/2020	6:48:00 PM	0	72.86	60.61	60	75.87	71.87	73.06	0	0	0	0	74.64
8/28/2020	6:42:00 PM	0	72.86	60.51	60	75.87	71.87	73.06	0	0	0	0	74.83
8/28/2020	6:36:00 PM	0	72.86	60.42	60	75.87	71.87	72.21	0	0	0	0	75.06
8/28/2020	6:30:00 PM	0	72.86	60.33	60	75.87	71.87	72.04	0	0	0	0	75.39
8/28/2020	6:24:00 PM	0	72.86	60.39	60	75.87	71.87	72.04	0	0	0	0	75.91
8/28/2020	6:18:00 PM	0	72.86	60.5	60	75.87	71.87	71.17	0	0	0	0	76.87
8/28/2020	6:12:00 PM	0	72.86	60.69	60	75.87	71.87	70.65	0	0	0	0	78.6
8/28/2020	6:06:00 PM	0	72.86	60.97	60	75.87	71.87	69.76	0	0	0	0	81.95
8/28/2020	6:00:00 PM	0	72.86	61.22	60	75.87	71.87	68.53	0	0	0	0	88.52
8/28/2020	5:54:00 PM	0	72.86	61.41	60	75.87	71.87	67.17	0.17	0	0	0.17	102.92

1017.2 Ross HP Trend Rm 114.xlsx | Page 30 of 74

8/28/2020	5:48:00 PM	0	72.86	59.79	60	75.87	71.87	66.83	1	0	0	0.17	102.28
8/28/2020	5:42:00 PM	0	73.54	61.03	60	75.87	71.87	66.83	1	0	0	1	114.93
8/28/2020	5:36:00 PM	0.67	73.88	58.98	60	75.87	71.87	66.83	1	0	0	0.17	102.21
8/28/2020	5:30:00 PM	1	73.88	61.28	60	75.87	71.87	66.83	1	0	0	1	109.1
8/28/2020	5:24:00 PM	1	73.88	59.16	60	75.87	71.87	67.17	1	0	0	0.17	101.09
8/28/2020	5:18:00 PM	1	73.88	61.07	60	75.87	71.87	69.76	1	0	0	0.83	98.22
8/28/2020	5:12:00 PM	0.17	73.2	60.25	60	75.87	71.87	73.06	0.17	0	0	0	73.91
8/28/2020	5:06:00 PM	0	72.86	60.25	60	75.87	71.87	73.06	0	0	0	0	73.89
8/28/2020	5:00:00 PM	0	72.86	60.17	60	75.87	71.87	73.06	0	0	0	0	73.89
8/28/2020	4:54:00 PM	0	72.86	60.05	60	75.87	71.87	73.06	0	0	0	0	73.9
8/28/2020	4:48:00 PM	0	72.86	60	60	75.87	71.87	73.06	0	0	0	0	73.92
8/28/2020	4:42:00 PM	0	72.86	59.96	60	75.87	71.87	73.06	0	0	0	0	73.9
8/28/2020	4:36:00 PM	0	72.86	59.93	60	75.87	71.87	73.06	0	0	0	0	73.88
8/28/2020	4:30:00 PM	0	72.86	59.87	60	75.87	71.87	73.06	0	0	0	0	73.86
8/28/2020	4:24:00 PM	0	72.86	59.83	60	75.87	71.87	73.06	0	0	0	0	73.91
8/28/2020	4:18:00 PM	0	72.86	59.78	60	75.87	71.87	72.89	0	0	0	0	73.95
											0		
8/28/2020	4:12:00 PM	0	72.86	59.72	60	75.87	71.87	72.04	0	0	-	0	74.02
8/28/2020	4:06:00 PM	0	72.86	59.71	60	75.87	71.87	72.04	0	0	0	0	74.14
8/28/2020	4:00:00 PM	0	72.86	59.72	60	75.87	71.87	72.04	0	0	0	0	74.27
8/28/2020	3:54:00 PM	0	72	59.75	60	75.87	71.87	72.04	0	0	0	0	74.55
8/28/2020	3:48:00 PM	0	71.83	59.74	60	75.87	71.87	72.04	0	0	0	0	74.91
8/28/2020	3:42:00 PM	0	71.83	59.75	60	75.87	71.87	71	0	0	0	0	75.52
8/28/2020	3:36:00 PM	0	71.83	59.9	60	75.87	71.87	71	0	0	0	0	76.45
8/28/2020	3:30:00 PM	0	71.83	60.15	60	75.87	71.87	70.29	0	0	0	0	78.04
8/28/2020	3:24:00 PM	0	71.83	60.41	60	75.87	71.87	69.76	0	0	0	0	80.88
8/28/2020	3:18:00 PM	0	71.83	60.51	60	75.87	71.87	68.53	0	0	0	0	86.27
8/28/2020	3:12:00 PM	0	71.83	60.46	60	75.87	71.87	67.17	0	0	0	0	98.67
8/28/2020	3:06:00 PM	0	71.83	61.38	60	75.87	71.87	66.13	0.83	0	0	0.5	103.33
8/28/2020	3:00:00 PM	0	71.83	59.57	60	75.87	71.87	65.78	1	0	0	0.67	116
8/28/2020	2:54:00 PM	0.5	71.83	60.83	60	75.87	71.87	65.78	1	0	0	0.33	102.06
8/28/2020	2:48:00 PM	1	71.83	60.21	60	75.87	71.87	65.78	1	0	0	0.83	117.97
8/28/2020	2:42:00 PM	1	71.83	59.96	60	75.87	71.87	65.78	1	0	0	0.17	101.77
8/28/2020	2:36:00 PM	1	71.83	60.87	60	75.87	71.87	65.78	1	0	0	1	113.43
8/28/2020	2:30:00 PM	1	71.83	59.15	60	75.87	71.87	65.78	1	0	0	0.17	107.56
8/28/2020	2:24:00 PM	1	71.83	61.51	60	75.87	71.87	65.78	1	0	0	0.83	108.27
8/28/2020	2:18:00 PM	1	71.83	58.99	60	75.87	71.87	65.78	1	0	0	0.33	110.88
8/28/2020	2:12:00 PM	1	71.83	61.98	60	75.87	71.87	65.78	1	0	0	0.67	106.19
8/28/2020	2:06:00 PM	1	71.83	58.89	60	75.87	71.87	65.78	1	0	0	0.33	111.84
8/28/2020	2:00:00 PM	1	71.83	62.22	60	75.87	71.87	65.78	1	0	0	0.67	104.58
8/28/2020	1:54:00 PM	1	71.83	58.7	60	75.87	71.87	65.78	1	0	0	0.5	110.36
8/28/2020	1:48:00 PM	1	71.83	61.14	60	75.87	71.87	65.78	1	0	0	1	115.18
8/28/2020	1:42:00 PM	1	71.97	59.09	60	75.87	71.87	65.54	1	0	0	0.6	115.01
8/28/2020	1:36:00 PM	1	71.97	61.52	60	75.87	71.87	65.54	1	0	0	0.5	100.22
8/28/2020	1:30:00 PM	1	71.97	59.49	60	75.87	71.87	65.54	1	0	0	0.67	113.47
8/28/2020	1:24:00 PM	1	71.97	61.37	60	75.87	71.87	65.54	1	0	0	0.5	100.88
8/28/2020	1:18:00 PM	1	71.97		60	75.87	71.87	65.54	1	0	0	0.83	113.88
8/28/2020	1:12:00 PM	1	71.97		60	75.87	71.87	65.54	1	0	0	0.17	101.47

1017.2 Ross HP Trend Rm 114.xlsx | Page 31 of 74

8/28/2020	1:06:00 PM	1	71.97		60	75.87	71.87	66.24	1	0	0	1	117.94
8/28/2020	1:00:00 PM	1	71.97	70.26	60	75.87	71.87	68.66	1	0	0	1	110.58
	12:54:00 PM	1	71.97	62.79	60	75.87	71.87	72	1	0.83	0	0.33	97.18
	12:48:00 PM	1	71.97	60.5	60	75.87	71.87	65.46	1	0	0	0.83	112.88
	12:42:00 PM	1	71.97	60.18	60	75.87	71.87	65.46	1	0	0	0.17	100.84
	12:36:00 PM	1	71.97	61.2	60	75.87	71.87	65.46	1	0	0	1	107.8
	12:30:00 PM	1	71.97	59.14	60	75.87	71.87	65.46	1	0	0	0.17	106.81
	12:24:00 PM	1	71.97	61.87	60	75.87	71.87	65.46	1	0	0	0.83	105.56
	12:18:00 PM	1	72.06	59.34	60	75.87	71.87	65.14	1	0	0	0.33	111.47
	12:12:00 PM	1	72.06	64.77	60	75.87	71.87	66.54	1	0	0	1	116.01
	12:06:00 PM	0.83	72.06	70.08	60	75.87	71.87	70.71	1	0.17	0	1	101.14
	12:00:00 PM	0	72.06	60.38	60	75.87	71.87	68.32	1	0.67	0	0.17	106.15
• • • • • • • • • • • • • • • • • • • •	11:54:00 AM	0	72.06	61.84	60	75.87	71.87	64.96	1	0	0	0.83	102.74
	11:48:00 AM	0.83	72.06	59.12	60	75.87	71.87	64.96	1	0	0	0.33	109.11
8/28/2020	11:42:00 AM	1	72.06	61.7	60	75.87	71.87	64.96	1	0	0	0.67	100.45
8/28/2020	11:36:00 AM	1	72.06	59.15	60	75.87	71.87	64.96	1	0	0	0.5	112.59
8/28/2020	11:30:00 AM	1	72.06	61.53	60	75.87	71.87	64.96	1	0	0	0.5	101.01
8/28/2020	11:24:00 AM	1	72.06	59.47	60	75.87	71.87	65.32	1	0	0	0.67	116.47
8/28/2020	11:18:00 AM	1	72.06	67.17	60	75.87	71.87	66.71	1	0	0	1	113.53
8/28/2020	11:12:00 AM	1	72.06	67.89	60	75.87	71.87	72.27	1	0.5	0	0.83	96.76
8/28/2020	11:06:00 AM	1	72.06	59.14	60	75.87	71.87	66.09	1	0.33	0	0.5	111.55
8/28/2020	11:00:00 AM	1	72.06	61.85	60	75.87	71.87	65.05	1	0	0	0.67	100.7
8/28/2020	10:54:00 AM	1	72.06	59.46	60	75.87	71.87	65.05	1	0	0	0.5	113.04
8/28/2020	10:48:00 AM	1	72.06	61.35	60	75.87	71.87	65.05	1	0	0	0.5	100.84
8/28/2020	10:42:00 AM	1	72.06	59.82	60	75.87	71.87	65.05	1	0	0	0.67	116.3
8/28/2020	10:36:00 AM	1	72.06	67.14	60	75.87	71.87	66.79	1	0	0	1	113.55
8/28/2020	10:30:00 AM	1	72.06	68.63	60	75.87	71.87	71.97	1	0.5	0	0.83	96.81
8/28/2020	10:24:00 AM	1	72.06	59.14	60	75.87	71.87	66.03	1	0.33	0	0.5	111.7
8/28/2020	10:18:00 AM	1	72.06	62.03	60	75.87	71.87	65.13	1	0	0	0.67	100.46
8/28/2020	10:12:00 AM	1	72.06	59.31	60	75.87	71.87	65.13	1	0	0	0.5	112.79
8/28/2020	10:06:00 AM	1	72.06	61.69	60	75.87	71.87	65.13	1	0	0	0.5	100.65
8/28/2020	10:00:00 AM	1	72.06	59.65	60	75.87	71.87	65.48	1	0	0	0.67	117.31
8/28/2020	9:54:00 AM	1	72.06	67.48	60	75.87	71.87	66.87	1	0	0	1	114.62
8/28/2020	9:48:00 AM	1	72.06	67.75	60	75.87	71.87	72.39	1	0.5	0	0.67	97.54
8/28/2020	9:42:00 AM	1	72.06	59.12	60	75.87	71.87	66.08	1	0.33	0	0.5	113.01
8/28/2020	9:36:00 AM	1	72.06	61.83	60	75.87	71.87	65.38	1	0	0	0.67	102.55
8/28/2020	9:30:00 AM	1	72.06		60	75.87	71.87	65.38	1	0	0	0.67	115.44
8/28/2020	9:24:00 AM	1	72.06	66.93	60	75.87	71.87	66.25	1	0	0	1	113.42
8/28/2020	9:18:00 AM	1	72.06	68.56	60	75.87	71.87	71.57	1	0.33	0	0.83	97.22
8/28/2020	9:12:00 AM	1	72.06	59.47	60	75.87	71.87	65.56	1	0.33	0	0.5	109.45
8/28/2020	9:06:00 AM	1	72.06	61.83	60	75.87	71.87	64.3	1	0	0	0.67	101.4
8/28/2020	9:00:00 AM	1	72.06	59.63	60	75.87	71.87	64.66	1	0	0	0.67	113.84
8/28/2020	8:54:00 AM	1	72.06		60	75.87	71.87	66.07	1	0	0	1	112.5
8/28/2020	8:48:00 AM	1	71.21		60	75.87	71.87	71.23	1	0.5	0	0.67	96.75
8/28/2020	8:42:00 AM	1	71.04	59.29	60	75.87	71.87	65.17	1	0.33	0	0.5	112.31
8/28/2020	8:36:00 AM	1	71.04	66.6	60	75.87	71.87	65.89	1	0	0	1	111.2
8/28/2020	8:30:00 AM	1	71.04	66.15	60	75.87	71.87	70.43	1	0.5	0	0.67	94.49

1017.2 Ross HP Trend Rm 114.xlsx | Page 32 of 74

8/28/2020	8:24:00 AM	1	71.04	59.08	60	75.87	71.87	64.63	1	0	0	0.5	112.72
8/28/2020	8:18:00 AM	1	71.04	66.58	60	75.87	71.87	65.87	1	0	0	1	110.07
8/28/2020	8:12:00 AM	1	71.04	64.54	60	75.87	71.87	68.73	1	0.5	0	0.5	93.52
8/28/2020	8:06:00 AM	1	71.04	59.82	60	75.87	71.87	63.55	1	0	0	0.67	111.51
8/28/2020	8:00:00 AM	1	72.06	60.67	60	75.87	71.87	63.21	1	0	0	0.33	96.87
8/28/2020	7:54:00 AM	1	72.06	60.14	60	75.87	71.87	63.38	1	0	0	0.83	110.32
8/28/2020	7:48:00 AM	1	72.06	60.13	60	75.87	71.87	63.04	1	0	0	0.17	98.25
8/28/2020	7:42:00 AM	1	72.06	61.16	60	75.87	71.87	63.55	1	0	0	1	103.78
8/28/2020	7:36:00 AM	1	72.06	59.12	60	75.87	71.87	63.55	1	0	0	0.17	99.77
8/28/2020	7:30:00 AM	1	72.06	60.65	60	75.87	71.87	64.45	1	0	0	0.67	87.43
8/28/2020	7:24:00 AM	0	72.06	59.63	60	75.87	71.87	64.27	0	0	0	0	84.74
8/28/2020	7:18:00 AM	0	72.06	59.8	60	75.87	71.87	63.55	0.17	0	0	0.17	101.18
8/28/2020	7:12:00 AM	0	72.06	61.67	60	75.87	71.87	63.55	1	0	0	0.5	97.59
8/28/2020	7:06:00 AM	0	72.06	60.17	60	75.87	71.87	63.55	1	0	0	0.67	107.27
8/28/2020	7:00:00 AM	0.67	72.06	60.2	60	75.87	71.87	63.55	1	0	0	0.17	95.94
8/28/2020	6:54:00 AM	1	72.4	61.05	60	75.87	71.87	64.09	1	0	0	1	100.22
8/28/2020	6:48:00 AM	1	73.08	59.35	60	75.87	71.87	63.55	1	0	0	0.17	97.66
8/28/2020	6:42:00 AM	1	73.08	62.43	60	75.87	71.87	67.61	1	0	0	0.67	86.34
8/28/2020	6:36:00 AM	0.17	73.08	61.75	60	75.87	71.87	72.99	0.17	0	0	0	69.12
8/28/2020	6:30:00 AM	0	73.08	61.75	60	75.87	71.87	72.99	0	0	0	0	69.18
8/28/2020		0	73.08	61.75	60	75.87	71.87	72.99	0	0	0	0	69.18
8/28/2020	6:18:00 AM	0	73.08	61.75	60	75.87	71.87	72.99	0	0	0	0	69.18
8/28/2020	6:12:00 AM	0	73.08	61.75	60	75.87	71.87	72.99	0	0	0	0	69.25
8/28/2020	6:06:00 AM	0	73.08	61.75	60	75.87	71.87	72.99	0	0	0	0	69.25
8/28/2020	6:00:00 AM	0	73.08	61.75	60	75.87	71.87	72.99	0	0	0	0	69.25
8/28/2020	5:54:00 AM	0	73.08	61.75	60	75.87	71.87	72.99	0	0	0	0	69.25
8/28/2020	5:48:00 AM	0	73.08	61.75	60	75.87	71.87	72.99	0	0	0	0	69.25
8/28/2020	5:42:00 AM	0	73.08	61.75	60	75.87	71.87	72.99	0	0	0	0	69.25
8/28/2020	5:36:00 AM	0	73.08	61.75	60	75.87	71.87	72.99	0	0	0	0	69.25
8/28/2020	5:30:00 AM	0	73.08	61.75	60	75.87	71.87	72.99	0	0	0	0	69.25
8/28/2020	5:24:00 AM	0	73.08	61.75	60	75.87	71.87	72.99	0	0	0	0	69.25
8/28/2020	5:18:00 AM	0	73.08	61.75	60	75.87	71.87	72.99	0	0	0	0	69.25
8/28/2020	5:12:00 AM	0	73.08	61.75	60	75.87	71.87	72.99	0	0	0	0	69.33
8/28/2020	5:06:00 AM	0	73.08	61.75	60	75.87	71.87	72.99	0	0	0	0	69.34
8/28/2020	5:00:00 AM	0	73.08	61.75	60	75.87	71.87	72.99	0	0	0	0	69.4
8/28/2020	4:54:00 AM	0	73.08	61.75	60	75.87	71.87	72.99	0	0	0	0	69.4
8/28/2020	4:48:00 AM	0	73.08	61.75	60	75.87	71.87	72.99	0	0	0	0	69.48
8/28/2020	4:42:00 AM	0	73.08	61.75	60	75.87	71.87	72.99	0	0	0	0	69.48
8/28/2020	4:36:00 AM	0	73.08	61.75	60	75.87	71.87	72.99	0	0	0	0	69.5
8/28/2020	4:30:00 AM	0	73.08	61.75	60	75.87	71.87	72.99	0	0	0	0	69.55
8/28/2020	4:24:00 AM	0	73.08	61.75	60	75.87	71.87	72.99	0	0	0	0	69.55
8/28/2020	4:18:00 AM	0	73.08	61.75	60	75.87	71.87	72.99	0	0	0	0	69.55
8/28/2020		0	73.08	61.75	60	75.87	71.87	72.99	0	0	0	0	69.55
8/28/2020	4:06:00 AM	0	73.08	61.75	60	75.87	71.87	72.99	0	0	0	0	69.58
8/28/2020	4:00:00 AM	0	73.08	61.75	60	75.87	71.87	72.99	0	0	0	0	69.62
8/28/2020	3:54:00 AM	0	73.08	61.75	60	75.87	71.87	72.99	0	0	0	0	69.65
8/28/2020	3:48:00 AM	0	73.08	61.75	60	75.87	71.87	72.99	0	0	0	0	69.7

1017.2 Ross HP Trend Rm 114.xlsx | Page 33 of 74

8/28/2020	3:42:00 AM	0	73.08	61.75	60	75.87	71.87	72.99	0	0	0	0	69.75
8/28/2020	3:36:00 AM	0	73.08	61.75	60	75.87	71.87	72.99	0	0	0	0	69.78
8/28/2020	3:30:00 AM	0	73.08	61.75	60	75.87	71.87	72.99	0	0	0	0	69.78
8/28/2020	3:24:00 AM	0	73.08	61.75	60	75.87	71.87	72.99	0	0	0	0	69.76
8/28/2020	3:18:00 AM	0	73.08	61.75	60	75.87	71.87	72.99	0	0	0	0	69.78
8/28/2020	3:12:00 AM	0	73.79	61.14	60	75.87	71.87	73.49	0	0	0	0	69.79
8/28/2020	3:06:00 AM	0	73.79	61.14	60	75.87	71.87	73.49	0	0	0	0	69.82
8/28/2020	3:00:00 AM	0	73.79	61.14	60	75.87	71.87	73.49	0	0	0	0	69.85
8/28/2020	2:54:00 AM	0	73.79	61.14	60	75.87	71.87	73.49	0	0	0	0	69.87
8/28/2020	2:48:00 AM	0	73.79	61.14	60	75.87	71.87	73.49	0	0	0	0	69.92
8/28/2020	2:42:00 AM	0	73.79	61.14	60	75.87	71.87	73.49	0	0	0	0	69.93
8/28/2020	2:36:00 AM	0	73.79	61.14	60	75.87	71.87	73.49	0	0	0	0	69.97
8/28/2020	2:30:00 AM	0	73.79	61.14	60	75.87	71.87	73.49	0	0	0	0	69.94
8/28/2020	2:24:00 AM	0	73.79	61.14	60	75.87	71.87	73.49	0	0	0	0	69.97
8/28/2020	2:18:00 AM	0	73.79	61.14	60	75.87	71.87	73.49	0	0	0	0	70.01
8/28/2020	2:12:00 AM	0	73.79	61.14	60	75.87	71.87	73.49	0	0	0	0	70.03
8/28/2020	2:06:00 AM	0	73.79	61.14	60	75.87	71.87	73.49	0	0	0	0	70.07
8/28/2020	2:00:00 AM	0	73.79	61.14	60	75.87	71.87	73.49	0	0	0	0	70.09
8/28/2020	1:54:00 AM	0	73.79	61.14	60	75.87	71.87	73.49	0	0	0	0	70.09
8/28/2020	1:48:00 AM	0	73.79	61.14	60	75.87	71.87	73.49	0	0	0	0	70.09
8/28/2020	1:42:00 AM	0	73.79	61.14	60	75.87	71.87	73.49	0	0	0	0	70.09
8/28/2020	1:36:00 AM	0	73.79	61.14	60	75.87	71.87	73.49	0	0	0	0	70.14
8/28/2020	1:30:00 AM	0	73.79	61.14	60	75.87	71.87	73.49	0	0	0	0	70.16
8/28/2020	1:24:00 AM	0	73.79	61.14	60	75.87	71.87	73.49	0	0	0	0	70.16
8/28/2020	1:18:00 AM	0	73.79	61.14	60	75.87	71.87	73.49	0	0	0	0	70.18
8/28/2020	1:12:00 AM	0	73.79	61.14	60	75.87	71.87	73.49	0	0	0	0	70.18
8/28/2020	1:06:00 AM	0	73.79	61.14	60	75.87	71.87	73.49	0	0	0	0	70.23
8/28/2020	1:00:00 AM	0	73.79	61.14	60	75.87	71.87	73.49	0	0	0	0	70.21
	12:54:00 AM	0	73.79	61.14	60	75.87	71.87	73.49	0	0	0	0	70.24
	12:48:00 AM	0	73.79	61.14	60	75.87	71.87	73.49	0	0	0	0	70.27
	12:42:00 AM	0	73.79	61.14	60	75.87	71.87	73.49	0	0	0	0	70.32
	12:36:00 AM	0	73.79	61.14	60	75.87	71.87	73.49	0	0	0	0	70.35
	12:30:00 AM	0	73.79	61.14	60	75.87	71.87	73.49	0	0	0	0	70.39
	12:24:00 AM	0	73.79	61.14	60	75.87	71.87	73.49	0	0	0	0	70.44
	12:18:00 AM	0	73.79	61.14	60	75.87	71.87	73.49	0	0	0	0	70.49
	12:12:00 AM	0	73.79	61.14	60	75.87	71.87	73.49	0	0	0	0	70.54
	12:06:00 AM	0	73.79	61.14	60	75.87	71.87	73.49	0	0	0	0	70.6
	12:00:00 AM	0	73.79		60		71.87	73.49	0	0	0	0	70.66
	11:54:00 PM	0		61.14	60	75.87	71.87	73.49	0	0	0	0	70.7
	11:48:00 PM	0		61.14	60	75.87	71.87	73.49	0	0	0	0	70.7
	11:42:00 PM	0	73.79		60	75.87	71.87	73.49	0	0	0	0	70.72
	11:36:00 PM	0		61.14	60	75.87	71.87	73.49	0	0	0	0	70.77
	11:30:00 PM	0	73.79		60	75.87	71.87	73.49	0	0	0	0	70.8
	11:24:00 PM	0	73.79		60	75.87	71.87	73.49	0	0	0	0	70.86
	11:18:00 PM	0	73.79	61.14	60	75.87	71.87	73.49	0	0	0	0	70.92
	11:12:00 PM	0	73.79		60	75.87	71.87	73.49	0	0	0	0	70.96
	11:06:00 PM	0	73.79		60	75.87	71.87	73.49	0	0	0	0	70.98
0/2//2020	11.00.00 F W	U	13.13	01.14	00	13.07	/1.0/	13.43	J	J	J	0	70.50



1017.2 Ross HP Trend Rm 114.xlsx | Page 34 of 74

8/27/2020	11:00:00 PM	0	73.79	61.14	60	75.87	71.87	73.49	0	0	0	0	71.01
8/27/2020	10:54:00 PM	0	73.79	61.14	60	75.87	71.87	73.49	0	0	0	0	71.06
8/27/2020	10:48:00 PM	0	73.79	61.14	60	75.87	71.87	73.49	0	0	0	0	71.08
8/27/2020	10:42:00 PM	0	73.79	61.14	60	75.87	71.87	73.49	0	0	0	0	71.13
8/27/2020	10:36:00 PM	0	73.79	61.14	60	75.87	71.87	73.49	0	0	0	0	71.17
8/27/2020	10:30:00 PM	0	73.79	61.14	60	75.87	71.87	73.49	0	0	0	0	71.19
8/27/2020	10:24:00 PM	0	73.79	61.14	60	75.87	71.87	73.49	0	0	0	0	71.22
8/27/2020	10:18:00 PM	0	73.79	60.63	60	75.87	71.87	73.49	0	0	0	0	71.28
8/27/2020	10:12:00 PM	0	73.79	60.12	60	75.87	71.87	73.49	0	0	0	0	71.31
8/27/2020	10:06:00 PM	0	73.79	60.12	60	75.87	71.87	73.49	0	0	0	0	71.37
8/27/2020	10:00:00 PM	0	73.79	60.12	60	75.87	71.87	73.49	0	0	0	0	71.4
8/27/2020	9:54:00 PM	0	73.79	60.12	60	75.87	71.87	73.49	0	0	0	0	71.46
8/27/2020	9:48:00 PM	0	73.79	60.12	60	75.87	71.87	73.49	0	0	0	0	71.51
8/27/2020	9:42:00 PM	0	73.79	60.12	60	75.87	71.87	73.49	0	0	0	0	71.51
8/27/2020	9:36:00 PM	0	73.79	60.12	60	75.87	71.87	73.49	0	0	0	0	71.54
8/27/2020	9:30:00 PM	0	73.79	60.12	60	75.87	71.87	73.49	0	0	0	0	71.58
8/27/2020	9:24:00 PM	0	73.79	60.12	60	75.87	71.87	73.49	0	0	0	0	71.62
8/27/2020	9:18:00 PM	0	73.79	60.12	60	75.87	71.87	73.49	0	0	0	0	71.64
8/27/2020	9:12:00 PM	0	73.79	60.12	60	75.87	71.87	73.49	0	0	0	0	71.67
8/27/2020	9:06:00 PM	0	73.79	60.12	60	75.87	71.87	73.49	0	0	0	0	71.67
8/27/2020	9:00:00 PM	0	73.79	60.12	60	75.87	71.87	73.49	0	0	0	0	71.71
8/27/2020	8:54:00 PM	0	73.79	60.12	60	75.87	71.87	73.49	0	0	0	0	71.73
8/27/2020	8:48:00 PM	0	73.79	60.12	60	75.87	71.87	73.49	0	0	0	0	71.74
8/27/2020	8:42:00 PM	0	73.79	60.12	60	75.87	71.87	73.49	0	0	0	0	71.77
8/27/2020	8:36:00 PM	0	73.79	60.12	60	75.87	71.87	73.49	0	0	0	0	71.84
8/27/2020	8:30:00 PM	0	73.79	60	60	75.87	71.87	73.49	0	0	0	0	71.88
8/27/2020	8:24:00 PM	0	73.79	59.88	60	75.87	71.87	73.49	0	0	0	0	71.94
8/27/2020	8:18:00 PM	0	73.79	59.88	60	75.87	71.87	73.49	0	0	0	0	71.97
8/27/2020	8:12:00 PM	0	73.79	59.88	60	75.87	71.87	73.49	0	0	0	0	72.02
8/27/2020	8:06:00 PM	0	73.79	58.86	60	75.87	71.87	73.49	0	0	0	0	72.06
8/27/2020	8:00:00 PM	0	73.79	58.86	60	75.87	71.87	73.49	0	0	0	0	72.11
8/27/2020	7:54:00 PM	0	73.79	58.86	60	75.87	71.87	73.49	0	0	0	0	72.13
8/27/2020	7:48:00 PM	0	73.79	58.86	60	75.87	71.87	73.49	0	0	0	0	72.19
8/27/2020	7:42:00 PM	0	73.79	58.86	60	75.87	71.87	73.49	0	0	0	0	72.23
8/27/2020	7:36:00 PM	0	73.79	58.86	60	75.87	71.87	73.49	0	0	0	0	72.29
8/27/2020	7:30:00 PM	0	73.79	58.86	60	75.87	71.87	72.82	0	0	0	0	72.35
8/27/2020	7:24:00 PM	0	73.79	58.86	60	75.87	71.87	72.48	0	0	0	0	72.4
8/27/2020	7:18:00 PM	0	73.79	58.86	60	75.87	71.87	72.48	0	0	0	0	72.44
8/27/2020	7:12:00 PM	0	73.79	58.86	60	75.87	71.87	72.48	0	0	0	0	72.48
8/27/2020	7:06:00 PM	0	73.79	58.86	60	75.87	71.87	72.48	0	0	0	0	72.48
8/27/2020	7:00:00 PM	0	73.79	58.86	60	75.87	71.87	71.96	0	0	0	0	72.49
8/27/2020	6:54:00 PM	0	73.79	58.86	60	75.87	71.87	71.44	0	0	0	0	72.51
8/27/2020	6:48:00 PM	0	73.28		60	75.87	71.87	71.44	0	0	0	0	72.57
8/27/2020	6:42:00 PM	0	72.77	58.86	60	75.87	71.87	70.75	0	0	0	0	72.67
8/27/2020	6:36:00 PM	0	72.77	58.86	60	75.87	71.87	70.4	0	0	0	0	72.86
8/27/2020		0	72.77	58.86	60	75.87	71.87	69.86	0	0	0	0	73.16
8/27/2020	6:24:00 PM	0	72.77	58.86	60	75.87	71.87	69.33	0	0	0	0	73.68

1017.2 Ross HP Trend Rm 114.xlsx | Page 35 of 74

8/27/2020	6:18:00 PM	0	72.77	58.86	60	75.87	71.87	68.83	0	0	0	0	74.63
8/27/2020	6:12:00 PM	0	72.77	58.86	60	75.87	71.87	68.32	0	0	0	0	76.2
8/27/2020	6:06:00 PM	0	72.5	59.39	60	75.87	71.87	67.49	0	0	0	0	78.49
8/27/2020	6:00:00 PM	0	72.5	59.25	60	75.87	71.87	66.46	0	0	0	0	83.57
8/27/2020	5:54:00 PM	0	72.5	59.1	60	75.87	71.87	65.23	0	0	0	0	95.15
8/27/2020	5:48:00 PM	0	72.5	60.97	60	75.87	71.87	65.59	0.67	0	0	0.5	104.43
8/27/2020	5:42:00 PM	0	72.5	59.28	60	75.87	71.87	66.46	1	0	0	0.5	110.74
8/27/2020	5:36:00 PM	0	72.5	61.67	60	75.87	71.87	66.46	1	0	0	0.67	102.43
8/27/2020	5:30:00 PM	0.67	72.5	59.95	60	75.87	71.87	66.99	1	0	0	0.67	112.88
8/27/2020	5:24:00 PM	1	72.5	61.31	60	75.87	71.87	66.99	1	0	0	0.5	99.74
8/27/2020	5:18:00 PM	1	72.5	60.63	60	75.87	71.87	67.33	1	0	0	0.83	110.42
8/27/2020	5:12:00 PM	0.67	72.5	61.81	60	75.87	71.87	71.65	0.67	0	0	0.33	78.89
8/27/2020	5:06:00 PM	0	72.5	61.14	60	75.87	71.87	73.21	0	0	0	0	73.2
8/27/2020	5:00:00 PM	0	72.5	61.14	60	75.87	71.87	73.21	0	0	0	0	73.25
8/27/2020	4:54:00 PM	0	72.5	61.14	60	75.87	71.87	72.36	0	0	0	0	73.27
8/27/2020	4:48:00 PM	0	72.5	61.14	60	75.87	71.87	72.19	0	0	0	0	73.3
8/27/2020	4:42:00 PM	0	72.5	61.14	60	75.87	71.87	72.19	0	0	0	0	73.34
8/27/2020	4:36:00 PM	0	72.5	61.14	60	75.87	71.87	71.5	0	0	0	0	73.39
8/27/2020	4:30:00 PM	0	72.5	61.14	60	75.87	71.87	71.15	0	0	0	0	73.5
8/27/2020	4:24:00 PM	0	72.5	61.14	60	75.87	71.87	70.44	0	0	0	0	73.77
8/27/2020	4:18:00 PM	0	71.99	61.14	60	75.87	71.87	69.91	0	0	0	0	74.31
8/27/2020	4:12:00 PM	0	71.47	61.14	60	75.87	71.87	69.02	0	0	0	0	75.38
8/27/2020	4:06:00 PM	0	71.47	61.14	60	75.87	71.87	68.85	0	0	0	0	77.4
8/27/2020	4:00:00 PM	0	71.47	61.14	60	75.87	71.87	68	0	0	0	0	81.09
8/27/2020	3:54:00 PM	0	71.47	61.14	60	75.87	71.87	66.98	0	0	0	0	88.84
8/27/2020	3:48:00 PM	0	71.47	61.81	60	75.87	71.87	65.23	0.33	0	0	0.17	102.35
8/27/2020	3:42:00 PM	0	71.47	59.78	60	75.87	71.87	64.88	1	0	0	0.17	104.17
8/27/2020	3:36:00 PM	0	71.99	61.34	60	75.87	71.87	65.94	1	0	0	1	105.46
8/27/2020	3:30:00 PM	0.67	72.5	59.27	60	75.87	71.87	65.94	1	0	0	0.17	109.85
8/27/2020	3:24:00 PM	1	72.5	61.98	60	75.87	71.87	65.94	1	0	0	0.83	106.14
8/27/2020	3:18:00 PM	1	72.5	58.93	60	75.87	71.87	65.94	1	0	0	0.33	108.09
8/27/2020	3:12:00 PM	1	72.5	61.81	60	75.87	71.87	65.94	1	0	0	0.83	105.58
8/27/2020	3:06:00 PM	0.33	72.5	59.08	60	75.87	71.87	65.94	1	0	0	0.5	112.12
8/27/2020	3:00:00 PM	0.17	72.5	62.15	60	75.87	71.87	65.94	1	0	0	0.67	103.29
8/27/2020	2:54:00 PM	1	72.5	59.25	60	75.87	71.87	65.94	1	0	0	0.5	111.09
8/27/2020	2:48:00 PM	1	72.5	61.3	60	75.87	71.87	65.94	1	0	0	0.5	100.41
8/27/2020	2:42:00 PM	1	72.5	59.74	60	75.87	71.87	65.94	1	0	0	0.67	113.97
8/27/2020	2:36:00 PM	1	72.5	61.43	60	75.87	71.87	65.94	1	0	0	0.5	100.06
8/27/2020	2:30:00 PM	1	72.5	59.89	60	75.87	71.87	65.94	1	0	0	0.67	116.26
8/27/2020	2:24:00 PM	1	72.5	61.11	60	75.87	71.87	65.94	1	0	0	0.33	101.49
8/27/2020	2:18:00 PM	1	72.5	60.43	60	75.87	71.87	66.46	1	0	0	0.83	119.63
8/27/2020	2:12:00 PM	1	72.16	68.3	60	75.87	71.87	68.69	1	0	0	1	114.44
8/27/2020	2:06:00 PM	1	71.47	66.17	60	75.87	71.87	73.57	1	0.5	0	0.67	96.5
8/27/2020	2:00:00 PM	1	71.47	59.59	60	75.87	71.87	65.86	1	0.17	0	0.67	114.13
8/27/2020	1:54:00 PM	1	71.47		60	75.87	71.87	65.15	1	0	0	0.5	98.61
8/27/2020	1:48:00 PM	1		59.93	60	75.87	71.87	65.51	1	0	0	0.67	113.04
8/27/2020	1:42:00 PM	1	71.47	60.95	60	75.87	71.87	65.86	1	0	0	0.33	100.47

1017.2 Ross HP Trend Rm 114.xlsx | Page 36 of 74

8/27/2020	1:36:00 PM	1	71.47	60.44	60	75.87	71.87	65.86	1	0	0	0.83	113.59
8/27/2020	1:30:00 PM	1	71.47	60.27	60	75.87	71.87	65.86	1	0	0	0.17	102.87
8/27/2020	1:24:00 PM	1	71.47	61.29	60	75.87	71.87	65.86	1	0	0	1	110.06
8/27/2020	1:18:00 PM	1	71.47	59.91	60	75.87	71.87	65.86	1	0	0	0.33	106.7
8/27/2020	1:12:00 PM	1	71.47	61.62	60	75.87	71.87	65.86	1	0	0	1	106.53
8/27/2020	1:06:00 PM	1	71.47	59.37	60	75.87	71.87	65.86	1	0	0	0.33	107.68
8/27/2020	1:00:00 PM	1	71.47	62.08	60	75.87	71.87	65.86	1	0	0	0.67	104.38
8/27/2020	12:54:00 PM	1	71.47	59.2	60	75.87	71.87	65.86	1	0	0	0.5	112.04
8/27/2020	12:48:00 PM	1	71.47	61.74	60	75.87	71.87	65.86	1	0	0	0.67	102.59
8/27/2020	12:42:00 PM	1	71.47	59.2	60	75.87	71.87	65.86	1	0	0	0.5	114.64
8/27/2020	12:36:00 PM	1	71.47	62.08	60	75.87	71.87	65.86	1	0	0	0.67	104.22
8/27/2020	12:30:00 PM	1	71.47	59.55	60	75.87	71.87	65.86	1	0	0	0.5	112.98
8/27/2020	12:24:00 PM	1	71.47	61.94	60	75.87	71.87	65.86	1	0	0	0.67	102.81
8/27/2020	12:18:00 PM	1	71.47	59.39	60	75.87	71.87	65.86	1	0	0	0.67	116.14
8/27/2020	12:12:00 PM	1	71.47	66.2	60	75.87	71.87	67.25	1	0	0	1	116.05
8/27/2020	12:06:00 PM	1	71.47	69.3	60	75.87	71.87	72.3	1	0.33	0	0.83	100.17
8/27/2020	12:00:00 PM	1	71.47	59.22	60	75.87	71.87	67.12	1	0.5	0	0.33	109.71
8/27/2020	11:54:00 AM	1	71.47	61.93	60	75.87	71.87	65.7	1	0	0	0.67	102.09
8/27/2020	11:48:00 AM	1	71.47	59.21	60	75.87	71.87	65.7	1	0	0	0.5	114.47
8/27/2020	11:42:00 AM	1	71.47	61.58	60	75.87	71.87	65.7	1	0	0	0.67	103.23
8/27/2020	11:36:00 AM	1	71.47	59.83	60	75.87	71.87	65.7	1	0	0	0.67	118.06
8/27/2020	11:30:00 AM	1	71.47	66.82	60	75.87	71.87	66.92	1	0	0	1	113.56
8/27/2020	11:24:00 AM	1	71.47	68.1	60	75.87	71.87	72.36	1	0.33	0	0.83	95.71
	11:18:00 AM	1	71.47	59.35	60	75.87	71.87	65.64	1	0.17	0	0.5	108.73
8/27/2020	11:12:00 AM	1	71.47	62.06	60	75.87	71.87	65.46	1	0	0	0.67	102.81
8/27/2020	11:06:00 AM	1	71.47	59.86	60	75.87	71.87	65.1	1	0	0	0.5	112.12
8/27/2020	11:00:00 AM	1	71.47	62.04	60	75.87	71.87	65.46	1	0	0	0.67	101.54
8/27/2020	10:54:00 AM	1	71.47	59.82	60	75.87	71.87	65.46	1	0	0	0.67	116.09
8/27/2020	10:48:00 AM	1	71.47	66.55	60	75.87	71.87	66.67	1	0	0	1	114.1
	10:42:00 AM	1	71.47	68.74	60	75.87	71.87	72.38	1	0.33	0	0.83	98.8
	10:36:00 AM	1	71.47	59.6	60	75.87	71.87	65.79	1	0.33	0	0.5	114.76
8/27/2020	10:30:00 AM	1	71.47	65.22	60	75.87	71.87	66.31	1	0	0	1	115.54
	10:24:00 AM	1	71.47	70.57	60	75.87	71.87	71.35	1	0.17	0	1	101.03
	10:18:00 AM	1	71.47	59.71	60	75.87	71.87	67.94	1	0.5	0	0.33	112.27
	10:12:00 AM	1	71.47	63.11	60	75.87	71.87	65.81	1	0	0	1	117.78
	10:06:00 AM	1	71.47	71.61	60	75.87	71.87	68.58	1	0	0	1	110.59
	10:00:00 AM	1	71.47	61.93	60	75.87	71.87	70.9	1	0.67	0	0.33	98.87
8/27/2020	9:54:00 AM	1		60.85	60	75.87		64.67	1	0	0	1	116.96
8/27/2020	9:48:00 AM	1		69.36	60	75.87	71.87	66.94	1	0	0	1	112.18
8/27/2020	9:42:00 AM	1		65.91	60	75.87	71.87	72.45	1	0.67	0	0.67	97.61
8/27/2020	9:36:00 AM	1	71.47		60	75.87	71.87	64.85	1	0.17	0	0.67	116.14
8/27/2020	9:30:00 AM	1	71.47		60	75.87	71.87	66.61	1	0	0	1	113.81
8/27/2020	9:24:00 AM	1		67.91	60	75.87	71.87	71.83	1	0.33	0	0.83	97.4
8/27/2020	9:18:00 AM	1	71.47		60	75.87	71.87	65.47	1	0.33	0	0.5	113.87
8/27/2020	9:12:00 AM	1	71.47		60	75.87	71.87	65.23	1	0	0	1	114.09
8/27/2020	9:06:00 AM	1		69.76	60	75.87	71.87	70.47	1	0.17	0	1	101.73
8/27/2020	9:00:00 AM	1	71.74	59.98	60	75.87	71.87	66.75	1	0.5	0	0.33	107.93

1017.2 Ross HP Trend Rm 114.xlsx | Page 37 of 74

8/27/2020	8:54:00 AM	1	71.74	63.76	60	75.87	71.87	65.15	1	0	0	1	114.52
8/27/2020	8:48:00 AM	1	71.23	70.26	60	75.87	71.87	68.85	1	0	0	1	101.91
8/27/2020	8:42:00 AM	1	70.73	60.53	60	75.87	71.87	68.13	1	0.67	0	0.33	102.82
8/27/2020	8:36:00 AM	1	70.73	62.89	60	75.87	71.87	64.52	1	0	0	1	112.23

1017.2 Ross HP Trend Rm 114.xlsx | Page 38 of 74

1017.2 Ross HP Trend Rm 114.xlsx | Page 39 of 74

62	0
62	0
62	0
62	
62	0
62	0
62	0
62	0
62	0
62	0
62	0
62	0
62	0
62	0
62	0
62	0
62	0
62	0
62	0
62	0
62	0
62	0
62	0
62	0
62	0
62	0
62	0
62	0
62	0
62	0
62	0
62	0
62	0
62	0
62	0
62	0
62	0
62	0
62	0
62	0
62	0
62	0
62	0
62	0
62	0
62	0
62	0
62	0
77	

1017.2 Ross HP Trend Rm 114.xlsx | Page 40 of 74

62	0
62	0
62	0
62	0
62	0
62	0
62	0
62	0
62	0
62	0
62	0
62	0
62	0
62	0
62	0
62	0
62	0
62	0
62	0
62	0
62	0
62	0
62	0
62	0
62	0
62	0
62	0
62	0
62	0
62	0
62	0
62	0
62	0
62	0
62	0
62	0
62	0
62	0
62	
	0
62	0
62	0
62	0
62	0
62	0
62	0
62	0
62	0
62	0

1017.2 Ross HP Trend Rm 114.xlsx | Page 41 of 74

62 0	
62 0	
62 0	
62 0	
62 0	
62 0	
62 0	
62 0	
62 0	
62 0	
62 0	
62 0	
62 0	
62 0	
62 0	
62 8.33	
62 25	
62 25	
62 25	
62 25	
62 25	
62 12.5	
62 0	
62 0	
62 0	
62 0	
62 0	
62 25	
62 25	
62 25	
62 25	
62 25	
62 25	
62 25	
62 25	
62 25	
62 25	
62 25	
62 25	
62 20.83	
62 0	
62 0	
62 0	
62 0	
62 0	
62 0	
62 0	
62 0	
62 0	
02 0	

1017.2 Ross HP Trend Rm 114.xlsx | Page 42 of 74

62 25 62 25			
62 12.5 62 25			
62 12.5 62 25			
62 12.5 62 25			
62 12.5 62 25			_
62 25 62 25			0
62 25 62 25			12.5
62 25 62 25			25
62 25 62 25			25
62 25 62 25		62	25
62 25 62 25		62	25
62 25 62 25			25
62 25 62 25		62	25
62 25 62 25		62	25
62 25 62 25			25
62 25 62 25			25
62 25 62 25 62 25 62 25 62 25 62 25 62 25 62 25 62 25 62 25 62 25 56.17 25 55 25 56.17 25 62 25			25
62 25 62 25 62 25 62 25 62 25 62 25 62 25 62 25 62 25 62 25 56.17 25 55 25 56.17 25 62 25			25
62 25 62 25 62 25 62 25 62 25 62 25 62 25 62 25 62 25 56.17 25 55.25 56.17 25 62 25			25
62 25 62 25 62 25 62 25 62 25 62 25 62 25 62 25 56.17 25 55 25 56.17 25 62 25			25
62 25 62 25 62 25 62 25 62 25 56.17 25 55 25 56.17 25 62 25			25
62 25 62 25 62 25 62 25 56.17 25 55 25 56.17 25 62 25			25
62 25 62 25 62 25 62 25 62 25 56.17 25 55 25 56.17 25 62 25			25
62 25 62 25 62 25 56.17 25 55 25 56.17 25 62 25			25
62 25 62 25 56.17 25 55 25 56.17 25 62 25			25
62 25 62 25 56.17 25 55 25 56.17 25 62 25			25
62 25 56.17 25 55 25 56.17 25 62 25			25
56.17 25 55 25 56.17 25 62 25			25
55 25 56.17 25 62 25	56		25
56.17 25 62 25	,		25
62 25 62 25	E4		
62 25 62 25	36		25
62 25 62 25			25
62 25 62 25 62 25 62 25 62 25 62 25 62 25 62 25 62 25 62 25 62 25 62 25 62 25 62 25 62 25 62 25 62 25 62 25 62 25 62 25			25
62 25 62 25 62 25 62 25 62 25 62 25 62 25 62 25 62 25 62 25 62 25 62 25 62 25 62 25 62 25 62 25 62 25 62 25 62 25			25
62 25 62 25			25
62 25 62 25			25
62 25 62 25			
62 25 62 25			25
62 25 62 25			25
62 25 62 25		62	25
62 25 62 25		62	25
62 25 62 25 62 25 62 25 62 25 62 25 62 25 62 25 62 25 62 25			
62 25 62 25 62 25 62 25 62 25 62 25 62 25 62 25 62 25			
62 25 62 25 62 25 62 25 62 25 62 25 62 25 62 25			
62 25 62 25 62 25 62 25 62 25 62 25 62 25			
62 25 62 25 62 25 62 25 62 25 62 25			
62 25 62 25 62 25 62 25 62 25			
62 25 62 25 62 25 62 25			
62 25 62 25 62 25			
62 25 62 25			
62 25			
62 25			
		62	25

1017.2 Ross HP Trend Rm 114.xlsx | Page 43 of 74

62				
62	25			
62				
62	25			
62	25			
62	25			
62	25			
62	25			
02	23			
62	25			
62	25			
62	25			
62				
62	25			
62	25			
62				
62	25			
62				
	25			
62	25			
62	25			
62				
62	25			
62	25			
62	25			
	25			
62				
62				
62	25			
62				
62				
62				
62	25			
62	20.83			
62	0			
62				
62				
62				
	25			
62	25			
62				
62				
62				
62				
62	8.33			
62				
62				
62				
62				
62	0			
62				
62				
62	U			

1017.2 Ross HP Trend Rm 114.xlsx | Page 44 of 74

62	0
62	0
62	0
62	0
62	0
62	0
62	0
62	0
62	0
62	0
62	0
62	0
62	0
62	0
62	0
62	0
62	0
62	0
62	0
62	0
62	0
62	0
62	0
62	0
62	0
62	0
62	0
62	0
62	0
62	0
62	0
62	0
62	0
62	0
62	0
62	0
62	0
62	0
62	
	0
62	0
62	0
62	0
62	0
62	0
62	0
62	0
62	0
62	0

1017.2 Ross HP Trend Rm 114.xlsx | Page 45 of 74

62	0
62	0
62	0
62	
62	0
62	0
62	0
62	0
62	0
62	0
62	0
62	0
62	0
62	0
62	0
62	0
62	0
62	0
62	0
62	0
62	0
62	0
62	0
62	0
62	0
62	0
62	0
62	0
62	0
62	0
62	0
62	0
62	0
62	0
62	0
62	0
62	0
62	0
62	0
62	0
62	0
62	0
62	0
62	0
62	0
62	0
62	0
62	0
77	

1017.2 Ross HP Trend Rm 114.xlsx | Page 46 of 74

62	0
62	0
62	0
62	0
62	0
62	0
62	0
62	0
62	0
62	0
62	0
62	0
62	0
62	0
62	0
62	0
62	0
62	0
62	0
62	0
62	0
62	0
62	0
62	0
62	
62	0
62	0
62	0
62	0
62	0
62	0
62	25
62	25
62	25
62	25
62	20.83
62	0
62	0
62	0
62	0
62	0
62	0
62	0
62	0
62	0
62	0
62	0
62	
62	25

1017.2 Ross HP Trend Rm 114.xlsx | Page 47 of 74

62	25
62	
62	25
62	25
62	25
62	25
62	25
62	25
62	25
62	25
62	25
62	25
62	25
62	25
62	25
62	25
62	25
62	25
62	25
62	25
62	25
62	25
62	25
62	25
62	25
62	25
62	25
62	25
62	25
62	25
62	25
62	25
62	25
62	25
	25
62	25
62	25
62	25
62	25
62	25
62	25
62	25
62	25
62	25
62	25
62	25
62	25
62	25
62	25
62	25
62	25

1017.2 Ross HP Trend Rm 114.xlsx | Page 48 of 74

62	25		
62	25		
62			
	25		
62	25		
62	25		
62	25		
62	25		
62	25		
62	25		
62	25		
62	25		
62	25		
62	25		
62	25		
62	25		
62	25		
62	25		
62	25		
62	25		
62	25		
62	25		
62	25		
62	25		
62	25		
62	25		
62	25		
62	25		
62	25		
62	25		
62	25		
62	25		
62	25		
62	25		
62	25		
62	25		
62	25		
62	25		
62	25		
62	25		
62	25		
62	25		
62			
	25		
62	25		
62	0		
62	0		
62	0		
62	0		

1017.2 Ross HP Trend Rm 114.xlsx | Page 49 of 74

1017:21(033111 110	NIII 114.xisx Fage 49 01 / 4
62	0
62	0
62	0
62	0
62	0
62	0
62	0
62	0
62	0
62	0
62	0
62	0
62	0
62	0
62	0
62	0
62	0
62	0
62	0
62	0
62	0
62	0
62	0
62	0
62	0
62	0
62	0
62	0
62	0
62	0
62	0
62	0
62	0
62	0
62	0
62	0
62	
62	0
62	0
62	0
62	0
62	0
62	0
62	0
62	0
62	0
62	0
62	0
62	U .

1017.2 Ross HP Trend Rm 114.xlsx | Page 50 of 74

62	0
62	0
62	0
62	
62	0
62	0
62	0
62	0
62	0
62	0
62	0
62	0
62	0
62	0
62	0
62	0
62	0
62	0
62	0
62	0
62	0
62	0
62	0
62	0
62	0
62	0
62	0
62	0
62	0
62	0
62	0
62	0
62	0
62	0
62	0
62	0
62	0
62	0
62	0
62	0
62	0
62	0
62	0
62	0
62	0
62	0
62	0
62	0
77	

1017.2 Ross HP Trend Rm 114.xlsx | Page 51 of 74

62	0
62	
62	
62	
62	
62	0
62	
62	
62	
62	
62	
62	
62	
62	0
62	
62	
62	
62	
62	
62	
62	
62	
62	0
62	0
62	
62	
62	
62	0
62	
62	
62	
62	
62	25
62	20.83
62	0
	16.67
62	
62	
62	
62	
62	
62	25
62	
62	
62	
62	
62	25

1017.2 Ross HP Trend Rm 114.xlsx | Page 52 of 74

63	25			
62	25			
62	25			
62	25			
02	23			
62	25			
62	25			
62	0			
02	U			
62	0			
62	0			
62	0			
02	U			
62	0			
62	0			
62	0			
02				
62	4.17			
62	25			
62	25			
02	25			
62	25			
62	25			
63	25			
62	25			
62	25			
62	25			
62	25			
62	25			
62	25			
62	25			
62	25			
62	25			
62	25			
62	25			
	25			
62	25			
62	25			
62	25			
	25			
62	25			
62	25			
62	25			
62	25			
02	25			
62				
62	25			
62				
62				
62				
62				
62				
62	25			
62				
62				
62	25			
62				
62				
62				
92				

1017.2 Ross HP Trend Rm 114.xlsx | Page 53 of 74

2.2	
62	25
62	25
62	25
62	25
62	25
62	25
62	25
62	25
62	25
62	25
62	25
62	25
62	25
62	25
62	25
62	25
62	25
62	25
62	25
62	25
62	25
62	25
62	25
62	25
62	25
	25
62	25
62	25
62	25
62	25
62	25
62	25
62	25
	25
62	25
62	25
62	25
62	25
62	25
62	25
62	25
62	25
62	25
62	25
62	25
62 1	
62	25
62	25
62	25
62	25
62	25
62	25
02	

1017.2 Ross HP Trend Rm 114.xlsx | Page 54 of 74

63	25	
62	25	
62	25	
62	0	
62	0	
62	0	
62	0	
62	0	
62	0	
62	0	
62	0	
62	0	
62	0	
62	0	
62	0	
62	0	
62	0	
62	0	
62	0	
62	0	
62	0	
62	0	
62	0	
62	0	
62	0	
62	0	
62	0	
62	0	
62	0	
62	0	
62	0	
62	0	
62	0	
62	0	
62	0	
62	0	
62	0	
62	0	
62	0	
62	0	
62	0	
62	0	
62	0	
62	0	
62	0	
62	0	
62	0	
62	0	

1017.2 Ross HP Trend Rm 114.xlsx | Page 55 of 74

62	0
62	0
62	0
62	
62	0
62	0
62	0
62	0
62	0
62	0
62	0
62	0
62	0
62	0
62	0
62	0
62	0
62	0
62	0
62	0
62	0
62	0
62	0
62	0
62	0
62	0
62	0
62	0
62	0
62	0
62	0
62	0
62	0
62	0
62	0
62	0
62	0
62	0
62	0
62	0
62	0
62	0
62	0
62	0
62	0
62	0
62	0
62	0
77	

1017.2 Ross HP Trend Rm 114.xlsx | Page 56 of 74

62	0
62	0
62	0
62	0
62	0
62	0
62	0
62	0
62	0
62	0
62	0
62	0
62	0
62	0
62	0
62	0
62	0
62	0
62	0
62	0
62	0
62	0
62	0
62	0
62	0
62	0
62	0
62	0
62	0
62	0
62	0
62	0
62	0
62	0
62	0
62	0
62	0
62	0
62	
	0
62	0
62	0
62	0
62	0
62	0
62	0
62	0
62	0
62	0

1017.2 Ross HP Trend Rm 114.xlsx | Page 57 of 74

62	0
62	0
62	0
62	
62	0
62	0
62	0
62	0
62	0
62	0
62	0
62	0
62	0
62	0
62	0
62	0
62	0
62	0
62	0
62	0
62	0
62	0
62	0
62	0
62	0
62	0
62	0
62	0
62	0
62	0
62	0
62	0
62	0
62	0
62	0
62	0
62	0
62	0
62	0
62	0
62	0
62	0
62	0
62	0
62	0
62	0
62	0
62	0
77	

1017.2 Ross HP Trend Rm 114.xlsx | Page 58 of 74

62	0
62	0
62	0
62	0
62	0
62	0
62	0
62	0
62	0
62	0
62	0
62	0
62	0
62	0
62	0
62	0
62	0
62	0
62	0
62	0
62	0
62	0
62	0
62	0
62	0
62	0
62	0
62	0
62	0
62	0
62	0
62	0
62	0
62	0
62	0
62	0
62	0
62	0
62	
	0
62	0
62	0
62	0
62	0
62	0
62	0
62	0
62	0
62	0

1017.2 Ross HP Trend Rm 114.xlsx | Page 59 of 74

1011.21.000111 110	10 Kili 114.xi5x Fage 39 01 74	
62	0	
62	0	
62	0	
62	0	
62	0	
62	0	
62	0	
62	0	
62	0	
62	0	
62	0	
62	0	
62	0	
62	0	
62	0	
62	0	
62	0	
62	0	
62	0	
62	0	
62	0	
62	0	
62	0	
62	0	
62	0	
62	0	
62	0	
62	0	
62	0	
62	0	
62	0	
62	0	
62	0	
62	0	
62	0	
62	0	
62		
62	0	
62	0	
62	0	
62	0	
62	0	
62	0	
62	0	
62	0	
62	0	
62	0	
62	0	

1017.2 Ross HP Trend Rm 114.xlsx | Page 60 of 74

1017.21000111 1101	10 Mil 114.xi5x Fage 00 01 74	
62	0	
62	0	
62	0	
62	0	
62	0	
62	0	
62	0	
62	0	
62	0	
62	0	
62	0	
62	0	
62	0	
62	0	
62	0	
62	0	
62	0	
62	0	
62	0	
62	0	
62	0	
62	0	
62	0	
62	0	
62	0	
62	0	
62	0	
62	0	
62	0	
62	0	
62	0	
62	0	
62	0	
	0	
62		
62	0	
62	0	
62	0	
62	0	
62	0	
62	0	
62	0	
62	0	
62	0	
62	0	
62	0	
62	0	
62	0	

1017.2 Ross HP Trend Rm 114.xlsx | Page 61 of 74

62	0
62	0
62	0
62	0
62	0
62	0
62	0
62	0
62	0
62	0
62	0
62	0
62	0
62	0
62	0
62	0
62	0
62	0
62	0
62	0
62	0
62	0
62	0
62	0
62	0
62	0
62	0
62	0
62	0
62	0
62	0
62	0
62	0
62	0
62	0
62	0
62	0
62	0
62	
	0
62	0
62	0
62	0
62	0
62	0
62	0
62	0
62	0
62	0

1017.2 Ross HP Trend Rm 114.xlsx | Page 62 of 74

62	0	
62	0	
62	0	
62	0	
62	0	
62	0	
62	0	
62	0	
62	0	
62	0	
62	0	
62	0	
62	0	
62	0	
62	0	
62	0	
62	0	
62	0	
62	0	
62	0	
62	0	
62	0	
62	0	
62	0	
62	0	
62	0	
62	0	
62	0	
62	0	
62	0	
62	0	
62	0	
62	0	
62	0	
62	0	
62	0	
62	0	
62	0	
62	0	
62	0	
62	0	
62	0	
62	0	
62	0	
62	0	
62	0	
62	0	
32	·	

1017.2 Ross HP Trend Rm 114.xlsx | Page 63 of 74

62	0
62	0
62	0
62	0
62	0
62	0
62	0
62	0
62	0
62	0
62	0
62	0
62	0
62	0
62	0
62	0
62	0
62	0
62	0
62	0
62	0
62	0
62	0
62	0
62	0
62	0
62	0
62	0
62	0
62	0
62	0
62	0
62	0
62	0
62	0
62	0
62	0
62	0
62	
	0
62	0
62	0
62	0
62	0
62	0
62	0
62	0
62	0
62	0

1017.2 Ross HP Trend Rm 114.xlsx | Page 64 of 74

1017.21033111 110	110 Kill 114.xisx Fage 04 01 74	
62	0	
62	0	
62	0	
62	0	
62	0	
62	0	
62	0	
62	0	
62	0	
62	0	
62	0	
62	0	
62	0	
62	0	
62		
	0	
62	0	
62	0	
62	0	
62	0	
62	0	
62	0	
62	0	
62	0	
62	0	
62	0	
62	0	
62	0	
62	0	
62	0	
62	0	
62	0	
62	0	
62	0	
62	0	
62	0	
62	0	
62	0	
62	0	
62	0	
62	0	
62	0	
62	0	
62	0	
62	0	
62	0	
62	0	
62	0	
02	v	

1017.2 Ross HP Trend Rm 114.xlsx | Page 65 of 74

1017.2 1033111 110	10 Kill 114.xisx Fage 05 01 74	
62	0	
62	0	
62	0	
62	0	
62	0	
62	0	
62		
	0	
62	0	
62	0	
62	0	
62	0	
62	0	
62	0	
62	0	
62	0	
62	0	
62	0	
62	0	
62	0	
62	0	
62	0	
62	0	
62	0	
62	0	
62	0	
62	0	
62	0	
62	0	
62	0	
62	0	
62	0	
62	0	
62	0	
62	0	
62	0	
62	0	
62	0	
62	0	
62	0	
62	0	
62	0	
62	0	
62	0	
62	0	
62	0	
62	0	
62	0	
32	· ·	

1017.2 Ross HP Trend Rm 114.xlsx | Page 66 of 74

63	
62	0
62 62	0 0
62	0
62	0
62	0
62	0
62	0 0
62	0
62	0
62	0
62	0
62	0
62	0
62	0
62	0
62	0
62	0
62	0
62	0
62	0
62	0
62	0
62	0
62	0
62	0
62	0
62	0
62	0
62	0
62	0
62	0
62	0
62	0
62	0
62	0
62	0
62	0
62	0
62	0
62	0
62	0
62	0
62	0
62	0
62	0
62	0
62	4.17

1017.2 Ross HP Trend Rm 114.xlsx | Page 67 of 74

62	25
62	25
52	25
62	25
62	25
52	25
	4 17
52	4.17
62	0
52	0
52	0
62	0
52	0
52	0
62	0
52	0
52	
	0
62	0
62	0
62	0
62	0
62	0
52	0
62	0
62	0
52	0
52	0
62	0
	20.83
52	25
52	25
52	25
62	25
62	25
52	25
52	25
52	25
62	25
52	25
52	
	25
62	25
52	25
52	25
52	25
52	25
52	25
62	25
52	25

1017.2 Ross HP Trend Rm 114.xlsx | Page 68 of 74

62	25
62	
	25
62	25
62	25
62	25
62	25
62	25
62	25
62	25
62	25
62	25
62	25
	25
62	25
62	25
62	25
62	25
62	25
62	25
62	25
62	25
62	25
62	25
62	25
62	25
62	25
62	25
	25
62	25
62	25
62	25
62	25
62	25
62	25
62	25
62	25
62	25
62	25
62	25
62	25
62	25
62	25
	25
62	25
62	25
62	25
62	25
62	25
62	25
62	25

1017.2 Ross HP Trend Rm 114.xlsx | Page 69 of 74

942		
62	25	
62	25	
62	25	
62	25	
62	25	
62	25	
62	25	
62	25	
62	25	
62	25	
62	0	
62	4.17	
62	25	
62	25	
62	25	
62	25	
62	25	
62	25	
62	0	
62	0	
62	0	
62	0	
62	0	
62	0	
62	0	
62	0	
62	0	
62	0	
62	0	
62	0	
62	0	
62	0	
62	0	
62	0	
62	0	
62	0	
62	0	
62	0	
62	0	
62	0	
62	0	
62	0	
62	0	
62	0	
62	0	
62	0	
62	0	

1017.2 Ross HP Trend Rm 114.xlsx | Page 70 of 74

1017:21(000111 1101	10 TH 114.XISX Fage 70 01 74	
62	0	
62	0	
62	0	
62	0	
62	0	
62	0	
62	0	
62	0	
62	0	
62	0	
62	0	
62	0	
62	0	
62	0	
62	0	
62	0	
62	0	
62	0	
62	0	
62	0	
62	0	
62	0	
62	0	
62	0	
62	0	
62	0	
62	0	
62	0	
62	0	
62	0	
62	0	
62	0	
62	0	
62	0	
62	0	
62	0	
62	0	
62	0	
62	0	
62	0	
62	0	
62	0	
62	0	
62	0	
62	0	
62	0	
62	0	
62	0	

1017.2 Ross HP Trend Rm 114.xlsx | Page 71 of 74

1017.21033111 110	ilu Kili 114.xisx Fage 71 01 74	
62	0	
62	0	
62	0	
62	0	
62	0	
62	0	
62	0	
62	0	
62	0	
62	0	
62	0	
62	0	
62	0	
62	0	
62	0	
62	0	
62	0	
62	0	
62	0	
62	0	
62	0	
62	0	
62	0	
62	0	
62	0	
62	0	
62	0	
62	0	
62	0	
62	0	
62	0	
62	0	
62		
	0	
62	0	
62	0	
62	0	
62	0	
62	0	
62	0	
62	0	
62	0	
62	0	
62	0	
62	0	
62	0	
62	0	
62	0	
02	v	

1017.2 Ross HP Trend Rm 114.xlsx | Page 72 of 74

62	0
62	0
62	0
62	0
62	0
62	4.17
62	25
62	25
62	25
62	25
62	25
62	25
62	16.67
62	0
62	0
62	0
62	0
62	0
62	0
62	0
62	0
62	0
62	0
62	0
62	0
62	0
62	0
62	4.17
62	25
62	25
62	25
	25
62	25
62	25
62	25
62	25
62	25
62	25
62	25
62	25
62	25
62	
	25
62	25
62	25
62	25
62	25
62	25
62	25
62	25
62	25
02	23

1017.2 Ross HP Trend Rm 114.xlsx | Page 73 of 74

62	25
62	25
62	25
62	25
62	25
62	25
	25
62	25
62	25
62	25
62	25
62	25
62	25
62	25
62	25
62	25
62	25
62	25
62	25
62	25
62	25
62	25
62	25
62	25
62	25
62	25
62	25
62	25
62	25
62	25
62	25
62	25
62	25
62	25
62	25
62	25
62	25
62	25
62	25
62	25
62	25
62	25
62	25
62	25
62	25
62	25
62	25
62	25

1017.2 Ross HP Trend Rm 114.xlsx | Page 74 of 74

BAS Trend Reports | Printed on 10/15/2020

Contractor Warranty Letter



ESTM Project Warranty Letterrev1.pdf | Page 1 of 1



EMCOR Services Team Mechanical 431 Lexington Dr. Buffalo Grove, IL 60089 847-229-7600 • Fax: 847.229.7699 www.emcortmi.com

Project Warranty Letter

Date: 9/2/2020

Attention: Brian S. Rominski, CPS Director of Buildings & Grounds

Project: 2020 HVAC Retrofits for Anna Sullivan and Betsy Ross Elementary Schools

Warranty Period: 8/18/2020-8/18/2021

Mr. Rominski,

EMCOR Services Team Mechanical, Inc. has completed the upgrade and installation of dehumidification retrofit kits for thirty-four (34) Bard Heat Pumps serving the Betsy Ross and Anne Sullivan classrooms. All materials furnished on this project are in ordinance with the Occupational Safety and Health Act. No products containing asbestos were used during this project. All punch list items and commissioning is complete. ESTM warranty period is for a period of one (1) year from the date for substantial completion.

EMCOR Workmanship Warranty Period: 8/18/2020 - 8/18/2021

Workmanship will be covered under a one (1) year warranty from the factory start-up date to include on-site labor, travel time and travel costs. This warranty does not include re-commissioning, evaluating, balancing, adjusting, or reprogramming. Additionally, any power shortages, existing conditions, electrical power abnormalities, improper control signals that may permanently damage new equipment, Compressors, Electrical Service Disconnect or electrical components will not be covered under warranty.

We have completed the installation of the HVAC system for the above-mentioned project. According to our records, the start-up date of the equipment is <u>8-18-2020</u> and the materials that we provided, and our workmanship is covered for a period of one year from the substantial completion date which is <u>8-18-2021</u> The equipment is covered by the manufacturer's standard one-year warranty on parts replacement. We are including the labor for warranty. This warranty covers the repair/replacement of defective components only. It does not cover, nor does it include re-commissioning, evaluating, balancing, adjusting, and reprogramming and operator instruction. These items have already been performed or will be included in the installation project.

Please contact EMCOR Services Team Mechanical's service department at (847) 229-7600 if you have any services issues

If you have any questions regarding service or maintenance, please call:

Kameron Koehlhoeffer Office: (847)-229-7600 Cell Phone # (224) 477-7193 Email: kkoehlhoeffer@emcor.net

Thank you for this opportunity to be of service.

Sincerely,

Kameron Koehlhoeffer EMCOR Services Team Mechanical

Additional Location: 431 Lexington Drive • Buffalo Grove, IL 60089



Commissioning Warranty Review



1017.2 Cx Warranty Review Checklist.pdf | Page 1 of 2

CHECKLIST

#9 2020 HVAC Retrofits - Cx Warranty Review



E Cube | 1017.2 - Dist 23 Schools Phase 2

Type Warranty Review
Asset 11 2020 HVAC Retrofits

Lines 35

DESCRIPTION J X 1/4 1 This Cx warranty review checklist is intended to be reviewed by the owner or facilities engineer. E Cube, Inc. will review with owner via a phone call or site visit based on the owner's needs. The schedule to complete this checklist is June 2021. **BUILDING OPERATING CONDITIONS:** J × ½ 2 OAT: J × ½ 3 OAH: % of occupancy (number of people during occupied mode): J × 1/4 4 Weather/Season: J X 1/2 5 GENERAL J × % 6 In general are the classroom heat pumps operating properly? 1 × 1/4 7 Are there any rooms or areas with hot or cold complaints? Are space temperature levels being maintained at setpoint during occupied and unoccupied modes? 1 × 1/2 × % 9 Are space humidity levels being maintained at setpoint during occupied and unoccupied modes? J X 1/4 Do the occupancy sensors in classrooms operate properly? Equipment shuts down during unoccupied modes if not needed for temperature or humidity control? 11 J X 1/4 √ √ √ √ 12 Is building comfortable at all times? 1 × % 13 Any particular times of high/low temperatures? CX ALLOY ISSUES √ ¾ ¼ 14 Have any issues noted during construction reoccurred since project completion? X 15 Are there any new issues with heat pumps? CONTROLS J × ½ 16 Is control system functioning as expected? 17 Do the controls and graphics workstation operate properly? X 18 Are trends being collected and reviewed?? 20 Have there been any sequence changes?

Checklist | Printed on 09/03/2020 | Page 1 of 2



ecube...

1017.2 Cx Warranty Review Checklist.pdf | Page 2 of 2

#9 2020 HVAC Retrofits - Cx Warranty Review | E Cube | 1017.2 - Dist 23 Schools Phase 2

1	×	1/4	21	Does equipment respond properly to setpoint changes?
\checkmark	×	%	22	Is building CO2 level monitoring working ok?
√	×	%	23	If alarm emails or texts are programmed, do they function properly?
\checkmark	×	%	24	Is remote access to BAS functional?
MEC	HAN	ICAL		
\checkmark	×	%	25	Have any issues been noted with the new reheat coils or refrigeration equipment
√	×	1/4	26	Are the OA dampers operating properly
\checkmark	×	1/4	27	Have any alarms been noted within the classroom heat pumps
1	×	1/4	28	Does the geothermal field, pumps, etc. operate properly?
J	×	1/4	29	Any leaks, air, water, glycol, condenstate?

Checklist | Printed on 09/03/2020 | Page 2 of 2

ecube...