School Finance Overview

February 4, 2019

Funds

- General Fund Most operating expenditures (instructional, transportation, administration, maintenance, etc.)
- Food Service Fund Breakfast & lunch programs
- Community Services Fund ECFE, School Readiness, Pre-School Screening, School Age Care, Adult Basic Ed, recreation programs, etc.
- Building Construction Major construction projects funded by bond proceeds
- Debt Service Bond payments & related tax receipts
- Trust & Agency Specific purpose (scholarship, selfinsurance, etc.)

Some MN Data...

- Total Public School Students in 2018: 870,737
 - Non-Public & Homeschool: 84,773
- 37% are eligible for Free or Reduced Meals
 - Becker: 18.8%
- Number of Districts: 331
 - Largest: Anoka-Hennepin 38,113 students
 - Smallest: Milroy 30 students
 - Becker: #68 2,813 students



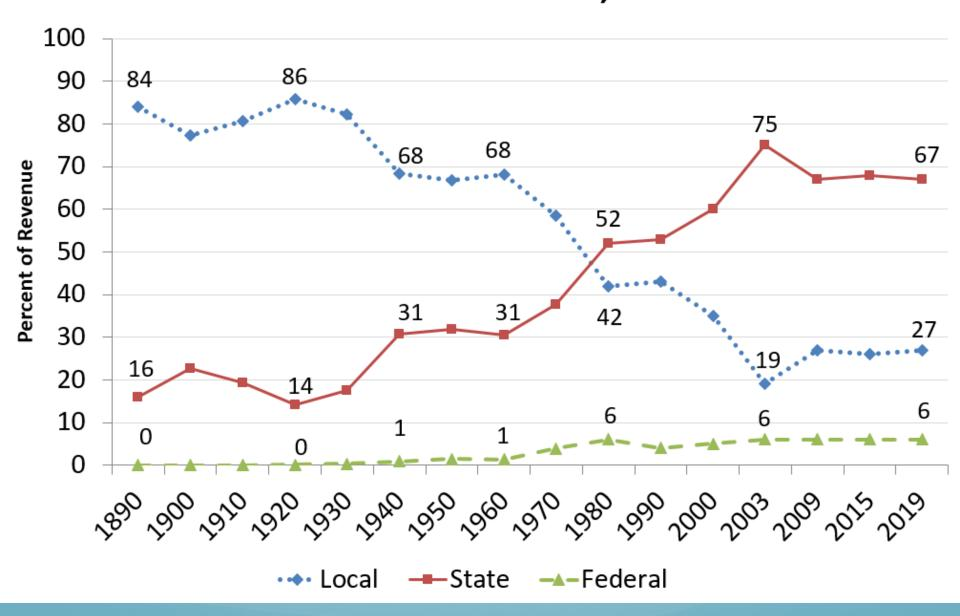
K-12 Education Funding History in Minnesota

- 2001 General Education levy is eliminated & replaced with state education aid. Large shift from local to state level funding created.
 - Districts like Becker no longer allowed to be "off the formula"
- Since 2001 Incremental increases in per pupil formula, generally not keeping pace with inflation

K-12 Education Funding History in Minnesota

- FY15 Kindergarten changed to same weighting as Gr 1-6 and was fully funded
 - Changes to special ed funding formula beginning in FY16
 - For FY14 up to \$724 per pupil of levy may be authorized locally without a referendum (if current referendum below this amount)
 - FY17 Long-Term Facilities Maintenance replaces deferred maintenance, alternative facilities and health & safety funds

Percent of Revenue by Source, Minnesota K-12 Education, 1890-2019



Basic General Ed Aid

	Gen Ed			
		Formula		
Fiscal Year	Allowance		% Increase	Inflation
2019	'	6,312	2.0%	Unknown
2018	\$	6,188	2.0%	Unknown
2017	ነ ሱ	6,067	2.0%	1.6%
2016	ሃ ን	5,948	2.0%	2.1%
2015	ነ	5,831	2.0%	0.7%
2014	ነ	5,302	1.5%	0.8%
2013	v _ን	5,224	1.0%	1.5%
2012	ሃ ኑ	5,174	1.0%	1.7%
2011	ሃ ኑ	5,124	0.0%	3.0%
2010	ሃ ኑ	5,124	0.0%	1.5%
2009	ነ	5,124	1.0%	2.7%
2008	\$	5,074	2.0%	3.8%

General Education Funding

Formula Allowance

X

Students

Revenue

Pupil Units Weighting

	Early	Handicapped		Elementary	Elementary	Secondary
	Childhood	Kindergarten	Kindergarten	Grades 1-3	Grades 4-6	Grades 7-12
2008-2014	1.250	1.000	0.612	1.115	1.060	1.300
2015-2019	1.000	1.000	1.000	1.000	1.000	1.200

Other State Formula Aids

State funding based other factors including students that meet certain categories, geography, building age, population, etc.

- Compensatory
- Limited English Proficiency
- Transportation Sparsity
- Gifted & Talented
- Equity*
- Referendum Aid*
- Operating Capital*
- Long Term Facilities Maintenance*



^{*}Funded by a combination of state aid & local levy

Other State Aids

State funding based on competitive awards:

- Literacy Incentive
- Achievement & Integration*
- ADSIS

*Funded by a combination of state aid & local levy

Special Education Funding

- Local school districts are required by state law to provide appropriate and necessary special education to children with disabilities from birth to 21 years of age.
- School districts receive state aid and some federal aid to pay for special education services. If these funds are insufficient to pay for the costs of the programs, districts must use other general fund revenue.

Special Education Funding

- Federal Aid Reimbursed up to amount allocated per district
- State Currently reimbursed % of qualified expenditures (benefits not reimbursed)
- Changed to census-based for FY16
- Open enrolled student: resident district pays 90% of excess special ed costs


Local Tax Levy

- MDE calculates maximum levy for each category
 - Voter approval required beyond initial totals
- Local boards approve prelim and final levies
- Hearing required before final levy approved
- County Auditors spread levy among parcel owners and collect taxes

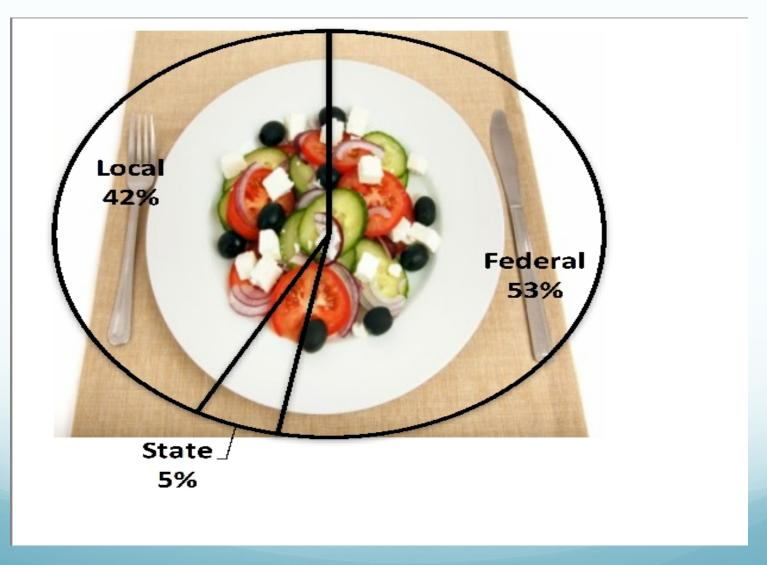
Federal Funds

- Title I Elementary reading & math focus
- Title II Teacher training or class size reduction
- Other Federal grants are need based or competitive:
 - Carl Perkins (vocational)
 - Nutritional lunch and breakfast (based upon family income)

How are General Fund \$ Spent?



Food Service Sources of Revenue in MN



Community Service Funds

- ECFE, School Readiness & EC Screening are major early learning programs
- Other Optional programs:
 - Adult Basic Ed, Recreation, School Age Child Care, Youth Enrichment



Sources of Information

- "Minnesota School Finance History 1849-2018" published by the Minnesota Department of Ed (MDE)
- "Minnesota School Finance: A Guide for Educators" prepared by the MN House of Representatives Research Dept, November 2018
- MDE School District Financial Profiles

Questions?

